

Ports and Logistics

APSEZL/EnvCell/2021-22/086

То

The Inspector General of Forest / Scientist C, Integrated Regional Office (IRO), एकीकृत क्षेत्रीय कार्यालय, गाँधीनगर Integrated Regional Office, Gandbaaan पर्यावरण, वन एवं जलतात् गरिकोन म**िवद्दा** Ministry of Environment, Forest & Gimate Change भारत सरकार /Govt. clinidia कक्ष क्र. 407 व 409 ए⁻¹ में अरण्य भवन C

Ministry of Environment, Forest and Climate Changeom No.407 & 409, A wing Anaya Bhawan, A Wing, Room No. 409, Near CH 3 Circle, Sector – 10A, Gandhinagar – 382007.

E-mail: eccomplinace-qui@gov.in, rowz.bpl-mef@nic.in

Sub : Half yearly Compliance report for Environment and CRZ Clearance for the "Multi Product SEZ, Desalination, Sea Water Intake, Outfall Facility and Pipeline at Mundra, Dist. Kachchh, Gujarat of M/s. Adani Ports and SEZ Limited"

Ref

- Environment and CRZ clearance granted to M/s Adani Ports and SEZ Limited vide letter dated 15th July, 2014 bearing MoEF letter No. 10-138/2008-IA.III.
- 2. MoEF&CC's Order dated 18.09.2015

Dear Sir,

Please referito the above cited reference for the said subjectimatter. In connection to the same, it is to state that copy of the compliance report for the Environmental and CRZ Clearance for the period of April-2021 to September-2021 is being submitted through soft copy (e-mail communication & CD).

Kindly consider above submission and acknowledge.

Thank you, Yours Faithfully, For, **M/s Adani Ports and Special Economic Zone Limited**

Shalin Shah "Head – Environment & Sústainability

Encl: As above

Copy to:

- The Additional Secretary, MoEF&CC, Regional Office (WZ), E-5, Kendriya, Paryavaran Bhawan, Arera Colony, Link Road No. – 3, Bhopal – 462016.
- The Director (IA Division), Ministry of Environment, Forests & Climate Change, Indira Paryavaran Bhawan, Jor Bagh Road, New Delhi-110003.
- The Zonal Officer, Regional Office, CPCB Western Region, Parivesh Bhawan, Opp. VMC Ward Office No. 10, Subhanpura, Vadodara – 390023.
- 4) The Member Secretary, GPCB Head Office, Paryavaran Bhavan, Sector 10 A, Gandhi Nagar 382010.
- 5) The Director, Forests & Environment Department, Block 14, 8th floor, Sachivalaya, Gandhi Nagar 382010.
- 6) The Regional Officer, Regional Office GPCB (Kutch-East), Gandhidham 370201.

Adani Ports and Special Economic Zone Ltd Adani House, PO Box No. 1 Mundra, Kutch 370 421 Gujarat, India CIN: L63090GJ1998PLC034182 Tel +91 2838 25 5000 Fax +91 2838 25 51110 info@adani.com www.adani.com

Registered Office: Adani Corporate House, Shantigram, Nr. Vaishno Devi Circle, S.G. Highway, Khodiyar, Ahmedabad – 382421, Guiarat. India

Chiragsing Rajput

From:	Chiragsing Rajput
Sent:	Tuesday, November 30, 2021 7:12 PM
То:	'eccompliance-guj@gov.in'; 'rowz.bpl-mef@nic.in'
Cc:	'ec-rdw.cpcb@gov.in'; 'ro-gpcb-kute@gujarat.gov.in'; 'ms-gpcb@gujarat.gov.in'; 'mefcc.ia3@gmail.com'; 'monitoring-ec@nic.in'; 'direnv@gujarat.gov.in'; Snehal Jariwala
Subject:	Half Yearly EC Compliance Report Submission - APSEZ, Mundra - MSEZ 2014 (Apr'21 to Sep'21)
Attachments:	8. EC Compliance Report_MSEZ 2014_Apr'21 to Sep'21.pdf



Ports and Logistics

APSEZL/EnvCell/2021-22/086

То

The Inspector General of Forest / Scientist C, Integrated Regional Office (IRO), Ministry of Environment, Forest and Climate Change, Aranya Bhawan, A Wing, Room No. 409, Near CH 3 Circle, Sector – 10A, Gandhinagar – 382007. E-mail: eccomplinace-guj@gov.in, rowz.bpl-mef@nic.in

Sub : Half yearly Compliance report for Environment and CRZ Clearance for the Desalination, Sea Water Intake, Outfall Facility and Pipeline at Mundra, Dist. Ka Adani Ports and SEZ Limited"

Ref

- Environment and CRZ clearance granted to M/s Adani Ports and SEZ Limited vide 2014 bearing MoEF letter No. 10-138/2008-IA.III.
- 2. MoEF&CC's Order dated 18.09.2015

Dear Sir,

Please refer to the above cited reference for the said subject matter. In connection to the s copy of the compliance report for the Environmental and CRZ Clearance for the per September-2021 is being submitted through soft copy (e-mail communication & CD).

Kindly consider above submission and acknowledge.

Thank you, Yours Faithfully, For, **M/s Adani Ports and Special Economic Zone Limited**

Shalin Shah Head - Environment & Sustainability

Encl: As above

Copy to:

 The Additional Secretary, MoEF&CC, Regional Office (WZ), E-5, Kendriya, Paryavaran E Link Deed No. 7, Deced Accord. Thanks & Regards, Chiragsing Rajput Environment Cell | Adani Ports & Special Economic Zone Ltd. Mob +91 9687678443 | Ext. 59523 | <u>chiragsing.rajput@adani.com</u> | <u>www.adani.com</u> Adani Corporate House, 8th Floor, East Wing, Shantigram, Ahmedabad - 382421, Gujarat, India.



Growth with Goodness

Our Values: Courage | Trust | Commitment

(f) 🕑 🕲 🕲 /AdaniOnline



APSEZL/EnvCell/2021-22/086

Date: 27.11.2021

То

The Inspector General of Forest / Scientist C, Integrated Regional Office (IRO), Ministry of Environment, Forest and Climate Change, Aranya Bhawan, A Wing, Room No. 409, Near CH 3 Circle, Sector – 10A, Gandhinagar – 382007. E-mail: eccomplinace-guj@gov.in, rowz.bpl-mef@nic.in

Sub : Half yearly Compliance report for Environment and CRZ Clearance for the "Multi Product SEZ, Desalination, Sea Water Intake, Outfall Facility and Pipeline at Mundra, Dist. Kachchh, Gujarat of M/s. Adani Ports and SEZ Limited"

Ref

.

- Environment and CRZ clearance granted to M/s Adani Ports and SEZ Limited vide letter dated 15th July, 2014 bearing MoEF letter No. 10-138/2008-IA.III.
- 2. MoEF&CC's Order dated 18.09.2015

Dear Sir,

Please refer to the above cited reference for the said subject matter. In connection to the same, it is to state that copy of the compliance report for the Environmental and CRZ Clearance for the period of April-2021 to September-2021 is being submitted through soft copy (e-mail communication & CD).

Kindly consider above submission and acknowledge.

Thank you, Yours Faithfully, For, **M/s Adani Ports and Special Economic Zone Limited**

Shalin Shah Head – Environment & Sustainability

Encl: As above

Copy to:

- The Additional Secretary, MoEF&CC, Regional Office (WZ), E-5, Kendriya, Paryavaran Bhawan, Arera Colony, Link Road No. – 3, Bhopal – 462016.
- 2) The Director (IA Division), Ministry of Environment, Forests & Climate Change, Indira Paryavaran Bhawan, Jor Bagh Road, New Delhi-110003.
- The Zonal Officer, Regional Office, CPCB Western Region, Parivesh Bhawan, Opp. VMC Ward Office No. 10, Subhanpura, Vadodara – 390023.
- 4) The Member Secretary, GPCB Head Office, Paryavaran Bhavan, Sector 10 A, Gandhi Nagar 382010.
- 5) The Director, Forests & Environment Department, Block 14, 8th floor, Sachivalaya, Gandhi Nagar 382010.
- 6) The Regional Officer, Regional Office GPCB (Kutch-East), Gandhidham 370201.

Adani Ports and Special Economic Zone LtdTel+91 28Adani House,Fax+91 28PO Box No. 1info@adaniMundra, Kutch 370 421www.adaniGujarat, IndiaCIN: L63090GJ1998PLC034182

Tel +91 2838 25 5000 Fax +91 2838 25 51110 info@adani.com www.adani.com

Registered Office: Adani Corporate House, Shantigram, Nr. Vaishno Devi Circle, S.G. Highway, Khodiyar, Ahmedabad – 382421, Guiarat. India



Environmental Clearance Compliance Report



Multi Product SEZ, Mundra, Dist. Kutch, Gujarat

Adani Ports and SEZ Limited

For the period of April-2021 to September-2021



ndex

Sr.	Particulars Page			
No.		Nos.		
1	Copy of EC and	CRZ Clearance	01	
2	Compliance Rep	ort	11	
3	Annexures			
	Annexure – A	Compliance Report of CRZ Recommendations	50	
	Annexure – B	Compliance Report of MoEF Order dated 18.09.2015	51	
	Annexure – 1	Adani Foundation – CSR Report for the FY 2021- 22 (Till Sep'21)	67	
	Annexure – 2	Letter from NEERI for EC Compliance verification	130	
	Annexure – 3	Greenbelt Development & Mangrove Afforestation Details	131	
	Annexure – 4	Compliance report of EMP	133	
	Annexure – 5	Half Yearly Environment Monitoring Summary Report	135	
	Annexure – 6	Environment Management Cell Organogram	262	
	Annexure – 7	Environment Protection Expenditure	263	
	Annexure – 8	ZWLMS & SUP Free Port Certificates	264	
	Annexure – 9	Intimation of Bore Hole water monitoring to the CGWB	267	
	Annexure – 10	GPCB Inspection Compliance submission	273	
	Annexure – 11	GPCB Acknowledge of Form-V submission	278	
	Annexure – 12	Details of expenditure incurred for livelihood of fishermen	280	
	Annexure – 13	Compliance Report of CIA Study Environment Management Plan	281	



Adani Ports and Special Economic Zone Limited, Mundra.

From : Apr'21 To : Sep'21

Status of the conditions stipulated in Environment and CRZ Clearance

Copy of Environmental and CRZ Clearance

F. No. 10-138/2008-IA.III Government of India Ministry of Environment & Forests

Paryavaran Bhawan, CGO Complex, Lodhi Road, New Delhi - 110 003.

Dated: July 15, 2014

To M/s Adani Port and SEZ Ltd Adani House, Near Mithakhali Six Roads, Navarangpura, Ahmedabad, Gujarat- 380 009.

Subject: EC for proposed Multi- Product SEZ and CRZ clearance for Desalination, sea water intake, outfall facility and pipeline, at Mundra by M/s Adani Port and SEZ Ltd. – Reg.

This has reference to letter No. ENV-10-2010-1601-E dated 27.03.2012 of the Director (Environment) & Additional Secretary, Govt. of Gujarat and your subsequent letters dated 10.05.2012, 14.05.2012, 26.05.2012 and 29.04.2013 seeking prior Environmental and CRZ Clearance for the above project under the EIA Notification, 2006 and Coastal Regulation Zone Notification, 2011. The proposal has been appraised as per prescribed procedure in the light of provisions under the EIA Notification, 2006 and the Coastal Regulation Zone Notification, 2011 on the basis of the mandatory documents enclosed with the application viz., the Questionnaire, EIA, EMP, recommendations of the State Coastal Zone Management Authority and the additional clarifications furnished in response to the observations of the Expert Appraisal Committee constituted by the competent authority in its meetings held on $16^{th} - 17^{th}$ April, 2012, $4^{th} - 5^{th}$ June, 2012 and $9^{th} - 10^{th}$ July, 2012.

2. It is, interalia, noted that the project involves development of multi product SEZ on a plot area of 18,000 ha. of which 6641.2784 ha. is presently notified under Special Economic Zone (SEZ). As per the proponent, the Multi product SEZ at Mundra comprising of various processing zones, non-processing zones, warehousing zones, Road Network (trunk as well as internal), Bridges or culverts over natural drains, Rail Network, IT-Telecommunication network, Electrical Network, Water supply, conservation & drainage Network, Effluent collection network, Desalination Plant with proposed intake & outfall locations, Common Effluent Treatment Plants & Sewage Treatment Plants, Natural Gas line network, Social Infrastructure, Existing Airstrip, Municipal Solid Waste Disposal site, utilities & supporting infrastructure etc. For the first phase of development total water requirement will be 150 MLD. Power requirement will be approx. 360 MW. Desalination plant of 150 MLD output capacity is proposed. 11 MLD water will be sourced through Narmada water pipeline. Two CETP each of capacity 50 MLD and 17 MLD as well as STP of 62 MLD is proposed. This will require 375 MLD of seawater intake and 241 MLD of treated waste water outfall into the sea. For final phase of development total water requirement will be 450 MLD and power requirement will be approx. 1000 MW.



3. A suitable seawater intake point has been identified on the eastern end of the approved East Port Basin at Latitude 22°48'30.76"N; Longitude 69°46'34.06"E where a depth of 6 m below CD would be available after the port development. As per modelling study the combined discharge of 241MLD which includes 16MLD from CETP and 225 MLD from desalination plant as RO reject is expected having 57.57ppt of salinity, 14.41 mg / 1 of BOD and 94.39 mg/l of COD. After careful consideration of many aspects a suitable outfall location is identified on the west of the Eastern basin at Latitude 22°46'44.04"N; Longitude 69°45'5.51"E taking advantage of the expected 7.5m below CD basin depth. The outfall pipe line length is approximately 5.7 km and diffuser designed to attain a minimum dilution of 40-50 times.

4. The Centre for Earth Science Studies demarcated HTL, LTL and CRZ area. As per the CESS report and GCZMA, out of 6641.2784 ha of SEZ area, 1473.39 ha area falls within CRZ area. No SEZ industrial activity is proposed in the CRZ area. Only the Desalination plant pipeline for intake and outfall is proposed in CRZ areas. The Gujarat SCZMA in their 14th meeting held on 27-02-2012 considered the proposal of intake, outfall facilities, Desalination plant and laying pipeline and recommended the same vide their letter no.ENV-10-2010-1601-E dated 27th March 2012. Gujarat Pollution Control Board has granted Consent to Establishment of Marine outfall (NOC) vide letter dated 10.11.2011. The length of the intake will be approximately 5 Kms. As the sea water intake demand is 15000m3/h, drawal by pipe system is suitable by incorporating a wet well structure at the location. The intake point proposed is within the proposed East Port basin with a depth of 6 m below CD. The projected quantity of water can be transported through a single pipe of 1.3 m dia with a flow velocity of 3 m/ s or with a 1.6 m pipe with flow velocity of 2m/s.

5. The Expert Appraisal Committee, after due consideration of the relevant documents submitted by the project proponent and additional clarifications furnished in response to its observations, have recommended for the grant of Environment and CRZ Clearance for the SEZ in an area of 8481.2784 ha. However, SEZ for 1840 ha has been approved in principle by Ministry of Commerce and Industries.

6. Hon'ble High Court of Gujarat in WP No. 21 of 2013 vide order dated 13.01.2014 has directed that the Ministry to take a decision of its own so far as the issue of grant of environmental clearance is concerned considering the position prevailing as on date and also the aspects which have been highlighted by us in this judgment, within a period of thirty days from the date of this judgment without fail. Further, vide order dated 27.01.2014 Hon'ble Supreme Court in SLP No. 1526 of 2014 which was filed against the Order of High Court by the Respondent-1 has passed order that in case, the MOEF is unable to complete the process within the time stipulated by the High Court, it will be open for them to approach this Court for extension of time. Accordingly, Ministry has filed a petition before the Hon'ble Supreme Court seeking extension of two months time.

 It is noted from the Judgement dated 13.01.2014 of Hon'ble High Court of Gujarat in PIL 21 of 2013 the Hon'ble Court has construed, the grant of lease to units prior to



obtaining EC by M/s APSEZL as violation of EIA, Notification, 2006. Therefore, according to the OMs dated 12.12.2012 and 27.06.2013, PP was addressed for Board Resolution and the State Government was addressed to take credible action against the PP for the violation. Direction under Section 5 of E(P)Act, 1986 was also issued to APSEZ not to take up and allow any further construction activity within SEZ till the grant of clearance.

8. Further, Hon'ble Supreme Court video order dated 02.05.2014 in SLP 1526 of 2013 had ordered for stay of Ministry's letter dated 3.04.2014 addressed to Government of Gujarat to initiate legal action for the violation, also directed that the Ministry to complete the process of EC within eight weeks.

 M/s APSEZ Ltd. has stated that the Board resolved that since the matter is subjudice before the Hon'ble Supreme Court of India, will fully abide by the out come of the decision of the Hon'ble Supreme Court.

10. In view of the above and to comply with the orders of Hon'ble Courts, Ministry hereby accords necessary Environment Clearance for proposed Multi- Product SEZ in an area of 6641.2784 ha and CRZ clearance for desalination, seawater intake, outfall facility and pipeline for as per the provisions of Environmental Impact Assessment Notification – 2006 and its subsequent amendments and Coastal Regulation Zone Notification, 2011, subject to strict compliance of the terms and conditions as follows:

11. PART A - SPECIFIC CONDITIONS

- PP shall abide by the final order/decision of Hon'ble Supreme Court in SLP (Civil) no. 1526/2014 and connected matters.
- Properly conserve the creeks, river and the mangroves area in the area.
- (iii) Ensure that mouths of all the creeks are kept open to ensure flushing of the creeks.
- (iv) Bring the creeks to the condition as was seen in the satellite map of 2005 which will be a "reference" satellite map and a copy of which shall be sent to you separately.
- (v) Submit once in a year latest satellite map which can be compared with the reference satellite map of 2005 to ensure that no modification in the creeks, rivers, mangroves and mouth of creeks have taken place.
- (vi) Any direction issued by the MoEF with respect to the report submitted by Ms Sunita Narain Committee shall be complied with by the Proponent as applicable.
- (vii) At its cost get Inspection study done once in a year by the organizations like NEERI or any organization approved by this Ministry to - (i) ensure compliance of all the EC conditions (ii) development of SEZ meeting of the environment norms, and (iii) advise any mid-term correction that can be introduced depending on the recommendation of the independent Third Party.

- (viii) "Consent for Establishment" for the SEZ shall be obtained from Gujarat Pollution Control Board under Air and Water Act and a copy shall be submitted to the Ministry before start of any construction work at the site.
- (ix) PP shall get detailed bathymetry done for all the creeks and rivers within Port and SEZ areas along with mapping of co-ordinates, running length, HTL, CRZ boundary, mangrove areas including buffer zone through NCSCM / NIOT. PP shall also get prepared a detailed action plan for conservation and protection of creeks/ mangrove area etc through NCSCM / NIOT and submit the same to GCZMA for their examination and recommendation. GCZMA will submit its recommendations to MoEF for approval.
- (x) PP shall demarcate the CRZ area on land with GPS coordinates in consultation with GCZMA/ the agency which has done the HTL/LTL demarcation for the area. There shall be no allotment of plot/s in CRZ area to industries. No industrial activity within CRZ area except the port and harbor & the foreshore facilities shall be allowed as committed
- (xi) Till the approval of action plan for conservation and protection of creeks/ mangrove area, the CRZ area within SEZ shall be demarcated as "No Development Zone". PP shall not allow/ undertake any development in CRZ area of SEZ.
- (xii) The implementation of action plan approved by the MoEF shall be monitored by the NCSCM/ NIOT. Compliance with action plan shall be submitted to GCZMA and to MoEF, RO. at Bhopal along with six monthly monitoring report.
- (xiii) PP shall earmark separate budget for the implementation of the above action plan. The details of the expenditure shall be submitted to GCZMA and to MoEF, RO. at Bhopal along with six monthly monitoring report.
- (xiv) All the industry in SEZ shall be connected through impervious drainage lines to the STP/ CETP for the discharge of their sewage or industrial effluent. There shall not be any discharge to creeks / rivers. PP shall be accountable for implementing this condition and necessary clause shall be incorporated in the MoU while allotting the plot to the individual industries
- (xv) PP shall not carry out any river course modification.
- (xvi) The individual industrial units shall obtain prior EC under EIA Notification, 2006 as applicable.
- (xvii) Proponent shall identify 200 ha of land for mangrove plantation as per the condition laid by SEAC.
- (xviii) 50 meter buffer from the existing mangrove area should be provided for any developmental activity,

- (xix) Proponent shell develop the green belt with 3 layers of canopy all along the periphery.
- (xx) All the recommendation of the EMP shall be complied with in letter and spirit. All the mitigation measures submitted in the EIA report shall be prepared in a matrix format and the compliance for each mitigation plan shall be submitted to MoEF along with half yearly compliance report to MoEF-RO.
- (xxi) There shall be no disturbance to the sand dunes. The pipelines shall be laid using advanced method viz. Horizontal Directional Drilling (HDD) so as to avoid disturbance to the sand dunes/ creeks/ mangroves.

PART - B. GENERAL CONDITIONS

Construction Phase.

- (i) Provision shall be made for the housing of construction labour within the site with all necessary infrastructure and facilities such as fuel for cooking, mobile toilets, mobile STP, safe drinking water, medical health care, crèche etc. The housing may be in the form of temporary structures to be removed after the completion of the project.
- A First Aid Room will be provided in the project both during construction and operation of the project.
- (iii) All the topsoil excavated during construction activities should be stored for use in horticulture/landscape development within the project site.
- (iv) Disposal of muck during construction phase should not create any adverse effect on the neighbouring communities and be disposed, taking the necessary precautions for general safety and health aspects of people, only in approved sites with the approval of competent authority.
- (v) Soil and ground water samples will be tested to ascertain that there is no threat to ground water quality by leaching of heavy metals and other toxic contaminants.
- (vi) Construction spoils, including bituminous material and other hazardous materials, must not be allowed to contaminate watercourses and the dump sites for such material must be secured so that they should not leach into the ground water.
- (vii) Any hazardous waste generated during construction phase should be disposed off as per applicable rules and norms with necessary approvals of the Gujarat Pollution Control Board.
- (viii) The diesel generator sets to be used during construction phase should be low sulphur diesel type and should conform to Environment (Protection) Rules prescribed for air and noise emission standards.

- (ix) The diesel required for operating DG sets shall be stored in underground tanks and if required, clearance from Chief Controller of Explosives shall be taken.
- (x) Vehicles hired for bringing construction material to the site should be in good condition and should have a pollution check certificate and should conform to applicable air and noise emission standards and should be operated only during non-peak hours.
- (xi) Ambient noise levels should conform to residential standards both during day and night. Incremental pollution loads on the ambient air and noise quality should be closely monitored during construction phase. Adequate measures should be made to reduce ambient air and noise level during construction phase, so as to conform to the stipulated standards by CPCB/GPCB.
- (xii) Fly ash should be used as building material in the construction as per the provisions of Fly Ash Notification of September, 1999 and amended as on 27th August, 2003. (The above condition is applicable only if the project site is located within 100 Kms of Thermal Power Stations).
- (xiii) Ready mixed concrete must be used in building construction.
- (xiv) Storm water control and its re-use should be regulated as per CGWB and BIS standards for various applications.
- (xv) Water demand during construction should be reduced by use of pre-mixed concrete, curing agents and other referred best practices.
- (xvi) Permission to draw ground water shall be obtained from the competent Authority prior to construction/operation of the project.
- (xvii) Separation of grey and black water should be done by the use of dual plumbing line for separation of grey and black water.
- (xviii) Fixtures for showers, toilet flushing and drinking should be of low flow either by use of aerators or pressure reducing devices or sensor based control.
- (xix) Use of glass may be reduced by upto 40% to reduce the electricity consumption and load on air-conditioning. If necessary, use high quality double glass with special reflective coating in windows.
- (xx) Roof should meet prescriptive requirements as per Energy Conservation Building Code by using appropriate thermal insulation material to fulfill requirements.
- (xxi) Opaque wall should meet prescriptive requirement as per Energy Conservation Building Code which is proposed to be mandatory for all airconditioned spaces while it is aspirational for non-airconditioned spaces by use of appropriate thermal insulation material to fulfil these requirement.

17

- (xxii) The approval of the competent authority shall be obtained for structural safety of the buildings due to earthquake, adequacy of fire fighting equipments, etc. as per National Building Code including protection measures from lightning etc.
- (xxiii) Regular supervision of the above and other measures for monitoring should be in place all through the construction phase, so as to avoid disturbance to the surroundings.
- (xxiv) Under the provisions of Environment (Protection) Act, 1986, legal action shall be initiated against the project proponent if it is found that construction of the project has been started without obtaining environmental clearance.

Operation Phase

- (i) The PP while issuing the allotment letter to individual member units shall specifically mention the allowable maximum quantity of water usage and effluent generated by each member unit.
- (ii) The PP shall establish an environmental monitoring cell with all the potential polluting units as members to review the environmental monitoring data and suggest improvements.
- (iii) Treated affluent emanating from STP shall be recycled/reused to the maximum extent possible. Treatment of 100% grey water by decentralised treatment should be done. Discharge of unused treated affluent shall conform to the norms and standards of the Pollution Control Board. Necessary measures should be made to mitigate the odour problem from STP.
- (iv) The solid waste generated should be properly collected and segregated. Wet garbage should be composted and dry / inert solid waste should be disposed off to the approved sites for land filling after recovering recyclable material.
- (v) Diesel power generating sets proposed as source of back up power for elevators and common area illumination during operational phase should be of enclosed type and conform to rules made under the Environment (Protection) Act, 1986. The height of stack of DG sets should be equal to the height needed for the combined capacity of all proposed DG sets. Low sulphur diesel should be used. The location of the DG sets may be decided in consultation with the Gujarat Pollution Control Board.
- (vi) Noise should be controlled to ensure that it does not exceed the prescribed standards. During night time the noise levels measured at the boundary of the building shall be restricted to the permissible levels to comply with the prevalent regulations.
- (vii) Green belt of adequate width and density preferably with local species along the periphery of the plot shall be raised so as to provide protection against particulates and noise.

- (viii) Weep holes in the compound walls shall be provided to ensure natural drainage of rain water in the catchment area during the monsoon period.
- (ix) Rain water harvesting for roof run- off and surface run- off, as plan submitted should be implemented.
- (x) The ground water level and its quality should be monitored regularly in consultation with Central Ground Water Authority.
- (xi) Traffic congestion near the entry and exit points from the roads adjoining the proposed project site must be avoided. Parking should be fully internalized and no public space should be utilized.
- (xii) A Report on the energy conservation measures conforming to energy conservation norms finalised by Bureau of Energy Efficiency should be prepared incorporating details about building materials & technology, R & D Factors etc and submitted to the Ministry along with six monthly monitoring report.
- (xiii) Energy conservation measures like installation of CFLs/TFLs for the lighting the areas outside the building should be an integral part of the project design and should be in place before project commissioning. Used CFLs and TFLs should be properly collected and disposed off/sent for recycling as per the prevailing guidelines/ rules of the regulatory authority to avoid mercury contamination. Solar panels may be used to the extent possible.
- (xiv) Adequate measures should be taken to prevent odour problems from solid waste processing plant and STP.
- (xv) The buildings should have adequate distance between them to allow movement of fresh air and passage of natural light, air and ventilation.
- (xvi) The environmental safeguards contained in the EIA Report should be implemented in letter and spirit.
- (xvii) Adequate drinking water facility be provided.
- (xviii) Incremental pollution loads on the ambient air quality, noise and water quality should be periodically monitored after commissioning of the project.
- (xix) Application of solar energy should be incorporated for illumination of common areas, lighting for gardens and street lighting in addition to provision for solar water heating. A hybrid system or fully solar system for portion of the apartments should be provided.
- (xx) Ozone depleting substance (Regulation & Control) Rules should be followed while designing the air conditioning system of the project.

12. Officials from the Regional Office of MOEF, Bhopal who would be monitoring the implementation of environmental safeguards should be given full cooperation, facilities and documents / data by the project proponents during their inspection. A complete set of all the

Page 8 of 345

documents submitted to MoEF should be forwarded to the CCF, Regional office of MOEF, Bhopal

. . +

 In the case of any change(s) in the scope of the project, the project would require a fresh appraisal by this Ministry.

14. The Ministry reserves the right to add additional safeguard measures subsequently, if found necessary, and to take action including revoking of the environment clearance under the provisions of the Environmental (Protection) Act, 1986, to ensure effective implementation of the suggested safeguard measures in a time bound and satisfactory manner.

15. All other statutory clearances such as the approvals for storage of diesel from Chief Controller of Explosives, Fire Department, Civil Aviation Department, Forest Conservation Act, 1980 and Wildlife (Protection) Act, 1972 etc. shall be obtained, as applicable by project proponents from the respective competent authorities.

16. These stipulations would be enforced among others under the provisions of Water (Prevention and Control of Pollution) Act, 1974, the Air (Prevention and control of Pollution) act 1981, the Environment (Protection) Act, 1986, the Public Liability (Insurance) Act, 1991 and EIA Notification, 2006.

17. The project proponent should advertise in at least two local Newspapers widely circulated in the region, one of which shall be in the vernacular language informing that the project has been accorded Clearance and copies of clearance letters are available with the Gujarat Pollution Control Board and may also be seen on the website of the Ministry of Environment and Forests at http://www.envfor.nic.in. The advertisement should be made within 10 days from the date of receipt of the Clearance letter and a copy of the same should be forwarded to the Regional office of this Ministry at Bhopal.

 Clearance is subject to final order of the Hon'ble Supreme Court of India in the matter of Goa Foundation Vs. Union of India in Writ Petition (Civil) No.460 of 2004 as may be applicable to this project.

19. "Any appeal against this clearance shall lie with the National Green Tribunal, if preferred, within a period of 30 days as prescribed under Section 16 of the National Green Tribunal Act, 2010".

20. A copy of the clearance letter shall be sent by the proponent to concerned Panchayat, Zilla Parisad/Municipal Corporation, Urban Local Body and the Local NGO, if any, from whom suggestions/ representations, if any, were received while processing the proposal. The clearance letter shall also be put on the website of the company by the proponent.

21. The proponent shall upload the status of compliance of the stipulated EC conditions, including results of monitored data on their website and shall update the same periodically. It shall simultaneously be sent to the Regional Office of MoEF, the respective Zonal Office of CPCB and the SPCB.

¥

22. The project proponent shall also submit six monthly reports on the status of compliance of the stipulated EC conditions including results of monitored data (both in hard copies as well as by e-mail) to the respective Regional Office of MoEF, the respective Zonal Office of CPCB and the SPCB.

23. The environmental statement for each financial year ending 31st March in Form-V as is mandated to be submitted by the project proponent to the concerned State Pollution Control Board as prescribed under the Environment (Protection) Rules, 1986, as amended subsequently, shall also be put on the website of the company along with the status of compliance of EC conditions and shall also be sent to the respective Regional Offices of MoEF by e-mail.

(Lalit Kapur) Director (IA-III)

Copy to:

- The Principal Secretary, Forest and Environment Department, Block no. 14/ 8 floor Sachivalaya, Gandhinagar – 382 010 Gujarat.
- The Chairman, Central Pollution Control Board, Parivesh Bhavan, CBD-cum-Office Complex, East Arjun Nagar, Delhi – 110 032.
- The Member Secretary, Gujarat Coastal Zone Management Authority & Director, Environment) Forests & Environment Department, Block No. 14, 8th Floor, Sachivalaya, GandhiNagar-382.
- The Chief Conservator of Forests, Ministry of Environment and Forests, Regional Office, Western Region, Kendriya Paryavaran Bhavan, Link Road No. 3, Ravishankar Nagar, Bhopal – 462016 (M.P.)
- The Member Secretary, Gujarat State Pollution Control Board, Paryavaran Bhawan, Sector 10-A, Gandhi Nagar 382043, Gujarat
- 6. Director (EI), Ministry of Environment and Forests.
- 7. Guard File.
- 8. Monitoring File.

(Lalit Kapur) Director (IA-III)



Adani Ports and Special Economic Zone Limited, Mundra.

From : Apr'21 To : Sep'21

Status of the conditions stipulated in Environment and CRZ Clearance

Compliance Report of Environmental and CRZ Clearance

M/s. APSEZ has been granted Environmental / CRZ clearance vide letter no. 10-138/2008-IA.III, dated 15th July, 2014 for development of "Multi Product SEZ, Desalination, Sea Water Intake, Outfall Facility and Pipeline".

Facilities / Components Approved	Capacity	Status as on 30.09.2021
Desalination Plant	150 MLD	Construction has not been started.
Sea water Intake & Outfall Facility	375 MLD: Intake 241 MLD: Outfall	Construction has not been started.
Common Effluent Treatment Plant	17 MLD	MPSEZ Utilities Ltd. (MUL) has been granted environmental clearance for CETP having 17.0 MLD capacities. Out of which at present one module of CETP having 2.5 MLD capacities has been constructed and is in operation.
	50 MLD	Construction has not been started.
Social Infrastructure Projects		Adani Mundra SEZ Infrastructure Pvt. Ltd. (AMSIPL) has granted environmental clearance for township and area development project in 255 Ha. Out of approved 10,000 no. of residential units, 1368 units are constructed.
Sewage Treatment Plant	62 MLD	APSEZ has installed Sewage Treatment Plant @ 150 KLD Capacities within SEZ for treatment of sewage generated from port user buildings.
Airstrip		Airstrip has been developed within SEZ area after obtaining requisite permissions.
Municipal Solid Waste Site		Material Recovery site is provided for the management of Municipal Solid Waste.
Free Trade & Ware House Zone (FTWZ)		Construction is completed and in operation.

Activities / Facilities approved are as below:

Other utility developments and modification, as a part of SEZ, to facilitate various units coming as a part of SEZ are being done on continuous basis.

<u>Note</u>:


Environmental / CRZ clearance has been granted for additional facilities like Processing Zones, Non-processing Zones, Warehousing Zones, Road Network (Trunk as well as Internal), Bridges or Culverts over natural drain, Rail Network, IT-Telecommunication Network, Electric Network, Water Supply, Conservation & Drainage Network, Effluent Collection Network and Utilities & Supporting Infrastructure within SEZ area.



Boundary wall is constructed along the project periphery. In some of areas level raising and area development of SEZ area, wherever required is also under progress.

APSEZ has been granted Environment and CRZ clearance for 'Expansion of notified Multiproduct SEZ by adding 1840 Ha notified SEZ with existing approved area of 6641.2784 ha to make it 8481.2784 ha at Mundra vide letter no. F. No. 10-138/200E-IA.III, dated 12th February, 2020.

*Inline to the APSEZ's request, Ministry of Commerce & Industry (MoCI) vide Gazette order dtd. 4th July 2019 has de-notified 46.6894 from total area of 8481.2784 Ha, thereby making resultant area of notified Multiproduct SEZ as 8434.5890 Ha.



List of Industrial Units within SEZ area

Sr. No.	Name of Unit	Nature of Business	Status
1.	Skaps Industries India Pvt. Ltd (Unit-I)		In Operation
2.	Skaps Industries India Pvt. Ltd (Unit-II)		In Operation
3.	Terram Gosynthetics Pvt. Ltd.		In Operation
4.	Ahlstrom Fibre Composite India Pvt. Ltd. Textile		In Operation
5.	Ashapura Garments	Textile	Not in Operation
6.	Anjani Udyog Pvt. Ltd.		In Operation
7.	Aanya Composites Private Limited	7	Under Construction
8.	Bombay Bazar Readymade Garments		In Operation
9.	M.D. Equipments		Under Construction
10.	Thermax Ltd.	Engineering	In Operation
11.	JNK India Pvt Ltd.		Under Construction
12.	Oilfield Warehouse Services Pvt. Ltd.		In Operation
13.	Oilfield Warehouse Services LLP	7	Under Construction
14.	Rudrax Terminal	7	In operation
15.	Empezar Logistics	7	In operation
16.	Steinweige Sharaf	7	In operation
17.	Kerry Indev Logistic Pvt. Ltd.	Warehouse	In operation
18.	Fast Track CFS		In operation
19.	Adani Warehousing Services Pvt Ltd. Unit I	7 6	In operation
20.	Sea Shore Logistics		In operation
21.	Adani Logistics Limited		In operation
22.	Safal Logistics LLP		In operation
23.	Dorf Ketal Specialty Catalyst Pvt. Ltd.		In Operation
24.	Oriental Carbon and Chemicals Ltd.		In Operation
25.	Gujarat CREDO Alumina Chemicals Pvt. Ltd.	Chemical	In Operation
26.	Mundra Oil Pvt. Ltd.		In Operation
27.	Garg Tubes Exports LLP		In Operation
28.	Jasons Industries		In Operation
29.	Seabird Marine Services Pvt. Ltd.		In Operation
30.	Honeycomb Logistics Pvt. Ltd.		In Operation
31.	All Cargo Global Logistics Ltd.		In Operation
32.	Mundhra CFS		In Operation
33.	Saurashtra Containers Pvt. Ltd.	CFS	In Operation
34.	Transworld Terminals Pvt. Ltd.		In Operation
04.	Mundra International Container Terminal		
35.	(DP World)		In Operation
36.	Central Warehousing Corp. Ltd.		In Operation
37.	Ruby Shipping		In Operation
38.	Suresh Biz Globe	Trading Unit	In Operation
39.	Maruti Suzuki India Limited (PDI Yard)	Pre Delivery Inspection Yard	In Operation
40.	Britannia Industries Limited	Food Products	In Operation
41.	Mundra Solar Photo Voltaic Ltd.		In Operation
42.	Mundra Solar Technopark Pvt. Ltd.	-	In Operation
43.	Vishakha Renewable Pvt Ltd	Electronics Manufacturing	In Operation
44.	Vishakha Solar Films Pvt Ltd	- Cluster -	In Operation
45.	Vishakha Metals Pvt Ltd		In Operation
46.	Adani Power (Mundra) Limited	Thermal Power Plant	In Operation
47.	Adani Renewable Energy (KA) Ltd.	Wind Energy	In Operation
	AMSIPL- Samudra Township (including residential units,		· · · · · · · · · · · · · · · · · · ·
48.	STP 2.5 MLD, hospital, commercial complex, school etc.)	Social Infrastructure	In Operation
49.	MPSEZ Utilities Ltd.	Common Effluent Treatment Plant 2.5 MLD	In Operation
50.	Hirise Hospitality Pvt. Ltd.	Beetle smart hotel	In Operation

Compliance report of Environment Clearance for the project "Multi Product SEZ" and CRZ Clearance for the project "Desalination, Sea Water Intake, Outfall Facility and Pipeline at Mundra, Dist. Kachchh, Gujarat of M/s. Adani Ports and SEZ Limited" vide MoEF letter No. 10-138/2008-IA.III dated 15th July, 2014.

Sr. No.	Conditions	Compliance Status as on 30.09.2021
Part	- A: Specific Conditions	
i.	PP shall abide by the final order/decision of Hon'ble Supreme Court in SLP (Civil) no. 1526/2014 and connected matters.	Point noted and will be complied. Vide order dated 14.07.2014, the Hon'ble Supreme Court directed MoEF&CC to complete the process of environmental clearance to the MSEZ project of APSEZ within eight weeks. MoEF&CC issued EC and CRZ clearance to the proposed project vide letter dated 15.07.2014. Hence, the SLP (Civil) no. 1526/2014 is deemed closed. Details of the same were submitted along with EC Compliance report for the period Apr'18 to Sep'18.
ii.	Properly conserve the creeks, river and the mangroves area in the area.	 Complied. This reply covers condition no ii, iii, ix, x, xi, xii & xiii. Conservation of creeks and rivers: The prominent creek system (main creeks and small branches of creeks) in and around APSEZ are: (1) Kotdi (2) Baradimata (3) Navinal (4) Bocha (5) Mundra (Oldest port (Juna Bandar) leading to Bhukhi river). Rivers passing through the APSEZ area are: (1) Khari (2) Nagmati (3) Phot (4) Bhukhi (5) Dhaneshwari (6) Buchiya (7) Jidal. All the rivers passing through the SEZ area are dry throughout the year except for monsoon season. All creeks as well as rivers are in existence allowing free flow of water and there is no filling or reclamation of any creek or river area. APSEZ has so far constructed 19 culverts having total length of approx. 1100 m with total cost of INR 20 Crores. Three RCC Bridges have also been constructed over Kotdi creek with total length of 230 m and cost of INR 10 Crores. Details were submitted along with compliance report submission for the period of Apr'17 to Sep'17. This aspect is also confirmed from the recent study of NCSCM in 2017-18, which highlights the bathymetry data of



Sr.	Conditions	Compliance Status as on
Sr. No.	Conditions	 30.09.2021 the entire coast around APSEZ. From the bathymetry data it can be concluded that there are sufficient depths at the creek mouths and all creek mouths are open allowing flushing of water. From the APSEZ operations, there is no discharge of any sewage or effluent to the water streams. Conservation of Mangroves: In and around APSEZ, approx. 1800 ha. mangrove area was identified by NIO in an EIA report prepared the year 1998. Out of this 1800 ha area, 1254 ha area was further demarcated as potential mangrove conservation by NIO in the year 2008 (as part of the EIA report of WFDP). It may be noted that the entire area of 1254 ha is not covered with mangroves. Entire area is being conserved and there is no disturbance to the mangroves within this area. As per MoEF&CC directive, APSEZ entrusted NCSCM to demarcate mangroves in and around APSEZ area. As per their study, presently, mangrove cover in and around APSEZ was over 2340 ha. The analysis of the comparison between 2011 and 2016-17 has shown an overall growth of 246 ha.



Sr. No.	Conditions	Compliance Status as on 30.09.2021			
		Sr. No.	Recommendations	Compliance	
		<u>No.</u> 1.	Mangrove mapping and monitoring in and around APSEZ	 APSEZ entrusted NCSCM, Chennai to carry out Monitoring of mangrove distribution in creeks in and around APSEZ and shoreline changes in Bocha island. As a part of this study, overall growth of mangroves in the creeks in and around APSEZ was assessed comparing Google earth images of 2017 & 2019 and it is observed that there was increase in mangrove cover between March 2017 and September 2019 to the extent of 256 Ha, which is about 10.7%. This suggests that the mangroves and the tidal system in the creeks remain undisturbed over this period. Analysis of data between categories indicated that there was an increase in dense mangroves and also conversion of scattered to sparse which also shows that the growth of mangroves in a progressive direction. Hence, there is an overall growth of mangroves in creeks in and around APSEZ, Mundra is 502 Ha between 2011 and 2019. 	
				• The cost of the said study was INR 23.56 Lacs incurred by APSEZ.	
		2.	Tidal observation in creeks in and around APSEZ	 APSEZ carried out the tidal observations at locations similar to 2017 in Kotdi, Baradimata, Navinal, Bocha and Khari creeks under the guidance of NCSCM. The observed tidal ranges indicate that the creeks experience normal tidal ranges, adequate for the growth of mangroves. The cost of the said activity was INR 1.0 Lacs. 	
		3.	Removal of Algal and Prosopis growth from mangrove areas	 Algal and Prosopis growth monitoring was done in and around mangrove area and algal encrustation was found in some of the mangrove areas, which has been removed manually. The cost of the said activity was INR 1.2 Lacs. 	
		4.	Awareness of mangroves	 Adani Foundation – CSR Arm of Adani group has done awareness 	



From : Apr'21 To : Sep'21

Sr.	Conditions	Compliance Status as on		
No.		 importance in surrounding communities Adani Foundation has also provided 8.95 lacs kg Dry Fodder and 24.25 lacs kg Green fodder in 21 villages of Mundra and Anjar Block to support the resource dependent villagers, to avoid their dependency on mangroves. The expenditure for fodder supporting activities was approx. 122.7 Lacs during FY 2021-22 (Till Sep'21). Village Gauchar land development for the fodder cultivation to made fodder in scarcity phase. With the support of Gauchar Seva Samiti Grassland development in Siracha – 85 Acre & Zarpara – 25 Acre done which resulted in total production of 82 ton. Other than this dedicated security guard with gate system deployed by APSEZ across the coastal area and no any unauthorized persons allowed within coastal as well as mangrove areas 		
111.	Ensure that mouths of all the creeks are kept open to ensure flushing of the creeks.	 areas. Refer CSR report attached as Annexure – 1. Details of activities done as a part of GCZMA recommendations and NCSCM mangrove conservation action plan were submitted as a part of last half yearly EC compliance report for the period Oct'20 to Mar'21. Complied. • The prominent creek system (main creeks and small branches of creeks) in and around APSEZ are: (1) Kotdi (2) Baradimata (3) Navinal (4) Bocha (5) Mundra (Oldest port (Juna Bandar) leading to Bhukhi river). • All above creek mouths are open allowing free flow of water in to the creeks and surrounding areas and there is no filling or reclamation of any creek area. • This aspect is also confirmed from the recent study of NCSCM which highlights the bathymetry data of the entire coast around APSEZ. • From the bathymetry data it can be concluded that there are sufficient depths at the creek mouths and all creek		



Sr. No.	Conditions	Compliance Status as on 30.09.2021
		mouths are open allowing flushing of water.Please refer Specific Condition no. ii for further details.
iv.	Bring the creeks to the condition as was seen in the satellite map of 2005 which will be a	Not applicable This reply covers condition no iv, v, vi.
	"reference" satellite map and a copy of which shall be sent to you separately. Submit once in a year	The stated conditions were stipulated in the EC and CRZ clearance with respect to the pending SCNs and based on Ms. Sunita Narain committee report. In continuation to the SCNs and subsequent submissions by APSEZ, MoEF&CC issued a
	latest satellite map which can be compared with the reference satellite map of 2005 to ensure that no modifications in the	final order vide letter dated 18.09.2015 (which disposed the pending Show Cause Notices). Full compliance of the directions issued vide the said order is provided as Annexure – B .
	creeks, rivers, mangroves and mouth of creeks have taken place.	It may be noted that the stated conditions related to the satellite image of 2005 are not imposed to APSEZ as part of the said order. Hence, APSEZ has made submission to
vi.	Any direction issued by the MoEF with respect to the report submitted by Ms Sunita Narain Committee shall be complied with by the Proponent as applicable.	MoEF&CC vide letters dated 23.05.2016 and 07.11.2016. Copies of the said letters were submitted along with compliance report submission for the period from Oct'16 to Mar'17. Further there are no directions from MoEF&CC.
vii.	At its cost get Inspection study done once in a year by the organizations like NEERI or any organization approved by this Ministry	Complied. NEERI, Nagpur has been appointed to carry out the inspection study for the year 2021-22 at a cost of INR 5 Lacs.
	approved by this Ministry to - (i) ensure compliance of all the EC conditions (ii) development of SEZ meeting of the environment norms, and (iii) advise any mid-term correction that can be introduced depending on the recommendation of the independent Third Party.	Site visit was conducted on $6^{th} \& 7^{th}$ October, 2021 and compliance report of the period from Oct'20 to Mar'21 was reviewed by NEERI. It has been concluded all the conditions stipulated in EC are being compiled and there is no violation of any condition. Copy of the certificate is annexed as Annexure – 2 .



Sr. No.	Conditions		Compliance 30.09		
viii.	"Consent for Establishment" for the SEZ shall be obtained from Gujarat Pollution Control Board under Air and Water Act and a copy shall be submitted to the Ministry before start of any construction work at the site.	Gujarat Pol GPCB/CCA-K 16.04.2012. Regional Off The CtE w submission f The project (CtE) and C	Establish (CtE) is lution Control E UTCH-1044/ GPC Copy of the same ice, Bhopal vide o vas also submitt or the period Oct'19 has been develope onsent to Operate rce CtO are mentic	Board vide the B ID 31463/ 10 was submitted our letter dated ed with comp 5 to Mar'16. ed as per Conser e (CtO) granted	bir letter no. 09800, dated to MoEF&CC, 5 th Aug, 2014. Dliance report
		Permission	Project	Ref. No. / Order No.	Valid till
		CtO-Fresh	Multi-Product SEZ	AWH – 88998	21.08.2022
		Ct O – Amendment	Multi-Product SEZ	AWH – 97361	21.08.2022
		Compliance further chan	Os were submitte report for the Oct ge.		
ix.	PP shall get detailed bathymetry done for all the creeks and rivers within Port and SEZ areas along with mapping of co- ordinates, running length, HTL, CRZ boundary, mangrove area including buffer zone through NCSCM /NIOT. PP shall also get prepared a detailed action plan for conservation of creeks /mangrove area etc through NCSCM/NIOT and submit the same to GCZMA for their examination and recommendation. GCZMA	 NCSCM to c include the f Detail bat Demarcati Demarcati Preparatic conservat In order to number of si Bathymeth Topograph Mangrove Sampling 	he MoEF&CC dire arry out the detai ollowing: hymetry and topog on of mangrove ar on of HTL and CRZ on of a com ion plan for protect complete the st te survey of creeks by survey of creeks by survey of intertion survey (health and of soil and water for jical parameters	led study. Scope raphy survey of c eas and buffer zo areas with co-o prehensive and tion of creeks an udy, NCSCM ha re mentioned bel dal areas area demarcatio	e of the study creeks one rdinates d integrated d mangroves as carried out low:



Sr. No.	Conditions	Compliance Status as on 30.09.2021
110.	will submit its recommendations to MoEF for approval.	 Tide and currents data collection (including residence time of tidal water) study
		Based on the study, the following points can be summarized:
		 There is no obstruction to any water stream (creeks / branches of creeks / rivers) Presently, mangrove cover in and around APSEZ is over 2340 ha. There was substantial growth in mangrove cover to the tune of 246 ha (comparison between 2011 and 2016-17)
		 Majority of the development at Mundra has happened between this tenure. Hence it can be interpreted that the infrastructure development has not left any adverse impacts on ecology. Please refer specific condition no. ii above for further details.
х.		Being complied
	CRZ area on land with GPS coordinates in consultation with GCZMA/ the agency which has done the HTL /LTL demarcation for the area. There shall be no	For demarcation of HTL and CRZ areas, NCZMA has approved the CZMP of Kutch region vide 39 th NCZMA meeting, held on 13.01.2020. However the map are yet to be published, Once the maps are published, NCSCM will issue the final maps for the project area of APSEZ. The said maps will then be submitted to GCZMA and MoEF&CC by APSEZ.
	allotment of plot/s in CRZ area to industries. No industrial activity within CRZ area except the port and harbor & the foreshore facilities shall be allowed as committed.	 In addition to that please note that There is no allotment of plot(s) in CRZ area to any industry. Only those activities which are allowed within CRZ area are being carried out (with due approvals from concerned authorities) No industrial activity within CRZ area except the port and harbor & the foreshore facilities are carried out.
xi.	Till the approval of action plan for conservation and protection of creeks /mangrove area, the CRZ area within SEZ shall be demarcated as "No Development Zone". PP shall not allow /	Complied The action plan for conservation of creeks and mangrove areas is prepared by NCSCM and the same is submitted to GCZMA and MoEF&CC for their examination and recommendation. The main action plan as per the study are mentioned summarized below:
	undertake any	• Monitoring of mangrove cover in Jan/Mar, 2020 using latest



Sr. No.	Conditions	Compliance Status as on 30.09.2021
	development in CRZ area of SEZ.	 satellite images and validation with field observations Monitoring of tidal range in the mangrove areas and comparison with the data collected during 20 17. Removal of silt / sand spits from the central part of navinal creek Dredging of shallow area off Bocha Island to reduce current velocity. Please refer specific condition no. ii for further details w.r.t. Mangrove Conservation Action Plan. No development is carried out in the 'No Development Zone' (i.e. CRZ area of SEZ).
xii.	The implementation of action plan approved by the MoEF shall be monitored by the NCSCM/NIOT. Compliance with action plan shall be submitted to GCZMA and to MoEF, RO at Bhopal along with six monthly monitoring report.	Point noted and will be complied The action plan for conservation of creeks and mangrove areas is prepared by NCSCM and the same was submitted to GCZMA and MoEF&CC for their examination and recommendation. Please refer specific condition no. ii for further details w.r.t. Mangrove Conservation Action Plan.
xiii.	PP shall earmark separate budget for the implementation of the above action plan. The details of the expenditure shall be submitted to GCZMA and to MoEF, RO at Bhopal along with six monthly monitoring report.	 Point noted and will be complied A separate budget has been allocated and incurred by APSEZ for implementation of mangrove conservation action plan. Monitoring of mangrove distribution in creeks in and around APSEZ and shoreline changes in Bocha island – 23.56 Lacs Algal & Prosopis Removal Work from mangrove area – 1.2 Lacs Tide Level Monitoring within creeks around APSEZ – 1.0 Lac Fodder supply to the villagers (Apr'21 to Sep'21) – 122.7 Lacs
xiv.	All the industry in SEZ shall be connected through impervious	Please refer specific condition no. ii above for further details. Complied. As per the Lease Deed agreement, existing industries are well



Sr. No.	Conditions	Compliance Status as on 30.09.2021				
	drainage lines to the STP/CETP for the discharge of their sewage or industrial effluent. There shall not be any discharge to creeks /	connected with impervious pipeline to discharge their effluent / sewage after confirming to the inlet norms of CETP. Typical copy of the Lease Deed (Agreement) was submitted along with compliance report submission for the duration of Oct'16 to Mar'17.				
	rivers. PP shall be accountable for implementing this condition and necessary clause shall be incorporated in the MoU	Entire quantity of treated wastewater from CETP is being utilized for horticulture purpose within SEZ area. No discharge is allowed in to creeks / rivers. Same practice will be continued in future as well and capacity enhancement of CETP will be carried out based on requirement.				
	while allotting the plot to the individual industries.	List of CETP member units were submitted along with half yearly EC compliance report for the period Oct'19 to Mar'20. And there is no further change.				
		The industries which treat the sewage / effluent within their premises comply the stipulated norms of discharge given by GPCB. Through regular monitoring it is ensured by APSEZ that the treated water is used for gardening within the respective industries and there is no discharge to any water body including rivers or creeks.				
xv.	PP shall not carry out any river course modification.	Complied				
	nver course modification.	The project was conceptualized in such a way that no river course modification is required to be carried out. All the rivers passing through SEZ are maintained through proper path for area drainage.				
xvi.	The individual industrial units shall obtain prior EC	Complied.				
	under EIA Notification, 2006 as applicable.	All industrial units comping up in within the SEZ are informed and aware about the said requirement. Out of total units established within SEZ, only Adani Power Limited, Dorf Ketal and Jeson Industries falls under purview of EIA Notification 2006 and they have obtained their specific EC as applicable. The condition is being followed on case-to-case basis as applicable.				
xvii.	Proponent shall identify 200 ha of land for	Complied.				
	mangrove plantation as per the condition laid by SEAC.	100 Ha. Mangrove plantation is carried out by SAVE at Tala Tadav village of Khambhat Taluka of Anand district. A final report of SAVE was submitted along with half yearly compliance report for the period Apr'17 to Sep'17.				



Sr. No.	Conditions	Compliance Status as on 30.09.2021					
		100 Ha. Mangrove plantation is carried out by GEC. From which 38 ha. plantation is completed at Tala Tadav village of Khambhat Taluka of Anand district during 2017-18 and remaining 62 ha. Plantation is completed at Aliya Bet of Bharuch district during 2018-19. A final report of GEC was submitted along with half yearly compliance report for the period Oct'18 to Mar'19.					
	50 meter buffer from the existing mangrove area should be provided for any developmental activity. Proponent shall develop	Complied. 50-meter buffer from the existing mangrove area as per the CRZ notification is being maintained and all developmental activities are being carried out as per the approval only. Being complied.					
	the green belt with 3 layers of canopy all along the periphery.	APSEZ has developed "Dept. of Horticulture" which is taking measures/ steps for terrestrial greening as well as mangrove plantation. Development of greenbelt at various locations within the SEZ is an ongoing activity. Green belt of 3 layer canopy will be developed as part of the development of SEZ. The species such as Ficus Infectoria, Ficus religiosa, Terminalia arjuna, Cocos nucifera, Washingtonia fillifera,					
		Casurina spp., Azadirachta Indica, Eucalyptus spp., Jatropha curacus, Ficus bengalensis, Subabool spp., Casia fistula, Date Palm and Delonix regia were grown in SEZ area.					
		Width of the green belt varies from 2 m to 8 m and density varies from 1500 to 2000 trees per hectare at various locations. Total 146.83 hectares of land with approx. 2.55 Lacs trees is developed within SEZ area till date. So, far APSEZ has developed 486.19 Ha area as greenbelt with plantation 9.4 Lacs trees within the entire APSEZ area.					
		Please refer Annexure – 3 for further details regarding greenbelt development and mangrove afforestation. An updated green belt development plan is also attached as part of the said annexure. Total expenditures of the horticulture dept. for the financial year of 2021-22 (Till Sep'21) have been INR 605 lakh.					
		It may be noted that individual industrial units have developed the greenbelt within their premises based on their planning & approvals and new industries coming up any will also comply					



Sr. No.	Conditions	Compliance Status as on 30.09.2021					
		as per their approvals. The same is being ensured by the environment monitoring committee of APSEZ.					
		For the area where further development is yet to be carried out, APSEZ will ensure that greenbelt with 3-layer canopy is developed by either APSEZ or the industrial unit to whom the land is allotted. Photographs showing the 3-layer canopy greenbelt developed within APSEZ were along with half yearly compliance report for the period Oct'18 to Mar'19.					
XX.	All the recommendation of the EMP shall be complied with in letter and spirit. All the mitigation measures submitted in the EIA report shall be prepared in a matrix format and the compliance for each	Compliance report of environmental management plan and mitigation measures proposed as part of the EIA repot is summarized below. The same is submitted to the concerned authorities including MoEF&CC, RO, Bhopal as part of the six monthly compliance reports. Details of the past six					
	compliance for each mitigation plan shall be submitted to MoEF along with half yearly compliance report to MoEF-RO.	Sr. No.Compliance periodDate of submission1Apr'18 to Sep'1830.11.20182Oct'18 to Mar'1931.05.20193Apr'19 to Sep'1928.11.20194Oct'19 to Mar'2020.05.20205Apr'20 to Sep'2026.11.20206Oct'20 to Mar'2125.05.2021					
		Summary of the compliance to the measures suggested in EMP are given in Annexure – 4 .					
xxi.	There shall be no disturbance to the sand dunes. The pipelines shall be laid using advanced method viz. Horizontal Directional Drilling (HDD) so as to avoid disturbance to the sand dunes/creeks/	Complied. There is no sand dune in the SEZ area. Point noted. No pipelines for intake and outfall of sea water are laid till now and same will be studied as and when required. HDD method will be explored for creek crossing for other pipelines.					
Dari	mangroves. t – B: General Conditions						
Fail							
L	Construction Phase						

i Provision shall be made Not applicable at present.

of

housing

for the



Sr. No.	Conditions	Compliance Status as on 30.09.2021				
	construction labour within the site with all necessary infrastructure and facilities such as fuel for cooking, mobile toilets, mobile STP, safe drinking water, medical health care, creche etc. The housing may be in the form of temporary structures to be removed after the completion of the project.	Most of the construction labours reside in the nearby villages where all basic facilities are easily available. There are no housing requirements for labours inside the project area.				
ii	A first aid room will be provided in the project both during construction and operation of the project.	Complied. APSEZ has established Occupational Health Center & First Aid facility at different locations within SEZ, which will be utilized during entire construction as well as operation phase of SEZ project. In case of emergency situation requiring higher level of treatment, the facilities at Adani hospital (Multi-Specialty) having 110 bedded facilities located with SEZ area can be utilized.				
iii	All the topsoil excavated during construction phase should be stored for use in horticulture/landscape development within the project site.	Complied. Excavated topsoil, if any, will be used for the horticulture /landscape development within the project site.				
iv	Disposal of muck during construction phase should not create any adverse effect on the neighboring communities and be disposed, taking the necessary precautions for general safety and health aspects of people, only in approved sites with the approval of competent authority.	within the project site.				
V	Soil and ground water samples will be tested to ascertain that there is no	Complied. Environment Monitoring is being carried out on regular basis in Port & SEZ areas through NABL accredited and MoEF&CC				



Sr. No.	Conditions	Compliance Status as on 30.09.2021						
	threat to ground water quality by leaching of heavy metals and other	Summa	approved agency namely M/s. Pollucon Laboratories Pvt. Ltd. Summary of the ground water as well as soil assessment for duration from Apr'21 to Sep'21 is mentioned below.					
	toxic contaminants.	Bara H						
		Bore Hole Water Sampling:						
		Sampling locations & frequency: 2 nos. (Half Yearly)						
		Sr. No.	Sr. Parameter Unit Max Value M					
		1	рН			7.76	7.73	
		2	Salinity		ppt	5.83	2.97	
		3	Oil & Grease		mg/L	ND*	ND*	
		4	Hydrocarbon		mg/L	ND*	ND* ND*	
		5	Lead as Pb Arsenic as As		mg/L mg/L	0.058 ND*	ND*	
		7	Nickel as Ni		mg/L	ND*	ND*	
		8	Total Chromium as C	r	mg/L	0.039	0.037	
		9	Cadmium as Cd	1	mg/L	ND*	ND*	
		10	Mercury as Hg		mg/L	ND*	ND*	
		11	Zinc as Zn		mg/L	0.63	0.42	
		12	Copper as Cu		mg/L	ND*	ND*	
		13	Iron as Fe		mg/L	0.41	0.27	
		14	Insecticides/Pesticid		mg/L	ND*	ND*	
		15	Depth of Water Level Ground Level	l from	meter	2.18	2.10	
					*	ND = Not Detected		
		Comparison of the present data with baseline data for						
			arest locations for Soil.				7	
		Sr. No.	Parameter		Unit	Dhrub statio	n Zarpara village	
		1	рН			7.73	8.1	
		2	Lead as Pb		mg/L	ND*	ND*	
		3	Nickel as Ni		mg/L	ND*	0.146	
		4	Total Chromium as Cr	r	mg/L	0.039	0.039	
		5	Iron as Fe		mg/L	0.41	0.258	
		6	Insecticides/Pesticides		mg/L	Absent	ND*	
			Depth of Water Level from GL meter 2.1 1.7				I.7 ND = Not Detected	
							ND = NOI Delected	
			ma lin a .					
			mpling:					
		Sampling locations & frequency: 4 nos. (Half Yearly)						
		Sr. No.	Parameter	Unit	Ma	ax. Value	Min. Value	
		1	pH			9.18	8.32	
		2	Nitrogen as N	%		0.34	0.04	
		3	Phosphorus as P	mg/kg		379	158	
		4	Potassium as K	mg/kg		204	102	
		5	Baron as B	mg/kg		3.53	1.75	
		6	Calcium as Ca	mg/kg		479	318	
1		7	Magnesium as Mg	mg/kg		742 0.73	352	
		Q	Iron as Eo	0/				
		8	Iron as Fe	%			0.49	
		9	Moisture	%		8.40	6.84	
					am			



Adani Ports and Special Economic Zone Limited, Mundra.

From : Apr'21 To : Sep'21

Sr.	Conditions	Compliance Status as on						
No.		30.09.2021						
		12	TVC	CFU/gm	3.1*10 ⁶	2.1*10 ⁵		
		Heavy M						
		13	Cadmium as Cd	mg/kg	ND*	ND*		
		14	Antimony as Sb	mg/kg	ND* ND*	ND* ND*		
		15 16	Arsenic as As Thorium as Th	mg/kg	ND*	ND*		
		10	Lead as Pb	mg/kg mg/kg	ND*	ND*		
		17	Chromium (VI) as Cr	mg/kg	ND*	ND*		
		19	Cobalt as Co	mg/kg	25.8	12.4		
		20	Copper as Cu	mg/kg	42.9	15.4		
		21	Nickel as Ni	mg/kg	19.8	8.32		
		22	Manganese as Mn	mg/kg	356	258		
		23	Vanadium as V	mg/kg	9.30	8.13		
				3 3		*ND = Not Detected		
			rison of the pre locations for Sc Parameter		th baseline	data for the Zarpara village		
		1	pH		8.92	6.45		
		2	Nitrogen as N	%	0.21	1.38 gm/kg		
		3	Phosphorus as P	mg/kg	268	1230		
		4	Potassium as K	mg/kg	149	62120		
		5	5 Calcium as Ca mg/		374	1500		
		6	5		382	1580		
		7	Iron as Fe %		0.61	1.34		
		8	Organic Matter %		0.73	0.98		
		9	CEC	meq/100 gm	9.92	7.4		
		 From the above results it can be inferred that The ground level in this area is saline in nature due to close proximity to the coast. There is no threat to ground water quality by leaching of heavy metals and other toxic contaminants. There is no leaching of heavy metals and other toxic contaminants through soil. Please refer Annexure - 5 for detailed analysis reports. Approx. INR 9.56 Lakh is spent for all environmental monitoring activities during the compliance period i.e. Apr'21 to Sep'21 for overall APSEZ, Mundra. 						
vi	Construction spoils, including bituminous material and other hazardous materials, must not be allowed to contaminate watercourses and the	Complied. Construction spoils including bituminous material is being kept at identified temporary storage area outside CRZ and is being utilized for area development purpose as and when required.						



Sr. No.	Conditions	Compliance Status as on 30.09.2021
	dump sites for such material must be secured so that they should not leach into the ground water.	Hazardous materials such as diesel, lube oil etc. are handled with utmost care and all applicable rules are followed. Storage area is provided with paving and spill kit to ensure there is no contamination to soil or ground water.
	water.	Used oil is sold to GPCB approved recycler namely M/s. Aroma Petrochem, Bhavnagar and Aviation Corporations, Bhachau. Oily rags are being disposed though co-processing at cement industries namely M/s. Ambuja Cement Ltd., Kodinar. Dates of validity of all the vendors and details of the same were submitted along with last half yearly EC compliance report for the period Apr'18 to Sep'18. Necessary approvals from GPCB for disposal of hazardous wastes are obtained. Authorization copy was submitted with compliance report submission for the period Apr'17 to Sep'17.
		Individual units within SEZ are handling their hazardous wastes as per Hazardous waste rules – 2016 after obtaining necessary permissions from GPCB.
vii	Any hazardous waste generated during construction phase should be disposed off as per applicable rules and norms with necessary approvals of the Gujarat Pollution Control Board.	Complied. All the hazardous wastes are being handled as per Hazardous Waste Rules – 2016. Please refer Point No. vi (General Condition: Construction Phase) for further details.
Viii	The diesel generator sets to be used during construction phase should be low sulphur diesel type and should conform to Environment (Protection) Rules prescribed for air and noise emission standards.	Complied. DG sets are being used only as power back up source in case of power failure. Presently, cumulative capacity of all DG sets installed at APSEZ within SEZ area is 3410 KVA. During the compliance period of Apr'21 to Sep'21, there was no instance of power failure hence it was not required to operate the DG sets.
	The discel required for	All the DG sets are of low sulphur diesel type. Details of the same were submitted along with half yearly compliance report for the period Apr'20 to Sep'20. DG sets are being used in conformance to the EPA norms and proof for the same was submitted along with compliance period i.e. Apr'17 to Sep'17.
IX.	The diesel required for	Complied.



Sr. No.	Conditions		Compliance Status as on 30.09.2021				
	operating DG sets shall be stored in underground tanks if required; clearance from Chief Controller of Explosives shall be taken.	Diesel is stored in the underground tank located in existing port area and approval of the same from Chief Controller of Explosives is obtained from PESO with License no. P/HQ/GJ/15/5188 (P283539) dated 23.01.2020 and is valid till 31.12.2022. Details of the same were submitted along with half yearly EC Compliance report for the period Oct'19 to Mar'20.					
x	Vehicles hired for bringing construction material to the site should be in good condition and should have a pollution check certificate and should conform to applicable air and noise emission standards and should operate only during non-peak hours.	Complied. The vehicles of on-going construction work enter inside the premises only after passing through the fitness check at vehicle health-check centre established by APSEZ. At the vehicle health check-up centre, parking light, reverse light, Horne, wheel, breaks, mirror, etc. are checked before allowing the vehicle to enter the site. Valid PUC Certification is also being checked for all the vehicles while entering in to APSEZ premises. Majority of the vehicles bringing construction materials are					
xi	Ambient noise levels should conform to residential standards both during day and night. Incremental pollution loads on the ambient air and noise quality should be closely monitored during construction	 operated during non-peak hours. Complied. Ambient Air Quality and Noise monitoring are being carried out by NABL accredited and MoEF&CC authorized agence namely M/s. Pollucon Laboratories Pvt. Ltd. Summary of the same for duration from Apr'21 to Sep'21 is mentioned below. Air sampling locations & frequency: 8 nos. (twice a week) Noise sampling locations & frequency: 5 nos. (once in the same for the same for					
	phase. Adequate measures should be made	month) Parameter	llmit	Max	Min	Down Limit [®]	
	to reduce ambient air and	AAQM	Unit	Мах	Min	Perm. Limit ^{\$}	
	noise level during construction phase, so as	PM ₁₀	μg/m³	98.82	36.42	100	
	to conform to the	PM _{2.5}	μg/m ³	57.32	15.58	60	
	stipulated standards by	SO ₂	μg/m ³	25.50	6.22	80	
	CPCB/GPCB.	NO ₂	µg/m³	42.44	13.50	80	
		Noise	Unit	Leq Max	Leq Min	Leq Perm. Limit*	
		Day Time	dB(A)	72.4	48.4	75	
		Night Time	dB(A)	69.5	43.5	70	



Sr. No.	Conditions	Compliance Status as on 30.09.2021
		^{\$} as per NAAQ standards, 2009 * as per CC&A granted by GPCB Values recorded confirms to the stipulated standards.
		Such environmental monitoring is being carried out on continuous basis at stipulated frequencies. The analysis results are being closely observed for incremental pollution load. From the above results and past data, it can be inferred that the emission levels are well within the prescribed standards. All the analysis data collected are submitted to the concerned authorities as part of the six-monthly compliance reports. The data is also submitted to GPCB on monthly basis as part of the online submission – Monthly Patrak.
		Please refer Annexure – 5 for detailed analysis reports. Approx. INR 9.56 Lakh is spent for all environmental monitoring activities during the compliance period i.e. Apr'21 to Sep'21 for overall APSEZ, Mundra.
		 Following safeguard measures are taken for abatement of dust and noise emissions. Regular sprinkling on road and other open area Regular cleaning of roads through mechanized equipments Development of greenbelt along the periphery of the storage yards/back up area D.G. Sets having Acoustic enclosures Transportation of loose dry cargo through covered vehicles / wagons / conveyer system Regular maintenance of plant machineries and equipments
		Individual member units are also carrying out environmental monitoring in line with their permissions and the same is also being ensured during industry site visit. Analysis reports of member units are also attached as Annexure – 5 .
xii	Fly ash should be used as building material in the construction as per the provisions of Fly Ash Notification of September, 1999 and amended as on 27 th August, 2003. (The above condition is applicable	Complied. Fly ash generated from Adani Power Limited, Mundra is being disposed by selling to Cement and Brick Manufacturing units. Dring compliance period i.e. Apr'21 to Sep'21 approx. 0.2 MMT of fly ash has been disposed by selling to cement and brick manufacturing units. Fly ash mixed paver blocks are being used for development of back up area, footpath, colonies area, parking area, approach road etc. as and when require.



Sr. No.	Conditions	Compliance Status as on 30.09.2021
	only if the project site is located within 100 Kms of Thermal Power Stations).	Fly ash based PPC cement is used for construction activity.
xiii	Ready mixed concrete must be used in building	Complied.
	construction.	Only RMC is used for construction activity.
xiv	Storm water control and its re-use should be regulated as per CGWB and BIS standards for various applications.	Complied. Storm water drainage systems are provided. There are no perennial rivers and the possibility of storm water run-off is only during monsoon season. The area is receiving scanty rainfall and there is no continuous flow of water during monsoon. Therefore presently, the storm water drainage is designed to facilitate the area drainage meeting with the downstream part of water area.
XV	Water demand during construction should be reduced by use of pre- mixed concrete, curing agents and other referred best practices.	Complied. Only RMC is used for construction activity.
xvi	Permission to draw ground water shall be obtained from the competent Authority prior to construction /operation of the project.	Complied. No ground water is used during construction & operation stage of the project. Current sources of water are water through GWIL and desalination plant of APSEZ Average, water consumption for entire APSEZ area is 3.93 MLD during the compliance period Apr'21 to Sep'21.
xvii		Not applicable As per the master planning all types of wastewater generated are transferred through common conveying system for providing desired treatment at CETP. Treated wastewater is utilized for gardening purpose within the premises of APSEZ / individual industries. It may be noted that condition number xvi to xxi are imposed on all member industries coming up within the SEZ areas (as part of the Lease Deed agreement). The same practice will be continued in future also. As suggested by RO, Bhopal during the site visit, an environment monitoring committee is formed which are ensuring strict compliance of the stipulated



Sr. No.	Conditions	Compliance Status as on 30.09.2021
xviii	Fixtures for shower, toilet flushing and drinking should be of low flow either by use of aerators or pressure reducing devices or sensor based control.	 Complied. Water flow reducers are installed at various locations within APSEZ. The water flow reducers consume approx. 66% less water compared to the normal tap. Water free urinals are also installed at Port User Buildings for water conservation. In phase wise manner, all the fixtures will be replaced with such water efficient devices. Water flow reducers (total 8740 nos.) are provided in taps of various operation and administrative buildings to
		 reduce the water consumption and are in use. Total 128 Water-free urinals are installed and in operation within APSEZ.
xix	Use of glass may be reduced by up to 40% to reduce the electricity consumption and load on air-conditioning. If necessary, use high quality double glass with special reflective coating in windows.	Complied Majority of the building envelops are constructed with energy efficient building materials. While using glass, wherever required, it is ensured that only high-quality glass with reflective coating is used.
xx	RoofshouldmeetprescriptiverequirementsasperEnergyConservationBuildingCode by using appropriatethermalinsulationmaterialtofulfillrequirements.	Complied Majority of the building envelops (including roofs) are constructed with ECBC compliant building materials having appropriate thermal insulation.
xxi	Opaque wall should meet prescriptive requirement as per Energy Conservation Building Code which is proposed to be mandatory for all air-conditioned spaces while it is aspirational for non-air-conditioned spaces by use of appropriate thermal	Complied Majority of the building envelops (including walls) are constructed with ECBC compliant building materials having appropriate thermal insulation.



Sr. No.	Conditions	Compliance Status as on 30.09.2021
	insulation material to fulfil these requirement.	
xxii	The approval of the competent authority shall be obtained for structural safety of the buildings due to earthquake, adequacy of firefighting equipments, etc. as per National Building Code including protection measures from lightning etc.	Complied Mundra falls in seismic zone V. All the building structures constructed, if any, will meet the requirements of the applicable guidelines for safety. The same practice will continue in future also. However, being a developer, no buildings are constructed by APSEZ.
xxiii	Regular supervision of the above and other measures for monitoring should be in place all through the construction phase, so as to avoid disturbance to the surroundings.	Complied. SEZ industries were visited to check measures taken for Energy Conservation, Water Conservation, Waste and Hazardous waste management and phase out plan of Ozone depleting substance during the compliance period. Various industries shared the data in line with above reference. Details of the same were submitted along with EC compliance report for the period Apr'18 to Sep'18.
		It may be noted that condition number xvi to xxi are imposed on all member industries coming up within the SEZ areas (as part of the Lease Deed agreement). The same practice will continue in future also. As suggested by RO, Bhopal during the site visit, an environment monitoring committee is formed and ensures strict compliance of the stipulated conditions by individual industries.
		EMS and Compliance verification of individual SEZ units carried out during the compliance period w.r.t. Water & Wastewater Management, Air Management, Hazardous & Non-Hazardous Waste Management, Greenbelt, etc. in line with their statutory permissions and there was no any major non-compliance observed.
xxiv	Under the provisions of Environment (Protection) Act 1986, legal action shall be initiated against the project proponent if it is found that construction	Point noted. Wherever applicable, construction activities have started only after obtaining environmental clearance.



From : Apr'21 To : Sep'21

Sr. No.	Conditions	Compliance Status as on 30.09.2021
	of the project has been	
	started without obtaining	
	environmental clearance. Operation Phase	
i	The PP while issuing the	Complied.
	allotment letter to	complica.
	individual member units shall specifically mention the allowable maximum quantity of water usage and effluent generated by each member unit.	Provisions are made while issuing the allotment letter to individual member units for specifically mentioning the allowable maximum quantity of water usage and effluent generated by each member unit. Sample copy of one of such letter was submitted along with compliance report submission for the period Oct'16 to Mar'17.
ii.	The PP shall establish an environmental monitoring cell with all the potential polluting units as members to review the environmental monitoring data and suggest improvements.	Complied. APSEZL has a well-structured Environment Management Cell, staffed with qualified manpower for implementation of the Environment Management Plan at site. Site team report to Sr. Manager (Environment) at Corporate, who heads the Environment Management Cell who directly reports to the top management. Environment Management Cell Organogram is attached as Annexure – 6 .
		Separate budget for the Environment protection measures is earmarked every year. All environment and horticulture activities are considered at corporate level and budget allocation is done accordingly. No separate bank account is maintained for the same however, all the expenses are recorded in advanced accounting system of the organization. Budget for environmental management measures (including horticulture) for the FY 2021-22 is to the tune of INR 1332 lakh. Out of which, Approx. INR 876 lakh are spent during the
		year 2021-22 (till Sep'21). Detailed breakup of the expenditures for the past 3 years is attached as Annexure – 7 . Please refer Point No. xxiii (General Condition: Construction Phase) for further details.
iii.	Treated effluent	Complied.
	emanating from STP shall	APSEZ has total installed capacity of 6.07 MLD for treatment
	be recycled / reused to the maximum extent	APSEZ has total installed capacity of 6.07 MLD for treatment of effluent / sewage generated at various locations. Details
	possible. Treatment of	regarding the same are mentioned below. The treated sewage
	100% grey water by	from these decentralized units meets the norms stipulated by



From : Apr'21 To : Sep'21

Sr. No.	Conditions	Compliance Status as on 30.09.2021					
	decentralized treatment should be done.	GPCB and it is used	GPCB and it is used for gardening purpose.				
	Discharge of unused	Location	(Capacity	Techr	nology	
	treated effluent shall	CETP		5 MLD	Aerobic Dige	estion	
	conform to the norms and	Shantivan Colony ST	P 3	50 KLD	Aerobic Dige	estion	
	standards of the Pollution	Shantivan Colony ST	P 2	50 KLD	Aerobic Dige	estion	
		Adani House STP		50 KLD	PVA Gel Tecl	hnology	
	Control Board. Necessary	Samudra Township S		5 MLD	MBR		
	measures should be made	Liquid Terminal ETP		65 KLD	Aerobic Dige	estion	
	to mitigate the odour	West Port STP	5	5 KLD	FAB		
	problem from STP.						
		CETP of 2.5 MLD of	capacity	is also c	onstructed	in SEZ area	
		(having a separate	indepe	ndent en	vironmenta	al clearance).	
		Sewage generated					
		individual industry in					
		giving their sewage					
		disposal. List of CE				•	
		with half yearly EC				riod Oct 19 to	
		Mar'20. And there is	s no furtr	ier chang	е.		
		The treated effluent Treated water is us within CETP premi system at the disch alert in case of any o	sed for ises and arge po	gardening I SEZ ar int is prov	g / horticul eas. Online vided to ge	ture purpose e monitoring et the system	
		part of social inf	STP of 2.5 MLD capacity is also constructed in SEZ area as part of social infrastructure project (having a separate independent environmental clearance).				
		Assessment of treated sewage is being carried out by NABL accredited and MoEF&CC approved agency namely M/s. Pollucon Laboratories Pvt. Ltd. The summary of analysis results is mentioned below.					
		Treated Water Analysis (Frequency Twice in a Month – 2 STPs)					
		Parameter	Unit	Max	Min	Perm. Limit ^{\$}	
		рН		8.37	6.73	6.5 to 9.0	
		TSS	mg/L	24	10	100	
		BOD (3 Days @ 27 °C)	mg/L	25	10	30	
		Residual Chlorine	ppm	0.8	0.6		
		Fecal Coliform	MPN/ 100 ml	920	110	< 1000	
					^{\$} as per CC&	A granted by GPCB	



Sr. No.	Conditions	Compliance Status as on 30.09.2021
		Please refer Annexure – 5 for detailed analysis reports. Approx. INR 9.56 Lakh is spent for all environmental monitoring activities during the FY 2021-22 (Till Sep'21) for overall APSEZ, Mundra.
		Greenbelt area developed around the treatment plants act as barrier for odour. In addition to this, regular supervision is done to ensure there is no odour problem from any of the treatment plants.
iv.	The solid waste generated should be properly	Complied.
	collected and segregated. Wet garbage should be composted and dry/inert solid waste should be disposed off to the	<u>Waste Management</u> – APSEZ has adopted 5R concept for environmentally sound management of different types of solid & liquid wastes. Please refer below details about management of each type of waste.
	approved sites for land filling after recovering recyclable material.	Solid Waste : A well-established system for segregation of dry & wet waste is in place. All wet waste (Organic waste) is being segregated & utilized for compost manufacturing and/or biogas generation for cooking purpose. The compost is further used by in house horticulture team for greenbelt development. Whereas dry recyclable waste is being sorted in various categories. Presently manual / mechanical sorting is being done for sorting of different types of solid waste. Segregated recyclable materials such as Paper, Plastic, Cardboard, PET Bottles, and Glasses, etc. are then sent to respective recycling units, whereas remaining non-recyclable waste is bailed and sent to cement plant (M/s. Ambuja Cement Ltd., Kodinar) for Co-processing as RDF (Refused Derived Fuel).
		APSEZ, Mundra is certified for Zero Waste to Landfill management system (ZWTL MS 2020) by TUVRheinland India Pvt. Ltd. (valid up to 31.05.2024). APSEZ, Mundra has also been certified as Single Use Plastic (SUP) Free Port by Confederation of Indian Industry (CII) (valid up to 25.05.2022). Details of the same are attached as Annexure – 8 .
		Hazardous & Other Waste:
		 Bio medical waste generated from OHCs and Adani Hospital is being disposed at Common Bio Medical Waste Treatment Facility namely M/s. Distromed Kutch Services Pvt. Ltd., Bhuj.



Sr. No.	Conditions	Co	mpliance Status 30.09.2021	
		registered recycle and Sabnam Enter Solid Hazardous processing / incine Saurashtra Enviro cement industrie Used/Waste Oil is re-processors nam Aviation Corporatio organization for lue Discarded drums decontamination Ahmedabad. It is a filling hazardous w Solid hazardous w Solid hazardous w Solid hazardous w to authorized rec Mundra for recycli Expired paint mat through common Projects Pvt. Ltd., Downgrade chemi tanks / pipelines recovery facilitie Ankleshwar howe was no disposal of Slop Oil received fa and oil particles in oil from the same reprocessor name Aviation Corporatifurther treatment there was no recei Details of permissio authorized vendors y yearly EC Complian change. The following table	sed Batteries a rs namely M/s. prise, Kutch resp Waste is being eration through o Projects Pvt es of Ambuja being sold to GP hely M/s. Aroma ion, Kutch. It is brication purpos / barrels are b facility i.e. M/s also being reuse / aste i.e. Tank bo ycler namely M ng. terials is being n facility i.e. Bhachau. cals generated are being sold es namely M/ ver during the downgrade che from vessels is t n Oil Water Sep e is being sold ly M/s. Aroma f ion, Kutch and being sold being sold ly M/s. Aroma f ion, Kutch and being sold ly M/s. Aroma f ion, Kutch and being sold ly M/s. Aroma f ion, Kutch and being sold being sold ly M/s. Aroma f ion being sold ly M/s being sold	re being sold to GPCB Galaxy Recycling, Rajkot bectively. g disposed through co- common facility i.e. M/s. . Ltd., Bhachau and/or Cement Ltd., Kodinar. PCB authorized recyclers / Petrochem, Bhavnagar & also being reused within se. being sold to authorized s. Jawrawala Petroleum, d within organization for ottom sludge is being sold /s. Mundra Oil Pvt. Ltd., disposed by incineration M/s. Saurashtra Enviro from cleaning of storage d to authorized solvent /s. Acquire Chemicals, compliance period, there emicals. reated to separate water arator system. Separated to authorized recycler / Petrochem, Bhavnagar & water is sent to ETP for g the compliance period,
			IVI I	



From : Apr'21 To : Sep'21

Sr. No.	Conditions	Compliance Status as on 30.09.2021				
		Hazardous Waste				
		Pig Waste	9.01	Conro	cessing at ceme	nt
		Oily Cotton waste	68.5	- industri		
		ETP / CETP Sludge	6.06			
		Used / Spent Oil	223.6		registered recyc	
		Discarded Containe			registered recyc	
		Barrels	1.49	Reuse v	within premises	
		Other Waste	00.0	0.11.1		1
		Battery Waste	30.0 35.79		registered recyc	
		E-Waste Bio Medical Waste			registered recyc	
		Non-Hazardous Waste	3.0	To appr	roved CBWTF Sit	e
				Aftor	recovery sent	for
		Recyclables Dry Wa / Scrap	ast e 755.97		ng / Reuse v	
		Non-Recyclable Dry Waste (RDF)	y 217.86	Co-proc Industr	cessing at Ce ries	
		Wet Waste (Food waste + Organic waste)	438.55	Horticu	ted to Manure ulture use / Biog g purpose	
		STP Sludge	17	Used	as a Manure Ilture purpose	for
V.	Diesel power generating sets proposed as source of backup power for elevators and common area illumination during operational phase should be of enclosed type and conform to rules made under the Environment (Protection) Act, 1986. The height of stack of DG sets should be equal to the beight proded for the	Phase) for furthe Complied. DG sets are bein of power failure. Please refer P Construction Pha Heights of stacks capacity of all at checked by GPC DG set stack heig	g used only as pow Point No. viii & ase) for further deta s are maintained as tached DG Sets. Lo B officials during th ghts are mentioned	ix (Ge ix (Ge ails. needed cations ne site v below.	a up source in ieneral Conc d for the com of the DG se visits. Details	case lition: bined ts are
	the height needed for the		OG Location	(Capacity/KVA	
	combined capacity of all		Adani House		750	
	proposed DG sets. Low		PUB		500	
	sulphur diesel should be		MC Store		82.5	
	used. The location of the	4 R&D Yard			50	
	DG sets may be decided in	5 North Gate			320	
		6 CRC North Gate			5 5	
	consultation with the		North in Gate		5	
	Gujarat Pollution Control		lorth Outgate VTP		380	
	Board.	3 1	V I I		500	



From : Apr'21 To : Sep'21

Sr. No.	Conditions	Compliance Status as on 30.09.2021				
		10 East Gate 30				
		11 Airport 140				
		12 Airport 125				
		13 Gohersama Gate 5				
		14 Airport crossing Gate 5				
		15 Kharimithi Road Gate 5				
		16 Adani Hospital 500				
		17Old port Gate518West Gate30				
		18 West Gate 30 19 MRSS 250				
		20 MITAP Substation 62.5				
		20MITAP Substation62.521Zarpara Gate5				
		22 Navinal Gate 5				
		23 Culvert NO 109 5				
		24 Culvert NO 109 15				
		25 Agri Park 125				
	building shall be restricted to the permissible levels to comply with the prevalent regulations.	Complied. Noise monitoring is being carried out by NABL accredited and MoEF&CC authorized agency namely M/s. Pollucon Laboratories Pvt. Ltd. Please refer Point No. xi (General Condition: Construction Phase) for further details.				
vii.	species along the	 Being complied. APSEZ has developed "Dept. of Horticulture" which is tal measures/ steps for terrestrial greening as well as manger plantation. Development of greenbelt at various locat within the SEZ is an ongoing activity. Please refer condition no. xix (Specific Condition) for fur details. 	rove ions			
viii.	Weep holes in the compound walls shall be provided to ensure natural drainage of rain water in the catchment area during the monsoon	Complied. Boundary walls are constructed in such a way by keep weep holes for defined river path to facilitate free flow water and it is ensured that water is not stagnant at any g point during rainy season.	<i>v</i> of			



Sr. No.	Conditions	Compliance Status as on 30.09.2021
	period.	
ix.	Rain water harvesting for roof run-off and surface	Complied.
	run-off, as plan submitted should be implemented.	Groundwater recharge cannot be done at the project site since the entire project is in the intertidal / sub tidal areas. Rain water within project area is managed through storm water drainage.
		We have installed Rain water recharge bore well (4 Nos.) within our township to recharge ground water. Details of the same were submitted along with half yearly EC compliance report for the period Apr'19 to Sep'19. During last compliance period Approx. 6.5 ML of rain water has been recharged to increase the ground water table.
		We have also connected roof top rain water duct of operational building (Tug berth building within MPT) with u/g water tank for utilization of collected rain water for gardening / horticulture purpose. Details of the same were submitted along with EC Compliance report for the period Oct'18 to Mar'19.
		However, Adani Foundation – CSR arm of Adani Group has carried out rainwater harvesting activities in the nearby villages for benefit of the locals.
		Water conservation Projects i.e. Roof Top Rain Water Harvesting, Desilting of Check dams, Bore Well Recharge and Pond deepening were taken up in past years, review and monitoring of all water harvesting structures had been taken up. Including this a big recharge operation by bunding was taken up for Zarpara village as rainfall was very good during FY 2020-21.
		To make connections between human actions and the level of biological diversity found within a habitat and/or ecosystem, this year Adani Foundation launch project "Sanrakshan" in coordination with GUIDE and Sahjeevan.
		Since 10 years considerable Water Conservation Work carried out in Mundra Taluka. Due to satisfactory rain in current year 1.11 mtr ground water table increased as per increased in coastal belt of Mundra as per Government Figures.



Sr. No.	Conditions	Compliance Status as on 30.09.2021
110.		50.09.2021
		Our water conservation work is as below.
		 A large number of water harvesting structure (18 Nos. of check dams incoordination with salinity department) and Augmentation of 2check dams (1 Check dam current year). Ground recharge activities (pond deepening work for more than 52 ponds) individually and 26 ponds under Sujlam Suflam Jal Abhiyan were built leading to a significant increase in water table and higher returns to the farmers. Roof Top Rain Water Harvesting 90 Nos. (35 Nos current year) which is having 10,000 litre storage which is sufficient for one year drinking water purpose for 5 people family. Recharge Borewell 125 Nos (50 Nos current year) which is best ever option to. Drip Irrigation 980 Farmers (56 Application current year) benefitted in coordination with Gujrat Green Revolution Company. Bund construction on way of Nagmati River could save more than 575 MCFT water quantity which recharged in ground due to which borewell depth decreased by 50-100 Ft in Zarpara, Bhujpur and Navinal Vadi Vistar. Luni Pond Bund Repairing Work is completed.
		With the objective of to preserve the rainwater to reduce the impact of salinity and recharge the ground water (the main source of water) to facilitate the Agricultural activities as well as for drinking water.
		Please refer Annexure – 1 for full details of CSR activities carried out by Adani Foundation in the Mundra region.
		It may be noted that the individual industrial units will also be encouraged for taking various initiatives for rainwater harvesting within their premises / in the villages around the SEZ area.
х.	The ground water level	Complied.
	and its quality should be monitored regularly in consultation with Central Ground Water Authority.	Ground Water Monitoring is being carried out on regular basis in SEZ areas through NABL accredited and MoEF&CC approved agency namely M/s. Pollucon Laboratories Pvt. Ltd.
		Please refer Point No. v (General Condition: Construction Phase) for further details.



From : Apr'21 To : Sep'21

Sr. No.	Conditions	Compliance Status as on 30.09.2021
xi.	Traffic congestion near the entry and exit points from the roads adjoining the proposed project site must be avoided. Parking should be fully internalized and no public space should be utilized.	It may be noted that the analysis results of ground water quality are submitted to CGWB, West Central region, Ahmedabad vide our e-mail dated 16.11.2021. Details of the same are attached as Annexure – 9 . Complied. The entry and exit gates of SEZ and port are provided with ample parking area (210838 m ²) near the gate. The entry / exit complex is fully equipped with traffic control equipments and round the clock security is provided for seamless support. No public space is utilized for parking of the vehicle. Details of the same were submitted along with half yearly EC Compliance Report for the period Apr'18 to Sep'18.
xii.	A report on the energy conservation measures conforming to energy conservation norms finalized by Bureau of Energy Efficiency should be prepared incorporating details about building materials & technology, R & D Factors etc. and submitted to the Ministry along with six monthly monitoring report.	 Complied Energy audit of port user buildings (including the details about building materials and technology etc.) is being carried out on regular basis. Last energy audit was done during Oct-2016. Report of the same is submitted to Chief Electrical officer, Gandhinagar. The said report was submitted to MoEF&CC, RO, Bhopal as part of the compliance report for the period Apr – Sep, 2017. Some of the recommendations of these reports have already been implemented as follows. Saving in PAC by overhauling with repairing damage fall ceiling and window curtain Saving with Improving Power Factor APFC Panel has already been installed and average PF maintained during last 2 months comes to 0.987 The system voltage at load end is being maintained 230 V and therefore there is no need to install AVC
xiii.	Energy conservation measures like installation of CFLs/TFLs for the lighting the areas outside the building should be an integral part of the project design and should be in place before project commissioning. Used	Complied Energy Conservation through Installation of Motion Sensor (Occu switch) & AC Temp. controls in few of the buildings are provided. Measures for energy conservation are incorporated at design stage. Few of the buildings in MSTPL are designed as green building. Some features of the same are as below. • Used fly ash based cement and bricks



Sr. No.	Conditions	Compliance Status as on 30.09.2021
	CFLs and TFLs should be properly collected and disposed off/sent for recycling as per the prevailing guidelines / rules of the regulatory authority to avoid	 Special types of glasses were used which gives maximum sunlight and less heat VOC free paint used certified by CII (Certificate of Indian Industries) Water flow reducer installed in the entire building CFL / LED lighting are being used at various common areas of
	mercury contamination. Solar panels may be used to the extent possible.	SEZ as well buildings and townships. Used CFL are collected and sent for recycling through authorized e-waste collection agency.
		APSEZ has installed & commissioned 8.8 MW roof top solar plants within APSEZ and Township premises. APSEZ has also installed and commissioned 12 MW windmill and whatever electricity generated is being supplied to grid. Details of the same were submitted along with half yearly compliance report for the period Oct'18 to Mar'19.
		It may be noted that the individual industrial units will also be encouraged for taking various initiatives with respect to energy conservation (such as energy audit, installation of renewable energy sources, utilization of energy efficient fixtures etc.).
xiv.	Adequate measures	Complied
	should be taken to prevent odour problems from solid waste processing plant and STP. The buildings should have	5R principals are adopted for sustainable waste management at APSEZ. Utmost care is being taken during the waste management and sewage /effluent treatment to ensure that there is no odour generation. Proper secondary treatment and disinfection is provided to the domestic sewage and treated sewage and then it is utilized for horticulture purpose. These measures ensure that odor problem is not created in the surrounding area. Furthermore, greenbelt on the periphery of the treatment plant as well as waste management sites help to prevent odour problems. Complied.
XV.	adequate distance between them to allow movement of fresh air and passage of natural light, air and ventilation.	Presently, all the buildings have adequate distance between them to allow movement of fresh air and passage of natural light, air and ventilation. The same practice will be continued in future also.



Sr. No.	Conditions	Compliance Status as on 30.09.2021
		It may be noted that the individual industrial units will also be encouraged for consideration of these design parameters.
xvi.	The environmental safeguards contained in the EIA Report should be implemented in letter and spirit.	Complied. Compliance report of all the environmental safeguards contained in the EIA report is attached as Annexure – 4 .
	Adequate drinking water facility be provided.	Complied. Drinking water facility at approx. 200 locations within APSEZ area is provided.
xviii.	Incremental pollution loads on the ambient air quality, noise and water quality should be periodically monitored after commissioning of the project.	Complied. Environment Monitoring (air, noise, water, soil) is being carried out on regular basis in Port & SEZ areas through NABL accredited and MoEF&CC approved agency namely M/s. Pollucon Laboratories Pvt. Ltd. Please refer following condition nos. for further details. • v, viii & xi of General Conditions – Construction Phase • iii of General Conditions – Operation Phase
xix.	Application of solar energy should be incorporated for illumination of common areas, lighting for gardens and street lighting in addition to provision for solar water heating. A hybrid system or fully solar system for portion of the apartments should be provided.	Complied. APSEZ has installed & commissioned 8.8 MW roof top solar plants within APSEZ and Township premises. APSEZ has also installed and commissioned 12 MW windmill and electricity generated from it is being supplied to grid. Please refer condition no. xiii of the General Conditions – Operation Phase for further details.
xx.	Ozone depleting substance (Regulation & Control) Rules should be followed while designing the air conditioning system of the project.	Complied. APSEZ is not procuring air conditioning systems which use ozone depleting gases. All the HVAC systems are with Ozone friendly gases within APSEZ. All new air conditioning systems installed, if any, will be designed in line with Ozone depleting substance (Regulation & Control) Rules.



From : Apr'21 To : Sep'21

Sr. No.	Conditions	Compliance Status as on 30.09.2021
		It may be noted that the individual industrial units will also be encouraged to follow Ozone depleting substance (Regulation & Control) Rules while designing the air conditioning system of the project. The same will be implemented by individual unit as per project suitability.
12	Officials from the Regional Office of MOEF, Bhopal who would be monitoring the implementation of environmental safeguards should be given full cooperation, facilities and documents / data by the project proponents during their inspection. A complete set of all the documents submitted to MoEF should be forwarded to the CCF, Regional Office of MOEF, Bhopal.	 unit as per project suitability. Complied. Full support is always extended to officers of regulatory authorities (including MoEF&CC and GPCB) visiting the project site. The documents as per their requirements are provided to them. The communication documents like application Form – 1, ToR received from MoEF&CC, Final EIA report, Public Hearing proceedings and recommendations of GCZMA are submitted to MoEF&CC, RO, Bhopal for necessary records. APSEZ was visited by RO, MoEF&CC Bhopal on 3rd May, 2018 for compliance verification. APSEZ provided all requisite information and documents required by the Regional Officer. During the said compliance verification visit, and as per the compliance certificate by Ro-MOEF&CC vide dated, 7th June 2018, there was no major non-compliance observed. Inline to the compliance certification process of Environment Clearance condition of Waterfront Development Plan, RO, MoEF&CC Bhopal had visited the site on 27th & 28th January, 2020 for compliance verification. APSEZ provided all requisite information and documents required by the Regional Officer MoEF&CC). During the said compliance verification visit and as per the compliance observed. Inline to the compliance certification process of Consent to Operates of existing facilities developed under Waterfront Development Plan, RO, GPCB, Gandhidham had visited the site on 17th March, 2021 for compliance verification. APSEZ provided all requisite information and documents required by the Regional Officer GPCB). During the said compliance verification process of Consent to Operates of existing facilities developed under Waterfront Development Plan, RO, GPCB, Gandhidham had visited the site on 17th March, 2021 for compliance verification. APSEZ provided all requisite information and documents required by the Regional Officer GPCB). During the said compliance verification received, there was no non-compliance observed.
		Inline to the compliance of MoEF&CC Order dated 18^{th}



Sr. No.	Conditions	Compliance Status as on 30.09.2021
		September, 2015, Joint Review Committee (JRC) comprising officials from various competent authorities visited the APSEZ, Mundra from 1 st to 3 rd September, 2021 to monitor the progress of implementation of the conditions stipulated in the order. APSEZ provided all requisite information and documents required by the JRC.
		It also be noted that officials from GPCB Regional office is also doing regular site visit. Last visit of Regional Office, GPCB was done on 07.05.2021. APSEZL has submitted the reply to the site visit report vide letter dated 14.05.2021 incorporating details of action taken in respect of the observations of the GPCB representative. Details of the same are attached as Annexure – 10 .
13	In the case of any	Point noted and agreed.
0	change(s) in the scope of the project, the project would require a fresh appraisal by this Ministry.	romt noted and agreed.
14	The Ministry reserves the right to add additional safeguard measures subsequently, if found necessary, and to take action including revoking of the environment clearance under the provision of the Environmental (Protection) Act, 1986, to ensure effective implementation of the safeguard measures in a time bound and satisfactory manner.	Point noted and agreed.
15	All other statutory clearances such as the approvals for storage of diesel from Chief Controller of Explosives, Fire Department Civil Aviation Department, Forest Conservation Act,	Not Applicable at present. The mentioned approvals are not applicable to APSEZ since we are the infrastructure support provider. However, the applicable approvals will be availed by the individual member industries prior to construction of work. The environment management committee will ensure strict adherence to the condition by the individual industries.



From : Apr'21 To : Sep'21

Sr. No.	Conditions	Compliance Status as on 30.09.2021
	1980 and Wildlife (Protection) Act, 1972 etc. shall be obtained, as applicable by project proponent from the respective competent authorities.	
16	These stipulations would be enforced among others under the provisions of Water (Prevention and Control of Pollution) Act, 1974, the Air (Prevention and control of Pollution) act 1981, the Environment (Protection) Act, 1986, the Public Liability (Insurance) Act, 1991 and EIA Notification, 2006.	Point noted and agreed.
17	The project proponent should advertise in at least two local Newspapers widely circulated in the region, one of which shall be in the vernacular language informing that the project has been accorded Clearance and copies of clearance and copies of clearance letters are available with the Gujarat Pollution Control Board and may also be seen on the website of the Ministry of Environment and Forests at http://www.envfor.nic.in. The advertisement should be made within 10 days from the date of receipt of the Clearance letter	Complied APSEZ has advertised Environmental and CRZ Clearance in two local newspapers "The Indian Express" (in English language) and "Kutch Mitra" (in vernacular language) on 24.07.14 (within 10 days from the date of receipt of the clearance letter) and copy of the same was submitted vide letter dated 05.08.2014 to Ministry of Environment, Forests & Climate Change, Bhopal.



Sr. No.	Conditions	Compliance Status as on 30.09.2021
	and a copy of the same should be forwarded to the Regional office of this Ministry at Bhopal.	
18	Clearance is subject to final order of the Hon'ble Supreme Court of India in the matter of Goa Foundation Vs. Union of India in Writ Petition (Civil) No. 460 of 2004 as may be applicable to this project.	Point noted and agreed.
19	Any appeal against this clearance shall lie with the National Green Tribunal, if preferred, within a period of 30 days as prescribed under Section 16 of the National Green Tribunal Act, 2010.	Point noted and agreed.
20	A copy of the clearance letter shall be sent by the proponent to concerned Panchayat, Zilla Parishad/ Municipal Corporation, Urban Local Body and the Local NGO, if any, from whom suggestions/ representations, if any, were received while processing the proposal. The clearance letter shall also be put on the website of the company by the proponent.	
21	The proponent shall upload the status of compliance of the stipulated EC conditions, including results of monitored data on their website and shall update	Compliance report of EC conditions is uploaded regularly. Last compliance report including results of monitoring data for the period of Oct'20 to Mar'21 was submitted to Regional Office of MoEF&CC @ Bhopal, Zonal Office of CPCB @ Baroda, GPCB @ Gandhinagar & Gandhidham and Dept. of Forests & Env.,



Sr. No.	Conditions	Compliance Status as on 30.09.2021
	the same periodically. It shall simultaneously be sent to the Regional Office of MoEF, the respective Zonal Office of CPCB and the SPCB.	Gandhinagar vide our letter dated 18.05.2021. Copy of the same is also available on our web site <u>https://www.adaniports.com /ports-downloads</u> . A soft copy of the same was also submitted through e-mail on 20.05.2021 to all the concern authorities. Please refer below for the details regarding past six compliance submissions.
22	The project proponent shall also submit six monthly reports on the status of compliance of the stipulated EC conditions including results of monitored data (both in hard copies as well as by e-mail) to the respective Regional Office of MoEF, the respective Zonal Office of CPCB and the SPCB.	Sr. No.Compliance periodDate of submission1Apr'18 to Sep'1830.11.20182Oct'18 to Mar'1931.05.20193Apr'19 to Sep'1928.11.20194Oct'19 to Mar'2020.05.20205Apr'20 to Sep'2026.11.20206Oct'20 to Mar'2125.05.2021
23	The environmental statement for each financial year ending 31 st March in Form-V as is mandated to be submitted by the project proponent to the concerned State Pollution Control Board as prescribed under the Environmental (Protection) Rules, 1986, as amended subsequently, shall also be put on the website of the company along with the status of compliance of EC conditions and shall also be sent to the respective Regional Offices of MoEF by e-mail.	Complied. Environmental statement for each financial year is submitted to GPCB. The same for the FY ending 31.03.2021 in Form-V is submitted to GPCB vide our letter dated 9 th June, 2021. Acknowledge copy of the same is attached as Annexure – 11 . Copy of the same is also available on our web site https://www.adaniports.com/ports-downloads.



From : Apr'21 To : Sep'21

Status of the conditions stipulated in Environment and CRZ Clearance

ANNEXURE A Compliance Report of CRZ Recommendation



Note:

With respect to the project components attracting CRZ recommendation from GCZMA, following points shall be noted:

- GCZMA has recommended the CRZ proposal for Sea Water Intake, Outfall system and Pipeline.
- Construction with respect to Desalination Plant, sea water intake and outfall system has not been started yet.
- Existing units are having requisite environmental permissions (from state or central body, as the case may be) for discharging their wastewater, if any, to the Common Effluent Treatment Plant of MPSEZ Utilities Pvt. Ltd. having 2.5 MLD capacity (having a separate individual environmental clearance).
- Treated wastewater is being utilized within the premises of CETP and / or SEZ for the gardening / horticulture activities.
- As soon as the need for discharging the effluent / reject form the desalination plant into sea will arise, constriction work for the intake and outfall will be started.

In view of the above-mentioned facts, the compliance to the conditions stipulated in the CRZ recommendation will be submitted to all the competent authorities when the construction and operation activities are initiated for the project components attracting CRZ recommendation.



From : Apr'21 To : Sep'21

Status of the conditions stipulated in Environment and CRZ Clearance

Annexure – B Compliance Status of MoEF & CC Order dated 18.09.2015

Based on the report submitted by Sunita Narain committee, MoEF&CC issued a Show Cause Notice (SCN) to APSEZ vide their letter dated 30.09.2013. APSEZ replied to the SCN vide letter dated 14.10.2013. Further, an order (containing 10 directions) was issued by MoEF&CC vide their letter dated 18.09.2015. Compliance to these 10 directions is mentioned below.



Sr.		Compliance Status as an
Sr. No.	Condition	Compliance Status as on 30-09-2021
i	The proposal of extension of	Point Noted & Complied
	the validity of environmental	
	clearance granted to the	After receipt of this order, so far APSEZ has not done
	North Port vide letter dated	any application to MoEF&CC for the proposed North
	12.01.2009 will be considered	port. The expansion of Waterfront Development plan
	separately at later stage.	has been proposed excluding North Port area.
ii	Bocha island, ecologically	Complied
	sensitive geomorphological	
	features and areas in the	This reply covers condition no ii, iv and v.
	island and creeks around the	Dependent the MaEE 000 dimensions
	island will be declared as	Based on the MoEF&CC directions,
	conservation zone action plan for its conservation must be	1. APSEZ, vide letter dtd. 19 th October 2015 had
	prepared. M/s. APSEZ should	requested GCZMA, for consideration of project for
	provide necessary financial	finalization of ToR for NCSCM.
	assistance for this purpose.	2. Project was considered on 28 th GCZMA meeting,
iv	A comprehensive and	scheduled on 22 nd April 2016, where ToR was
	integrated study and	discussed and agreed, upon.
	protection of creeks/	3. APSEZ, vide its letter dtd. 25 th April 2016, submitted
	mangrove area including	the proposal to GCZMA along with Scope of work, as
	buffer zone, mapping of co-	submitted by NCSCM.
	ordinates, running length,	4. Service Order was issued to NCSCM vide SO dtd.
	HTL, CRZ boundary, will be	29 th Aug 2016. Cost of the study as per the NCSCM
	put in place. The plan will	proposal was 315 Lakh and 100% of payment has
	take note of all the conditions	already paid to NCSCM. 5. NCSCM has carried out number of site surveys
	of approvals granted to all the project proponents in this	during the period, February 2017 – April 2018 as per
	area e.g. the reported case of	the defined scope
	disappearance of mangroves	6. The study report was submitted to GCZMA (with a
	near navinal creek. The	copy to MoEF&CC vide letter dated 04.06.2018) for
	preservation of entire area to	their consideration and recommendation if any.
	maintain the fragile	7. A reminder letter was submitted to GCZMA vide
	ecological condition will be a	letter dated 4 th Jan 2019.
	part of the plan in relation to	
	the creeks, mangrove	Details of above chronology were submitted along with
	conservation and	half yearly compliance report for the period Apr'19 to
	conservation of bocha island	Sep'19.
	up to baradimata and others.	The site survey earried out by NCSCM includes:
V	NCSCM will prepare the plan	The site survey carried out by NCSCM includes:
	in consultation with NIOT, PP	 Bathymetry survey of creeks Topography survey of intertidal areas
	and GCZMA. In recognition of the fact that the existing	3. Mangrove survey (health and area demarcation)
	legal provisions under the	4. Sampling of soil and water for analysis of physico-
	iegai provisions under the	T. Camping of son and water for analysis of physico-



Sr.	Condition	Compliance Status as on
No.		30-09-2021
	E(P) Act 1986 do not provide for any authority to impose ERF by the government, the plan will be financed by the PP. the implementation will be carried out by GCZMA. The monitoring of the implementation will be carried by NCSCM.	 chemical and biological parameters 5. Tide and currents data collection (including residence time of tidal water) 6. Focus Group Discussions with the community in the close vicinity of the project area In addition to the site surveys, NCSCM has procured satellite images for analysis of mangrove cover.
	Carried by NGSGW.	The data collected (through site surveys and analysis of satellite maps) was used as input for mathematical modelling. The modelling studies were carried out to understand the impacts of the development activities. Based on the outcome of the modelling studies the necessary conservation plan for protection of creeks and mangrove areas is prepared.
		 Based on the final study report, outcome is summarized in to following points : 1. There is no obstruction to any water stream (creeks / branches of creeks / rivers) 2. Presently, mangrove cover in and around APSEZ was over 2340 ha. There was substantial growth in mangrove cover to the tune of 246 ha (comparison between 2011 and 2016-17) 3. Mundra has undergone substantial development during this tenure. Hence it can be interpreted that the infrastructure development has not left any adverse impacts on ecology.
		NCSCM study same was submitted to the GCZMA on 04.06.2018. Details of the same were submitted along with half yearly EC Compliance report for the period Apr'19 to Sep'19. The same was further submitted to GCZMA and MoEF&CC for their examination and recommendation vide (with a copy to MoEF&CC vide letter dated 04.06.2018 & reminder letter vide dated 4 th Jan, 2019). Presentation on the findings of the report was made to GCZMA committee on 4 th October 2019 and the recommendation for the same has been received vide email dtd 22 nd Sept, 2020 with conditions. Details of the same were submitted as a part of last half yearly EC compliance report for the period Oct'20 to



Sr.	Condition	Compliance Status as on		
No.	Condition	30-09-2021		
		Mar'2	1.	
			•	recommendations and NCSCM
		-	rove conservatio	•
		undei	rtaken following a	CTIVITIES.
		Sr. No.	Recommendations	Compliance
		1.	Mangrove mapping and monitoring in and around APSEZ	 APSEZ entrusted NCSCM, Chennai to carry out Monitoring of mangrove distribution in creeks in and around APSEZ and shoreline changes in Bocha island. As a part of this study, overall growth of mangroves in the creeks in and around APSEZ was assessed comparing Google earth images of 2017 & 2019 and it is observed that there was increase in mangrove cover between March 2017 and September 2019 to the extent of 256 Ha, which is about 10.7% This suggests that the mangroves and the tidal system in the creeks remain undisturbed over this period. Analysis of data between categories indicated that there was an increase in
				 dense mangroves and also conversion of scattered to sparse which also shows that the growth of mangroves in a progressive direction. Hence, there is an overall growth of mangroves in and
				 around APSEZ, Mundra is 502 Ha between 2011 and 2019. The cost of the said study was INR 23.56 Lacs incurred by APSEZ.
		2.	Tidal observation in creeks in and around APSEZ	 APSEZ carried out the tidal observations at locations similar to 2017 in Kotdi, Baradimata, Navinal, Bocha and Khari creeks under the guidance of NCSCM. The observed tidal ranges
				indicate that the creeks experience normal tidal ranges,



Sr. No.	Condition	Compliance Status as on 30-09-2021			
110.			3	•	adequate for the growth of mangroves. The cost of the said activity was INR 1.0 Lacs.
		3.	Removal of Algal and Prosopis growth from mangrove areas	•	Algal and Prosopis growth monitoring was done in and around mangrove area and algal encrustation was found in some of the mangrove areas, which has been removed manually. The cost of the said activity was INR 1.2 Lacs.
		4.	Awareness of mangroves importance in surrounding communities	•	Adani Foundation – CSR Arm of Adani group has done awareness camps/activities created in the community regarding importance of mangroves. Adani Foundation has also
					provided 8.95 lacs kg Dry Fodder and 24.25 lacs kg Green fodder in 21 villages of Mundra and Anjar Block to support the resource dependent villagers, to avoid their dependency on mangroves. The expenditure for fodder supporting activities was approx. 122.7 Lacs during last FY 2021-22 (Till Sep'21).
				•	Village Gauchar land development for the fodder cultivation to made fodder sustain village & Avail green fodder in scarcity phase. With the support of Gauchar Seva Samiti Grassland development in Siracha – 85 Acre & Zarpara – 25 Acre done which resulted in total production of 82 ton.
				•	Other than this dedicated security guard with gate system deployed by APSEZ across the coastal area and no any unauthorized persons allowed within coastal as well as mangrove areas. Refer CSR report attached as Annexure – 1.
		recor	nmendations	and	ne as a part of GCZMA d NCSCM mangrove were submitted as a part



Sr. No.	Condition	Compliance Status as on 30-09-2021			
		of last half yearly EC compliance report for the period Oct'20 to Mar'21.			
		appro meet to be will is The s	oved the CZM ing, held on 1 published, C ssue the final	1P of Kutc 3.01.2020 Once the m I maps for II then be	nd CRZ areas, NCZMA has th region vide 39 th NCZMA . However, the maps are yet haps are published, NCSCM the project area of APSEZ. submitted to GCZMA and
iii	The violations of specific condition of all the ECs and CRZ clearances, if any, will be examined and proceeded with the provisions of EP Act, 1986 independently.	autho	g the said prities and a	as per the	s from various regulatory e compliance certification ompliance observed.
		Sr. No.	Authority	Date of Visit	Purpose of Visit
		1	RO, MoEF&CC, Bhopal	21 st - 22 nd Dec, 2016	EC Compliance Certification of WFDP
		2	RO, MoEF&CC, Bhopal	3 rd May, 2018	EC Compliance Certification of WFDP & MSEZ
		3	RO, MoEF&CC, Bhopal	3 rd & 4 th Sep, 2019	Compliance of the order of the Hon'ble HIGH COURT of Gujarat vide letter dated 22 nd Aug. 2019 w.r.t. compliance verification of MoEF&CC order dated 18 th Sep, 2015.
		4	RO, MoEF&CC, Bhopal	27 th & 28 th Jan, 2020	EC Compliance Certification of WFDP
		5	NEERI, Nagpur	26 th Nov, 2020 & 6 th / 7 th Oct, 2021	EC Compliance verification of MSEZ
		6	SPCB, Gandhinagar	17 th March, 2021	CC&A Compliance Certification of existing facilities developed under WFDP
		7	Joint Review Committee	1 st to 3 rd Sep, 2021	Compliance of the order of the Hon'ble HIGH COURT of Gujarat vide letter dated 22 nd Aug. 2019 w.r.t. compliance verification of MoEF&CC order dated 18 th Sep, 2015.



Sr. No.	Condition	Compliance Status as on 30-09-2021
		It may also be noted that GPCB, Regional Office does regular site visit of APSEZ area and no non-compliance observed.
		It also be noted that officials from GPCB Regional office is also doing regular site visit. Last visit of Regional Office, GPCB was done on 07.05.2021. APSEZL has submitted the reply to the site visit report vide letter dated 14.05.2021 incorporating details of action taken in respect of the observations of the GPCB representative. Details of the same are attached as Annexure – 10 .
vi	There will be no development in the area restricted by the High court of Gujarat. APSEZ shall abide by the outcome of the PIL 12 of 2011 and other relevant cases.	Complied The order passed by Hon' ble high court in context of PIL 12 of 2011 vide dated 10 th Nov 2011. Subject PIL has been disposed off by Hon'ble High Court vide their order dated 17.04.2015 and now there is no restriction on development in the subject area. The order reads as "In view of the aforesaid discussion, we do not find any merit in this writ petition. This writ petition fails and is accordingly dismissed. No order as to cost." Copy of the order was submitted along with half yearly EC Compliance report for the period Apr'18 to Sep'18.
		Considering the above status and in line to submission of compliance of all the directions under this order, this condition is closed.
vii	APSEZ will submit specific action plan to protect the livelihood of fishermen along with budget.	Complied. Adani Foundation (AF) is the CSR arm of the Adani Group actively working for upliftment of the communities in the surroundings of various project sites of Adani Group. AF has prepared a specific action plan to protect livelihood of fishermen at Mundra.
		Various initiatives, as stated below are discussed in detail in the report namely "Silent Transformation of Fisher folk at Mundra". Said report also includes the information related to the planned expenses to the tune of approx. 13.5 Cr. INR for various initiatives for the next five years (2016 – 2021) (Budget details provided in Page No. 68 of report). Copy of the same is already



Sr. No.	Condition	Compliance Status as on 30-09-2021
		submitted to MoEF&CC vide our letter dated 10.09.2016.
		Till, Sep'21 approx. 9.78 Cr. INR, has already been invested. Further, details regarding the expenditure incurred against the commitment are attached as Annexure – 12 . APSEZ couldn't spend expenditure as committed during March'20 to Sep'21 due to Corona pandemic. However, the remaining budget will be spent in upcoming years for committed fisher folk activities.
		APSEZ is carrying out various initiatives specific to the Fisherfolk community which includes:
		 Vidya Deep Yojana Developing school preparedness programme and empowering balwadis at fisherfolk settlement Under this scheme, 4 balwadis at different settlement has been constructed This programme include nutrition food, hygiene, awareness of health, cleanliness, discipline, regularity and development of basic age appropriate conception Vidya Sahay Yojana – Scholarship Support All basic education supportive facilities have been created to promote education in fisher folk community. Adani Vidya Mandir Children of the family with the income of salary less than 1.5 lac/annum are admitted School focusses on nutrition food, uniform and other services to the children for free. Fisherman Approach in SEZ After due consultative process, APSEZ has provided 7 fishermen access roads for to approach to the sea for fishing activity. Machhimar Arogya Yojana The Fisher folk communities are disposed to several water and air abided diseased due to exposure to unhygienic working conditions. Frequently Special Health care Camps are organized at Vasahat. Our Mobile health care unit van regularly visit fisher folk settlements Machhimar Kaushalya Vardhan Yojana Based on need assessment a number of trades were introduced through the Adani Skill Development Centre in Mundra, where in fisher folk youth could join and get a number of technical and non-technical training Machhimar Sadhan Sahay Yojana Fishing material support was provided by AF at Mundra as per the requests of Pagadiya fishermen. According to their needs, fishing nets, ropes, buoys, ice boxes, crates, weighing scales, anchors, solar lights etc., were provided



Sr.		Compliance Status as on
No.	Condition	30-09-2021
		 Machhimar Awas Yojana Shelters, equipped with basic facilities of a toilet and pure drinking water have been constructed for living while fishing and to provide a healthy and hygienic residence. Machhimar Shudhh Jal Yojana This scheme of providing potable water has helped in reducing the drudgery of women and contributed largely towards general wellbeing Sughad Yojana Toilets for men and women are constructed at all three Vasahats.Infrastructure was accompanied with continuous awareness campaign on hygiene sanitation and use of toilets in particular. Machhimar Akshay kiran Yojana Solar street lights at each settlement have been installed. For fish landing shed and school extension room have been fitted with solar invertor allowing late evening video shows for awareness and fish sorting work at ease. Machhimar Suraksha Yojana Distance Alarm Transmission System – DATS' project was introduced in order to promote safety of the fishermen. Forced to be at sea to earn their livelihood puts the lives of many fishermen at risk Machhimar Ajivika Uparjan Yojana Mangrove plantation in the area as means of alternate income generating activity for the fisher folk community during the non-fishing months. During the non-fishing months, the fishermen under usual circumstances were benefited by other alternate economic activity to sustain them. Bandar Svachhata Yojana Waste bins have been provided for proper collection and segregation of waste. Further, APSEZ is actively working with local community around the project area and provides required support for their livelihood and other concerns through the CSR arm – Adani Foundation. Adani Foundation is working in main four persuasions as below.



From : Apr'21 To : Sep'21

Sr.			Compliance Status as on	
No.	Condition	30-09-2021		
			situations during this compliance period ied out for the same are summarized as	
		Area	Activity	
		Fight Against COVID-19	 Started Covid care centre service at Samudra town ship to Provide medical services at 24 x7 hrs. Home Visit for Medical Prescription and advise for further treatment & co-ordination. AF team voluntary performed patients care and co-coordination duty at GKGH, Bhuj for 23 days. AHMPL, Mundra was converted into Covid Hospital with 100 bed Facilities with oxygen to extend Covid medical treatment over community. All related coordination done by our team for more than 353 OPD and IPD. Provided Oxygen Concentrator machines for Home isolated patients resulted in goodwill. Provide Dead body van service to shift covid demise patients to Crematorium with all dignity. Precautionary voice message dissemination through 	
		0	 Awaj de voice message service Over Community. Started Village Sanitizing activities and Ukalo, Vitamin C tablet distribution 	
		Community Health	 Mobile Heath Care Units and Rural Clinics 9 Rural Clinics 06 from Mundra, 02 from Anjar & 01 from Mandvi block treated; 3843 patients 31 villages covered, with 94 types of general and lifesaving medicines through Mobile healthcare unit 3364 patients benefited during six months 06 patients are provided Dialysis treatment at 133 times with nominal charges at Adani Hospital. 471 –Economically Challenged patients have been supported for operation, OPD, IPD, Medicines and lab-test. For Preventive health care General and multispecialty camps Pediatric camp, General Health camps in 9 villages and Super specialist camp which benefitted more than 1100 patients of Mundra Taluka. 16 Senior Citizens have been linked with Government Niradhar pension scheme, 34 senior Citizens linked up with Ayushman Yojana and 67 Senior Citizens were referred to GKGH Bhuj for chronic illness. 	
		Sustainable Livelihood – Fisher folk, Agriculture & Women	 Average 75 KL of water was supplied to 676 households at 5 fisherman vasahat on a daily basis under Machhimar Shudhh Jal Yojana and other 4 fisherman vasahat has linkaged with water through GWIL and Mundra Gram Panachayat from which 355 households get benefited. 11 Fisher Youth were interviewed among that 5 have 	



Sr.	Condition	Compliance Status as on
No.		 30-09-2021 been selected. Our target is to support 60+ Fisherman in alternative livelihood till March 2022. Facilitation of Pagadiya Welfare scheme & boat license sanction letter to 06 Fishermen. Till date 59 Form has been submitted to fisheries department, Bhuj for pagadiya and boat License. During the Taukate cyclone fishermen family had been shifted to safe Places As well as support to disaster management team for advance preparation. To promote Natural farming Adani Foundation has originated cow-based farming initiative with interconnected techniques which can increase farmer yield. 23 wormicompost unit have been set-up. Which is facilitated through Government with farmer Contribution. 50 Farmers have started to preparing Jiva Mrut & Gaukrupa Amrutam Bio-fertilizer and using in agricrop. Series of Training is arranged by ATMA and Adani Foundation. Two Farmers Groups is registered with ATMA- Agricultural technology management Agency-it will leverage Government schemes. Adani Foundation provides Good Quality dry and green fodder to 24 Villages. Project is covering total 14116 Cattels / 3008 farmers and hence enhancing cattle productivity. Dry Fodder 895398 Kg Green – 2425230 Kg. Fodder Cultivation-To made fodder sustain villages - 25 Acre Gauchar land of Siracha village is being cultivated for the same. Current year for the dates Packaging and Marketing, KKPC Started to sell 10 Kg capacity packaging Box at Minimum Profit Margin At Rs.29/Boxes which resulted in turn over of Rs. 24 Lacs with Profit of 1 Lac. This initiative has supported more than 1800 farmers indirectly. Dragon fruit farming is on going by Five farmers each farmer is doing in 2 Acre farm –Total 11000 plants. Skill Development and Income Generation –Adani Foundation is working with 15 Self help group and supporting to develop entrepreneur skills to become self reliant, sourcing more than 350 women to
		absorb in various job.Education• The Virtual and Offline classes (Shrisikshan) with parents permission with all precautionary measures as Government Guide Lines. Its very encouraging that inspired by Our Sheri Sikshan Initiative-Gov Teachers also started same approach. • Online Outreach – 259 Students • Individual Home visit – 415 Students • Sheri sikshan and school students - 838 Students • Uthhan First phase 17 Schools and 2951 students were part of the program, and second phase 14 Schools and 1952 Students were part of the programme. Total 4903 students are getting



Sr.	Condition	Compliance Status as on		
No.	Condition	30-09-2021		
No.		Burgeric Structure Structure 9 Structure Structure 10 Structure Structure 11 Structure Structure 12 Structure Structure 13 Structure Structure <t< th=""></t<>		



Sr.	Condition	Compliance Status as on
No.		30-09-2021
		 plantation was carried out in 10 ha, during Phase-II (2019-2020) it was 02 ha and during Phase III (2020-2021) it is 01 ha. Current year 3 hector development is planned to extend multi-species mangrove plantation. Home biogas - Under Gram Uthan Project, Adani Foundation is supporting home biogas to farmers to Uthan Villages phase wise. Current year supported 117 home biogas in Dhrub, Zarpara and Navinal Villages. Seaweed Culture - A pilot cultivation facility (5 KL tanks in 6 nos.) for the farming of different economically important seaweeds in the tanks on the onshore has been established and commenced the cultivation trials with red seaweeds Kappaphycus alvarezii, Gracilaria dura and green seaweed Ulva. Water Conservation Projects - ✓ A large number of water harvesting structure (18 Nos. of check dams and Augmentation of 2check dams (1 Check dam current year). Ground recharge activities (pond deepening work for more than 52 ponds) individually and 26 ponds under Sujlam Suflam Jal Abhiyan Roof Top Rain Water Harvesting 90 Nos. (35 Nos current year) which is best ever option to. Drip Irrigation 980 Farmers (56 Application current year). Bund construction on way of Nagmati River could save more than 575 MCPT water quantity which recharged in ground due to which borewell depth decreased by 50-100 Ft in Zarpara, Bhujpur and Navinal Vadi Vistar. Luni Pond Bund Repairing Work. Skill Over the last few years, Adani Skill Development Center has assessed various aspects of the technical, leadership and soft skills gaps that organizations, in general, face and accordingly focuses on imparting required training in those areas in partnership with various colleges and institutes. ABDC. Mundra RPL-Recognition of Prior Learning Training given to Adani Group Contractual Employees-Total 218 Employees have been benefitted Junior Crane Op



Sr.	Condition	Compliance Status as on
No.		 30-09-2021 21 students were coordinated for interview in seabird CFS of Mundra. ASDC, Bhui Launched New online General Duty Assistant & Beauty Therapist for 63 candidates under (DDU-GKY). Soft Skills Training Certificate distribution to Prisoners of Palara Special Jail. Guest lecture on "Tally: Older vs New" & "Concept of Emerging E-way Bill" Total Beneficiaries: Technical Training: 365 Nos. Sof-Skill Training: 52 Nos. Please refer Annexure – 1 for full details of CSR activities carried out by Adani Foundation in the Mundra region. Budget for CSR Activity for the FY 2021-22 is to the tune of INR 1628.45 lakh. Out of which, Approx. INR 423.18 lakh are spent during current compliance period i.e. Apr'21 to Sep'21.
		Till Sep'21, Adani Foundation has done total expenditure of INR 137 Cr. for CSR activities in Kutch region since its inception.
viii	APSEZ will voluntarily return the grazing land, if any, in their possession.	Point noted. All lands are acquired through proper procedure prescribed by State Government. However, APSEZ has agreed for voluntarily giving land back to Zarpara village for the purpose of Gauchar. Land has been identified in the presence and confirmation of Gram Panchayat. Necessary procedure has been initiated by APSEZ vide its letter dated 09 th Aug 2012 with concerned revenue authority with respect to surrender of gauchar land at village Zarpara. Same has been taken up by revenue department for necessary procedure of transfer and is under process. Details of the same were submitted along with half yearly compliance report for the period Apr'19 to Sep'19.
ix	A regional strategic impact assessment report with a special focus on Mundra region will also be prepared. The cost towards these studies will also be borne by	Complied This reply covers direction no ix and x. 1. APSEZ vide its letter dtd. 24 th Feb 2014 has submitted draft ToR for preparation of CIA report to GCZMA for their approval.



Sr.	Condition	Compliance Status as on
No.		30-09-2021
x.	PP. In the subject matter of thermal power plant, the proposed regional strategic Impact assessment analysis will take In to account salinity aspect along with Its potential environmental Impact to suggest future corrective actions as well as the guiding tool on extension and addition of the capacities.	 2. GCZMA vide its letter dtd. 19th Dec 2014, has approved ToR for CIA. 3. Based on the ToR finalized by GCZMA (as per the instructions of MoEF&CC) for carrying out regional impact assessment study, APSEZ awarded the work to NABET accredited consultant M/s. Cholamandalam MS Risk Services Ltd. to carry out the studies, vide SO dtd 10th Feb 2016 as stated in these directions. 4. Primary baseline environmental monitoring data collection during March – June 2016 and published secondary data on various environmental attributes have been considered for the study. 5. The study has been concluded and the final report was submitted to GCZMA and MoEF&CC for their consideration vide our letter dated 30.04.2018. 6. Reminder letter has been submitted to GCZMA for their comments and consideration vide letter dated 4th Jan 2019. Details of above chronology were submitted along with last half yearly compliance report for the period Apr'19 to Sep'19. Total cost of the study is approx. INR 1.3 cr. which is financed by APSEZ. Mathematical modelling and other technical studies for identification of potential impacts (for the year 2030) of the approved and existing project activities. Development of macro level EMP for the phase wise implementation of actionable points. As part of the study, following modelling exercises / technical studies have been carried out to study the impacts on all environmental attributes: Ambient air quality Marine (Hydrodynamic, Thermal & Salinity dispersion, Sediment transport)



Sr.		Compliance Status as on
No.	Condition	30-09-2021
		 Noise level Traffic assessment Oil spill contingency plan Water resource and salinity ingress Land Use / Land Cover Socioeconomic, Regional infrastructure Waste management Ecology, Bio diversity and Fisheries Shoreline change assessment
		Preparation of these reports require extensive use of modelling software and study of the available information / research reports to assess the impacts on individual attribute of environment. Based on the modelling outcomes and findings of the technical studies, a macro level environment management plan is prepared.
		Inline to the present stage of the project, APSEZ is already complying, as per Environment Management Plan and further recommendations, applicable to APSEZ as mentioned in the EMP, wrt Traffic Management Plan, Ground water quality management, Salinity ingress programme, Air and Noise quality Management, Surface and Marine water quality management, Ecology and Biodiversity Management, Solid & Hazardous waste management, Socio-economic Management and Shoreline Management, will be implemented in phase wise manner as per the progress of development within the boundary limits of APSEZ.
		The final CIA Report was prepared inline to the ToR by Chola MS and the same was submitted to the GCZMA on 30.04.2018. Details of the same were submitted along with half yearly EC Compliance report for the period Apr'18 to Sep'18. Presentation on the findings of the report was made to GCZMA committee on 4 th October 2019 and after detailed discussion, authority has decided to constitute committee to discuss the details of the report further.
		Reminder Letter vide dated 07.09.2020 & 10.03.2021 submitted to the GCZMA, Gandhinagar for further



Sr. No.	Condition	Compliance Status as on 30-09-2021
		directives to present the findings of the CIA report in detail. Details were submitted as a part of last half yearly EC compliance report for the period Oct'20 to Mar'21.
		However, APSEZ is already complying with the Environment Management Plan (applicable to APSEZ) suggested in Cumulative Impact Assessment report. The detailed compliance, applicable to APSEZ is attached as Annexure – 13 .

Annexure – 1





CSR KUTCH Six Monthly Report 2021-22

Adani Foundation Adani House, Port Road, Mundra – Kutch 370 421 [info@adanifoundation.com] [www.adanifoundation.com]

Page 67 of 345



PREFACE

Corporate Social Responsibility in India is going through an interesting phase where the need for community centered impact is increasingly becoming more important than ever before. It is not just about the compliance with the laws an regulations but also about transitioning beyond the mandated CSR, Stakeholder engagement is a critical tool to ensure a comprehensive approach in carrying out responsible business and within that community ownership holds an important place.

In Year 2021-22 Uthhan Project spread the wings from 17 Primary schools to 31 Primary schools with MOU with Education Department. Natural Farming Promotion concept is started as a mission with training to 500+ Farmers and pure chemical free farming with 50+ Farmers. Mangroves costal biodiversity, water harvesting structures and Tissue is ongoing sustainable Project with proper documentation and demarcation. Adani Vidya Mandir has proven best in education by reaching to unreached through digital technology, happy to see the fisherman students studying sincerely sitting in fisherfolk settlements by operating tablets. "

Under guidance of seniors proper frame work was developed for supporting community as a bridge between various Government schemes and needy people by "Community Resource Centre" its true need and real sustainable way. Fisherman and women employment sourcing created very positive impact as a regular source of income for them.

Adani skill Development center started General Duty Assistant Course training under DDUGKY. The ASDC is committed to the cause of the deprived and underprivileged to generate employment through enhancing skills. It has been working relentlessly which resulted in rapport building with District Administration Kachchh also.

Success is due to presence of torch barer and mentor in life who is Respected Dr. Priti Adani. We heartily thanks our Rakshit bhai, Respected Gadhvi sir and Respected COO sir for guidance and motivation.

We wish all the very best to whole Adani Foundation Parivar!

INDEX

•	Environment Sustainability Projects		•	Community Resource Center	37
	Miyawaki Forest Development, Nana Kapaya	05	•	Community Infrastructure Projects	38
	Smruti Van	09	•	Adani Skill Development Center Mundra	39
	Ecosystem Restoration, Guneri	11	•	Adani Skill Development Center Bhuj	40
	Mangrove Biodiversity Park	13	•	CSR Nakhatrana	41
	Home biogas	15	•	CSR Tuna	42
	Sea Weed Culture	16	•	CSR Bitta	43
	Water Conservation Projects	17	•	Dignity of workforce	45
•	Education Projects		•	Community Speaks	47
	Uthhan	19	•	Events and Day Celebration	54
	Adani Vidya Mandir Bhadreshwar	22	•	Sustainable Development Goals Mapping	59
•	Sustainable Livelihood Projects		•	Impact in numbers	60
	Farmers	25	•	Media Coverage	62
	Fisherman	30			
	Woman	31			
•	Community health Project	34			

3



Environment Sustainability Projects : Ensuring ecological balance, protection of flora and fauna, terrestrial and coastal spices conservation, welfare, agro forestry, conservation of natural resources and maintaining quality of soil, air and water

1. Miyawaki – Nana Kapaya

Nana Kapaya village and proposed site for Miyawaki- Dense Plantation is very close to many industries in and around the Mundra landscape. This area is also very close to main roads and coastal creeks. Mainly dense to sparse Prosopis juliflora- Ganda Bavar cover is recorded surrounding to project site with very few scattered native trees like- Limda, Deshi Bavar etc. Shrubs species like- Akado and Aavar are also predominant close to site; while, grasses like Chhabar and Dhrab are recorded in proposed plot area. As shared and discussed by villagers, this proposed plot is also very close to sewage water tank and nallahs; and proposing for watering to our proposed plantation.

As discussed with villagers and Adani Foundation, we proposed the close or dense plantation at site- called 1Miyawaki Types of Plantations with following four major compartments (45X20 meters approx.) and with following strategies:

- 1. Mixed Plantation dominant Drought Resistant Plants
- 2. Mixed Plantation dominant by Larger Leaves
- 3. Mixed Plantation dominant by Saline Resistant Plants
- 4. Mixed Plantation dominant by Medicinal Values.

Plantation of 4965 saplings of different 42 spices is completed which will result in dense forest within 2 years

Species Name/ Botanical Name	Local Name in Gujarati	Saplings Required	TOTAL ACTUAL	TOTAL ACTUAL		Mixed Plantation dominant by Larger Leaves PLOT 2	Mixed Plantation dominant by Saline Resistant Plants PLOT 3	Mixed Plantation dominant by Medicinal Values PLOT 4	Mixed Plantation dominant Drought Resistant Plants PLOT 1	Mixed Plantation dominant by Larger Leaves PLOT 2	by Saline Bosistant	Mixed Plantation dominant by Medicinal Values PLOT 4
(Bth.) Brenan	દેશી બાવળ	300	500	500	200	75	150	75	6	15	9	15
Cordia gharaf (Forsk.) E.&.A.	નાના ગુંદા, લિયાર	500	400	400	80	100	140	80	16	11	10	14
(Roxb.) Bth.	ગોરસ આમલી	400	400	400	80	100	150	70	16	11	9	16
	મીઠો સરગવો	300	300	300	75	75	90	60	17	15	15	19
Salvadora persica L.	ખાળી જાળ- પીલુડી ખાળી	100	250	250	40	60	100	50	32	19	14	23
Derris indica (Lam.) Bennet	કરંજ	200	200	200	25	75	25	75	52	15	55	15
Juss.	લીમડો	200	200	200	40	40	70	50	32	28	20	23
Nimmo	ખારો- જંગલી સરગવો	200	200	200	50	50	60	40	26	23	23	29
Morus alba L.	શેતુર	200	200	200	50	50	50	50	26	23	28	23
Tinospora cordifolia Roxb.	ગળો, ગિલોય	200	200	200	50	50	50	50	26	23	28	23
Tecomella undulata(Sw.) Seem.	રગત રોઢિડો	300	200	200	50	60	60	30	26	19	23	38
(Arn.) Bhandari	ວງວເ໙	200	200	200	75	25	25	75	17	46	55	15
	્સીસમ્	200	200	200	100	25	25	50	13	46	55	23
Lam.	બોરડી, મોટા બોર્	200	180	180	50	30	70	30	26	38	20	38
Vitex negundo L.	નગોડ	200	150	150	35	55	30	30	37	21	46	38

Species Name/ Botanical Name	Local Name in Gujarati	Saplings Required	TOTAL ACTUAL	TOTAL ACTUAL	Mixed Plantation dominant Drought Resistant Plants PLOT 1	Mixed Plantation dominant by Larger Leaves PLOT 2	Mixed Plantation dominant by Saline Resistant Plants PLOT 3	Mixed Plantation dominant by Medicinal Values PLOT 4	Mixed Plantation dominant Drought Resistant Plants PLOT 1	Mixed Plantation dominant by Larger Leaves PLOT 2	Dy Saline Resistant	Mixed Plantation dominant by Medicinal Values PLOT 4
Adhatoda zeylanica Medic.	અરડ્સી	100	100	100	15	20	25	40	86	57	55	29
Parkinsonia aculeata	રામ બાવળ	100	100	100	20	10	50	20	65	114	28	58
Albizia lebbeck (L.) Bth.	કાળો શિરીષ	100	100	100	25	20	35	20	52	57	40	58
Terminalia arjuna (Roxb.) W. & A.	અર્જુન સાદડ	100	80	80	20	20	20	20	65	57	69	58
Grewia tiliaefolia Vahl var. tiliaefolia	şiciti	100	60	60	15	20	10	15	86	57	139	77
Abrus precatorius L.	ચણોઠી	50	50	50	15	10	15	10	86	114	92	115
Aegle marmelos (L.) Corr.	બીલીપત્ર	50	50	50	15	10	10	15	86	114	139	77
Ailanthus excelsa Roxb.	અ૨ુસો	50	50	50	15	10	10	15	86	114	139	77
Asparagus racemosus Willd. var. javanicus	શતાવરી	50	50	50	15	10	10	15	86	114	139	77
Cassia fistulaL.	ગરમાળો	50	50	50	15	10	10	15	86	114	139	77
Cordia dichotoma Forst.	મોટા ગુંદા	50	50	50	15	10	10	15	86	114	139	77
Holoptelia integrifolia	કણજી	50	50	50	10	15	10	15	129	76	139	77
Murraya koenigii (L.) Spr.	મીઠો લીમડો	50	50	50	10	15	10	15	129	76	139	77
Psidium guajava L.	જામફળ	50	50	50	15	10	10	15	86	114	139	77
Punica granatum L.	દાડમ	50	50	50	15	10	10	15	86	114	139	77
Syzygium cumini	જાંબુ	50	50	50	15	10	10	15	86	114	139	77

Species Name/ Botanical Name	Local Name in Gujarati	Saplings Required	TOTAL ACTUAL	TOTAL ACTUAL	Mixed Plantation dominant Drought Resistant Plants PLOT 1	Mixed Plantation dominant by Larger Leaves PLOT 2	Mixed Plantation dominant by Saline Resistant Plants PLOT 3	Mixed Plantation dominant by Medicinal Values PLOT 4	Mixed Plantation dominant Drought Resistant Plants PLOT 1	Mixed Plantation dominant by Larger Leaves PLOT 2	Mixed Plantation dominant by Saline Resistant Plants PLOT 3	Mixed Plantation dominant by Medicinal Values PLOT 4
Tamarindus indica L.	આમલી ખાટી	50	50	50	15	10	10	15	3	6	4	Tamarindus indica L.
Butea monosperma (Lam.) Taub.	કેસુડો	30	30	30	5	10	5	10	8	6	7	Butea monosperma (Lam.) Taub.
Manilkara zapota (L.) van Royen	ચિકકુ	30	30	30	5	10	5	10	8	6	7	Manilkara zapota (L.) van Royen
Mimusops elengi L.	બોરસલી	30	30	30	5	10	5	10	8	6	7	Mimusops elengi L.
Plumeria rubra L.	યંપો સફેદ કે ગુલાબી	30	30	30	5	10	5	10	8	6	7	Plumeria rubra L.
Ficus benghalensis L.	વડ	10	10	10	2	4	2	2	20	15	18	Ficus benghalensis L.
Ficus religiosa L.	પીપળો	10	10	10	2	4	2	2	20	15	18	Ficus religiosa L.
Gmelina arborea L.	શેવન	30	5	5	1	1	1	2	40	59	35	Gmelina arborea L.
Arygyreia nervosa (Burm.f.) Boj.	સમુદ્ર શોષ	50	0	0	0	0	0	0	0	0	0	Arygyreia nervosa (Burm.f.) Boj.
Bauhinia racemosa Lam.	આસીત્રો	50	0	0	0	0	0	0	0	0	0	Bauhinia racemosa Lam.
Ficus racemosa L.	ઉમરો	10	0	0	0	0	0	0	0	0	0	Ficus racemosa L.
Grewia tenax (Forsk.) Fior	_i ગાંગણી	300	0	0	0	0	0	0	0	0	0	Grewia tenax (Forsk.) Fiori
Grewia villosa Willd.	લુસ્કા	200	0	0	0	0	0	0	0	0	0	Grewia villosa Willd.
Prosopis cineraria (L.) Druce	ખીજડો	200	0	0	0	0	0	0	0	0	0	Prosopis cineraria (L.) Druce
Salvadora oleoides Decne	મીઠી જાળ- ^પ પીલુડી મીઠી	100	0	0	0	0	0	0	0	0	0	Salvadora oleoides Decne.

TOTAL SAPLINGS PLANTED 4965

Smritivan Memorial park- Bhuj

Smritivan Memorial park is a unique initiative by Prime Minister in order to commemorate the death of about 13,805 people during this massive earthquake which had its epicenter in Bhuj District.

The memorial will occupy around 406 acres of space of the **Bhujia Dungar near Bhuj, Kutch** that will show people's **oppressive response to a natural disaster**.

As a part of this Smritivan Memorial Park, it will have a museum, convention Centre, sunset point and **Ecological park** with around varied species of trees to attract different biodiversity.

For the ecological park, approx. **24 acres** of land has been demarcated, wherein it is proposed to plant **~3 lakh local** species trees.



Smritivan Memorial park- Bhuj

Under Phase – 1 project, Govt of Gujarat through GSDMA will be planting across **1 lakh trees, across 8 acres** through "**Miyawaki" methodology** (Japanese technology of tree plantation). They have already enrolled the services of **M/s Forest Creator**, a Mumbai, based agency expertise in carrying out afforestation project, through Miyawaki technology.

Forest Creators have already been involved and completed **58** such kind of project of Terrestrial afforestation, across India and this will be their 59th project. (*Details of project carried out Forest Creator attached*)

Under this project, **~60+ local species of trees** will be planted and further the entire scope of development of Nursery, Soil enrichment, Plantation of saplings, mulching, biomass application, water supply & maintenance for 3 years are considered under their proposal. All Corporate of Kutch has supported fund for the same. APSEZ has done monitory support under CSR and Adani Foundation is coordinating for monitoring



Grassland Ecosystem Restoration project - Guneri

As a part of Biodiversity initiatives, APSEZ has proposed to take the pioneering steps towards building sustainable growth in the Lakhpat region, Kutch by taking the initiation of restoring the natural grassland habitats (Ecological Restoration) along the Guneri village, i.e. ~40 Ha grassland ecosystem in gauchar land, by involving Gujarat Ecology Society (GES) – A Nonprofit Organization, based in Vadodara, Gujarat.

The Restoration & Conservation Plan, will be executed in a phase wise manner over 40Ha of the area, over a period of 4 years

Guneri village is situated north of Lakhpat fort with a population of 967 as per the 2011census. A Biodiversity Management Committee (BMC)already exists there and hence it becomes easy to undertake grassland restoration with the help of committee members. The gauchar land available for restoration is around 100 Ha and about 40 Ha of the area can be considered for restoration. The restoration process will be spread over a time period of three years, starting initially with 10 Ha and slowly moving up to 40 Ha by the third year.

The project aims to take the pioneering steps towards building sustainable growth in the Lakhpat region by taking the initiation of restoring the natural habitats along the Guneri village. In the long run, this area can be declared as a Indigenous and Community Conserved Area (ICCA) in lines with a new category of protection status followed by IUCN.

Despite changes in hydrological regimes, there are certain pockets where unique biodiversity endemic to the area has

established itself with relics of past vegetation, theinland mangroves are one such area. Inland mangroves of Guneri village are a living example of the presence of rich estuary in the region sustained by a larger riverine system. The area has been well documented and proposed as Biodiversity Heritage Site. The rare and threatened species present in the area include Helichrysum cutchicum (endemic species), Cistanche tubulosa. Campylanthus ramoissimus, and Sida tiagii. Apart from the listed species, Guneri's unique ecosystem sustains good faunal diversity from herpetofauna to birds to mammals.

It is combined efforts of Environment APSEZ and Adani Foundation under consultation of GEC

Grassland Ecosystem Restoration project - Guneri

As a part of Biodiversity initiatives, APSEZ has proposed to take the pioneering steps towards building sustainable growth in the Lakhpat region, Kutch by taking the initiation of restoring the natural grassland habitats (Ecological Restoration) along the Guneri village, i.e. ~40 Ha grassland ecosystem in gauchar land, by involving Gujarat Ecology Society (GES) – A Nonprofit Organization, based in Vadodara, Gujarat.

The Restoration & Conservation Plan, will be executed in a phase wise manner over 40Ha of the area, over a period of 4 years

Guneri village is situated north of Lakhpat fort with a population of 967 as per the 2011census. A Biodiversity Management Committee (BMC)already exists there and hence it becomes easy to undertake grassland restoration with the help of committee members. The gauchar land available for restoration is around 100 Ha and about 40 Ha of the area can be considered for restoration. The restoration process will be spread over a time period of three years, starting initially with 10 Ha and slowly moving up to 40 Ha by the third year.

The project aims to take the pioneering steps

towards building sustainable growth in the Lakhpat region by taking the initiation of restoring the natural habitats along the Guneri village. In the long run, this area can be declared as a Indigenous and Community Conserved Area (ICCA) in lines with a new category of protection status followed by IUCN.

Despite changes in hydrological regimes, there are certain pockets where unique biodiversity endemic to the area has established itself with relics of past vegetation, theinland mangroves are one such area. Inland mangroves of Guneri village are a living example of the presence of rich estuary in the region sustained by a larger riverine system. The area has been well documented and proposed as Biodiversity Heritage Site. The rare and threatened species present in the area include Helichrysum cutchicum (endemic species), Cistanche tubulosa, Campylanthus ramoissimus, and Sida tiagii. Apart from the listed species, Guneri's unique ecosystem sustains good faunal diversity from herpetofauna to birds to mammals.

It is combined efforts of Environment APSEZ and Adani Foundation under consultation of GEC



Coastal Biodiversity

In the coastal environment mangroves and mudflats are dynamic ecosystems that usually support a large population of floral and faunal life forms. Mangrove forests are highly productive ecosystems, which provide numerous goods and services both to the marine environment and people. Mangroves in India are spread over nine maritime states and three Union Territories. Gujarat has the longest (1,650 km) coastline among the maritime states of the country. With the second largest mangrove cover in India after West Bengal, Gujarat's mangrove area has increased from 1,140 km2in 2017 to 1,177 km2now.

A major portion of human population of Gujarat is solely dependent on these coastal ecosystems for their livelihood. Thus, several mangrove restoration programme/ activities are in progress in the state. Mangrove restoration activities in Gujarat are mostly single species stands of Avicennia marina. Adani Foundation at Mundra 's initiated multi-species plantation of mangroves in Kutch association with GUIDE. During 2018-2019 (Phase-I) multi-species mangrove plantation was carried out in 10 ha, during Phase-II (2019-2020) it was 02 ha and during Phase III (2020-2021) it is 01 ha. Due to geological set up of Kutch where fresh water source is atypical, the survival and growth of mangrove plantation. Mangrove biodiversity park of its kind will help in disseminating knowledge on mangrove ecosystem and simultaneously conserving the species. Since, some of the mangrove species are not readily available in Kutch, their seeds/ propagates were procured from other districts of Gujarat and other states. The proposed species of mangroves that have the potential for enhancing mangrove biodiversity in and around APSEZL include Rhizophora mucronata, Ceriops tagal, Ceriops decandra, Rhizophora apiculata and Aegiceroscorniculatum.

Current year 3 hector development is planned to extend biodiversity park





Homebiogas -

Home biogas is the Israel based company was founded in 2012 manufactures dynamic biogas unit not only for farm waste but for kitchen waste too.

Under Gram Utthan Project, Adani Foundation is supporting home biogas to farmers to Uthhan Villages phase wise. Current year supported 117 home biogas in Dhrub, Zarpara and Navinal Villages.

•Reducing organic waste,

•Transitioning to renewable energy

•Motivation for reduction in use for fertilizer

Promotion of Natural Farming-Home biogas

And Improving the health and living conditions for the millions of families that are still cooking on charcoal and wood. Adani Foundation is not only supporting but creating awareness to save environment and health of the community who regularly cooking on Chula. It is proven that one hour cooking on Chula is as dangerous as smoking 40 cigrates.

As a Main Process, Bacteria break down organic waste in a naturally occurring process, and Home Biogas stores and harnesses the energy created so that it can be used for gas.

Earlier we had proceeded for capacity 2 cum but after visit and series of meetings with farmer group –we need to take up plant capacity 6 cum. Till date 120 farmers are utilizing it with satisfaction and considerable outcome by saving Average Rs. 23,400 for gas and fertilizer as well - Homebiogas is base of promotion of natural farming.



2,053 TONS OF ANIMAL MANURE TREATED

159,687 HOURS OF CLEAN COOKING;
4.3 TONS OF BIOGAS CREATED
125 TONS OF FIREWOOD REPLACED;
27,375 HOURS SAVED ON REDUCTION OF FIREWOOD
& COLLECTION
625 TONS CO2 EMISSION REDUCTION

See Weed Culture -

<u>Vision</u>

The consortium aims to take a holistic view of transforming seaweed resources as natural capital and use open source knowledge to build an innovative technology platform for harnessing the economic potentials along with the associated ecological benefits thereof. Also, foster a cordial relationship with visionary sponsors and collaborators from India and abroad for sustainable production and utilisation of seaweed resources for the production of innovative products while engaging the coastal communities as direct beneficiaries (human capital) of this unique effort.

Collabration

Agrocel, Piddilite, Adani Foundation has jointly initited the Pilot Project with a objective transform sew weed into Natual Capital as well as engaging community as a human capital.

Achievements

A pilot cultivation facility (5 KL tanks in 6 nos) for the farming of different economically important seaweeds in the tanks on the onshore has been established and commenced the cultivation trials with red seaweeds *Kappaphycus alvarezii*, *Gracilaria dura* and green seaweed *Ulva*. The initial trials have given very promising results and harvested 6-7 times the seeded material in a 40-45 days cultivation period. The successful completion of pilot cultivation trials of Kappaphycus has helped to move forward to set up raceway type tanks of 26 m Length × 6 m Width × 1.1 m Height in 2 nos for large scale cultivation of *Kappaphycus* in Balavadi campus at Juna Bandar, Mundra. The cultivation trials are in progress.



Water conservation Project

Since 10 years considerable Water Conservation Work carried out in Mundra Taluka. Due to satisfactory rain in current year 1.11 mtr ground water table increased in coastal belt of Mundra as per Government Figures. Our water conservation work is as Below.

- A large number of water harvesting structure (18 Nos. of check dams in coordination with salinity department) and Augmentation of 2 check dams (1 Check dam current year)
- Ground recharge activities (pond deepening work for more than 52 ponds) individually and 26 ponds under Sujlam Suflam Jal Abhiyan were built leading to a significant increase in water table and higher returns to the farmers
- Roof Top Rain Water Harvesting 90 Nos. (**35 Nos current year)** which is having 10,000 litre storage which is sufficient for one year drinking water purpose for 5 people family.
- Recharge Bore well 125 Nos (50 Nos current year) which is best ever option to
- Drip Irrigation 980 Farmers (56 Application current year) benefitted in coordination with Gujrat Green Revolution Company
- Bund construction on way of Nagmati River could save more than 575 MCFT water quantity which recharged in ground due to which bore well depth decreased by 50-100 Ft in Zarpara, Bhujpur and Navinal Vadi Vistar.
- Luni Pond Bund Repairing Work is completed



17

Water conservation Project

• Basis of Requirements of Drip Irrigation

The main source of livelihood being agriculture, the cultivators tend to use more and more underground water for irrigation. Underground waters have gone very highly saline. The use of such water for irrigation has made the soil also saline and the crop yields have dwindled.

Process of Drip Support

Farmer have to applied in the prescribed form of Adani foundation with photograph.

Inspection and verification will be by AF representative.

Ration card, work order of G.G.R.C, 7/12 certificate and all bills must be attached.

Farmer will be informed by telephonic to have form query.

Primary information about farmer land will be received by telephone. Farm visit within 10 days of after received of application and verified the installation of system as per map and material as per bill will be checked and get farmer feed back.

Verification report submitted to account office.

Payment within 20 days if all document is complete through net banking.

Farmer economic study after our support. – Follow up

- We have covered 295 farmers and 1422 acre drip irrigation area in last two years which is remarkable for water conservation in first phase – in this phase we have covered 66 farmers and 360 Acre land for the same.
- Total 968 Farmers and 5626 Acre Drip since 2011-12 to 2020-21 and process is going on for 56 farmers for year 2021-22.



Utthan

- The Virtual and Offline classes (Shri sikshan) with parents permission with all precautionary measures as Government Guide Lines. Its very encouraging that inspired by Our Sheri Sikshan Initiative Gov Teachers also started same approach.
 - Online Outreach-259 Students
 - Individual Home visit-415 Students
 - Sheri sikshan and school students- 838 Students
- Coaching of 49 students for National Means cum Merit Cum Scholarship Scheme (NMMS).
- Coaching of 34 Students for Javahar Navoday Entrance Exam by Utthan Sahayak since last Three Months.
- Total 93 Meetings were carried out with parents to create awareness for education progress. Apart from that aware about Precautionary measures and Covid -19 vaccination and Gyan-setu Program Telecast on Girnar Channel regularly approximately 1503 Mothers were engaged through various events and programmes.
- As Schools learning is not possible, our Library books corner Initiate is not in Function. Hence started to issue Library books to Students during Home Visit.
- Total 394 webinar and capacity building program were arrenged for Utthan Sahayaks and Government Officers.
- Uthhan First phase 17 Schools and 2951 students were part of the program, and second phase 14 Schools and 1952 Students were part of the programme. Total 4903 students are getting benefit from Utthan.
- Second phase inauguration was held in last week of September in which District Primary Education Officer was remained present.





- Tree plantation at Utthan Primary School -Total 1000 saplings have been planted in the schools premises and laid responsibility for nurturing and care.
- Celebrated World Emoji Day. Its an unofficial holiday that is celebrated every year on July 17. Students prepared / draw 157 no of various and gifted to their friends and teachers.
- International Yoga Day celebration on 21st June Through Virtually and Physically. More than 520 Family members were participated
- Utthan Students had participated in Lets us sing the National Anthem Contents ,an Initiative of Government to Mark Azadi ka Amrit Mahotsav. Total 389 students and 76 parents have participated.
- Celebrated 75th Independence day with Commemorate 75 untold story, A Freedom Fighters who paid remarkable contribution for Indian Independence.



Activities	Location				
Activities	Mundra	Nakhatrana			
Silent reading	367	253			
Virtual group reading – Classes: 7 and 8	42	30			
Book review – Classes: 5 and 6	38	22			
Puppetry show- Classes: 1-4	80	28			
Total	527	333			

- On the Rakhi festival Students made Eco friendly Rakhi and tied to the **104 Frontline corona warriors** who had paid remarkable service during Pandemic. (Doctor, Police, PHS and health Staff, Sarpanch as well as Collector, Kutch and DDO ,Kutch).
- Arranged <u>Virtual Tour</u> regarding Plastic Waste Management with Municipal Corporation, Surat and aware about waste Collection, Segregation, treatment and Disposal Process. Total 178 Students were participated for the same.
- Teacher day celebration by preparing gratitude wall with card at all 17 schools.
- D- Talks are an Initiative of Global Dream, a Disruptive Movement for Universal Foundational Literacy and Numera. Mr. Jatin Upadhayay Talk On "Empowering the Marginalized Communities in Gujarat Through rejuvenating Education.
- World Book Day celebration on 23 April with various activities



Adani Vidya Mandir, Bhadreshwar (SDG - 4/4.1)



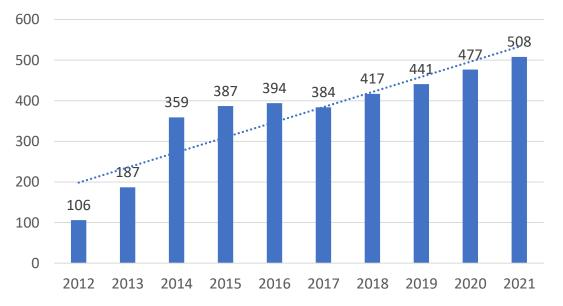
EDUCATION: FREE AND COMPULSORY -

WHAT A WAY TO LEARN LOGIC!" The quote mentioned unfolds the distinguished vision of Adani Foundation to provide cost-free education, food, uniform, books to the children of economically challenged families of Mundra Bock. Adani Vidya Mandir, Bhadreshwar was established in June 2012. with aim of uplifting the communities through education. The school is equipped with excellent infrastructure and resources required for all-round development of the student. The child is given admission in class 1 and is molded to be an educated and a good human being by experienced and compassionate teachers. The school follows a curriculum designed by GSEB. Due to Covid Pendamic this year Class 1st Admission was done -



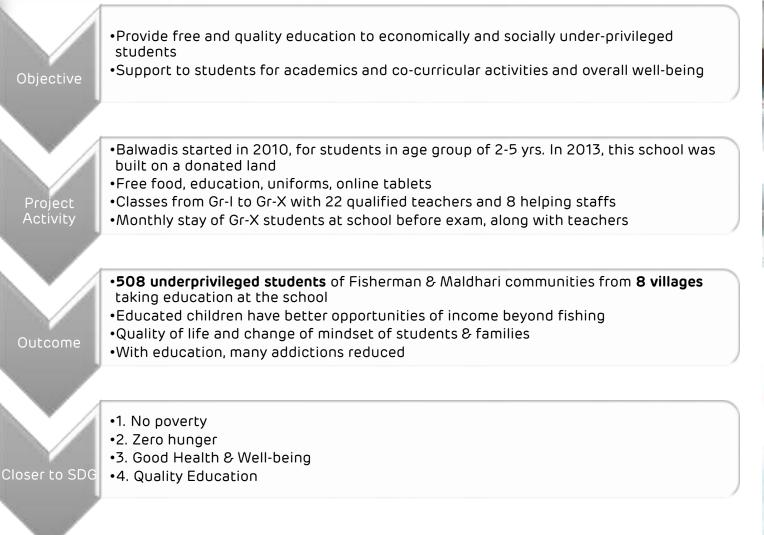
Adani Vidya Mandir Bhadreshwar Gujrat Board Standard 10th Examination Result is 100% as board examination was not held due to Covid. Adani Foundation will take all responsibility of further study of students with respect to their interest.

The global upsurge of the Covid-19 pandemic and the resultant lockdown has brought all of us to face such unprecedented times and situations. The challenge was rural locality, network unavailability, lack of health awareness, apprehensions for technology and gadgets and financial crunch to spend on mobile / Internet. No's of Students



But We did not Give-up and reached out to our students to pursuit educational through virtual platform by various initiatives. Not only that, our teachers started visiting their home and initiated sheri shikshan concept.

Adani Vidya Mandir, Bhadreshwar



Page 90 of 345





Farmers Sustainable Livelihood Projects

Promotion of Natural Farming





To promote Natural farming Adani Foundation has originated cow based farming initiative with interconnected techniques which can increase farmer yield – our main objective is to improve quality of soil.

Implementation

- Survey and identification of farmers to adopt Natural farming –Total 50 Farmers are selected as criteria in first phase of the Project.
- Water & Soil Testing- Most of Farm soil contain low organic carbon.
- Arranged Workshop & Hands on training for them which was conducted by Agri expert ,KVK and Progressive farmers with 500+ farmers
- 23 wormi compost unit have been set-up. Which is facilitated through Government with farmer Contribution.
- 50 Farmers have started to preparing JivaMrut & Gaukrupa Amrutam Bio-fertilizer and using in agri crop. Series of Training is arranged by ATMA and Adani Foundation
 - Two Farmers Groups is registered with ATMA -Agricultural technology management Agency it will leverage Government schemes

Page 91 of 345

प्राइतिङ जेती कार्व adani

ज्यामृतः इतिसामा शेष्ठ णातर अवम्ब जनवया माटेनी समयी

asa	11411VE	(รับสร้างกิด) ศษฎร์จ.เมิดย.ริโยอล.ส่งไปละ.พ่นร.เมือ
wing dry mm	18 Bell	Adaa. પ્રસત. તાંબુ. બોરોન. મોલીલોડન
દેશી માથતું નીવુર		નાઈદ્રેગ્ઝન.સાફર.ડોપર આવંત સેમોનીયમ.વુરીક ખેતીડ.ફોરફેદ.સોડીયમ,પોટીશિયમ,વેગેવિઝ,ડાર્બન બેલીડ.કેસ્ટ્રિય મ,નમક અન્ય મિનગર.વિદામીન બે.બી.સી.ડી.સેક્ટો-એન્પ્રાર્ટન વળી.બુમીક એસીટ સાયદ્રોકાયનીન.સાર્ટ્સ ઓક.સાઇટ
Siden sila di dic	n Balt	પોલીન અને સ્થાપ્સર
દેશી ગોલ	1 8a)	વુપ્રેસ અને અસંખ્ય લેકટેલિય
पडनी नवे (वयापनी सादी)	NISE 000	naise was

26.600 2000

क्षत्र एणकाणना प्रध	જીવામૃતનો ઉપયોગ
asgoù Gitz	જાળા કઘડાથી સાલીને ૧ શી ૩ વાર સંદક શકાય - પ્રોરીલ પ્રથમિ જાણિ ન કારછ
Ronni nuz-nin uSlavno sical Renni 3-3 Milec nuog	ticsta and uni e al e.a allee mart
anning marni sund	าหมมุก าม โรงส์ งมงรู - รงโต.นาร.มะสนบร รดมบว.มรรมบา 3 ร่ะสุด สิคร รไปนาย นเรคเ คมปี มระส
T . C Russel moure	

areas aboreas ante

arrest N

Farmers Sustainable Livelihood Projects

Pashudhan : "Fodder Support Programme, Individual Fodder Cultivation and Preventive Health Care

- Adani Foundation provides Good Quality dry and green fodder to 24 Villages. Project is covering total 14116 Cattels / 3008 farmers and hence enhancing cattle productivity. Dry Fodder 895398 Kg Green – 2425230Kg
- Fodder Cultivation- To made fodder sustain villages 25 Acre
 Gauchar land of Siracha village is being cultivated for the same.
- To protect Cattles against Bovine Brucellosis zoonotic disease, Awareness and vaccination program is ongoing with Kutch fodder fruit & Forest development trust (KFFT) in our 11 Villages, Total 1076 Female calves below 3 years have been vaccinated in six months.



Farmers Sustainable Livelihood Projects

Promotion of Horticulture : Date Palm and Dragon fruits

Kutch Kalpaturu Producer Company (KKPC) is established to address the challenges faced by the farmers, particularly to enhanced access for inputs, technology up gradation in Agri practices, output, Sorting, Grading, Value addition & marketing. by the farmers of Mundra Block in the year of 2020. The company is started with 196-shares of 89 Farmers , that is Rs.0.96 lacs Fund in the year of 2020. Right now it is on path of expansion up to 5000 Farmers.

- Current year for the dates Packaging and Marketing, KKPC Started to sell 10 Kg capacity packaging Box at Minimum Profit Margin At Rs.29/Boxes which resulted in turn over of Rs. 24 Lacs with Profit of 1 Lac. This initiative has supported more than 1800 farmers indirectly.
- Regular Director Board Meeting as well as capacity building Training were arranged.

Dragon fruit farming is on going by Five farmers each farmer is doing in 2 Acre farm – Total 11000 plants. Pleasure to share that Auspicious presence of Respected Douglas Smith sir, our CEO ,APSEZ the First batch of fruit was harvested.









Fisher folk Sustainable Livelihood Projects

- Get the technical and Non-technical Man-power Requirement details from CFS and APSEZ, Mundra And inform to fishermen Youth and Leader. Later Eligible fisher Youth had trained for interview facing and soft skilled practices and interviewed in respective Company. 11 Fisher Youth were interviewed among that 5 have been selected. Our target is to support 60+ Fisherman in alternative livelihood till March 2022.
- Fishermen Government Scheme awareness Program was Arranged at Adani Guest House Mundra on 11th Augusts. The schematic details was Felicitated by Fisheries Department Staff. As well as Facilitation of Pagadiya Welfare scheme & boat license sanction letter to 06 Fishermen. Till date 59 Form has been submitted to fisheries department ,Bhuj for pagadiya and boat License.
- ASDC Courses Induction Meeting with Fishermen Youth at Navinal and as well as listed out their name to start computer & Spoken English classes through Adani Skill Development Center, Mundra.
- During the **Taukate cyclone** fishermen family had been shifted to safe Places As well as support to disaster management team for advance preparation.
- Fishermen's boat get across the vessel approach often while fishing Often , which create issue due to miscommunication Between Fishermen and Vessel crew members to clear vessel approach. its delay vessel berthing



Women Empowerment Projects

"You can tell the condition of a nation by looking at the status of its women" – Women are central to the entire development process, be it in an individual family, village, state and to the whole nation.

The below mentioned figure shows determinants associated with the empowerment of women and these are the challenges for us as a CSR to work upon.

Adani Foundation is considering all parameters as a part of Empowerment.

- Education Uthhan Project promotes girl child education, Creating awareness through various Govt schemes i.e. Vahali Dikri Yojana, Sukanya Samriddhi Yojana etc. till date covered more than 1200 girl child to get benefit out of it.
- Health and Nutrition Suposhan Project focus on adolescent and Reproductive age women nutrition part. Till date covered more than 12500 women and 8700 adolescent under this Project and brought them to considerable status.
- Skill Development and Income Generation Adani Foundation is working with 15 Self help group and supporting to develop entrepreneur skills to become self reliant, sourcing more than 350 women to absorb in various job – this will give them identity, confidence and right to speak in any decision for home, village and working area.
- Drinking Water and Sanitation Total 89 Roof Top Rain Water Harvesting is supported for reducing hassle of the women to fetch the water as well as making clean water available.



Women Sustainable Livelihood Projects

- Total 15 Active SHG Group are engage as Mentioned Income generation activity. We facilitate them capacity building training for quality ,Marketing Finance and team work to made them self sustain.
- Saheli Swa Sahay Juth have completed order of 1500 Sanitary pad from District Health Department.
- "Shradhha Saheli Sva sahay Juth" is won the tender to provide Catering service in Block level Government
- Tejasvini SHG has received order of three layer mask preparation worth Rupees Nine Lacks
- Sonal Saheli Women SHG had supplied 500 KG washing powder to Adani port & Will mar.
- Shradha Saheli & Jay Adhar Saheli have been registered in FSSAI (Food safety and standards Authority of India.

Sr.No	Name of IG activity	Activity	Nos
1	Sonal Saheli Swa Sahay Juth	Phynale & Washing Powder	11
2	Jay Adhar Saheli Swa Sahay Juth	Dry Nasta	12
3	Tejasvi Saheli Swa Sahay Juth	Stiching,Uniform,Bag	12
4	Umang Saheli Swa Sahay Juth	Soft toys, Jula,	13
5	Vishvas Saheli Swa Sahay Juth	Tie & Die, Stitching	13
6	Jay Momay Saheli Swa Sahay Juth	Tie & Die, Stitching	12
7	Meghadhanush Saheli Swa Sahay Juth	Mud Works,	10
8	Saheli Swa Sahay Juth	Sanitary Pad	10
9	Radhe Saheli Swa Sahay Juth	Dhadaki, Small Godadi	14
10	Shraddha Saheli Swa Sahay Juth	Fresh Food	10
11	Chamunda Saheli Swa Sahay Juth	Tie & Die	10
12	Jay shakti Saheli Swa Sahay Juth	Stitching	10
13	Navdurga Saheli Swa Sahay Juth	Sanitary Pad Sale	10
14	Sakhi Saheli Swa Sahay Juth	Sanitaty Pad Sale	10
15	Sonal Krupa Saheli Swa Sahay Juth	Stitching	10
		168 Members in Group	

Women Sustainable Livelihood Projects



Economic Empowerment of women means "Enhancing the role of women as drivers of poverty reduction, promoting female investors and entrepreneurs as per SDG 5" in this half year all 15 women groups did turn over of Rs. 11.5 Lacs. 43 women got job in various SEZ industries by AF intervention and 11 women got absorbed as Gram Rakshak Dal, Bank Sakhi and Bima Sakhi.



Community Health Projects

Mobile Heath Care Units and Rural Clinics





9 Rural Clinics
06 from Mundra 02 from Anjar & 01 from Mandvi block treated ;
3843_{patients}.

31 villages covered, with 94 types of general and life saving medicines through Mobile healthcare unit 3364 patients benefited during six months

Page 100 of 345

Community Health Projects

Swasthaya Seva to needy Patients

O6 patients are provided Dialysis treatment at 133 times with nominal charges at Adani Hospital

471 – Economically Challenged patients have been supported for operation ,OPD ,IPD ,Medicines and lab-test.

Promoting preventive health care

Initiated identifying patients of NCD-Non communicable disease by survey which will help to diagnosed chronic disease at early stage and treated as well. From 960 patients - **80 Patients are find symptomatic to Hype, tension, Diabetic.**

As a part of emergency situation - Rural clinic and Mobile van are equipped with Portable ECG machine & Life saving medicines to treat cardiac patients For Preventive health care General and multispecialty camps Pediatric camp, General Health camps in nine villages and Super specialist camp which benefitted more than 1100 patients of Mundra Taluka.

16 Senior Citizen have been linked with Government Niradhar pension scheme, 34 senior citizen linked up with Ayushman Yojana and 67 Senior Citizens were referred to GKGH Bhuj for chronic illness.





Community Health Projects

Corona Related Work at GKGH and AHMPL

- Started Covid care centre service at **Samudra town ship** to Provide medical services at 24 x7 hrs. Home Visit for Medical Prescription and advise for further treatment & co-ordination.
- AF team voluntary performed patients care and co-coordination duty at GKGH ,Bhuj for 23 days.
- AHMPL,Mundra was converted into Covid Hospital with 100 bed Facilities with oxygen to extend Covid medical treatment over community. All related coordination done by our team for more than 353 OPD and IPD.
- Provided Oxygen Concentrator machines for Home isolated patients resulted in goodwill.
- Provide Dead body van service to shift covid demise patients to Crematorium with all dignity.
- Precautionary voice message dissemination through Awaj de voice message service Over Community.
- Started Village Sanitizing activities and Ukalo, Vitamin C tablet distribution









Community Resource Center

Scheme	Detail	Total
Widow	Widow pension	78
Fishermen	Pagadiya License & Boat License	59
Kitchen Garden Kit	Kitchen Garden kit	20
Mukhya Mantri Yojna	Orphan Covid Child	14
Su-kanya Yojna	Fix deposit	11
Manav Garima	Tools & Kit support	1
Agriculture	Barrel & Chaft Cutter	12
Bal Ayog Yojna	health	19
Senior Citizen	Pension Yojna	06
Vahali Dikri Yojna	Fix deposit	2
Total		222



Though there are huge number of Government welfare scheme but people could not get it s benefit because of awareness and access facilities.

We have started community resource center at Field office Mundra to facilitated Government scheme as below

Till the date more than 2100 beneficiaries and during past six months 222 application have been submitted to Government Department i.e. widow pension scheme, Senior Citizen pension scheme, agriculture and fisherfolk related scheme, child support scheme after pandemic, vahali dikri Yojana etc.


Community Infrastructure

Work Completed

- 31 RRWHS structure have been completed
- 45 Bore-well recharging activity is completed .
- Development Approach road Prasala vadi vistar Gogan Pachim at Zarpara
- Earthen bund Repairing work at Pond, Luni.
- Pre-moon soon activity Approach repairing, Village Pond lake strengthen and river cleaning (babul cutting) work is ongoing in Various Villages
- Approach Road repairing at Various Fishermen Vasahat(ARC).

Work in progress

- 1. Construction of common Gathering Rooms at Wandi village.
- 2. Development of Chain Link Fencing at tree forestation at Nana Kapaya.
- 3. Construction of community gathering Shed at Mundra- work in final Stage.



Adani Skill Development Centre

ASDC, Mundra

Courses	Female	Male	Total
Digital Literacy	10	20	30
Tally with GST	02	03	05
General Duty Assistant	04	01	05
Dori work	21	00	21
Mudwork	18	00	18
Basic Functional English	09	12	21
Beauty Therapist	01	00	01
Manicure and pedicure	20	0	20
Data entry operator	02	0	2
Junior crane operator	00	48	48
Total	87	84	171

RPL – Recognition of Prior Learning Training given to Adani Group Contractual Employees –Total 218 Employees have been benefitted Junior Crane Operator practical training to 36 Candidates for (Group-1,2 & 3) At MICT Port

Guest Lecture On Mehendi products, Beauty Therapist & Resin art Total 100 candidate have been benefitted.

Certificate Distributed to Mud work candidates at MICT Colony-30 women learnt Mud work.

Volunteer Support in GKGH and Adani Hospital during covid pandemic

21 students were coordinated for interview in sea bird CFS of Mundra.

Centre Inspection by Mr. Krunal (GSDM) At Solar Mundra Under Sankalp project

We Received 4 Star rating from the Department.





Adani Skill Development Centre

ASDC,Bhuj

Courses	Female	Male	Total
General Duty Assistant	47	16	63
Diet & Nutrition (Chanakya College)	36	5	41
Digital Literacy (Chanakya College: 30 + Online: 5 + University: 3)	26	12	38
GST with Tally (Online: 1 + University: 22)	20	3	23
First Aid (Chanakya College)	35	6	41
Basic Functional English	3	1	4
Beauty Therapist	3	0	3
Financial Literacy (Chanakya College: 18+ University: 3)	20	1	21
Junior Crane Operator	0	3	3
Welding Technician	0	1	1
Logistics & Supply Chain Management	0	1	1
Frontline Health Worker	5	0	5
Occupational Safety and Health Administration	1	0	1
Domestic Data Entry Operator	0	1	1
Total	196	50	246



Other Activities:

- Launched New online General Duty Assistant & Beauty Therapist for 63 candidates under (DDU-GKY).
- Certificate Distribution program to Old GDA batch (DDU-GKY).
- Soft Skills Training Certificate distribution to Prisoners of Palara Special Jail.
- Guest lecture on " Tally: Older vs New" & " Concept of Emerging E-way Bill"

total 100 Candidate had attend Guest Lecture.

Nakhatrana CSR

CSR activities being executed for the holistic development of eight most effected villages. in four core area Education, health, SLD and CID

- Carried out Survey of Widow women for Gov Pension scheme. There are Total 246 widow women among them 121 have been facilitated with Widow pension scheme@ Rs.1250/Month i.e. Rs.121250 /Month.
- To increase the ground water table we have started Ground water Recharging activity. Total 22 Bore well have been recharged at Ugedi and Deshalpar Villages.
- Repairing of Four Old check dam ,two pond have been deepen in Ugedi Village.
- World Environment day celebration on 5th June by tree Plantation at Jinjay & Ugedi Villages.
- Tree Plantation at Ugedi primary School with nurturing responsibility over Students **one Tree one Child.**
- Respected Gautam sir Birthday celebration with Tree Plantation at Ugedi schools.
- Adani Foundation day celebration at Deshpar –Gantuli Wiodw pension Government scheme form filling and brief about adani foundation activities.
- Mangoes sapling have been Given to Farmers and aware and awake about the important of Horticulture Cropping to doubling the farmer Income. 1000 Mangoes Sapling had been Distributed to Ugedi and Deshalpar Villages Farmers Accordingly.

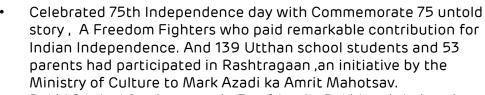




Sr. No	Village Name	Total Widow woman	Eligible for Pension scheme	Total remaining	Facilitated Through AF
1	Ratdiya	45	27	18	26
2	Ugedi	42	36	6	19
3	Amara	43	17	26	17
4	Deshalpar (G)	69	44	25	39
5	Jinjay	25	18	7	12
6	Dhamay Navi	13	5	8	5
7	Dhamay Juni	9	3	6	3
Tota		246	150	96	121

Nakhatrana CSR

- Under Utthan project total 8 schools and 1165 students are getting benefit since two years
- Even though the covid pendamic Uthhan education is ongoing with innovative teaching method.
 - Online Outreach- Students-375
 - Individual Home visit-138
 - Sheri sikshan and school students- 313
- Apart from regular classes Utthan Sahayks conducted online Covid awareness session. In which 100+ students and 80+ mothers took participate
- Utthan Sahayks approached Virtual classes for progressive learner before 9:00 am and after 8:30 pm.
- 21 students have been coached guided for National Means cum Merit Cum Scholarship Scheme (NMMS).
- Mothers Day Celebration and sensitized about how they are key point for their family growth. Total 350 mothers were participated
- International Yoga Day celebration on 21st June Through Virtually and Physically. More than 100 Family had participated
- More than 504 Mother were informed and awaked durinh mother meeting in Utthan Villages and aware about their wards education progress Health ,Hygine.
- Capacity building program for Utthan Sahayaks and Government Officers.



- Rakhi festival Students made Eco friendly Rakhi and tied to the 108 Frontline corona warriors.
- Arranged Virtual Tour on Plastic Waste Management with Municipal Corporation, Surat 73 Students were participated for the same.
- Teacher day celebration by preparing gratitude wall with card at 08 Utthan schools.
- D- Talks are an Initiative of Global Dream, a Disruptive Movement for Universal Foundational Literacy and Numera. Mr. Jatin Upadhayay Talk On "Empowering the Marginalized Communities in Gujarat Through rejuvenating Education.
- World Bool day celebration and started issue our library corner Books ,297 Books were issued by 6 to 9 standard students through our Library corner initiative which promted them for reading nd created curiosity to know more.
- Teacher day celebration by preparing gratitude wall with card at all 08 schools.
- 25 Students are being taught for Javahar Navoday Entrance Exam by Utthan Sahayak since last Three Month.





CSR activities being executed for the holistic development of three most effected villages and two fisherfolk settlement AKBTPL, Tuna. We are Providing sage and clean potable water to Vira and Ghavarvado Fishermen vasahat and Vandi Village. Total 11310 KL water was supplied by coordination with GWIL.

Two Pond Deepening at at Rampar Village and Community training center construction at Vandi Village.

Tree Plantation at Rampar primary School with **one Tree one Child concept to Nurturing Environment. 500+ trees planted**

Fodder distribution to Rampar and Tuna Villages. Green Fodder -720310Kg Dry Fodder -26680Kg Green.

Page 109 of 345

Bitta CSR

Under Adani Solar Limited – 40 MW Solar Panel Power Unit is Situated at Bitta Village in Abdasa Taluka. We have done various activity under the CSR work.

As Abdasa is water scared region awareness for water conservation was provided to 50+ farmers of Bitta, Dhrufi and Moti Dhrufi villages.

Cleanliness of village Pond inlet in the Bita Village which lead more storage capacity and Village. Pond bunding construction in Dhufi village.

Panchayat Building construction was carried out by Adani Foundation's support and technical guidance.

Drainage line maintenance and Cleanliness is frequently done in Bita which lead Swachh Village





Dignity of Work Force Programme - EVP

Presently in Mundra Population of migrated labour community is increasing. Some of them are living in pathetic condition due to lack of awareness and education. It is true that we cannot achieve our goal of development until we support to up bring lives of this community. Basic needs of this labour force needs to be address. In labour Vasahats they are not getting facility of health facilities, proper living condition, sanitation or proper living atmosphere. This leads to addiction and various diseases.

Under Employee Volunteering Programme, Adani Foundation employees are supporting to more than 800 students of Hindi Medium from workforce background.

Adani Foundation Medical officers are providing their services at Labour clinic at Every Saturday Sunday and covering more than 150 patients in a week.

Joy of giving week celebration is scheduled twice in a year. In June 2021, more than 7500+ cloth distribution to workforce families by Employees of Adani Group under EVP.

DE addiction Awareness Campaign is going on with "Prajapita Brahmakumaris" at Labour Vasahat Areas. This campaign has changed life of many labours. Cleanliness Drive is organized in May and August with Adani Willmar Limited at vasahat areas.

Rakshabandhan and Ashadhi bij celebration by Mundra Solar

Dignity of workforce programme is arranged by joing collaboration with Adani Wilmar Limited, APSEZ, labour contractor and leaders of union. adan





Dignity of Work Force Programme - EVP



India's National TΒ Elimination Programme (NTEP) aims to meet the ambitious goal, announced bv the Honorable Prime Minister Shri, Narendra Modi, of ending the TB epidemic by 2025, five years ahead of the UN Sustainable Development Goals (SDG) of 2030. In response to this call, the Government of India and USAID jointly launched the Corporate TB pledge (CTP), in April 2019 to galvanise corporate support to end TB. To continue the momentum and efforts. the USAID-supported iDEFEAT TB project,

which is working towards institutional strengthening to accelerate actions for Tuberculosis (TB) and drug resistant TB (DR-TB) in India; was launched as USAID/India's flagship TB project. The project works in collaboration with the Central TB Division (CTD), Ministry of Health and Family Welfare (Mo HFW) of the Government of India across a network of diagnostic, treatment, and program management institutions.

The CTP secretariat, hosted at The Union under the iDEFEAT TB project, provides technical assistance to government and corporates to adapt, implement TB interventions, and guide corporate resources for TB and DR-TB care.

Early diagnostics and treatment initiation are key to saving lives and minimizing disease transmission. In 2019, India reached a milestone of 24 lakh notified cases in India, an increase of 12% compared with 2018. Even then, an estimated 5.4 lakh were 'missing' across India, a serious drawback to our TB elimination efforts as what is not measured is unlikely to be improved. Diagnostic delays are also prevalent in India, with studies indicating that these can be attributed to patients as well as health systems.

Adani foundation with APSEZ, APML, AWL and MSPVL HR department in coordination of FOKIA has launched cluster based screening program to eliminate TB in labours under Dignity of workforce program. Adani Ports and SEZ Limited has initiated screening with 2300 work force in first phase with target of screening more than 10,000 workforce of all group businesses and SEZ Industries.

USAID/India team including Director – Health Office has planned to visit Adani Foundation CSR Activities related to community health. He visited Adani Hospital, GKGH Hospital and related activities.

Success Stories : Stories of 9 Empowered Women of Mundra



Educating and investing in women and girls has a multiplier effect on productivity, efficiency and economic growth but economically strengthening women is not only a means by which to spur and sustain inclusive industrial development, it is also a matter of advancing women's human rights.





"Biogas asanje kutum jo hakdo sabhy j aay" (Homebiogas is our family member now) words by Gita Bharu sheda residing in Zarpara village. We get bio slurry which is golden material for growth and I am so happy to cook on gas flame !! Earlier we have to collect wood and 5 hours per day breathing carbon during cooking period.. We will create awareness of the same to other farmers also.







Jetbai Gadhvi residing in Bhorara, she is saying " Now rural women can enjoy a smoke free life and almost entirely freedom from firewood collection and management. We feel safer, healthier and less worried - now we have time for other activities.









Valbai Sheda is residing at Zarpara village Prasla Vadi Vistar. She is Arts graduate and very much interested in developing various types of fodder. Having 5 cows and 2 buffalos, use of biogas since 4 years soil become fertile. She is developing Super Napier Bajra - NB21 and using chalf cutter for cutting it. She always use to make silage and cattle food with high protein. With all experiments milk quality and also quantity increased by half ltr to one ltr per day per cow



Heerbai sodham residing at Nana kapaya who is progressive lady farmer. She lost her husband in 2015 in road accident. Responsibility of 4 children made her determined to earn for family. Her mother in law encouraged her for continue agriculture work. Her daughter is studying BSc nursing at Ahmedabad.

Since 3 years she is doing cow based natural farming. After knowing about homebiogas she approached Adani foundation and today on world environment day with her contribution installation carried out at her farm.

We salute her strong approach for natural farming and courage to take care of whole family with confidence







Gitaben is lady farmer doing natural farming at Bhorara Village. She is taking care of her dragon fruit farm having more than 3000 plants with zero chemicals. She is widow and having 3 children . Her daughter is civil engineer and helping her in cultivation. When we meet her in month of March and offered our support – she told she just required guidance for jeevamrut and Gau Krupa Amrutam. She took part in "Kamlam" Exhibition at Ahmedabad. Adani Foundation salutes her confidence and self respect.

When a sweet little angel came into this world she was not at all aware about condition of her parents !! Divyanen soni residing at Gandhidham was

nine month pregnant, delivery date was having only 7 days time period. In this happiness time - suddenly symptoms of corona appeared and corona test came out positive.

Her husband Nikunj soni inquired to many private hospital but nobody was ready to take responsibility of delivery of corona patient.

Finally the couple came to Adani GKGH hospital. Including corona treatment safe Delivery happened of patient - saved two lives !!

When divya ben left for home with a cute baby girl she said " Thanks word is very small for this nobel help - I got great gift of the God "











Ranjana ba is 28 years old lady lives in bhorara. She has 4 children. Her husband Raghuvirsinh lost his life before 3 months due to corona.

For Ranjan ba it was a very crucial time - socially and financially..

Jagrutiben meet her n fill forms of bal sanrakshan for 4 children. She will start getting 2000 per child -Rs 8000 per month from GOG. This support will be blessings for her.



Diwali Ben Parmar age 62 Years living at Mundra. Her name is totally opposite to her personality - she is 100 percent blind. With help of karsanbhai she started getting Niradhar vriddh pension Rs 750 per month as well as she received bus pass today. We can see her blessings by her innocent smile..

"if you are planning for one year grow crops, if you are planning for 10 years grow the fruit saplings, but if your planning is for 100 years grow education" – this is a well-known proverb. It is not that person does not know about education but when a person has to make choice of education v/s hunger the later one wins the battle. Dearth for education burns to extinguish fire of hunger.

The war of Education v/s hunger was the same in the house of Haribhai Khetshi Sheda a resident of Zarpara Village of Mundra. The couple Haribhai Sheda has 7 daughters and 5 sons was earning livelihood through grazing animals, working in others farm, and trying to grow something in his own farm with great difficulty. In the grave financial conditions there was no scope that children could be educated as all were occupied as child labourers and all gave priority to work as compared to education. But, story was different with the fourth child Nagajan Sheda. For him detection of polio followed by permanent defect in leg due to doctors fault turned as a blessing in disguise as he completed education till class 9 and dropped out after failing in class 10.

In 1991, when Adani Company started Mr Nagajan got labour work from a contractor. His first marriage had failed but was comfortable with the second wife. His first daughter from first marriage was Jyoti. He tried to give her best of childhood. He took an oath to educate the daughter by any means and make her doctor. It was his burning desire to see the upcoming generation of Charan samaj educated. He determined to do anything to have the tag of Dr. for his daughter.

Mr Nagajan started a tea stall for the people coming to work at Adani Port. But too bad of his fate nobody turned up for 08 days as he was using cow and buffalos milk and not of the packet. He didn't have enough fund to invest for the same. Meanwhile one contractor came with 50 labourers to do some civil work and they all started coming to his tea stall. Gradually, he borrowed 5000 rupees to bring things for the shop and also took the franchisee for Amul. He admitted Jyoti in the govt school of Dhrub. The family of Nagajanbhai also got two more sons and a daughter.

In order to fulfill his desire Nagajanbhai started searching for a good school in nearby area and narrowed down to Adani Public School, CBSE school. The family members opposed for the same as it would increase the expense for all. He was firm and said " I will eat chapatti and salt but will educate my daughter".



Jyoti was admitted in the school in Jr.Kg. The teachers of the school could understand the passion of the parent and her journey in APS started which was followed by her 03 siblings joining her in the same school.

Inspite of distance, different timings of all

the section Mr Nagajan use to meticulously do pickup and drop for all the children. His wife supported him by doing all the household chores on her own, managing livestock and farm to earn some amount.

Time flied and Ms Jyoti secured 92% in Class 12 Science. The first target of Mr Nagajan was achieved. He received great appreciation and could set an example for his community. At present his two sons Rudra and Shivam are in 11th and 7th respectively and daughter Sonal is in class 9. It is not been an easy task to regularly pay fees of 04 kids. Yet he managed to do so. At times he has become fee defaulter which created various issues like result on hold etc. At one point of time he sold his plot and paid fees. His all the four children are good at studies and other co-curricular activities. Jyoti has got first position in district level throw ball, has got the best school award in swachagraha, gave a speech on kargil day and many others.

Jyoti is firm to fullfil the dream of her parents. She is able to drive vehicles like bolero, bike and grows different plants.

In the community of Nagajan Bhai early marriages are still prevalent. But, he has not done so for any of his kids. Nagajan bhai has proved to be a living example that if one decides he could achieve anything be it education of kids or their bright future.

Our country needs many such Nagajan bhai to have many Jyoti's!!!!



Inauguration of **Community Resource Centre on 3**rd **April** to bridge the gap between Government and community to facilitate government schemes with Launching of "Super 51" Book Let by auspicious presence of Respected DM kutchh Ms.Pravina D K -IAS, District Development Officer Mr Bhavya Verma - IAS, Director, DRDA Mr Joshi , Director- Social welfare office Mr Arvind Rohadiya, Mr Chaudhary Sub Divisional Magistrate.

All dignitaries has visited Sanitary pad making unit and discussed with Saheli group women regarding orders and capacity. Pravina D K mam meet all women groups and asked NRLM department to prepare empowerment plan for the SHG's.



Super specialist health camps

With Joint Collaboration of Adani Foundation, Adani Hospital Mundra & Sterling Ramakrishna Hospital Gandhidham at Adani Hospital Mundra on 26th August. With availability of **Dr. Ankur Gupta** (Neuro & spine surgeon**), Dr. Tausif Sauravardi** (Pulmonologist), **Dr. Gautam Pipara** (Urologist), **Dr. Kunal Thakkar** (Endocrinologist) form Sterling Ramakrishna Hospital Gandhidham render their services accordingly.

With Joint Collaboration of Adani Foundation, Adani Hospital Mundra & Sterling Ramakrishna Hospital Gandhidham at Rotary hall on 28th September. **Dr. Ankur Gupta** (Neuro & spine surgeon), **Dr. Tausif Sauravardi** (Pulmonologist), **Dr. Gautam Pipara** (Urologist), **Dr. Kunal Thakkar** (Endocrinologist) Dr. Sachin Patel (MD), Dr. Rajesh Shukla (Surgeon) and Dr. Treyank Shukla (Pediatrician) had provided their services

Total 961 Patients had benefitted.



Doctor's Day Celebration

Kutch Kalpataru farmer producer organization is working for promoting dates of Kutch. On the occasion of Doctor day on 1ST July, KKPC Farmers honored Doctor, Nurses and House keeping staff of GKGH,Bhuj & AHMPUL,Mundra with great respect to paid theirs sincere contribution during Covid -19 Pandemic. On this day all Directors of KKPC were remain present and facilitate all medical staff with dates packet. More than 800 Staff members have been facilitated with the same.

This shows great feelings of farmers towards remarkable work of Adani healthcare in pandemic condition at Mundra and Bhuj Hospital.



We celebrated 25th Silver Jubilee of Adani Foundation at Adani House Mundra. On this Auspious day We facilitated 11 women of Mundra Villages who have done Remarkable work in their filed in the Presence of EDM Shree Rakshit sir and HOD of APSEZ. acquainted about Adani Foundation Journey.

As well as Appointment letter Felicitated to Mamd Shakil Manjaliya, a First Fisher Youth who have peruse Mechanical Diploma



On the occasion of **Respected Dr. Pritiben Birthday** at 29th August, 21 Ration kit were distributed by APSEZ & AWL Employee To needy widow and senior citizen Women who are alone & passing measurable life

As well as ensure to continue ration kit support for life long to them.



World Environment Day Celebration

Miyawaki forest development inauguration was held in coordination with Gram Panchayat, Forest Department and Mnrega. Additional collector, Sub division Magistrate, Range forest officer, TDO, Head environment, Panchayat members and Talati remained present. Press media was also live in this virtual event. Executive Director Mr. V. S. Gadhvi had given motivational speech on the occasion.

MOU signing ceremony for promotion of Natural farming with KSKV kutchh University. Dr.Jayrajsinh Jadeja vice chancellor and Dr.Mrugesh trivdi HOD of earth and environmental science were present and discussed about the road map for involving more than 2000 farmers for natural farming



International Coastal Clean up Day

Adani foundation MUNDRA has celebrated International Coastal Clean up Day with Coast Guard" with theme swachhagraha.. School students, Coast Guard staff and Adani foundation staff had cleaned Mandvi beach and give a message of swachhagraha.. In this event more than 150 students and 120 staff members of coast guard and Adani Foundation had taken part



 ESG team of Adani Group had visited AF Mundra - sustainable Project & business

Visits

- Adani Foundation COO, Respected Chandrasekhar Gowda sir-COO Adani Foundation had visit of all AF Project Mundra.
- Adani Digital Lab & AF Communication Team, had visit all AF Project Mundra.
- MOEF team had visit about APSEZ & AF Sustainability Projects.

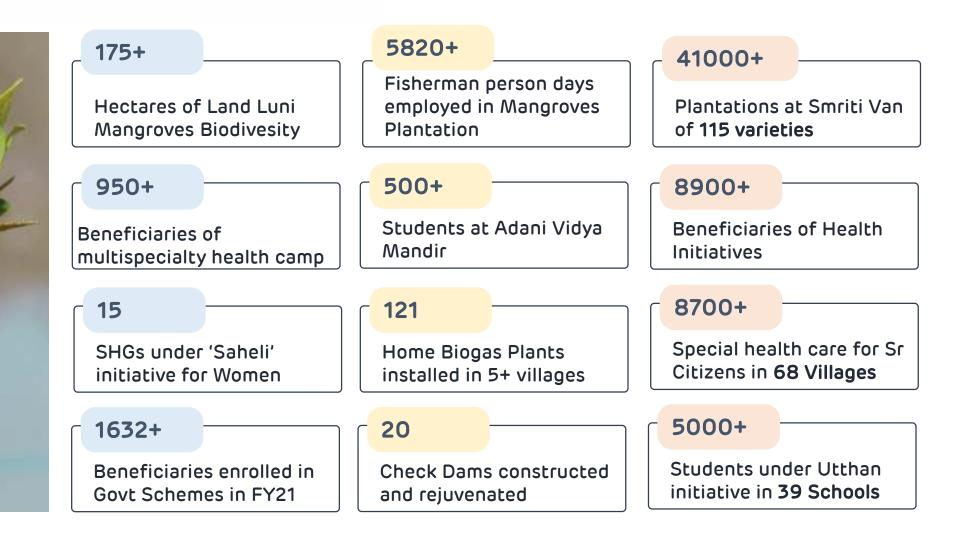
- EDI -Entrepreneurship Development Institute Team had visit to frame out sustainable SHG development Project
- Gujrat Ecology Commission has visited grassland development project
- 100 VVIP Investor had Visit APSEZ ,Mundra as well as Briefed about CSR activities and Gifted with NAMDA Frame which is unique combination to Revival of NAMDA craft and Mangrove Bio diversity- Fauna.



Mapping AF Projects with Sustainable Development Goals...

Sr No	UN-Sustainable Development Goals	Illustrative Mapping of Mundra Projects
1	No Poverty	Support to Farmers, Fishermen and Locals, Adani Skill Development Centre (ASDC)
2	Zero Hunger	Natural Farming, Drip Irrigation Project, Dragon Fruit Farming, Date Tissue Culture
3	Good Health & Well-being	Gujarat Adani Institute of Medical Sciences (GAIMS), Health Clinics, Mobile Health Vans
4	Quality Education	Adani Vidya Mandir, GAIMS & ASDC
5	Gender Equality	Co-education in Adani Vidya Mandir & ASDC, Saheli Samitis, Support to Women Farmers
6	Clean Water & Sanitization	Water Conservation Projects, Potable Water to Fishermen
7	Affordable & Clean Energy	Usage of Solar Energy, Promotion of Bio-Gas Plants
8	Decent Work & Economic Growth	ASDC, Self Help Groups (SHG), Local Arts Revival
9	Industry, innovation & infrastructure	Tissue Culture, Seaweed Culture, Local Arts Revival
10	Reduced Inequalities	SHGs, Local CSR Leadership
11	Sustainable Cities & Communities	Community Infrastructure, Smriti Van
12	Responsible Consumption & Production	Usage of Solar Energy, Natural Farming
13	Climate Action	Mangroves Conservation, Biodiversity, Water Conservation, Seaweed Culture
14	Life below Water	Mangroves Conservation, Seaweed Culture
15	Life on Land	Mangroves Conservation, Smriti Van, Animal Husbandry
16	Peace, Justice & Strong Institutions	Local CSR Leadership, Self-sustained Open Structures
17	Partnerships for Goals	Revival of Local Arts, Smriti Van, Project Swavalamban, Seaweed Culture

Stories of change impact in numbers...



adani

Summary - Budget Utilization of six month F.Y. 2021-2022

Sr No	Particulars	Approved Budget	Budget Utilization	% of utilization
Α.	General Management and Administration	76.12	23.67	31.10%
В.	Education	172.05	18.07	10.50%
		172.05	18.07	10.20%
B1	Utthan-Education -Mundra & Anjar	149.51	16.91	11.31%
B2	Utthan : Fisherfolk	22.54	1.16	5.14%
C.	Community Health	330.38	107.47	32.53%
D.	Sustainable Livelihood Development	426.28	171.64	40.26%
E.	Community Infrastructure Development	141.35	11.18	7.91%
F.	EDM Recommended Projects	100.00	2.65	2.65%
G.	COVID 19 Support	25.00	12.16	48.63%
	Total AF CSR Budget :	1,271.18	346.84	27.28%
[1]	Adani Vidya Mandir-Bhadreshwar	189.84	40.41	21.28%
[11]	Project Udaan-Mundra	167.42	17.99	10.75%
	GRAND TOTAL Budget F.Y. 2021-22 :	1,628.45	405.24	24.89%

Media coverage







સેન્ટરના કરાયેલા પ્રારભ

AND A BINDER AND AND A SHEREALS

subject and works wanging and in the

souther that we are the space manufactor

ALL WALL BORNESS STREET SHEET SHEET

tax ofter EL are an - otpol app-

NUMBER

SAMPLY MARKING. 1.

The Manual Reast Visited and William on "Mines and all manager

અંત્રના માટે

and maker spirit since they

Date: 1919 Party Among and Otto As did.

REAL ADVISOR AND ADDR.

ben diget gains

weeth link and A pur Avera

6353

TANK WARD IN

star Ang Par Start in re-

scatting galanter sect.

HARD THE ROOM ALL

ad and in our

strange and and

With Bards int might

while Dalks adapted allighter mi and

and weath seams, man

ilianti debii mi.

Anythin, and in case of description in the second

hit washington bank on her

WHICH BURGE BARRIES

on all world light

some logs man

and an one wind the



gia los des

10.00 Advine 100







Page 1	28 of	345
--------	-------	-----

Adani Foundation Kutch

Thank You

Page 129 of 345

Annexure – 2

डॉ. एम. सुरेश कुमार /Dr. M. Suresh Kumar मुख्य वेज्ञानिक तथा ४मुख/EbjefSclentist & Head प्रोकेसर एसीएसआईआर/Professor AcSIR पर्यावरण'न्य प्रभाव एव संचारणीय प्रमाग Environmental Impect & Suetainsbillity Division

Ph/Off : (91) (712) 2247844 EPABX : (91) (712) 2244885-90(Ext.354) Fax : (91) (712) 2249595 E.Mail : ms_k_mar@meeri.res. 1 aisd@nocri.res.in



सीएसआईआर— राष्ट्रीय पर्यावरण अमियांत्रिकी अनुसंधान संस्थान नेहल गर्ग नागपुर 440 020 (भारत) CSIR-National Environmental Engineering Research Institute Nahru Marg Nagpur 440 020 INDIA

No.ECCA-AP&SUZ/CSIR-NEERI/05

To.

Head-Environment,

M/s. Adani Ports and Special Economic Zone Limited. Adani House, P.O. Box No.1, Mundra, Kutch - 370421.

Sub: Status of SEZ Environment Clearance Compliances Ref:

- SEZ Environment Clearance bearing MoEF letter No. 10-138/2008-I A.III, dated 15th July, 2014 (Specific Condition No. vii)
- SO No. 4800061050, dated: 22.10.2020
- Site Visit dated 06,10,2021

With reference to the above stated subject and references, work has been awarded to us for studies through Environment Clearance compliance audit at Multi Product SEZ of M/s. Adam Ports & SEZ Limited, Mundra with reference to BC Specific Condition No. (vii).

Accordingly, the site visit was conducted on 06th October, 2021 and the compliance report (October 2020 - March, 2021) was reviewed by us. It was further assessed from the monitoring reports submitted to us and site visit carried out, as part of the compliance report that all the environmental norms meet the applicable standards.

It has been concluded all the conditions stipulated in Environment Clearances are being complied and there is no violation of any condition. The existing practices shall be continued in future as well to ensure meeting with the applicable norms.

With Regards,

ALAU

(M. Suresh Kumar)

Date: 10/10/2021

Annexure – 3



Details of Greenbelt Development at APSEZ, Mundra

	Total Green Zone Detail Till Up to Sep – 2021								
LOCATION	Area (In Ha.)	Trees (Nos.)	Palm (Nos.)	Shrubs (SQM)	Lawn (SQM)				
SV COLONY	71.66	34920	7962	69696.00	100646.00				
PORT & NON SEZ	81.61	149359	19220	75061.78	62966.38				
SEZ	116.60	227120	20489	220583.60	28 162.03				
MITAP	2.52	8 16 8	33	3340.00	4036.00				
WEST PORT	109.37	256552	70831	24612.00	22854.15				
AGRI PARK	8.94	17244	1332	5400.00	2121.44				
SOUTH PORT	14.45	27530	3470	3882.00	3327.26				
Samudra Township	57.27	63722	11834	23908.89	47520.07				
Productive Farming (Vadala Farm)	23.79	27976							
TOTAL (APSEZL)	486.19	8,12,591	1,35,171	426484.27	271633.33				



Details of Mangrove Afforestation done by APSEZ

SI. no.	Location	District	Area (Ha)	Duration	Species	Implementation agency
1	Mundra Port	Kutch	24	-	Avicennia marina	Dr. Maity, Mangrove consultant of India
2	Mundra Port	Kutch	25	-	Avicennia marina	Dr. Maity, Mangrove consultant of India
3	Luni/Hamirmora (Mundra,)	Kutch	160.8	2007 - 2015	Avicennia marina, Rhizophora mucronata, Ceriops tagal	GUIDE, Bhuj
4	Kukadsar (Mundra)	Kutch	66.5	20 12 - 20 14	Avicennia marina	GUIDE, Bhuj
5	Forest Area (Mundra)	Kutch	298	20 11 - 20 13	Avicennia marina	Forest Dept, Bhuj
6	Jangi Village (Bhachau)	Kutch	50	20 12 - 20 14	Avicennia marina	GUIDE, Bhuj
7	Jakhau Village (Abdasa)	Kutch	310.6	2007-08 & 2011-13	Avicennia marina, Rhizophora mucronata, Ceriops tagal	GUIDE, Bhuj
8	Sat Saida Bet	Kutch	255	20 14 - 15 & 20 16 - 17	Avicennia marina & Bio diversity	GUIDE, Bhuj
9	Dandi Village	Navsari	800	2006 - 2011	Avicennia marina, Rhizophora mucronata, Ceriops tagal	GEC, Gandhinagar
10	Talaja Village	Bhavnagar	50	20 11-12	Avicennia marina	Forest Dept, Talaja
11	Narmada Village	Bhavnagar	250	20 14 - 20 15	Avicennia marina	GEC, Gandhinagar
12	Malpur Village	Bharuch	200	20 12-14	Avicennia marina	SAVE, Ahmedabad
13	Kantiyajal Village	Bharuch	50	20 14 - 15	Avicennia marina	SAVE, Ahmedabad
14	Devla Village	Bharuch	150	210-16	Avicennia marina	SAVE, Ahmedabad
15	Village Tala Talav (Khambhat)	Anand	10 0	20 15 - 20 16	Avicennia marina	SAVE, Ahmedabad
16	Village Tala Talav (Khambhat)	Anand	38	20 15 - 20 16	Avicennia marina	GEC, Gandhinagar
17	Aliya Bet, Village Katpor (Hansot)	Bharuch	62	20 17-18	Avicennia marina & Rhizophora spp.	GEC, Gandhinagar
	Total		2889.9			

Annexure – 4



Compliance Report of EMP & Mitigation Measures

Sr. No.	Suggested Measures	Compliance Status							
-	nstruction Phase:								
Α	Air Environment								
1	Water sprinkling in vulnerable areas	Water sprinkling on road and other construction area as well as on construction materials is being carried out on regular bases.							
2	Enforce proper maintenance of vehicles and construction equipment. Allowing only PUC approved vehicles in the site.	Please refer Condition No. ix of Part-B (General Conditions Construction phase) of EC and CRZ Clearance.							
3	Enforce usage of covered trucks for transport of construction material.	Covered trucks are being used for handling of construction materials.							
В	Noise Environment								
4	Enforce proper maintenance of vehicles and construction equipment. Enforce use of earmuffs / earplugs to workers in high noise level areas.	The vehicles of on-going construction work enter inside the premises after the fitness check. Ear protection device is provided to workers in high noise areas.							
С	Water Environment	· · · · · · · · · · · · · · · · · · ·							
5	Provide temporary drinking water supply and proper sanitation facilities within the site	Provision of drinking water and sanitation facility is being provided.							
D	Land / Soil Environment								
6	Proper disposal of construction debris at regular intervals	Construction debris is being kept at identified temporary storage area and is being utilized for area development.							
E	Thermal Environment								
7	Enforce (i) use of Portland Pozzalano Cement / (ii) use of Portland Slag Cement / (iii) use fly ash as admixture in construction	Fly ash mixed paver blocks are being used are used for development of back up area, footpath, colonies area, parking area, approach road etc. Please refer Condition No. xi of Part-B							
		(General Conditions: Construction phase) of EC and CRZ Clearance.							
F	Energy								
8	Wherever possible, piping shall be along the natural topography to permit gravity flow. Else, energy efficient pumps shall be used. Pipe material shall be such as to minimize friction losses.	Energy efficient pumps and HDPE Pipelines are used for supply of utilities. Refer point no. xii of EC & CRZ Clearance in Part – B (Operation Phase) for energy efficient electrical fittings. Few of the buildings in MSTPL are							
9	Wherever possible, natural light shall	designed as green building.							



Sr.	Suggested Measures	Compliance Status
No.		
	be used. Energy efficient electrical fittings and fixtures shall be used.	
> On	eration Phase:	
A	Land / Soil Environment	
1	Good quality non-corrosive type pipeline should be used. Regular checking of the pipelines for early detection of any possible leakage and damage. Regular ground water monitoring should be done within the SEZ.	 HDPE pipelines are used for supply of utility. Regular visual surveillance along the utility lines corridor is being done to check leakage or damage. Third party analysis of the ground water is being carried out at every three month by NABL and MoEF&CC accredited agency namely M/s. Pollucon Laboratories Pvt. Ltd.
		Please refer Condition No. v of Part-B (General Conditions: Construction phase) of EC and CRZ Clearance.
2	The waste should be transported in covered trucks. Vermi-composting is highly recommended for treatment and disposal of biodegradable and kitchen wastes. Other domestic solid waste (garbage) shall be disposed through MSW facility or as per prevailing norms.	Please refer Condition No. iv of Part-B (General Conditions: Construction phase) of EC and CRZ Clearance.
3	The waste should be transported in covered trucks. Transporter should be informed of remedial measures required to be taken in case of spillage of waste	Waste handling vehicles are being handled through covered trucks only. Details were submitted along with compliance report submission i.e. Apr'17 to Sep'17.
В	Socio-Economic Environment	
4	It will encourage development of surrounding areas & further generate employment. People from various cultures shall mingle encouraging a more tolerant society.	Please refer Condition No. vii of Annexure – C (Compliance Status of MoEF & CC Order dated 18.09.2015).

Annexure – 5



Cleaner Production / Waste Minimization Facilitator

Recognised by MoEF. New Delhi Under Sec. 12 of Environmental (Protection) Act-1986

"HALF YEARLYENVIRONMENTAL MONITORING REPORT"

FOR



ADANI PORTS AND SPECIAL ECONOMIC ZONE LIMITED TAL: MUNDRA, KUTCH, MUNDRA – 370 421

MONITORING PERIOD: APRIL 2021 TO SEPTEMBER 2021

PREPARED BY:

POLLUCON LABORATORIES PVT.LTD.

PLOT NO.5/6 "POLLUCON HOUSE", OPP. BALAJI INDUSTRIAL SOCIETY, OLD SHANTINATH SILK MILL LANE, NEAR GAYTRI FARSAN MART, NAVJIVAN CIRCLE, UDHANA MAGDALLA ROAD, SURAT-395007. PHONE/FAX – (+91 261) 2455 751, 2601 106, 2601 224. E-mail: pollucon@gmail.com Web: www.polluconlab.com

TC - 5945

ISO 9001:2015

ISO 14001:2015

ISO45001:2018

LABORATORIES PVT. LTD.

Recognised by MoEF New Delhi Under Sec. 12 of Environmental (Protection) Act-1986

RESULT OF AMBIENT AIR QUALITY MONITORING

	WTP- NEAR CETP									
Sr. No.	Date of Sampling	Particulate Matter (PM ₁₀) µg/m3	Particulate Matter (PM _{2.5}) μg/m3	Sulphur Dioxide (SO2) µg/m3	Oxides of Nitrogen (NO ₂) µg/m3					
1	03/04/2021	78.65	40.25	15.25	25.66					
2	07/04/2021	69.38	34.34	20.65	37.56					
3	10/04/2021	79.56	39.54	18.31	40.23					
4	14/04/2021	82.51	45.66	16.31	27.55					
5	17/04/2021	70.27	42.33	14.20	34.23					
6	21/04/2021	83.47	49.49	23.41	41.24					
7	22/04/2021	64.25	26.43	19.28	36.24					
8	26/04/2021	71.56	38.50	17.28	33.46					
9	29/04/2021	84.54	35.59	13.31	30.26					
10	03/05/2021	65.33	28.58	13.30	31.54					
11	07/05/2021	82.42	42.62	19.55	36.52					
12	10/05/2021	75.42	33.51	22.34	39.53					
13	13/05/2021	80.36	44.54	17.52	33.65					
14	19/05/2021	74.55	40.21	15.32	27.57					
15	21/05/2021	66.26	31.68	20.44	35.66					
16	24/05/2021	72.63	39.25	14.60	30.21					
17	27/05/2021	84.66	48.24	21.53	38.27					
18	31/05/2021	90.22	43.29	24.57	34.23					
19	03/06/2021	82.62	48.37	24.69	38.43					
20	07/06/2021	75.68	36.46	18.65	34.50					
21	10/06/2021	69.58	32.68	15.31	28.32					
22	14/06/2021	79.62	42.67	19.54	31.57					
23	17/06/2021	88.61	34.55	21.57	36.45					
24	21/06/2021	72.47	40.21	17.60	32.41					
25	28/06/2021	92.36	50.37	20.23	29.51					
26	02/07/2021	84.61	43.58	15.30	27.63					
27	05/07/2021	71.63	35.63	20.25	37.55					
28	08/07/2021	78.37	45.33	18.67	33.56					
29	12/07/2021	86.32	48.62	16.27	36.53					
30	15/07/2021	63.62	36.59	11.23	29.33					

H. T. Shah

Lab Manager



hours

Continue ...

Dr. ArunBajpai

Lab Manager (Q)

ABORATORIES PVT. LTD

Recognised by MoEF. New Delhi Under Sec. 12 of Environmental (Protection) Act-1986

	WTP- NEAR CETP									
Sr.No.	Date of Sampling	Particulate Matter (PM10) µg/m3	Particulate Matter (PM2.5) μg/m3	Sulphur Dioxide (SO2) µg/m3	Oxides of Nitrogen (NO2) µg/m3					
31	19/07/2021	80.35	44.37	13.47	24.36					
32	22/07/2021	74.35	41.54	17.55	31.52					
33	26/07/2021	87.62	49.37	19.59	34.56					
34	29/07/2021	68.52	32.43	21.65	30.55					
35	02/08/2021	77.52	40.25	14.54	36.35					
36	05/08/2021	65.35	34.22	17.60	30.23					
37	09/08/2021	89.36	48.87	21.36	29.42					
38	12/08/2021	71.24	30.80	12.59	33.48					
39	16/08/2021	66.84	27.67	16.55	39.55					
40	19/08/2021	70.34	43.56	19.35	35.31					
41	23/08/2021	61.52	46.35	15.60	28.51					
42	26/08/2021	69.36	38.42	20.50	31.25					
43	30/08/2021	74.52	42.58	23.41	42.44					
44	02/09/2021	75.68	42.67	16.31	34.56					
45	06/09/2021	68.66	38.46	14.34	31.24					
46	09/09/2021	60.34	25.64	22.36	41.23					
47	13/09/2021	82.63	47.58	19.39	37.57					
48	16/09/2021	61.21	31.55	15.68	25.61					
49	20/09/2021	73.51	39.46	17.57	32.44					
50	23/09/2021	85.38	45.37	12.69	29.33					
51	27/09/2021	71.58	29.55	21.27	36.52					
	LIMIT [#]	100	60	80	80					
TEST METHOD		IS:5182(Part 23):Gravimetric CPCB - Method (Vol.I,May-2011)	Gravimetric- CPCB - Method (Vol.I,May- 2011)	IS:5182(Part II):Improved West and Gaeke	IS:5182(Part VI):Modified Jacob &Hochheiser (NaOH-NaAsO2)					

#: Industrial, Residential, Rural and other Area Notification Dated 16th Nov.2009 as per national Ambient Air Quality Standards, CPCB New Delhi.

H. T. Shah

Lab Manager



former

Dr. ArunBajpai

Lab Manager (Q)

LABORATORIES PVT. LTD.

Recognised by MoEF New Delhi Under Sec. 12 of Environmental (Protection) Act-1986

RESULT OF AMBIENT AIR QUALITY MONITORING

	AIR STRIP											
Sr. No	Date of Sampling	Particulate Matter (PM10) µg/m ³	Particulate Matter (PM 2.5) µg/m ³	Sulphur Dioxide (SO2) µg/m ³	Oxides of Nitrogen (NO2) µg/m ³	Carbon Monoxide as CO mg/m ³	Hydrocarbo n as CH ₄ mg/m ³	Benzene as C ₆ H ₆ µg/m ³				
1	03/04/2021	55.48	25.38	11.26	33.47	0.34	ND*	ND*				
2	07/04/2021	62.45	31.52	6.39	22.37	0.39	ND*	ND*				
3	10/04/2021	72.42	35.58	8.43	20.61	0.23	ND*	ND*				
4	14/04/2021	56.34	18.23	14.51	17.53	0.29	ND*	ND*				
5	17/04/2021	60.22	32.44	10.26	28.51	0.16	ND*	ND*				
6	21/04/2021	57.56	25.46	13.55	24.31	0.24	ND*	ND*				
7	22/04/2021	69.31	37.54	16.60	30.44	0.33	ND*	ND*				
8	26/04/2021	54.38	23.41	12.38	23.68	0.14	ND*	ND*				
9	29/04/2021	45.47	20.53	9.42	18.25	0.17	ND*	ND*				
10	03/05/2021	67.62	34.51	6.58	15.35	0.46	ND*	ND*				
11	07/05/2021	54.28	24.54	8.38	18.66	0.23	ND*	ND*				
12	10/05/2021	62.44	30.48	12.67	25.63	0.34	ND*	ND*				
13	13/05/2021	58.73	26.34	10.46	29.31	0.40	ND*	ND*				
14	19/05/2021	65.61	28.60	7.49	16.28	0.48	ND*	ND*				
15	21/05/2021	47.53	23.45	15.66	22.68	0.42	ND*	ND*				
16	24/05/2021	55.44	32.44	11.24	16.64	0.21	ND*	ND*				
17	27/05/2021	60.23	35.62	9.54	19.51	0.37	ND*	ND*				
18	31/05/2021	57.64	27.68	13.65	25.45	0.30	ND*	ND*				
19	03/06/2021	55.36	30.44	15.69	24.52	0.23	ND*	ND*				
20	07/06/2021	49.63	20.61	11.61	14.51	0.32	ND*	ND*				
21	10/06/2021	64.61	28.43	13.46	20.32	0.29	ND*	ND*				
22	14/06/2021	56.35	25.46	7.59	26.31	0.34	ND*	ND*				
23	17/06/2021	51.57	38.51	12.36	18.66	0.24	ND*	ND*				
24	21/06/2021	68.61	27.51	9.64	21.54	0.18	ND*	ND*				
25	28/06/2021	59.62	34.58	14.33	27.56	0.27	ND*	ND*				
26	02/07/2021	59.33	25.42	12.64	19.58	0.46	ND*	ND*				
27	05/07/2021	65.36	38.26	14.54	25.37	0.25	ND*	ND*				
28	08/07/2021	36.42	20.57	10.68	21.34	0.40	ND*	ND*				
29	12/07/2021	42.62	34.33	13.60	17.53	0.24	ND*	ND*				
30	15/07/2021	83.52	23.87	15.30	23.65	0.44	ND*	ND*				

Continue ...

H. T. Shah

Lab Manager



hours

Dr. ArunBajpai

Lab Manager (Q)

ABORATORIES PVT. LTD

Recognised by MoEF New Delhi Under Sec. 12 of Environmental (Protection) Act-1986

	AIR STRIP										
Sr. No	Date of Sampling	Particulate Matter (PM10) μg/m ³	Particulate Matter (PM 2.5) µg/m ³	Sulphur Dioxide (SO2) µg/m ³	Oxides of Nitrogen (NO2) µg/m ³	Carbon Monoxide as CO mg/m ³	Hydrocarbo n as CH4 mg/m ³	Benzene as C₀H₀ µg/m³			
31	19/07/2021	69.36	26.34	6.32	14.31	0.32	ND*	ND*			
32	22/07/2021	50.76	21.28	8.83	20.55	0.21	ND*	ND*			
33	26/07/2021	73.65	44.36	16.55	29.52	0.48	ND*	ND*			
34	29/07/2021	63.42	29.85	9.66	24.65	0.52	ND*	ND*			
35	02/08/2021	62.41	28.56	13.51	21.54	0.29	ND*	ND*			
36	05/08/2021	59.52	25.63	15.40	24.35	0.53	ND*	ND*			
37	09/08/2021	71.94	32.32	12.89	26.55	0.37	ND*	ND*			
38	12/08/2021	57.62	38.46	16.67	30.59	0.54	ND*	ND*			
39	16/08/2021	67.62	26.41	11.47	25.31	0.30	ND*	ND*			
40	19/08/2021	73.86	21.49	17.66	31.51	0.52	ND*	ND*			
41	23/08/2021	58.82	27.55	7.68	22.46	0.16	ND*	ND*			
42	26/08/2021	60.36	34.53	10.47	18.56	0.24	ND*	ND*			
43	02/09/2021	61.31	31.52	8.87	28.34	0.18	ND*	ND*			
44	06/09/2021	50.34	20.40	6.47	25.39	0.24	ND*	ND*			
45	13/09/2021	64.28	25.34	11.64	23.44	0.39	ND*	ND*			
46	16/09/2021	52.62	22.62	13.57	20.60	0.21	ND*	ND*			
47	23/09/2021	63.44	32.40	15.27	20.37	0.38	ND*	ND*			
48	27/09/2021	54.36	24.58	12.36	24.64	0.30	ND*	ND*			
	LIMIT [#]	100	60	80	80	4	Not Specified	5			
						IS 5182 (Part XI):2006/CPCB Method					

*NotDetected

#: Industrial, Residential, Rural and other Area Notification Dated 16th Nov.2009 as per national Ambient Air Quality Standards, CPCB New Delhi.



H. T. Shah

Lab Manager



former

Dr. ArunBajpai Lab Manager (Q)

LABORATORIES PVT. LTD.

Recognised by MoEF. New Delhi Under Sec. 12 of Environmental (Protection) Act-1986

RESULTS OF AMBIENT AIR QUALITY MONITORING

	SAMUDRA TOWNSHIP STP									
Sr. No.	Date of Sampling	Particulate Matter (PM ₁₀) μg/m3	Particulate Matter (PM _{2.5}) µg/m3	Sulphur Dioxide (SO ₂) µg/m3	Oxides of Nitrogen (NO ₂) µg/m3					
1	03/04/2021	52.49	23.54	13.55	29.51					
2	07/04/2021	92.50	37.89	16.24	34.35					
3	10/04/2021	83.67	32.58	10.27	31.22					
4	14/04/2021	79.64	38.67	9.58	19.54					
5	17/04/2021	68.69	30.47	12.52	24.55					
6	21/04/2021	78.62	35.44	17.54	27.82					
7	22/04/2021	61.88	24.54	15.76	23.55					
8	26/04/2021	69.45	29.43	8.24	30.42					
9	29/04/2021	80.40	47.50	11.24	25.44					
10	03/05/2021	50.42	26.57	10.59	25.62					
11	07/05/2021	73.56	38.43	14.54	29.45					
12	10/05/2021	69.24	28.39	18.50	30.44					
13	13/05/2021	71.35	39.54	12.44	23.48					
14	19/05/2021	80.62	33.45	9.67	21.64					
15	21/05/2021	64.86	19.23	16.87	33.23					
16	24/05/2021	88.76	46.34	13.47	26.32					
17	27/05/2021	79.52	43.52	17.48	22.53					
18	31/05/2021	77.52	37.55	15.58	28.58					
19	03/06/2021	60.32	38.47	12.64	21.57					
20	07/06/2021	66.56	26.53	15.64	30.32					
21	10/06/2021	41.24	23.50	9.47	23.69					
22	14/06/2021	72.56	32.46	11.50	18.64					
23	17/06/2021	90.63	47.54	17.53	32.44					
24	21/06/2021	50.65	24.37	13.85	28.61					
25	28/06/2021	54.62	22.63	18.48	34.65					
26	02/07/2021	68.84	30.63	7.34	14.32					
27	05/07/2021	58.34	32.41	18.36	32.34					
28	08/07/2021	63.65	37.60	15.84	38.45					
29	12/07/2021	47.67	18.61	6.85	28.36					
30	15/07/2021	53.38	28.31	8.65	19.38					

Continue..

H. T. Shah

Lab Manager



horizon

Dr. ArunBajpai

Lab Manager (Q)

PLOT NO.5/6 "POLLUCON HOUSE", OPP. BALAJI INDUSTRIAL SOCIETY, OLD SHANTINATH SILK MILL LANE, NEAR GAYTRI FARSAN MART, NAVJIVAN CIRCLE, UDHANA MAO DI 1934 55007. PHONE: [0261] 2635750, 2635751 EMAIL: <u>pollucon@gmail.com</u>. WEBSITE: <u>www.pollucon.com</u>

LABORATORIES PVT. LTD.

Recognised by MoEF New Delhi Under Sec. 12 of Environmental (Protection) Act-1986

	SAMUDRA TOWNSHIP STP									
Sr. No.	Date of Sampling	Particulate Matter (PM ₁₀) µg/m3	Particulate Matter (PM _{2.5}) µg/m3	Sulphur Dioxide (SO₂) µg/m3	Oxides of Nitrogen (NO₂) µg/m3					
31	19/07/2021	64.26	31.25	11.43	16.56					
32	22/07/2021	57.62	25.37	13.59	29.34					
33	26/07/2021	62.41	33.45	10.30	23.46					
34	29/07/2021	59.31	26.36	16.48	20.64					
	LIMIT [#]	100	60	80	80					
	TEST METHOD	IS:5182(Part 23):Gravimetric CPCB - Method (Vol.I,May- 2011)	Gravimetric- CPCB - Method (Vol.I,May- 2011)	IS:5182(Part II):Improved West and Gaeke	IS:5182(Part VI):Modified Jacob &Hochheiser (NaOH- NaAsO2)					

#: Industrial, Residential, Rural and other Area Notification Dated 16th Nov.2009 as per national Ambient Air Quality Standards, CPCB New Delhi.



H. T. Shah

Lab Manager



former

Dr. ArunBajpai Lab Manager (Q)

LABORATORIES PVT. LTD.

Recognised by MoEF. New Delhi Under Sec. 12 of Environmental (Protection) Act-1986

RESULTS OF AMBIENT AIR QUALITY MONITORING

	SAMUDRA TOWNSHIP CUSTOMER CARE									
Sr.No.	Date of Sampling	Particulate Matter (PM ₁₀) µg/m3	Particulate Matter (PM _{2.5}) µg/m3	Sulphur Dioxide (SO2) µg/m3	Oxides of Nitrogen (NO ₂) μg/m3					
1	03/04/2021	90.45	29.48	7.65	18.41					
2	07/04/2021	84.65	22.41	10.10	25.32					
3	10/04/2021	98.82	25.32	13.50	28.43					
4	14/04/2021	71.69	37.55	11.58	22.60					
5	17/04/2021	65.45	23.54	8.44	21.28					
6	21/04/2021	72.89	27.57	19.52	32.53					
7	22/04/2021	58.93	18.55	9.36	19.22					
8	26/04/2021	44.26	24.28	14.22	26.51					
9	29/04/2021	68.55	28.24	6.32	16.22					
10	03/05/2021	51.28	20.32	17.51	29.39					
11	07/05/2021	60.27	27.53	12.20	23.54					
12	10/05/2021	49.28	24.53	16.62	33.41					
13	13/05/2021	66.31	33.52	7.66	18.52					
14	19/05/2021	54.51	25.24	11.52	24.26					
15	21/05/2021	48.64	28.36	13.53	17.53					
16	24/05/2021	52.36	19.63	8.59	21.29					
17	27/05/2021	68.64	39.25	15.34	15.62					
18	31/05/2021	76.25	30.65	10.19	22.35					
19	03/06/2021	65.66	33.56	10.54	15.65					
20	07/06/2021	44.32	23.54	13.53	25.38					
21	10/06/2021	52.34	20.38	7.18	18.32					
22	14/06/2021	61.53	35.68	9.32	23.54					
23	17/06/2021	55.68	43.62	15.31	27.55					
24	21/06/2021	45.37	21.54	11.34	24.33					
25	28/06/2021	48.34	38.42	16.46	22.68					
26	02/07/2021	78.56	35.68	9.70	23.48					
27	05/07/2021	52.41	25.32	16.32	28.48					
28	08/07/2021	68.21	32.64	12.36	25.68					
29	12/07/2021	76.28	45.33	10.28	22.34					
30	15/07/2021	58.33	31.52	6.36	16.31					

Continue...

H. T. Shah

Lab Manager



Dr. ArunBajpai

Lab Manager (Q)

ABORATORIES PVT. LTD.

Recognised by MoEF. New Delhi Under Sec. 12 of Environmental (Protection) Act-1986

	SAMUDRA TOWNSHIP CUSTOMER CARE									
Sr.No.	Date of Sampling	Particulate Matter (PM ₁₀) µg/m3	Particulate Matter (PM _{2.5}) µg/m3	Sulphur Dioxide (SO₂) μg/m3	Oxides of Nitrogen (NO ₂) µg/m3					
31	19/07/2021	73.82	36.26	8.62	19.34					
32	22/07/2021	69.37	39.34	11.31	24.54					
33	26/07/2021	56.22	41.29	7.60	20.34					
34	29/07/2021	79.31	38.34	18.55	15.33					
	LIMIT [#]	100	60	80	80					
TEST METHOD		IS:5182(Part 23):Gravimetric CPCB - Method (Vol.I,May- 2011)	Gravimetric- CPCB - Method (Vol.I,May- 2011)	IS:5182(Part II):Improved West and Gaeke	IS:5182(Part VI):Modified Jacob &Hochheiser (NaOH- NaAsO2)					

#: Industrial, Residential, Rural and other Area Notification Dated 16th Nov.2009 as per national Ambient Air Quality Standards, CPCB New Delhi.



H. T. Shah

Lab Manager



former

Dr. ArunBajpai Lab Manager (Q)

LABORATORIES PVT. LTD.

Recognised by MoEF. New Delhi Under Sec. 12 of Environmental (Protection) Act-1986

RESULT OF AMBIENT AIR QUALITY MONITORING

				ADANI HO	DUSE			
Sr. No	Date of Sampling	Particulate Matter (PM10) μg/m ³	Particulate Matter (PM 2.5) µg/m ³	Sulphur Dioxide (SO2) µg/m ³	Oxides of Nitrogen (NO2) μg/m ³	Carbon Monoxide as CO mg/m ³	Hydrocarbon as CH ₄ mg/m ³	Benzene as C ₆ H ₆ µg/m ³
1	02/04/2021	56.28	29.60	11.58	23.63	0.34	ND*	ND*
2	06/04/2021	67.57	26.59	19.30	32.54	0.29	ND*	ND*
3	09/04/2021	62.16	31.52	16.53	29.22	0.32	ND*	ND*
4	13/04/2021	70.27	34.58	9.53	22.66	0.24	ND*	ND*
5	16/04/2021	51.55	16.56	15.32	31.56	0.38	ND*	ND*
6	20/04/2021	60.45	35.58	10.36	26.59	0.41	ND*	ND*
7	22/04/2021	58.66	28.68	14.28	21.27	0.58	ND*	ND*
8	26/04/2021	50.42	22.53	12.42	28.45	0.40	ND*	ND*
9	29/04/2021	63.22	25.38	17.60	30.40	0.48	ND*	ND*
10	03/05/2021	52.52	22.67	15.59	27.62	0.23	ND*	ND*
11	07/05/2021	82.42	33.49	9.55	19.40	0.50	ND*	ND*
12	10/05/2021	72.55	30.52	7.84	16.32	0.79	ND*	ND*
13	13/05/2021	60.24	20.53	10.34	17.53	0.58	ND*	ND*
14	19/05/2021	56.36	23.54	19.54	24.35	0.56	ND*	ND*
15	21/05/2021	65.31	34.62	12.40	28.26	0.55	ND*	ND*
16	24/05/2021	59.64	29.43	8.32	20.21	0.37	ND*	ND*
17	27/05/2021	53.41	21.62	11.32	30.34	0.82	ND*	ND*
18	31/05/2021	61.27	26.26	6.22	15.40	0.68	ND*	ND*
19	03/06/2021	71.23	33.41	11.61	20.34	0.31	ND*	ND*
20	07/06/2021	65.37	23.41	13.42	34.27	0.39	ND*	ND*
21	10/06/2021	58.65	26.59	15.30	31.42	0.32	ND*	ND*
22	14/06/2021	70.26	31.65	6.56	23.41	0.23	ND*	ND*
23	17/06/2021	55.31	28.56	8.33	16.56	0.62	ND*	ND*
24	21/06/2021	64.56	35.37	14.40	32.58	0.33	ND*	ND*
25	24/06/2021	52.47	39.30	10.40	35.35	0.68	ND*	ND*
26	28/06/2021	60.42	27.09	7.60	19.38	0.50	ND*	ND*
27	02/07/2021	94.36	55.35	13.40	27.55	0.48	ND*	ND*
28	05/07/2021	82.62	49.67	7.52	17.53	0.56	ND*	ND*
29	08/07/2021	91.36	56.86	9.64	22.6	0.42	ND*	ND*
30	12/07/2021	88.67	44.57	14.35	28.44	0.16	ND*	ND*

Continue...

H. T. Shah

Lab Manager



horizon

Dr. ArunBajpai

Lab Manager (Q)

PLOT NO.5/6 "POLLUCON HOUSE", OPP. BALAJI INDUSTRIAL SOCIETY, OLD SHANTINATH SILK MILL LANE, NEAR GAYTRI FARSAN MART, NAVJIVAN CIRCLE, UDHANA A MAY OF 18440 F 18455007. PHONE: [0261] 2635750, 2635751 EMAIL: <u>pollucon@gmail.com</u>. WEBSITE: <u>www.pollucon.com</u>

LABORATORIES PVT. LTD.

Recognised by MoEF New Delhi Under Sec. 12 of Environmental (Protection) Act-1986

				ADANI HO	USE			
Sr. No	Date of Sampling	Particulate Matter (PM10) μg/m ³	Particulate Matter (PM 2.5) µg/m ³	Sulphur Dioxide (SO2) μg/m ³	Oxides of Nitrogen (NO2) μg/m ³	Carbon Monoxide as CO mg/m³	Hydrocarbon as CH ₄ mg/m ³	Benzene as C ₆ H ₆ µg/m ³
31	15/07/2021	92.36	53.35	12.35	24.68	0.39	ND*	ND*
32	19/07/2021	87.62	46.53	10.23	18.84	0.57	ND*	ND*
33	22/07/2021	93.62	41.52	8.56	21.32	0.46	ND*	ND*
34	26/07/2021	83.43	48.62	11.38	25.38	0.60	ND*	ND*
35	29/07/2021	71.28	35.66	6.39	31.81	0.55	ND*	ND*
36	02/08/2021	60.44	27.26	12.44	20.35	0.53	ND*	ND*
37	05/08/2021	65.16	24.54	15.68	31.31	0.27	ND*	ND*
38	09/08/2021	77.62	28.56	13.72	24.50	0.18	ND*	ND*
39	12/08/2021	69.54	21.41	17.55	29.35	0.50	ND*	ND*
40	16/08/2021	86.28	47.32	11.43	23.47	0.62	ND*	ND*
41	19/08/2021	70.61	29.48	9.45	21.29	0.25	ND*	ND*
42	23/08/2021	80.35	40.60	21.37	41.25	0.57	ND*	ND*
43	26/08/2021	87.62	57.32	16.48	30.40	0.29	ND*	ND*
44	30/08/2021	78.45	43.44	10.62	25.76	0.19	ND*	ND*
45	02/09/2021	67.52	28.43	6.56	18.85	0.49	ND*	ND*
46	06/09/2021	56.51	33.61	16.39	32.50	0.40	ND*	ND*
47	09/09/2021	76.38	38.46	9.35	25.35	0.26	ND*	ND*
48	13/09/2021	73.46	39.55	7.57	17.53	0.43	ND*	ND*
49	16/09/2021	52.63	21.24	12.42	26.43	0.22	ND*	ND*
50	20/09/2021	66.33	26.47	15.70	20.26	0.32	ND*	ND*
51	23/09/2021	71.66	29.31	14.26	33.66	0.21	ND*	ND*
52	27/09/2021	58.45	23.62	10.24	36.50	0.13	ND*	ND*
53	30/09/2021	65.31	31.57	8.97	15.66	0.53	ND*	ND*
	LIMIT [#]	100	60	80	80	4	Not Specified	5
	EST METHOD	IS:5182(Part 23):Gravimetric CPCB - Method (Vol.I,May- 2011)	Gravimetric- CPCB - Method (Vol.I,May- 2011)	IS:5182(Part II):Improved West and Gaeke	IS:5182(Part VI):Modified Jacob &Hochheiser (NaOH-NaAsO2)	NDIR Digital Gas Analyzer	SOP: HC: GC/GCMS/Gas analyzer	IS 5182 (Part XI):2006/CPCB Method

*NotDetected

#: Industrial, Residential, Rural and other Area Notification Dated 16th Nov.2009 as per national Ambient Air Quality Standards, CPCB New Delhi.

H. T. Shah

Lab Manager



hours

Dr. ArunBajpai

Lab Manager (Q)

ABORATORIES PVT. LTD

Recognised by MoEF. New Delhi Under Sec. 12 of Environmental (Protection) Act-1986

RESULTS OF NOISE LEVEL MONITORING Result of Noise level monitoring [Day Time]

C D	Name of Location			WTP- NE	AR CETP					
SR. NO.		Result [dB(A) Leq]								
	Sampling Date & Time	01/04/2021	05/05/2021	07/06/2021	07/07/2021	02/08/2021	03/09/2021			
1	6:00-7:00	60.1	56.2	65.4	66.4	61.3	68.4			
2	7:00-8:00	68.5	62.1	69.1	60.1	68.6	65.1			
3	8:00-9:00	66.1	65.1	68.4	68.5	67.8	63.7			
4	9:00-10:00	70.4	60.5	68.7	70.2	62.2	66.9			
5	10:00-11:00	63.7	66.3	64.1	61.6	68.9	62.7			
6	11:00-12:00	60.8	63.1	62.8	63.3	66.3	65.3			
7	12:00-13:00	60.1	64.5	61.7	67.5	68.7	63.3			
8	13:00-14:00	58.1	68.4	60.1	66.7	70.1	61.4			
9	14:00-15:00	61.2	61.8	62.7	60.2	69.5	66.6			
10	15:00-16:00	63.8	69.4	63.8	63.8	60.4	70.2			
11	16:00-17:00	65.1	65.2	65.1	68.6	68.4	63.2			
12	17:00-18:00	61.8	67.1	68.4	69.4	71.2	69.5			
13	18:00-19:00	62.8	70.6	62.5	70.1	65.5	66.2			
14	19:00-20:00	68.4	63.4	63.4	61.5	61.2	67.5			
15	20:00-21:00	64.3	68.5	68.4	64.8	64.2	61.2			
16	21:00-22:00	69.8	64.5	66.1	65.3	68.5	65.7			
	Day Time Limit*			75 dB(A) Leq					

Result of Noise level monitoring [Night Time]

	Name of Location		WTP- NEAR CETP							
		Result [dB(A) Leq]								
	Sampling Date & Time	01/04/2021	05/05/2021	07/06/2021	07/07/2021	02/08/2021	03/09/2021			
1	22:00-23:00	62.1	63.4	56.2	65.2	65.4	66.5			
2	23:00-00:00	63.4	60.1	60.5	60.2	60.3	63.3			
3	00:00-01:00	65.1	59.8	65.8	59.6	68.4	64.9			
4	01:00-02:00	62.8	62.4	63.1	56.4	62.1	66.1			
5	02:00-03:00	60.1	67.4	59.2	60.4	61.5	59.1			
6	03:00-04:00	53.4	60.8	56.1	63.6	58.8	62.9			
7	04:00-05:00	62.4	63.1	62.4	61.8	62.1	60.2			
8	05:00-06:00	64.1	61.5	60.8	68.4	65.5	68.1			
Night Time Limit*				70 dB(A) Lea					

H. T. Shah

Lab Manager



have

Dr. ArunBajpai

Lab Manager (Q)

PLOT NO.5/6 "POLLUCON HOUSE", OPP. BALAJI INDUSTRIAL SOCIETY, OLD SHANTINATH SILK MILL LANE, NEAR GAYTRI FARSAN MART, NAVJIVAN CIRCLE, UDHANA 柳愛愛人和命令D女打得我多5007. PHONE: [0261] 2635750, 2635751 EMAIL: <u>pollucon@gmail.com</u>. WEBSITE: <u>www.pollucon.com</u>

ABORATORIES PVT. LTD

Recognised by MoEF New Delhi Under Sec. 12 of Environmental (Protection) Act-1986

RESULTS OF NOISE LEVEL MONITORING Result of Noise level monitoring [Day Time]

CD	Name of Location			AIR S	TRIP						
SR. NO.			Result [dB(A) Leq]								
	Sampling Date & Time	19/04/2021	06/05/2021	25/06/2021	28/07/2021	19/08/2021	06/09/2021				
1	6:00-7:00	59.5	52.1	65.1	52.1	66.4	67.4				
2	7:00-8:00	63.3	58.2	60.3	56.8	59.6	66.1				
3	8:00-9:00	65.1	58.4	67.4	48.4	52.4	64.0				
4	9:00-10:00	60.1	61.4	66.1	66.3	58.9	62.4				
5	10:00-11:00	56.4	55.5	64.1	60.5	60.1	60.8				
6	11:00-12:00	63.2	65.4	62.7	58.4	64.4	60.1				
7	12:00-13:00	58.4	68.4	60.8	62.1	59.8	63.1				
8	13:00-14:00	54.1	63.4	60.1	60.3	63.5	67.6				
9	14:00-15:00	61.7	60.3	63.1	58.5	65.4	61.1				
10	15:00-16:00	59.4	56.4	65.7	60.8	69.6	66.5				
11	16:00-17:00	63.1	50.4	62.8	60.7	59.4	63.5				
12	17:00-18:00	62.1	56.1	60.4	65.1	60.2	69.8				
13	18:00-19:00	62.4	59.4	68.7	69.5	64.1	70.5				
14	19:00-20:00	61.5	55.8	65.5	62.4	62.3	65.6				
15	20:00-21:00	60.8	60.4	68.4	61.8	67.4	69.2				
16	21:00-22:00	63.4	53.8	62.3	66.6	62.8	66.4				
	Day Time Limit*			75 dB(A) Leq						

Result of Noise level monitoring [Night Time]

	Name of Location		AIR STRIP								
SR.				Result [d	B(A) Leq]						
NO.	Sampling Date & Time	19/04/2021	06/05/2021	25/06/2021	28/07/2021	19/08/2021	06/09/2021				
1	22:00-23:00	62.4	59.7	59.4	59.5	56.2	59.2				
2	23:00-00:00	59.5	52.1	52.1	52.1	59.8	56.2				
3	00:00-01:00	63.1	46.1	50.4	46.5	62.4	58.4				
4	01:00-02:00	62.8	49.8	59.8	45.2	63.1	54.8				
5	02:00-03:00	59.4	52.4	56.1	54.7	60.8	56.3				
6	03:00-04:00	58.4	55.1	62.4	59.3	62.1	60.3				
7	04:00-05:00	61.8	60.2	56.8	60.3	60.4	60.7				
8	05:00-06:00	58.7	56.4	60.8	55.8	58.4	58.3				
	Night Time Limit*			70 dB(A) Leq						

H. T. Shah

Lab Manager



have

Dr. ArunBajpai

Lab Manager (Q)

PLOT NO.5/6 "POLLUCON HOUSE", OPP. BALAJI INDUSTRIAL SOCIETY, OLD SHANTINATH SILK MILL LANE, NEAR GAYTRI FARSAN MART, NAVJIVAN CIRCLE, UDHANA 伊姆內尼人格分乙氏的第5007. PHONE: [0261] 2635750, 2635751 EMAIL: <u>pollucon@gmail.com</u>. WEBSITE: <u>www.pollucon.com</u>

ABORATORIES PVT. LTD.

Recognised by MoEF. New Delhi Under Sec. 12 of Environmental (Protection) Act-1986

	Result of Noise level monitoring [Day Time]										
	Name of Location	SAMUNDRA TOWNSHIP STP									
SR. NO.				Result [Le	eq dB(A)]						
	Sampling Date & Time	22/04/2021	13/05/2021	15/06/2021	23/07/2021	16/08/2021	14/09/2021				
1	6:00-7:00	55.2	63.8	63.2	60.4	70.5	65.9				
2	7:00-8:00	63.5	56.4	70.4	65.2	65.2	61.5				
3	8:00-9:00	60.1	61.8	65.1	62.3	68.1	63.8				
4	9:00-10:00	68.4	69.4	65.5	67.4	63.3	69.4				
5	10:00-11:00	65.1	65.0	63.4	72.4	65.3	65.5				
6	11:00-12:00	69.5	55.2	68.4	64.1	60.7	68.1				
7	12:00-13:00	65.9	62.8	61.2	71.1	61.5	59.7				
8	13:00-14:00	60.3	66.1	66.1	59.5	66.5	65.4				
9	14:00-15:00	59.4	57.1	62.8	66.2	65.7	68.7				
10	15:00-16:00	68.8	60.2	60.4	57.3	63.2	62.3				
11	16:00-17:00	66.1	65.8	68.5	64.5	60.8	60.7				
12	17:00-18:00	64.2	63.1	65.4	63.5	62.5	63.6				
13	18:00-19:00	61.3	60.4	63.8	68.4	68.8	68.6				
14	19:00-20:00	62.8	58.4	68.3	62.5	67.1	71.6				
15	20:00-21:00	65.5	62.1	62.5	61.4	62.4	65.8				
16	21:00-22:00	61.8	57.4	61.5	62.2	63.8	62.5				
				75 Leq	dB(A)						

Result of Noise level monitoring [Night Time]

	Name of Location		SAMUNDRA TOWNSHIP STP							
SR.				Result [L	.eq dB(A)]					
NO.	Sampling Date & Time	22/04/2021	13/05/2021	15/06/2021	23/07/2021	16/08/2021	14/09/2021			
1	22:00-23:00	60.4	65.8	61.4	61.4	60.1	57.3			
2	23:00-00:00	62.1	64.1	66.5	58.7	63.1	60.5			
3	00:00-01:00	55.1	62.8	58.7	62.1	58.4	59.8			
4	01:00-02:00	60.2	55.4	62.4	55.4	55.2	57.4			
5	02:00-03:00	59.4	58.7	54.1	53.1	59.4	62.0			
6	03:00-04:00	62.4	60.4	62.5	57.5	62.1	65.7			
7	04:00-05:00	58.7	61.8	61.2	58.4	63.4	58.9			
8	05:00-06:00	59.1	66.8	63.4	64.8	61.5	57.6			
	Night Time Limit*			70 dB(A) Leq					

0-0-

H. T. Shah

Lab Manager



horning

Dr. ArunBajpai

Lab Manager (Q)

ABORATORIES PVT. LTD.

Recognised by MoEF. New Delhi Under Sec. 12 of Environmental (Protection) Act-1986

Result of Noise	level monitoring	[Day Time]
-----------------	------------------	------------

	Name of Location		SAMUND	RA TOWNSH	IP CUSTOME	RCARE				
SR. NO.	Name of Location	Result [Leq dB(A)]								
	Sampling Date & Time	06/04/2021	20/05/2021	14/06/2021	14/07/2021	09/08/2021	01/09/2021			
1	6:00-7:00	56.1	54.1	66.3	55.1	60.6	64.5			
2	7:00-8:00	60.4	63.5	68.7	59.3	59.1	60.4			
3	8:00-9:00	68.1	57.5	62.7	65.6	67.5	62.8			
4	9:00-10:00	62.4	63.4	60.4	56.7	67.6	69.9			
5	10:00-11:00	62.9	65.4	65.8	58.2	67.9	67.7			
6	11:00-12:00	59.7	62.1	65.2	66.1	62.6	64.8			
7	12:00-13:00	66.1	68.4	63.7	59.4	65.6	62.2			
8	13:00-14:00	61.4	61.4	64.8	62.8	59.3	71.4			
9	14:00-15:00	65.8	55.2	65.6	63.4	62.0	69.6			
10	15:00-16:00	55.4	64.5	62.4	70.5	56.8	63.4			
11	16:00-17:00	51.2	66.4	62.1	65.4	63.1	66.3			
12	17:00-18:00	63.1	65.6	68.5	61.2	58.5	67.1			
13	18:00-19:00	66.2	59.4	63.4	65.5	61.4	62.9			
14	19:00-20:00	60.1	60.4	69.4	68.7	69.8	68.9			
15	20:00-21:00	64.7	58.7	64.2	68.1	62.1	61.3			
16	21:00-22:00	62.8	62.4	62.8	64.4	60.5	63.9			
	Day Time Limit*			75 Leq	dB(A)					

Result of Noise level monitoring [Night Time]

SR.	Name of Location		SAMUND	RA TOWNSH	IP CUSTOME	R CARE				
NO.	Name of Location	Result [Leq dB(A)]								
	Sampling Date & Time	06/04/2021	20/05/2021	14/06/2021	14/07/2021	09/08/2021	01/09/2021			
1	22:00-23:00	61.4	60.4	60.4	63.3	58.4	61.9			
2	23:00-00:00	59.5	64.3	56.4	55.5	59.4	66.7			
3	00:00-01:00	60.1	55.1	49.5	48.4	55.1	65.3			
4	01:00-02:00	58.4	52.4	52.4	46.1	46.2	62.7			
5	02:00-03:00	47.1	49.7	56.8	50.4	52.1	58.1			
6	03:00-04:00	50.6	56.2	49.1	59.8	59.6	57.1			
7	04:00-05:00	59.1	60.4	43.5	60.5	62.8	59.3			
8	05:00-06:00	60.5	62.8	56.4	59.4	60.4	59.9			
Ν	light Time Limit*			70 Leq	dB(A)					

0-0-

H. T. Shah

Lab Manager



former

Dr. ArunBajpai

Lab Manager (Q)

ABORATORIES PVT. LTD.

Recognised by MoEF. New Delhi Under Sec. 12 of Environmental (Protection) Act-1986

Result of Noise level monitoring [Day Time]

				ADANI	HOUSE		
SR. NO.	Name of Location			Result [L	.eq dB(A)]		
	Sampling Date & Time	07/04/2021	17/05/2021	01/06/2021	05/07/2021	04/08/2021	23/09/2021
1	6:00-7:00	62.4	58.4	65.2	66.4	67.2	64.7
2	7:00-8:00	69.5	62.1	69.9	60.3	64.3	64.6
3	8:00-9:00	66.1	61.8	68.3	69.6	64.4	63.3
4	9:00-10:00	70.1	68.5	65.1	70.5	62.3	66.4
5	10:00-11:00	68.3	65.3	65.4	65.3	69.6	68.3
6	11:00-12:00	66.2	63.2	68.4	68.8	66.4	69.1
7	12:00-13:00	60.4	62.8	69.5	67.5	61.3	62.4
8	13:00-14:00	58.4	64.1	72.1	72.2	69.7	62.3
9	14:00-15:00	63.4	60.1	62.7	65.2	65.1	61.8
10	15:00-16:00	69.4	65.9	60.4	62.6	69.3	64.2
11	16:00-17:00	70.6	69.5	60.1	66.3	65.8	62.2
12	17:00-18:00	68.4	63.3	66.8	59.2	66.5	61.3
13	18:00-19:00	65.1	65.2	63.4	67.4	68	68.8
14	19:00-20:00	62.5	61.4	68.1	68.1	62.8	64.0
15	20:00-21:00	61.5	66.2	62.4	60.5	61.5	64.1
16	21:00-22:00	63.2	68.7	61.7	62.7	68.5	60.3
	Day Time Limit*			75 Leq	dB(A)		

Result of Noise level monitoring [Night Time]

SR.	Name of Location			ADANI	HOUSE							
NO.	Name of Location		Result [Leq dB(A)]									
1	Sampling Date & Time	07/04/2021	17/05/2021	01/06/2021	05/07/2021	04/08/2021	07/09/2021					
2	22:00-23:00	65.4	65.8	65.1	63.6	64.4	62.3					
3	23:00-00:00	60.1	60.2	69.5	53.5	65.3	68.5					
4	00:00-01:00	58.4	58.8	62.4	60.2	60.9	66.8					
5	01:00-02:00	56.1	57.4	64.1	55.4	66.1	60.8					
6	02:00-03:00	60.7	62.4	59.3	57.7	59.4	62.4					
7	03:00-04:00	63.5	64.1	68.4	61.4	62.4	61.2					
8	04:00-05:00	61.2	59.8	64.5	68.4	61.5	65.6					
9	05:00-06:00	68.4	60.9	62.8	58.7	63.2	67.4					
	Night Time Limit*			70Leq	dB(A)							

-0-0-

H. T. Shah

Lab Manager



former

Dr. ArunBajpai

Lab Manager (Q)

ON LABORATORIES PVT. LTD.

Environmental Auditors, Consultants & Analysts Cleaner Production / Waste Minimization Facilitator

Recognised by MoEF. New Delhi Under Sec. 12 of Environmental (Protection) Act-1986

RESULTS OF STP WATER OUTLET

						ADANI H	IOUSE ST		T	
SR. NO	TEST PARAMETERS	Unit	APRIL	-2021	MAY	2021	JUNE	-2021	GPCB	
			09/04/ 2021	21/04/ 2021	06/05/ 2021	20/05/ 2021	05/06/ 2021	18/06/ 2021	Permissible Limit	TEST METHOD
1	рН		7.63	7.81	7.79	7.93	7.43	7.93	6.5 to 9.0	IS3025(P11)83Re.02
2	Total Suspended Solids	mg/L	14	17	12	16	16	15.0	100	IS3025(P17)84Re.02
3	BOD (3 days @ 270 C)	mg/L	25	13	15	14	15	13	30	IS 3025 (P44)1993Re.03Editi on2.1
4	Residual Chlorine	mg/L	0.7	0.6	0.6	0.8	0.8	0.7		APHA(22ndEdi)4500 Cl
5	Fecal Coliform	MPN/ 100 ml	150	120	110	140	170	210	1000	APHA (22ndEdi) 9221 C&E

						ADANI	HOUSE S	TP OUTI	.ET	
SR. NO	TEST PARAMETERS	Unit	JULY	2021	AUGUS	T-2021	SEPTEME	BER-2021	GPCB	
			06/07/ 2021	16/07/ 2021	06/08/ 2021	17/08/ 2021	07/09/ 2021	24/09/ 2021	Permissible Limit	TEST METHOD
1	pН		6.93	7.18	7.29	8.33	8.03	8.37	6.5 to 9.0	IS3025(P11)83Re.02
2	Total Suspended Solids	mg/L	17	14	16	19	24	13	100	IS3025(P17)84Re.02
3	BOD (3 days @ 27 ⁰ C)	mg/L	13	17	15	12	15	10	30	IS 3025 (P44)1993Re.03Editio n2.1
4	Residual Chlorine	mg/L	0.6	0.8	0.8	0.6	0.6	0.8		APHA(22ndEdi)4500 Cl
5	Fecal Coliform	MPN/ 100 ml	150	130	110	140	170	220	1000	APHA (22ndEdi) 9221 C&E

H. T. Shah

Lab Manager



harrow .

Dr. ArunBajpai

Lab Manager (Q)

PLOT NO.5/6 "POLLUCON HOUSE", OPP. BALAJI INDUSTRIAL SOCIETY, OLD SHANTINATH SILK MILL LANE, NEAR GAYTRI FARSAN MART, NAVJIVAN CIRCLE, UDHANA A MAY MAY MARKAN CIRCLE, UDHANA MARKAN MART, EMAIL: <u>pollucon@gmail.com</u>. WEBSITE: <u>www.pollucon.com</u>

ABORATORIES PVT. LTD.

Recognised by MoEF New Delhi Under Sec. 12 of Environmental (Protection) Act-1986

RESULTS OF STP WATER OUTLET

					AMSIPL	SAMUNI	ORA TOV	VNSHIP :	STP OUTLET	
SR. NO	TEST PARAMETERS	Unit	APRIL	-2021	MAY-	2021	JUNE	-2021	GPCB	
			09/04/ 2021	21/04/ 2021	06/05/ 2021	20/05/ 2021	05/06/ 2021	18/06/ 2021	Permissible Limit	TEST METHOD
1	рН		8.24	8.09	8.12	8.19	7.46	7.69	6.5 to 9.0	IS3025(P11)83Re.02
2	Total Suspended Solids	mg/L	21	17	10	16	15	18	100	IS3025(P17)84Re.02
3	BOD (3 days @ 27 ⁰ C)	mg/L	23	19	15	14	13	15	30	IS 3025 (P44)1993Re.03Editio n2.1
4	Residual Chlorine	mg/L	0.6	0.7	0.7	0.8	0.7	0.8		APHA(22ndEdi)4500 Cl
5	Fecal Coliform	MPN/ 100 ml	350	540	350	430	540	430	1000	APHA (22ndEdi) 9221 C&E

					AMSIPL	SAMUNI	DRA TOV	VNSHIP	STP OUTLET	
SR. NO	TEST PARAMETERS	Unit	JULY	-2021	AUGUS	T-2021	SEPTEME	BER-2021	GPCB	
			06/07/ 2021	16/07/ 2021	06/08/ 2021	17/08/ 2021	07/09/ 2021	24/09/ 2021	Permissible Limit	TEST METHOD
1	рН		6.73	8.28	8.14	7.49	7.03	7.63	6.5 to 9.0	IS3025(P11)83Re.02
2	Total Suspended Solids	mg/L	14	12	19	14	15	19	100	IS3025(P17)84Re.02
3	BOD (3 days @ 27 ⁰ C)	mg/L	13	15	17	12	16	11	30	IS 3025 (P44)1993Re.03Editio n2.1
4	Residual Chlorine	mg/L	0.7	0.6	0.7	0.6	0.8	0.7		APHA(22ndEdi)4500 Cl
5	Fecal Coliform	MPN/ 100 ml	430	350	540	430	350	920	1000	APHA (22ndEdi) 9221 C&E

H. T. Shah

Lab Manager



hereiter

Dr. ArunBajpai

Lab Manager (Q)

PLOT NO.5/6 "POLLUCON HOUSE", OPP. BALAJI INDUSTRIAL SOCIETY, OLD SHANTINATH SILK MILL LANE, NEAR GAYTRI FARSAN MART, NAVJIVAN CIRCLE, UDHANA MAO DE BALAJI INDUSTRIAL SOCIETY, OLD SHANTINATH SILK MILL LANE, NEAR GAYTRI FARSAN MART, NAVJIVAN CIRCLE, UDHANA MAO DE BALAJI INDUSTRIAL SOCIETY, OLD SHANTINATH SILK MILL LANE, NEAR GAYTRI FARSAN MART, NAVJIVAN CIRCLE, UDHANA MAO DE BALAJI INDUSTRIAL SOCIETY, OLD SHANTINATH SILK MILL LANE, NEAR GAYTRI FARSAN MART, NAVJIVAN CIRCLE, UDHANA MAO DE BALAJI INDUSTRIAL SOCIETY, OLD SHANTINATH SILK MILL LANE, NEAR GAYTRI FARSAN MART, NAVJIVAN CIRCLE, UDHANA MAO DE BALAJI INDUSTRIAL SOCIETY, OLD SHANTINATH SILK MILL LANE, NEAR GAYTRI FARSAN MART, EMAIL: <u>pollucon@gmail.com</u>. WEBSITE: <u>www.pollucon.com</u>

ON LABORATORIES PVT. LTD.

Environmental Auditors, Consultants & Analysts Cleaner Production / Waste Minimization Facilitator

Recognised by MoEF. New Delhi Under Sec. 12 of Environmental (Protection) Act-1986

RESULT OF CETP INTLET

SR.	TEST				CETP	INLET			GPCB Permissible	TEST
NO.	PARAMETERS	UNIT	APRIL- 21	MAY- 21	JUN- 21	JUL-21	AUG- 21	SEPT- 21	Limit CETP INLET	METHOD
1	рН		8.40	7.57	7.76	7.46	7.46	7.15	6.5 to 8.5	IS3025(P11)83R e.02
2	Temperature	°C	30.30	30.1	30.2	29.9	30.1	30		IS3025(P9)84Re .02
3	Colour	Co-pt	45	50	40	50	35	40	100	IS3025(P4)83Re .02
4	Total Suspended Solids	mg/L	25	14	35	25	27	21	800	IS3025(P17)84R e.02
5	Oil & Grease	mg/L	5.10	Not Detected	4.8	2.9	5.1	4.3	20	APHA(22 nd Edi)5 520D
6	Phenolic Compound	mg/L	Not Detected	Not Detected	Not Detected	Not Detected	Not Detected	Not Detected	2	IS3025(P43)92R e.03
7	Fluorides	mg/L	0.53	0.77	0.67	0.62	0.73	0.69	2	APHA(22nd Edi) 4500 F D SPANDS
8	Iron	mg/L	0.40	0.66	0.59	0.43	0.69	0.57	3	AAS APHA(22 nd Edi)3 111 B
9	Zinc as Zn	mg/L	0.23	0.12	0.17	0.085	0.21	0.38	15	AAS APHA(22 nd Edi)3 111 B
10	Trivalent Chromium	mg/L	Not Detected	Not Detected	Not Detected	Not Detected	Not Detected	Not Detected	3	AAS APHA(22 nd Edi)3 111 B
11	Sulphide as S	mg/L	Not Detected	0.52	0.16	Not Detected	0.20	0.28	2	APHA(22 nd Edi) 4500-S
12	Ammonical Nitrogen as NH_3	mg/L	10.3	37.06	26	21.6	21.86	27.4	50	IS3025(P34)88C la.2.3
13	BOD (3 Days @ 27ºC)	mg/L	48	67	123	118	130	118	1000	IS 3025 (P44)1993Re.03 Edition2.1
14	COD	mg/L	257	291	571	424	589	514	2000	APHA(22 nd Edi) 5520-D Open Reflux
15	Chloride as Cl	mg/L	889	882	832	419	718	780	1000	IS3025(P32)88R e.99
16	Sulphate as SO ₄	mg/L	135	226	214	328	192	224	1000	APHA(22 nd Edi)4 500 SO ₄ E
17	Total Dissolved Solids	mg/L	1987	1976	2078	1948	2040	1613	2100	IS3025(P16)84R e.02
18	Total Residual Chlorine	mg/L	Not Detected	Not Detected	Not Detected	Not Detected	Not Detected	Not Detected	2	APHA(22ndEdi)4 500 Cl
19	Copper as Cu	mg/L	Not Detected	Not Detected	Not Detected	Not Detected	Not Detected	Not Detected	3	AAS APHA(22 nd Edi)3 111 B
20	%Sodium	%	53.58	74.94	63.12	64.39	57.79	66.48		By Calculation

H. T. Shah

Lab Manager



former

Dr. ArunBajpai Lab Manager (Q)

PLOT NO.5/6 "POLLUCON HOUSE", OPP. BALAJI INDUSTRIAL SOCIETY, OLD SHANTINATH SILK MILL LANE, NEAR GAYTRI FARSAN MART, NAVJIVAN CIRCLE, UDHANA A MAY Devel 1630 0 13455007. PHONE: [0261] 2635750, 2635751 EMAIL: <u>pollucon@gmail.com</u>. WEBSITE: <u>www.pollucon.com</u>

IABORATORIES PVT. LTD.

Environmental Auditors, Consultants & Analysts Cleaner Production / Waste Minimization Facilitator

Recognised by MoEF New Delhi Under Sec. 12 of Environmental (Protection) Act-1986

RESULT OF CETP OUTLET

					CETP (DUTLET			GPCB	
SR. NO.	TEST PARAMETERS	UNIT	APRIL- 21	MAY- 21	JUN- 21	JUL-21	AUG- 21	SEPT- 21	Permissible Limit CETP OUTLET	TEST METHOD
1	рН		8.83	8.27	7.74	8.13	7.98	7.68	6 to 9	IS3025(P11)83Re. 02
2	Temperature	°C	30.1	30.2	30.3	30.1	30.1	30	Shall Not exceed more than 5 °C above ambient water temperature	IS3025(P9)84Re.0 2
3	Colour	Co-pt	30	20	25	30	20	25	100	IS3025(P4)83Re.0 2
4	Total Suspended Solids	mg/L	17	32	23	19	17	16	100	IS3025(P17)84Re. 02
5	Oil & Grease	mg/L	Not Detected	Not Detected	Not Detected	Not Detected	Not Detected	Not Detected	10	APHA(22 nd Edi)552 0D
6	Phenolic Compound	mg/L	Not Detected	Not Detected	Not Detected	Not Detected	Not Detected	Not Detected	1	IS3025(P43)92Re. 03
7	Fluorides	mg/L	0.23	0.79	0.18	0.37	0.42	0.52	2	APHA(22nd Edi) 4500 F D SPANDS
8	Iron	mg/L	0.17	Not Detected	Not Detected	Not Detected	Not Detected	Not Detected	3	AAS APHA(22 nd Edi)311 1 B
9	Zinc as Zn	mg/L	0.14	0.071	0.093	0.063	0.075	0.094	15	AAS APHA(22 nd Edi)311 1 B
10	Trivalent Chromium	mg/L	Not Detected	Not Detected	Not Detected	Not Detected	Not Detected	Not Detected	2	AAS APHA(22 nd Edi)311 1 B
11	Sulphide as S	mg/L	Not Detected	Not Detected	Not Detected	Not Detected	Not Detected	Not Detected	2	APHA(22 nd Edi) 4500-S
12	Ammonical Nitrogen as NH_3	mg/L	2.86	2.43	3	3.80	4.68	5.28	50	IS3025(P34)88Cla. 2.3
13	BOD (3 Days @ 27°C)	mg/L	37	28	21	13	40	27	100	IS 3025 (P44)1993Re.03Edi tion2.1
14	COD	mg/L	198	165	153	62	124	139	250	APHA(22 nd Edi) 5520-D Open Reflux
15	Chloride as Cl	mg/L	879	846	729	567	628	740	1000	IS3025(P32)88Re. 99
16	Sulphate as SO ₄	mg/L	93	215	164	172	152	173	1000	APHA(22 nd Edi)450 0 SO₄ E
17	Total Dissolved Solids	mg/L	1840	1894	1812	1639	1912	1594	2100	IS3025(P16)84Re. 02
18	Total Residual Chlorine	mg/L	0.8	0.6	0.6	0.7	0.7	0.6	1	APHA(22ndEdi)450 0 Cl
19	Copper as Cu	mg/L	Not Detected	Not Detected	Not Detected	Not Detected	Not Detected	Not Detected	3	AAS APHA(22 nd Edi)311 1 B
20	%Sodium	%	44.47	71.18	54.07	56.23	56.94	58.10		By Calculation
21	Bio-assay Test		90% survival of fish after 96 hrs in 100% effluent	90% survival of fish after 96 hrs in 100% effluent	OECD 203 B/IS 6582 2001					

H. T. Shah

Lab Manager

SURA'

former

Dr. ArunBajpai

Lab Manager (Q)



Recognised by MoEF New Delhi Under Sec. 12 of Environmental (Protection) Act-1986

RESULTS OF BORE HOLE WATER

SR.			RESU	JLTS	
NO	TEST PARAMETERS	UNIT	OPP. DRUB RAILWAY STATION	NEAR CETP MAIN GATE	TEST METHOD
	Sampling Date		31/05/2021	31/05/2021	
1	рН		7.73	7.76	IS3025(P11)83Re.02
2	Salinity	ppt	5.83	2.97	APHA 2520B
3	Oil & Grease	mg/L	Not Detected	Not Detected	APHA(22ndEdi)5520D
4	Hydrocarbon	mg/L	Not Detected	Not Detected	GC/GC-MS
5	Lead as Pb	mg/L	Not Detected	0.058	AAS APHA(22ndEdi)3111 B
6	Arsenic as As	mg/L	Not Detected	Not Detected	AAS APHA 3114 B
7	Nickel as Ni	mg/L	Not Detected	Not Detected	AAS APHA(22ndEdi)3111 B
8	Total Chromium as Cr	mg/L	0.039	0.037	AAS 3111B
9	Cadmium as Cd	mg/L	Not Detected	Not Detected	AAS APHA(22ndEdi)3111 B
10	Mercury as Hg	mg/L	Not Detected	Not Detected	AAS APHA- 3112 B
11	Zinc as Zn	mg/L	0.63	0.42	AAS APHA(22ndEdi)3111 B
12	Copper as Cu	mg/L	Not Detected	Not Detected	AAS APHA(22ndEdi)3111 B
13	Iron as Fe	mg/L	0.41	0.27	AAS APHA(22ndEdi)3111 B
14	Insecticides/Pesticides	mg/L	Absent	Absent	GC/GC-MS
15	Depth of Water Level from Ground Level	meter	2.1	2.2	

-01 5

H. T. Shah

Lab Manager



formation

Dr. ArunBajpai

Lab Manager (Q)

PLOT NO.5/6 "POLLUCON HOUSE", OPP. BALAJI INDUSTRIAL SOCIETY, OLD SHANTINATH SILK MILL LANE, NEAR GAYTRI FARSAN MART, NAVJIVAN CIRCLE, UDHANA MAGD 和 (55,55,55,2635750,2635751) EMAIL: <u>pollucon@gmail.com</u>. WEBSITE: <u>www.pollucon.com</u>

ABORATORIES PVT. LTD.

Recognised by MoEF New Delhi Under Sec. 12 of Environmental (Protection) Act-1986

RESULTS OF D.G. STACK MONITORING

			25/09/2021	21/08/2021	25/09/2021		
SR.	TEST		Adani House	Adani Hospital	PUB	GPCB	Test Method
NO.	PARAMETERS	Unit –	D.G. Set-6 (750 KVA)	D.G. Set (500KVA)	DG Set (500 KVA)	Limit	Test Method
1	Particulate Matter	mg/Nm ³	21.62	21.62	15.30	150	IS:11255 (Part- I):1985
2	Sulphur Dioxide	ppm	5.40	5.31	4.19	100	IS:11255 (Part- II):1985
3	Oxide of Nitrogen	ppm	35.37	35.36	24.27	50	IS:11255 (Part- VII):2005

*DG sets are used as standby, so stack monitoring is done on quarterly basis. Results on 15 % O2 Correction when Oxygen is greater than 15 %

			08/05/2021		
SR.	TEST PARAMETERS	Unit	WTP-CETP	GPCB Limit	Test Method
NO.	TEST PARAMETERS	Unit	D.G. Set (380KVA)	GPCB Linit	rest Method
1	Particulate Matter	mg/Nm ³	25.62	150	IS:11255 (Part-I):1985
2	Sulphur Dioxide	ppm	5.51	100	IS:11255 (Part-II):1985
3	Oxide of Nitrogen	ppm	38.40	50	IS:11255 (Part-VII):2005
4	Carbon Monoxide	mg/m ³	15.95	Not Specified	Digital Gas Analyzer
5	Hydro Carbon NMHC	ppm	Not Detected	Not Specified	Gas Chromatography

*DG sets are used as standby, so stack monitoring is done on quarterly basis. Results on 15 % O2 Correction when Oxygen is greater than 15 %

H. T. Shah

Lab Manager



here in

Dr. ArunBajpai Lab Manager (Q)

LABORATORIES PVT. LTD.

0

Recognised by MoEF New Delhi Under Sec. 12 of Environmental (Protection) Act-1986

Minimum Detection Limit [MDL]

	Water parameter(mg/L)	
Sr. No.	Test parameter	MDL
1	рН	2
2	Temperature	2
3	Colour	2
4	Total Suspended Solids	2
5	Oil & Grease	1
6	Phenolic Compound	0.01
7	Fluorides	0.05
8	Iron	0.01
9	Zinc as Zn	0.05
10	Trivalent Chromium	0.05
11	Sulphide as S	0.1
12	Ammonical Nitrogen as NH ₃	0.2
13	BOD (3 Days @ 27 °C)	1
14	COD	5
15	Chloride as Cl	1
16	Sulphate as SO₄	1
17	Total Dissolved Solids	10
18	Total Residual Chlorine	0.1
19	Copper as Cu	0.01

	Borehole Water Paramet	ers	
SR. NO.	TEST PARAMETERS	UNIT	MDL
1	рН		2
2	Salinity	mg/L	0.5
3	Oil & Grease	mg/L	2
4	Hydrocarbon	mg/L	0.01
5	Lead as Pb	mg/L	0.01
6	Arsenic as As	mg/L	0.001
7	Nickel as Ni	mg/L	0.02
8	Total Chromium as Cr	mg/L	0.025
9	Cadmium as Cd	mg/L	0.002
10	Mercury as Hg	mg/L	0.005
11	Zinc as Zn	mg/L	0.06
12	Copper as Cu	mg/L	0.01
13	Iron as Fe	mg/L	0.1
14	Insecticides/Pesticides	mg/L	0.1

H. T. Shah

Lab Manager



house

Dr. ArunBajpai

Lab Manager (Q)

LABORATORIES PVT. LTD.

0

Recognised by MoEF. New Delhi Under Sec. 12 of Environmental (Protection) Act-1986

	Ambient Air Parameters					
Sr. No.	Test Parameter	MDL				
1	Particulate Matter (PM10) (µg/m ³)	10				
2	Particulate Matter (PM 2.5) (µg/m ³)	10				
3	Sulphur Dioxide (SO ₂) (µg/m ³)	5				
4	Oxides of Nitrogen (µg/m ³)	5				
5	Hydrogen Sulphide as H2S (µg/m ³)	6				

	STP Water parameter(mg/L)						
Sr. No.	Test parameter	MDL					
1	рН	2					
2	Total Suspended Solids (mg/L)	2					
3	BOD (3 days @ 270 C) (mg/L)	1					
4	Residual Chlorine (mg/L)	0.2					
5	Fecal Coliform (MPN INDEX/100 mL)	1.8					

	Stack parameter					
Sr.No.	Test parameter	MDL				
1	Particulate Matter (mg/Nm ³)	10				
2	Sulphur Dioxide (ppm)	1.52				
3	Oxides of Nitrogen (ppm)	2.65				
4	Carbon Monoxide (mg/Nm ³)	0.1				
5	Haydro Carbon NMHC(ppm)	1.0				

H. T. Shah

Lab Manager



hours

Dr. ArunBajpai Lab Manager (Q)



Recognised by MoEF New Delhi Under Sec. 12 of Environmental (Protection) Act-1986

"HALF YEARLYENVIRONMENTAL MONITORING REPORT"

FOR



ADANI PORTS AND SPECIAL ECONOMIC ZONE LIMITED TAL: MUNDRA, KUTCH, MUNDRA – 370 421

MONITORING PERIOD:

APRIL 2021 TO SEPTEMBER 2021



POLLUCON LABORATORIES PVT.LTD.

PLOT NO.5/6 "POLLUCON HOUSE", OPP. BALAJI INDUSTRIAL SOCIETY, OLD SHANTINATH SILK MILL LANE, NEAR GAYTRI FARSAN MART, NAVJIVAN CIRCLE, UDHANA MAGDALLA ROAD, SURAT-395007. PHONE/FAX – (+91 261) 2455 751, 2601 106, 2601 224. E-mail: pollucon@gmail.com Web: www.polluconlab.com

TC - 5945

ISO 9001:2015

ISO 14001:2015

ISO45001:2018



Recognised by MoEF. New Delhi Under Sec. 12 of Environmental (Protection) Act-1986

RESULTS OF SOIL

			Pub Building Dhrub Near Flyover Bridge CETP - 9.18 8.92 8.32 9.11 6 0.042 0.21 0.16 0.34 /kg 316 268 158 379 /kg 204 149 102 128 /kg 1.75 1.86 2.34 3.53 /kg 318 374 419 479 /kg 352 382 742 628 6 0.49 0.61 0.73 0.53 6 7.42 8.24 6.84 8.40 6 0.31 0.73 0.61 0.21 00 gm 10.32 9.92 10.38 10.12 /gm 3.1 x 10 ⁶ 2.7 x 10 ⁵ 2.1 x 10 ⁵ 1.7 x 10 ⁶ Kg Not Detected Not Detected Not Detected Not Detected			
SR. NO.	TEST PARAMETERS	UNIT		31/05	/2021	9.11 0.34 379 128 3.53 479 628 0.53 8.40 0.21 10.12 1.7 x 10 ⁶ Not Detected Not Detected
Nor			Pub Building	Dhrub		СЕТР
1	рН		9.18	8.92	8.32	9.11
2	Nitrogen as N	%	0.042	0.21	0.16	0.34
3	Phosphorus as P	mg/kg	316	268	158	379
4	Potassium as K	mg/kg	204	149	102	128
5	Baron as B	mg/kg	1.75	1.86	2.34	3.53
6	Calcium as Ca	mg/kg	318	374	419	479
7	Magnesium as Mg	mg/kg	352	382	742	628
8	Iron as Fe	%	0.49	0.61	0.73	0.53
9	Moisture	%	7.42	8.24	6.84	8.40
10	Organic Matter	%	0.31	0.73	0.61	0.21
11	CEC	meq/100 gm	10.32	9.92	10.38	10.12
12	TVC	CFU/gm	3.1 x 10 ⁶	2.7 x 10 ⁵	2.1 x 10 ⁵	1.7 x 10 ⁶
Α	Heavy Metals					
13	Cadmium as Cd	mg/kg	Not Detected	Not Detected	Not Detected	Not Detected
14	Thorium as Th	mg/kg	Not Detected	Not Detected	Not Detected	Not Detected
15	Antimony as Sb	mg/kg	Not Detected	Not Detected	Not Detected	Not Detected
16	Arsenic as As	mg/kg	Not Detected	Not Detected	Not Detected	Not Detected
17	Lead as Pb	mg/kg	Not Detected	Not Detected	Not Detected	Not Detected
18	Chromium (VI) as Cr	mg/kg	Not Detected	Not Detected	Not Detected	Not Detected
19	Cobalt as Co	mg/kg	13.8	12.4	21.3	25.8
20	Copper as Cu	mg/kg	15.4	17.3	35.8	42.9
21	Nickel as Ni	mg/kg	8.32	19.8	19.3	13.8
22	Manganese as Mn	mg/kg	258	314	356	329
23	Vanadium as V	mg/kg	9.30	8.13	9.14	8.52

Not Detected [Minimum Detection Limit for Solid Waste/Soil sample prepared as per USEPA method 3050 B: Cadmium as Cd: 1.0 mg/kg, Thorium as Th: 0.1 mg/kg, Antimony as Sb: 1.0 mg/kg, Arsenic as As: 1.0 mg/kg, Lead as Pb: 1.0 mg/kg, Chromium (VI) as Cr: 0.1 mg/kg, Cobalt as Co: 1.0 mg/kg

D

H. T. Shah

Lab Manager



haranna

Dr. ArunBajpai Lab Manager (Q)

PLOT NO.5/6 "POLLUCON HOUSE", OPP. BALAJI INDUSTRIAL SOCIETY, OLD SHANTINATH SILK MILL LANE, NEAR GAYTRI FARSAN MART, NAVJIVAN CIRCLE, UDHANA MAGDALLA ROAD, SURAT-395007. PHONE: [0261] 2635750, 2635751 EMAIL: philagemedian Of water : www.pollucon.com



12/04/2021

16/04/2021

19/04/2021

23/04/2021

26/04/2021

30/04/2021

4.

5.

6,

7,

8.

9.

Average

57.4

70.9

76.5

57.3

60.7

70.8

67.4

23.9

33.3

23.1

27.5

Z1.Z

31.1

28.3

White Heuse Near G.I.D.C. Office, Char Rasta, Vabil: 396-196, Gujarat, Incia. Fhure : –61-230-24336667 (2426690 Einail : response@uert.in: Website : www.uer in

_

	(GC) – Recognized Indonte HA 1996 (20		GCENASSI Abdiabile Consultur — Crigoria	d BA — CPUS Book alian — Aleid Pok	gnzes Pryformento (Sendoure Tri)	SG - 9001 - 2015 Cert0∺+1 Construev	30 4500 : 2. Certicd Corpor	
				Average Rep r Quality Monit				
Nam	e and Address of	fClient	Village: T Tal. Mun	ani Power (Mur Iunda & Siracha Idra, Dist.: Kuto) I — 370 435.	4			
Mon	th of Monitoring		: April - 20	21				
Name	e of Location		: Village -	Siracha				
ID No	ъ.		: URA/ID/	A-21/04/001				
			Concentration in Ambient Air ($\mu g / m^3$)					
Şr. No.	Sampling Date	РМ ₁₀ µg/M ³	РМ_{2.5} µg/М⁵	Sulphur Dioxide (SO ₂) µg/M ³	Nitrogen Dioxide (NO ₂) µg/M ³	Ozone (O3) µg/M ³	Mercury (Hg) μg/M ³	
	B Permissible it (TWA for 24 hrs.)	100	60	80	80	100	N.A.	
1.	DZ/D4/2D21	65.2	28.3	16.6	23.4		-	
2.	05/04/2021	70.5	32.2	14.6	21.5			
з.	09/04/2021	77.5	34.0	19.4	25.5	14.8	BÐL	

Analysis Method Reference: SPM - IS: 5182 (Part 4), 1999, PM₁₀ - IS: 5182 (Part 23), 2006, PM₂₅- Guidelines by CPCB (Vol-1), SO₂ - IS: 5182 (Part 2), 2001, NO₂ - IS: 5182 (Part 6), 2006, Hg: AAS by VGA Method -3112 B APHA 22 Edison & Hg: 2 ppbO3: IS = 5182 (Part 9) 2009Ozone BDL limit: 5 µg/m3

14.1

15.4

19.0

18.3

16.6

12.4

16.3

23.3

22.6

25.7

21.3

19.5

21.5

22.7

UniStar Environment & Research Labs Pvf Ltd.

(Authorized Signatory)



While House Near C 1.C.C. Office, Char Resta, Vapi - 385 195, Galeret, India Phone 1+01 260 24339667 2495610 Hmail: response@uert in Website : www.uert in

vof MCC (2001) – Bosognizod – Environmonta uppro av under the IPA (2667/2012220) o (7.30.2021)	GC NARH Associated FA Consucent: Organization	GPC8 Recognized Stylio mentor Aurol for In (Schield une -11)	ISO 1900 (12041) Cemiled Company	ISO - 45071 (2018 CHClas Company
		verage Report ality Monitoring		
Name and Address of Client		Power (Mundra) Ltd. la & Siracha, Dist.; Kutch.		
Month of Monitoring	: April - 2021			
Name of Location	: Village - Kand	lagara		
ID No.	: URA/ID/A-21	/04/002		

Sr.		Concentration in Ambient Alr (µg /m³)						
No.	Sampling Date	PM _{ro} µg/M ^s	РМ_{3.5} µg/М ³	Sulphur Dioxide (SO ₂) μg/M ³	Nitrogen Dioxide (NO ₂) µg/M ²	Ozone (O ₃) μg/M ³	Mercury (Hg) µg/M ³	
	CB Permissible it (TWA for 24 hrs.)	100	60	80	80	100	N.A.	
1.	02/04/2021	74.1	29.7	14.2	22.5		_	
2.	05/04/2021	67.2	23.4	21.6	27.3			
3.	09/04/2021	59.3	21.5	18.2	21.7	19.2	BDL	
4.	12/04/2021	74.5	22.8	15.0	26.7			
5.	16/04/2021	76.7	34,9	12.9	21.0			
б.	19/04/2021	52.7	23.0	16.5	22.6			
7.	23/04/2021	60.3	28,5	13.4	17.2		<u> </u>	
8.	26/04/2021	57.0	21.5	15.6	23.7			
9.	30/04/2021	68.0	31.0	13.2	18.6			
Avera	ge	65.5	26.3	15.6	22.4			

Remark: Calibrated equipment & instruments were used during monitoring & analysis of above identified sample.

Analysis Method Reference: SPM- IS: 5182 (Part 4), 1999, PM₂₀- IS: 5182 (Part 23), 2006, PM_{2.5} Guidelines by CPCB (Vol-1), SO₂-IS: 5182 (Part 2), 2001, NO₂-IS: 5182 (Part 6), 2006, Hg: AAS by VGA Method -3112 B APHA 22 Edison & Hg: 2 ppb O3: 15 - 5182 (Part 9) 2009Ozone BDL limit: 5 µg/m3

UniStar Environment & Research Labs Put Ltd.

(Authorized Signatory)



26/04/2021

30/04/2021

8.

9.

63.8

69.3

70.6

While House Near G I.C.C. Office, Char Rasta, Vapi - 596 195. Gularai, India. Phone : (91 260 2433986 / 2425610 Email: response@uerLin Website : www.uerLin

	: "GCI) - Recognized Under the Heal WS (20)1		GC & APET Active Consultanti - Orgu	i edilla GACS Rock rizolori Alusti or	griede en stosmantal VS amendiar en 111)	ISO 9001 0013 Cotilied Campany	iso kacal po Cevñet Compa	
				ly Average Repo ir Quality Monitor				
Nam	e and Address of	Client	Village: Tal- Mui	a ni Power (Munc Tunda & Siracha, ndra, Dist.: Kutch. T — 370 435.	-			
Mon	th of Monitoring		: April - 2	021				
Nam	e of Location		: Village -	Wandh				
ID No	٥.		: URA/ID;	/A-21/04/003				
_								
F.4	Famalian		Concentration in Ambient Air (µg /m³)					
Sr. No.	Sampling Date	РМ₂а µg/М ³	PM₂s µg/M³	Sulphur Dioxide (SO ₂) µg/M ³	Nitrogen Dioxide (NO ₂) µg/M ³	Ozone (O ₃) μg/M ⁵	Mercury (Hg) µg/M ³	
	B Permissible it (TWA for 24 hrs.)	100	6D	80	80	100	N.A.	
1.	02/04/2021	74.1	30.6	15.5	21.5			
2.	05/04/2021	69.8	31.0	21.1	25.2		_	
з.	09/04/2021	59.7	26.4	17.3	22.2	22.1	BDL	
4.	12/04/2021	75.6	31.9	19.4	31.7			
5.	16/04/2021	83.7	38.7	23.0	28.8			
6.	19/04/2021	71.6	32.5	18.6	21.4		* -	
7.	23/04/2021	67. 9	25.7	25.5	29.7		-1	

Average Remark: Calibrated equipment & instruments were used during monitoring & analysis of above identified sample.

27.4

30.1

30.5

Analysis Method Reference: SPM - IS: 5182 (Part 4), 1999, PM₁₀ - IS: 5182 (Part 23), 2006, PM_{2.5}- Guidelines by CPCB (Vol-1), SO₂ - IS: 5182 (Part 2), 2001, NO_X - IS: 5182 (Part 6), 2006, Hg: AAS by VGA Method -3112 B APHA 22 Edison & Hg: 2 ppb O3: IS - 5182 (Part 9) 2009Ozone BDL limit: 5 µg/m3

20.5

17.3

19.8

27.1

22.4

25.6

UniStar Environment & Research Labs Pvt. Ltd.

--

(Authorized Signatory)



White House Near G.I.D.C. Office Char Rasta Vapi - 396 195, Cularat, India. Phone : --91 260 24339567 2429610 Hmat Trasconse20ve1.in, Webste : www.uer.in

ID No.	: URA/ID/A-21	/04/004 centration in Ambient Air I	lur (m3)	
Name of Location	: Nr.20 MLD PI			
Month of Manitaring	: April - 2021			
Name and Address of Client	_	ower (Mundra) Ltd. a & Siracha, Dist.: Kutch.		
	Monthly Av Ambient Air Qua	erage Report lity Monitoring		
oHF&CC (CC1) Recognized Environment boratory under the LtvA (966 (1200.2000) to 1/10020			SO 9001 : 2015 Collifies Corectory	30 – 4900) : 261 Qerihert Ormgen

			Conc	entration in A	mbient Air (µg	/m²)	
Sr. No.	Sampling Date	РМ ₂₀ µg/M ³	РМ₂s µg/M³	Sulphur Dioxide (SO ₂) µg/M ³	Nitrogen Dioxide (NO ₂) µg/M ⁸	Ozone (O₃) µg/M [±]	Mercury (Hg) µg/M ³
	B Permissible Limit TWA for 24 hrs.)	100	60	8D	80	100	N.A.
1	07/04/2021	68.9	28.1	17.9	22.4	20.8	BDL
Averag	je	68.9	28.1	17.9	22.4	20.8	BDL

Remark: Calibrated equipment & instruments were used during monitoring & analysis of above identified sample.

Analysis Method Reference: SPM - IS: 5182 (Part 4), 1999, PM₁₀ - IS: 5182 (Part 23), 2006, PM₂₅- Guidelines by CPCB (Vol-1), SO₂ - IS: 5182 (Part 2), 2001, NO₄ - IS: 5182 (Part 6), 2006, Hg: AAS by VGA Method -3112 B APHA 22 Edison & Hg: 2 ppb O3: IS - 5182 (Part 9) 2009Ozone BDL limit: 5 µg/m3

UniStar Environment & Research Labs Pvt. Ltd.

(Authorized Signatory)



I.

40EFSOC (GC) - Recognized Environmente recomply ander the BFA-1956 (12.01.2020 or 17.02.2028).		CPUS Rong (zab Bry opmental Aug noti (Sang du gilli)	SO 2000 2015 , SO 40001 au 8 Cy Med Conson v - Contrad Company			
	Monthly Aver	rage Report				
	Ambient Air Qualit	ty Monitoring				
Name and Address of Client	: M/s. Adani Pov Village: Tunda 8 Tal. Mundra, Di GUJARAT – 370	st.: Kutch.				
Month of Monitoring	: April – 2021					
Name of Location	: Nr. Shantiniketa	: Nr. Shantiniketan - 1				
ID No.	: URA/ID/A-21/0	04 /005				
	Conv	entention in Auchions Blu	(ma (m3)			

		m³)				
Sampling Date	ΡΜ 10 μg/M ³	PM₂s μg/M⁵	Sulphur Dioxide (SO ₂) µg/M ²	Nitrogen Dioxide (NO ₂) µg/M ³	Ozone (O3) µg/M ³	Mercury (Hg) μg/M ⁹
PCB Permissible Limit (TWA for 24 hrs.)	100 60		80	80	100	N.A.
07/04/2021	60.4	22.4	14.2	20.7	18.1	BDL
age	60.4	22.4	14,2	20.7	18.1	BDL
	PCB Permissible Limit (TWA for 24 hrs.) 07/04/2021	PCB Permissible Limit (TWA for 24 hrs.) 07/04/2021 60.4	Sampling DatePM10 µg/M3PM23 µg/M5CB PermIssible Limit (TWA for 24 hrs.)1006007/04/202160.422.4	Sampling DatePM10 µg/M3PM23 µg/M5Sulphur Dloxide (SO2) µg/M2CB Permissible Limit (TWA for 24 hrs.)100608007/04/202160.422.414.2	Sampling DatePM10 µg/M3PM2.3 µg/M5Sulphur Dloxide (SO2) µg/M2Nitrogen Dioxide (NO2) µg/M3CB PermIssible Limit (TWA for 24 hrs.)10060808007/01/202160.422.414.220.7	Sampling bate PM ₁₀ PM ₂₃ DloxIde Dioxide Ozone (O3) μg/M³ μg/M³ μg/M³ Dioxide 0ioxide μg/M³ μg/M³ CB PermIssible Limit (TWA for 24 hrs.) 100 60 80 80 100 07/01/2021 60.4 22.4 14.2 20.7 18.1

Remark: Calibrated equipment & instruments were used during monitoring & analysis of above identified sample.

Analysis Method Reference: SPM - IS: 5182 (Part 4), 1999, PM₁₀ - IS: 5182 (Part 23), 2006, PM_{2.5}- Guidelines by CPCB (Vol-1), SO₂ - IS: 5182 (Part 2), 2001, NO₆ - IS: 5182 (Part 6), 2006, Hg: AAS by VGA Method -3112 B APHA 22 Edison & Hg: 2 ppb O3: IS = 5182 (Part 9) 200907one BDL limit: 5 μg/m3

(Authorized Signatory)



White House Near G I.D.C. Office, Char Rasta, Vap 1998 195, Sujarat India. Ploore : 491 233 2433988 / 2425950 Effetti, response@uert.in Website I www.ucrt.o

MoDIBCC (GOI) Recognized Environments Tehe stay under the SPA-1986 /1201,2020 of 7.00,202	
	Monthly Average Report Ambient Air Quality Monitoring
Name and Address of Client	 M/s. Adani Power (Mundra) Ltd. Village: Tunda & Siracha, Tal. Mundra, Dist.: Kutch. GUJARAT = 370 435.
Month of Monitoring	: May - 2021
Name of Location	: Village - Siracha
ID No.	: URA/ID/A-21/05/001

		Concentration in Ambient	mbient Air (µg /	m³)			
Sr. No.	Sampling Date	PM ₁₀ µg/M ³	PM _{z.s} µg/M ^s	Sulphur Dioxide {SO ₂) µg/M ⁵	Nitrogen Dioxide (NO ₂) µg/M ⁵	Ozone (O₃) µg/M [°]	Mercury (Hg) μg/M²
	8 Permissible it (TWA for 24 hrs.)	100	60	80	80	100	N.A.
1.	03/05/2021	63.4	27.0	15.7	19.6		-
2.	07/05/2021	73.1	30.2	20.4	25.5		_
з.	10/05/2021	72.7	27.1	18.4	23.0		_
4.	13/05/2021	68.0	22.0	17.1	21.4		_
5.	21/05/2021	71.7	32.0	13.8	17,3		_
6.	25/05/2021	58.0	22.9	15.3	19.1	16.2	BDL
7.	28/05/2021	68.3	26.5	19.5	24.4		
Aver	age	67.9	26.8	17.2	21.5		_

Analysis Method Reference: SPM - IS: 5182 (Part 4), 1999, PM₁₀ - IS: 5182 (Part 23), 2006, PM₂₅- Guidelines by CPCB (Vol-1), **SO**₇ - IS: 5182 (Part 2), 2001, **NO**₈ - IS: 5182 (Part 6), 2006, Hg: AAS by VGA Method -3112 B APHA 22 Edison & Hg: 2 ppbO3: IS - 5182 (Part 9) 2009Ozone BDL limit: 5 µg/m3

le.

(Authorized Signatory)



White House Near GILD GI Office, Char Raste, Van H396 195, Gujarat, Inde Ptions : +11 290 2432066 / 2425610 Empil : responso@uertJal Webste : www.uertJa

MoSF&CC (GOI) Recognized Environmenter Telephony under the BPA-1966 (1201,2020 (e) 17 00,2028)		Septonized Environmento 1on - [Sisth a dialo - 11]	ISO 1900 : 2010 Centred Compony	 GO 43501 JOLS Geliñed Company
	Monthly Average F Ambient Air Quality Mo	and a Province of the second se		
Name and Address of Client	: M/s. Adaní Power (N Village: Tunda & Sirac Tal. Mundra, Dist.: Ku GUJARAT – 370 435.	cha,		
Month of Monitoring	: May - 2021			
Name of Location	: Village Kandagara			
ID No.	: URA/ID/A-21/05/00	2		

			Concentration in Ambient Air (µg /m³)							
Sr. No.	Sampling Date	РМ₁₀ µg/M⁵	PM _{2.5} μg/M ³	Sulphur Dioxide (SO ₂) µg/M ³	Nitrogen Dioxide (NO ₂) μg/M ³	Ozone (Os) μg/M ⁵	Mercury (Hg) µg/M ³			
	B Permissible t (TWA for 24 hrs.)	100	60	80	80	100	N.A.			
1.	03/05/2021	68.1	28.4	21.5	26.6					
2.	07/05/2021	62.6	22.1	17.0	22.3					
з.	10/05/2021	63.8	20.5	14.3	17.7					
4.	13/05/2021	55.4	22.2	23.1	28.6					
5.	21/05/2021	70.2	32.4	15.4	18.2					
6.	25/05/2021	63.5	23.2	17.2	20.4	20.7	BDL			
7.	28/05/2021	65.6	26.8	14.8	18.5					
Avera	ge	64.2	25.1	17.6	21.8		-			

Remork: Calibrated equipment & instruments were used during monitoring & analysis of above identified sample.

Analysis Method Reference: SPM-15: 5182 (Part 4), 1999, PM₁₀-15: 5182 (Part 23), 2006, PM_{7.5}- Guidelines by CPCB (Vol-1), SD₇-15: 5182 (Part 2), 2001, NO₈-15: 5182 (Part 6), 2006, Hg: AAS by VGA Method -3112 B APHA 22 Edison & Hg: 2 ppb O3: IS - 5182 (Part 9) 2009Ozone BDL limit: 5 µg/m3

(Authorized Signatory)



White House Neer G I D.C. Office, Char Resta, Vept- 396, 195, Oujerat, India. Phone : -81 268 2433866 / 2425610 Email response@uertic Website rwww.uert.ht

T

oEFSCC (GC)1 Report 201 Invitation of controls index for FFA-1986 (1201 2020 to 17.03 2023)	OCHNAST At credited (A Consultant - Organization	CFCB Retogrized Environmental Auditor (Schodul 0-11)	190 9991 : 2010 Certified (Company	ISO 45001: 2018 C+ Ted Conton y
	Monthly Ave Ambient Air Qua	erage Report lity Monitoring		
Name and Address of Client	: M/s. Adani P o Village: Tunda Tal. Mundra, I GUJARAT – 37	Dist.: Kutch.		
Month of Manitoring	: May - 2021			
Name of Location	: Village - Wand	ih		
ID No.	: URA/ID/A-21/	/05/003		

: URA/ID/A-21/05/003

I

Concentration in Ambient Air (µg /m³) Sr. Sampling Sulphur Nitrogen PM₁₀ PM_{2.5} No. Date Ozone (O₃) Mercury Dioxide (SO₂) Dioxide (NO₂) µg/M⁵ дg/M³ µg/M⁵ **(Hg)** µg/М³ μg/M³ $\mu g/M^3$ **GPCB** Permissible Limit (TWA for 24 100 60 80 80 100 N.A. hrs.) 03/05/2021 70.7 34.9 16.3 _ 20.31. 07/05/2021 59.9 30.2 22.1 27.1 2. -----10/05/2021 66.0 25.6 24.4 29.5 3. ----13/05/2021 79.3 30.4 18.6 22.Z 4. --74.9 21/05/2021 3Z.1 16.75. 19.5 ---25/05/2021 85.9 35.7 18.225.7 24.3 б. BDL 28/05/2021 68.6 31.7 20.6 24.6 7. _ 72.2 31.5 19.6 24.1 Average

Remork: Calibrated equipment & instruments were used during monitoring & analysis of above identified sample.

Analysis Method Reference: SPM - IS: 5182 (Part 4), 1999, PM₂₀ - IS: 5182 (Part 23), 2006, PM_{2.5}- Guidelines by CPCB (Vol-1), SO₂ - IS: 5182 (Part 2), 2001, NO₈ IS: 5182 (Part 6), 2006, Hg: AAS by VGA Method -3112 B APHA 22 Edison & Hg: 2 ppb O3: IS - 5182 (Part 9) 2009Ozone BDL limit: 5 µg/m3

(Authorized Signatory)



Winte House Near G.I.D.C. Office, Cher Rasta, Vapi - 395 195, Gujarat, Jada. Fhone : ≁91 260 24359567 2/25510 -me Intersonse@ue4.in, Website : www.ueir.m

EF&CC (G/C) Recognized Invitoimments commy vide: the EFA-1986 (12.01.2020 to 17.03.2020			ISD 9004 (2013) Certified Company	ISO ASCOL 201 Cerified Compon		
	<u>Monthly Av</u> Ambient Air Qua	erage Report ality Monitoring				
Name and Address of Client	: M/s. Adani Power (Mundra) Ltd. Village: Tunda & Siracha, Tal. Mundra, Dist.: Kutch. GUJARAT – 370 435.					
Month of Manitaring	: May - 2021					
Name of Location	: Nr.20 MLD PI	ant				
ID No.	: URA/ID/A-21	/05/004				

			/m³)				
Sr. No.	Sampling Date	РМ16 µg/M ³	РМ25 μв/М ³	Sulphur Dioxide (SO ₂) µg/M ³	Nitrogen Dioxide (NO ₂) µg/M ³	Ozone (O₃) μg/M³	Mercury (Hg) µg/M ³
	C8 Permissible Limit TWA for 24 hrs.)	100	60	80	80	100	N.A.
1	19/05/2021	73.8	29.6	18.4	25.3	21.7	BDL
Averag	je	73.8	29.6	18.4	25.3	21.7	BDL

Remark: Calibrated equipment & instruments were used during monitoring & analysis of above identified sample.

Analysis Method Reference: SPM - IS: 5182 (Part 4), 1999, PM₁₀ - IS: 5182 (Part 23), 2006, PM_{2.5}- Guidelines by CPCB (Vol-1), SO₂ - IS: 5182 (Part 2), 2001, NO₈ - IS: 5182 (Part 6), 2006, Hg: AAS by VGA Method -3112 B APHA 22. Edison & Hg: 2 ppb O3: IS - 5182 (Part 9) 2009Ozone BDL limit: 5 μg/m3

(Authorized Signatory)



MeDiACC (GOI) Recognized Environmented	GC NARH According FIA	GNC) Recognized Environmenta	50 - 2011 : 2015	ISC 4500 2015
Rebacks under the SPA-1785 (1201-2020) to 17.602025;	Consultant - Organization	A USING - (Schledolle-111	Co 1956 Comproy	Certified Company

Monthly Average Report Ambient Air Quality Monitoring

Name and Address of Client	:	M/s. Adani Power (Mundra) Ltd. Village: Tunda & Siracha, Tal. Mundra, Dist.: Kutch. GUJARAT – 370 435.
Month of Monitoring	:	May – 2021

Name of Location : Nr. Shantiniketan - 1

iD No.

: URA/ID/A-21/05/005

			Co	ncentration in A	mblent Air (µg /	'm³)	
Sr. No.	Sampling Date	PM _{añ} µg/M ⁸	PM2.5 µg/M ⁸	Sulphur Dioxide (SO ₂) µg/M ³	Nitrogen Dioxide (NO ₂) µg/M ²	Ozone (O _s) μg/M ⁹	Mercury {Hg) µg/M ³
GI	°CB Permissible Limit (TWA for 24 hrs.)	100	60	80	80	100	N.A.
1	19/05/2021	60.2	23.6	16.7	22.3	19.4	BDL
Avera	age	60.2	23.6	16.7	22.3	19.4	BDL

Remark: Calibrated equipment & instruments were used during monitoring & analysis of above identified sample.

Analysis Method Reference: SPM - IS: 5182 (Part 4), 1999, PM₃₀ - IS: 5182 (Part 23), 2006, PM₂₅- Guidelines by CPCB (Vol-1), SO₂ - IS: 5182 (Part 2), 2001, NO₈ - IS: 5182 (Part 6), 2006, Hg: AAS by VGA Method -3112 B APHA 22 Edison & Hg: 2 ppb O3: IS = 5182 (Part 9) 2009Ozone BDL limit: 5 μg/m3

(Authorized Signatory)



White House Noon G.U.U.C. Of cell Char Resta, Vapi - 296, 195, (Sujarat, India, Phone : ++11 269, 2423(1957, 2425610) Empil : response @uortub, Websre : www.jeljin

MoEF&CC (RC) Realognized - Invitor mention Lancevicy and all the PA-1986 (1201-2080 to 17.03-2083)			ISO AUD 2013 Cer Ted Compony	ISO - 4500 (2018) GHCH: CH (2017		
		verage Report Juality Monitoring				
Name and Address of Client	Village: Tur Tal. Mundra	 M/s. Adani Power (Mundra) Ltd. Village: Tunda & Siracha, Tal. Mundra, Dist.: Kutch. GUJARAT = 370 435. 				
Month of Monitoring	: June - 2021					
Name of Location	: Village - Sin	acha				
ID No.	: URA/ID/A-	21/06/001				

			Con	centration in A	mbient Air (µ g /	m³)	
Sr. No.	Sampling Date	Р М 10 µg/M ³	РМ _{2.9} µg/М ³	Sulphur Dioxide (SO ₂) µg/M ⁵	Nitrogen Dioxide (NO ₂) µg/M ²	Ozone (O3) µg/M ³	Mercury (Hg) µg/M ³
	B Permissible it (TWA for 24 hrs.)	100	60	80	80	100	N.A.
1.	04/06/2021	67.2	25.5	17.8	21.4		
2.	08/06/2021	69.1	29.8	15.5	22.3		
з.	11/06/2021	71.9	26.9	20.5	24.8	13.2	BDL
4.	13/06/2021	62.0	22.2	19.2	23.2		_
5.	18/06/2021			Rain	ı Fall		
6.	22/06/2021	61.0	29.2	17.4	20.9		-
7.	25/06/2021	54.8	17.3	21.6	26.2		-
8.	29/06/2021	50.9	21.0	21.6	26.2		-
Aver	age	62.4	24.6	19.1	23.6		

Analysis Method Reference: SPM - IS: 5182 (Part 4), 1999, PM₂₀ - IS: 5182 (Part 23), 2006, PM_{2.5}- Guidelines by CPCB (Vol-1), SO₂ - IS: 5182 (Part 2), 2001, NO₈ - IS: 5182 (Part 6), 2006, Hg: AAS by VGA Method -3112 B APHA 22 Edison & Hg: 2 ppbO3: IS – 5182 (Part 9) 2009Ozone BDL limit: 5 µg/m3

(Authorized Signatory)



White House Near G.I.D.C. Office: Char Rosta, Vap - 392 195, Gojarat, India, Phone : 191 262 24329367 2425610 Email: response@juert.in/Website : www.cent.in/

MoEFACC (GC) Recognized Environmental Isonintory and the FRA-ISSA (ISA) 9790 in 12/8 9393;	CO44ABET Aptited led EA Consummed Cogonisation	G-CORecepterd investmental Audition (Schedule III)	150 900° mila Catlind Camacay	ISO - 48001 - 2010 Contract Company
	Monthly Aver Ambient Air Qualit			
Name and Address of Client	: M/s. Adani Pov Village: Tunda & Tal. Mundra, Di GUJARAT – 370	st.: Kutch.		
Month of Monitoring	: June - 2021			
Name of Location	: Village Kandag	<u>jara</u>		
ID No.	: URA/ID/A-21/0	6/002		

			G	oncentration in A	mbient Air (µg / r	n³)	
Sr. No.	Sampling Date	PM₁₀ µg/M⁵	РМ_{2.5} µg/M ³	Sulphur Dioxide (SO ₂) µg/M ⁹	Nitrogen Dioxide (NO ₂) µg/M ³	Ozone (O3) µg/M ³	Mercury (Hg) µg/M ³
	B Permissible it (TWA for 24 hrs.)	100	60	80	80	100	N.A.
1.	04/06/2021	69.7	25.6	20.7	21.8		_
2.	08/06/2021	53.1	21.7	19.8	17.9		
з.	11/06/2021	61.3	23.2	15.3	19.4	17.2	BDL
4.	15/06/2021	77.3	32.6	20.7	28.8		
5.	18/06/2021			Rair	ı Fall		
6.	22/06/2021	60.2	24.4	17.5	21.6		
7.	25/06/2021	65.2	18.7	16.8	19.9		
8.	29/06/2021	63.5	22.7	16.8	23.9		
Avera	age	64.3	24.1	18.2	21.9		

Remark: Calibrated equipment & instruments were used during monitoring & analysis of above identified sample.

Analysis Method Reference: SPM-15: 5182 (Part 4), 1999, PM₁₀-15: 5182 (Part 23), 2006, PM₂₅- Guidelines by CPC8 (Vol-1), SO₂-15: 5182 (Part 2), 2001, NO₂-15: 5182 (Part 6), 2006, Hg: AAS by VGA Method -3112 B APHA 22. Edison & Hg: 2 ppb O3: IS - 5182 (Part 9) 2009O2one BDL limit: 5 µg/m3

10

(Authorized Signatory)



White House Near G.I.D.C. Office, Char Rosta, V≿pi - 396, 195, Gujarat, India, Phone : - 31,260,2423986 (2425810 En al responsa@uert.in Websile : www.uer in

MoEF2CC (GOI) Recognized Environmented Externoly under the ##4-3%6 (19.0) 2020 to (2.02023)	
	Monthly Average Report Ambient Air Quality Monitoring
Name and Address of Client	: M/s. Adani Power (Mundra) Ltd. Village: Tunda & Siracha, Tai. Mundra, Dist.: Kutch. GUJARAT 370 435.
Month of Monitoring	: June - 2021
Name of Location	: Village - Wandh

ID No.

: URA/ID/A-21/06/003

			C	oncentration in A	mblent Air (µg /r	m³)	
Sr. No.	Sampling Date	PM10 μg/Μ²	PM _{2.5} μg/M [°]	Sulphur Dioxide (SO ₂) µg/M ³	Nitrogen Dioxide (NO ₂) µg/M ⁵	Ozone (O₃) µg/M ^{.)}	Mercury (Hg) yg/M
	8 Permissible It (TWA for 24 hrs.)	100	60	80	80	1 00	N.A.
1.	04/06/2021	78.0	36.0	21.3	22.1		
2.	08/06/2021	83.6	42.1	20.6	23.9		
3.	11/06/2021	79.5	37.7	22.9	25.3	Z1.4	BOL
4.	15/06/2021	70.6	33.3	17.1	24.0		
5.	18/06/2021			Rain	ı Fall		
6.	22/06/2021	61.3	31.8	17.7	23.5		
7.	25/06/2021	60.9	29.8	19.1	26.4		
8.	29/06/2021	63.3	33.6	Z1.5	25.3		
Avera	age	71.0	34.9	20.0	24.4		-

Remark: Calibrated equipment & instruments were used during monitoring & analysis of above identified sample.

Analysis Method Reference: SPM - I5: 5182 (Part 4), 1999, PM₃₀ - I5: 5182 (Part 23), 2006, PM_{2.5}- Guidelines by CPCB (Vol-1), SO₂ - IS: 5182 (Part 2), 2001, NO₂ - IS: 5182 (Part 6), 2006, Hg: AAS by VGA Method -3112 B APHA 22 Edison & Hg: 2 ppb O3: IS - 5182 (Part 9) 2009Ozone BDL limit: 5 μg/m3

(Authorized Signatory)



White House Near GJ D G, Ottloa, Gher Hesta, Vapi - 346 165, Gujarar, India Phone : +91 262 24339667 2425810 Email : response@uer_n_Website : vww.uertun

MoBF&CC (GCI) Recognized Environmenta applicative reality Hell Med 20,000 to 20,000			- Accreation FA ni - Organization	GPCBRecognized Auditor (Sch			ISC 4500 20 Co 1955 Con (41
			Aonthiy Aver ient Air Quali	rage Report ty Monitoring			
Name	and Address of Client	V Te	1 /s. Adani Pov illage: Tunda J al. Mundra, Di WARAT – 370	ist.: Kutch.	.td.		
Monti	of Monitoring	: Ju	ine - 2021				
Name	of Location	: N	r.20 MLD Plar	nt			
ID No.		: U	RA/1D/A-21/(06/004			
			Conc	entration In A	nblent Alr (µş	(/m³)	
Şr. No.	Sampling Date	РМ10 μg/M ³	РМ 2.5 µg/M ³	Sulphur Dioxide (SO ₂) µg/M ⁵	Nitrogen Dioxide (NO ₂) µg/M ³	Ozone (Os) μg/M ⁵	Mercury (Hg) µg/M ³
GPCB Permissible Limit (TWA for 24 hrs.)		100	60	80	80	100	N.A.

 1
 24/06/2021
 70.9
 26.7
 17.9
 21.4
 18.9
 BDL

 Average
 70.9
 26.7
 17.9
 21.4
 18.9
 BDL

 Bemark: Calibrated equipment & instruments were used during monitoring & apalysis of above identified.

Remark: Calibrated equipment & instruments were used during monitoring & analysis of above identified sample.

Analysis Method Reference: SPM - IS: 5182 (Part 4), 1999, PM₂₀ - IS: 5182 (Part 23), 2006, PM₂₀- Guidelines by CPCB (Vol-1), SO₂ - IS: 5182 (Part 2), 2001, NO₆ - IS: 5182 (Part 6), 2006, Hg: AAS by VGA Method -3112 B APHA 22 Edison & Hg: 2 ppb O3: IS - 5182 (Part 9) 2009Ozone BDL limit: 5 μg/m3

(Authorized Signatory)



White Louse Naar G I.D.C. O‴ ce, Char Rasta. Vep − SS6 195, Gujaral, India. Phone , 191 260 24259867 2425610 Emettinesponse∭ue.Lin Websila , www.cert.in

MorzáCC (CD) – Rodoghized – Environitisht Educidov under ne CA 1995 (120-2020 to 17.00.5)	a GC N Q Con	ABH Accorditod ala utanti Organitza en	GND Recognized uniformicated As of IG (Schedule-11)	ISO 9001 2013 Confloti Company	ISO 13001-2018 Centres Company
	Ar	Monthly Ave			
Name and Address of Client	:	M/s. Adani Po Village: Tunda Tal. Mundra, D GUJARAT – 3 70	Dist.: Kutch.		

Month of Monitoring : June - 2021

Name of Location : Nr. Shantiniketan - 1

ID No.

: URA/ID/A-21/06/005

			Concentration in Ambient Air (µg / m³)					
Sr. No.	Sampling Date	ΡΜ 10 μg/M ⁷	ΡΜ 25 μg/M ⁹	Sulphur Dioxide (SO ₇) μg/M ³	Nitrogen Dioxide (NO ₂) µg/M ⁹	Ozone (O ₃) μg/M ⁹	Mercury (Hg) µg/M ³	
G	CB Permissible Limit (TWA for 24 hrs.)	100	60	80	80	100	N.A.	
1	24/06/2021	61.4	22.1	14.7	19.6	17.8	BDL	
Aver	age	61 .4	22.1	14.7	19.6	17.8	BDL	

Remark: Calibrated equipment & instruments were used during monitoring & analysis of above identified sample.

Analysis Method Reference: SPM - IS: 5182 (Part 4), 1999, PM₁₀ – IS: 5182 (Part 23), 2006, PM₂₅- Guidelines by CPCB (Vol-1), **SO**₂ - IS: 5182 (Part 2), 2001, NO₈ - IS: 5182 (Part 6), 2006, Hg: AAS by VGA Method -3112 B APHA 22 Edison & Hg: 2 ppb **O3**: IS = 5182 (Part 9) 2009Ozone BDL limit: 5 μg/m3

UniStar Environment & Research Labs Pvt. Ltd.

F.

(Authorized Signatory)



White House Near G.I.D.C. Office, Char Rosta, Vapi - 393-195, Gujerat, India, Phore : 191-263-2433966 / 2425810 Email : response@uert.in Wabsite : www.ucrt.in

QCI NASE Accredited HA Consultant Organization	GPC5 Recognized Environmental A UCI from (Signe dial e-13)	SO - 9031 : 2015 Ea titleo Compriny	\$0 - 7900 t 20 a Certiled Campany
Village: Tunda Tal. Mundra, C	& Siracha, Dist.: Kutch.		
: July - 2021			
: Village - Sirach	la		
	Consultant Organization Monthly Ave Ambient Air Qua : M/s. Adani Po Village: Tunda Tal. Mundra, C GUJARAT – 37 : July - 2021	Consultant Organization Aud for (Sorradore-11) Monthly Average Report Ambient Air Quality Monitoring : M/s. Adani Power (Mundra) Ltd. Village: Tunda & Siracha, Tal. Mundra, Oist.: Kutch. GUIARAT – 370 435. : July - 2021	Consultant Organization Auditor (Sofebole-11) Earnes Company Monthly Average Report Ambient Air Quality Monitoring : M/s. Adami Power (Mundra) Ltd. Village: Tunda & Siracha, Tal. Mundra, Oist.: Kutch. GUIARAT = 370 435. :

ID No. ;

: URA/ID/A-21/07/001

			Con	centration in A	mbient Air (µg /	m³)			
Sr. No.	Sampling Date	РМ ₃₀ µg/M ³	PM _{z,s} µg/M ³	Sulphur Dioxide (SO ₂) µg/M ³	Nitrogen Dioxide (NO ₂) µg/M ³	Ozone (O₃) μg/M²	Mercury (Hg) µg/M ³		
	B Permissible it (TWA for 24 hrs.)	100	60	80	80	100	N.A.		
1.	02/07/2021	61.6	26.6	17.3	22.7				
2,	06/07/2021	42.8	15.9	10.5	19.5				
з.	09/07/2021	51.3	19.3	13.1	16.3	11.6	BDL		
4.	13/07/2021		1						
5.	16/07/2021								
6.	20/07/2021		n _:-	F -11					
7.	23/07/2021		Kain	i Fall					
8.	27/07/2021								
9.	30/07/2021								
Avera	age	51.9	20.6	13.7	19.5				

Analysis Method Reference: SPM - IS: 5182 (Part 4), 1999, PM₁₀ - IS: 5182 (Part 23), 2006, PM_{2.5}- Guldelines by CPCB (Vol·1), **SO**₂ - IS: 5182 (Part 2), 2001, NO₈ - IS: 5182 (Part 6), 2006, Hg: AAS by VGA Method -3112 & APHA 22 Edison & Hg: 2 ppbO3: IS = 5182 (Part 9) 2009Ozone BDL limit: 5 µg/m3

×.

(Authorized Signatory)



White Louse Near G. .C.C. Office: Char Rasta Vapi - 596 195. Gujarat, India Phone . +91 260 24359867 2425610 Fmtill : response@uert.in: Webs. # . www.cart.in

Т

H-400 (00) – Kontegniste – Hivitor Marti kratov under Se E14 1993 (1201 2020 tr.1703 20) -	
	Monthly Average Report Ambient Air Quality Monitoring
Name and Address of Client	: M/s. Adani Power (Mundra) Ltd. Village: Tunda & Siracha, Tal. Mundra, Dist.: Kutch. GUJARAT – 370 435.
Month of Monitoring	: July - 2021
Name of Location	: Village Kandagara
ID No.	: URA/ID/A-21/07/002

		Concentration in Ambient Air (µg /m³)							
Sr. No.	Sampling Date	ΡΜ10 μ8/Μ ⁰	PM25 µg/M²	Sulphur Dioxide (SO ₂) µg/M ²	Nitrogen Dioxide (NO2) µg/M ³	Ozone (O ₃) pg/M ³	Mercury (Hg) μg/M ^s		
	8 Permissible it (TWA for 24 hrs.)	100	60	80	80	100	N.A.		
1.	02/07/2021	44.2	15.6	11.8	17.4				
2,	06/07/2021	63.2	21.7	18.0	21.9				
з.	09/07/2021	59.5	23.2	15.3	18.5	15.8	BDL		
4.	13/07/2021			1					
5.	16/07/2021								
6.	20/07/2021		B.	ain Fall					
7.	23/07/2021		The second se						
S .	27/07/2021								
9.	30/07/2021								
Avera	ige	55.6	20.2	15.0	19.3				

Remark: Calibrated equipment & instruments were used during monitoring & analysis of above identified sample.

Analysis Method Reference: SPM– IS: 5182 (Part 4), 1999, PM₁₀– IS: 5182 (Part 23), 2006, PM_{2.5}- Guidelines by CPCB (VoF-1), SO₂– IS: 5182 (Part 2), 2001, NO_X– IS: 5182 (Part 6), 2006, Hg: AAS by VGA Method -3112 B APHA 22 Edison & Hg: 2 ppb O3: IS – 5182 (Part 9) 2009Ozone BDL limit: 5 μg/m3

(Authorized Signatory)



While House Noar GUUUG Office, Cher Rasta, Vaci - 399-195, Oujerst, India, Phone : +91-281-24336167-2425610 Email : response@uerLin, Website : www.ierLin

MoEF&CC (GCt) Recognized Environmento Jacontropy Indentito He-1986 (1910) 2020 to 17 03:2023	
	Monthly Average Report Ambient Air Quality Monitoring
Name and Address of Client	: M/s. Adani Power (Mundra) Ltd. Village: Tunda & Siracha, Tal. Mundra, Dist.: Kutch. GUJARAT – 370 435.
Month of Monitoring	: July - 2021
Name of Location	: Village - Wandh
ID No.	: URA/ID/A-21/07/003

	Sampling Date		Ci	oncentration in A	mbient Air (µg /r	n ³)		
Sr. No.		PM₁₀ μg/M³	PM₂s μg/M²	Sulphur Dioxide (SO ₂) µg/M ³	Nitrogen Dioxide (NO2) µg/M ⁵	Ozone (O₃) µg/M²	Mercury (Hg) µg/M ³	
	8 Permissible t (TWA for 24 hrs.)	100	60	80	80	100	N.A.	
1.	02/07/2021	61.1	26.0	16.5	17.6			
Ζ.	05/07/2021	53.8	22.1	13.6	20.8	-		
3.	09/07/2021	70.6	30.7	18.2	24.0	18.3	BOL	
4.	13/07/2021							
5.	16/07/2021							
6.	20/07/2021		D	ain Fall				
7.	23/07/2021		K4	300 F20				
8.	27/07/2021							
9.	30/07/2021							
Avera	age	61.8	26.3	16.1	20.8		-	

Remark: Calibrated equipment & instruments were used during monitoring & analysis of above identified sample.

Analysis Method Reference: SPM IIS: 5182 (Part 4), 1999, PM₁₀ IIS: 5182 (Part 23), 2006, PM₂₅- Guidelines by CPCB (Vol-1), SO₂ - IS: 5182 (Part 2), 2001, NO₈ - IS: 5182 (Part 6), 2006, Hg: AAS by VGA Method - 3112 B APHA 22. Edison & Hg: 2 ppb O3: IS – 5182 (Part 9) 2009Ozone BDL limit: 5 μg/m 3

18 -

(Authorized Signatory)



	GPDB botograpd Environmenter A od Tonin (Sich e outbin)	SIC - 9001 : 2015 Certified Company	15 Y = 45001 , 2018 Co 1855 Conjara
: M/s. Adani Po	wer (Mundra) Ltd.		
*			
GUJARAT – 37	0 435.		
: July - 2021			
: Nr.20 MLD Pla	nt		
	Consultant Organization Monthly Ava Ambient Air Qual : M/s. Adani Po Village: Tunda Tal. Mundra, D GUJARAT – 37 : July - 2021	Monthly Average Report Ambient Air Quality Monitoring Monthly Average Report Ambient Air Quality Monitoring M/s. Adani Power (Mundra) Ltd. Village: Tunda & Siracha, Tal. Mundra, Dist.; Kutch. GUJARAT – 370 435.	Monthly Average Report Sellive Company Monthly Average Report Ambient Air Quality Monitoring : M/s. Adami Power (Mundra) Ltd. Village: Tunda & Siracha, Tal. Mundra, Dist.; Kutch. GUJARAT – 370 435. : : July - 2021

ID No. : URA/ID/A-21/07/004

		Concentration in Ambient Air (µg /m³)							
Sr. No.	Sampling Date	ΡΜ 10 μg/M²	РМ25 µg/M ³	Sulphur Dioxide (SO ₂) µg/M ³	Nitrogen Dioxide (NO2) μg/M ³	Ozone (O₃) µg/M`	Mercury (Hg) µg/M ²		
	B Permissible Limit TWA for 24 hrs.)	100	60	80	80	100	N.A.		
1	07/07/2021	60.5	26.1	15.8	20.3	20.4	BDL		
Averag	je	60.5	26.1	15.8	20.3	20.4	BDL		

Remark: Calibrated equipment & instruments were used during monitoring & analysis of above identified sample.

Analysis Method Reference: SPM - IS: 5182 (Part 4), 1999, PM₁₀ - IS: 5182 (Part 23), 2006, PM₂₅- Guidelines by CPCB (Vol-1), **SO**₂ - IS: 5182 (Part 2), 2001, NO_X - IS: 5182 (Part 6), 2006, Hg: AAS by VGA Method -3112 B APHA 22 Edison & Hg: 2 ppb **O3**: IS - 5182 (Part 9) 2009Ozone BDL limit: 5 µg/m3

(Authorized Signatory)



White House Naal G I.D.C. Office, Char Rasla. Vep' - 396 195, Gujatal, India. Phone : +91 250 2/23956 / 2425610 Fine In response@ueit.in Websits . www.ceit.in

ModALCO (COI) Recognized Environmental	GC-NAREF According FIA	GPD: Recognized Invironmental	1920 - 9001 +2013	SO – ksoci : 2018
Experience under the UPA (994 (120, 2020 to 1720, 203)	Consultant - Crgar Ferror	Autoine - (Scheidluie-11)	Certilled Company	Cer TediCompony
	Monthly Ave			

Amblent Air Quality Monitoring

Name and Address of Client	:	M/s. Adani Power (Mundra) Ltd.
		Village: Tunda & Siracha,
		Tal. Mundra, Dist.: Kutch.
		GUJARAT - 370 435.

Month of Monitoring : July - 2021

Name of Location Nr. Shantiniketan - 1 :

ID No.

: URA/ID/A-21/07/005

		Concentration in Ambient Air ($\mu g / m^3$)								
Sr. No.	Sampling Date	ΡΜ ω με/Μ²	PM ≿s μg/M²	Sulphur Dioxide (SO ₂) μg/M ³	Nitrogen Dioxide (NO2) µg/M ⁵	Ozone (O ₃) µg/M ³	Mercury (Hg) µg/M ³			
GI	PCB Permissible Limit {TWA for 24 hrs.}	100	60	80	80	100	N.A.			
1	07/07/2021	53.0	21.2	13.9	22.4	16.4	BDL			
Aver	age	53.0	21.2	13.9	22.4	16.4	BDL			

Remark: Calibrated equipment & instruments were used during monitoring & analysis of above identified sample.

Analysis Method Reference: SPM - IS: 5182 (Part 4), 1999, PM₁₀ - IS: 5182 (Part 23), 2006, PM₂₃- Guidelines by CPCB (Vol-1), SO₂ - 15: 5182 {Part 2}, 2001, NO₈ - 15: 5182 {Part 6}, 2006, Hg: AAS by VGA Method -3112 B APHA 22 Edison & Hg: 2 ppb O3: I5 – 5182 (Part 9) 2009Ozone BDL limit: 5 μg/m3

(Authorized Signatory)



White House Near C.I. T.C. Office, Char Rossa, Vapi - 386 195, Gujarat, India, Phone , +91 X80 2433865 (2426310 Eprail : response@uetUn, Webeite : www.uerum)

1

MoEF&CC (GC) - knowing/sed - kny rommeric physicity urganity LFA 1986 (1980) 2003 b 1773 909	SCHAR- Appended PA CPD/Recognonterviour and BC 5000 (2015) 190 (4601 (2016) Consume Organization Auditor (Schreidulik- II) Certied Company Cented Company
	Monthly Average Report Amblent Air Quality Monitoring
Name and Address of Client	: M/s. Adani Power (Mundra) Ltd. Village: Tunda & Siracha, Tal. Mundra, Dist.: Kutch. GUJARAT - 370 435.

Month of Monitoring ; August - 2021

Name of Location : Village - Siracha

ID No.

: URA/ID/A-21/08/001

	Sampling Date	Concentration in Ambient Air (µg /m³)								
Sr. No:		PM₂₀ μg/M²	РМ _{ал} µg/М ³	Sulphur Dloxide (SO ₂) μg/M ³	Nitrogen Dioxide (NO₂) µg/M³	<mark>Ozone (O</mark> 3) μg/M ³	Mercury (Hg) µg/M ²			
	B Permissible it (TWA for 24 hrs.)	100	60	80	80	100	N.A.			
1 .	03/08/2021	52.9	17.4	14.2	16.7					
2.	06/08/2021	56.9	20.7	12.0	15.2	-				
3.	10/08/2021	50.5	22.2	17.2	21.5					
4.	13/08/2021	52,4	22.5	15.0	18.9					
5.	17/08/2021	57.4	25.9	12.7	16.4					
6.	20/08/2021	61.1	23.2	10.5	13.9	13.7	BDL			
7.	24/08/2021	70.7	21.6	15.7	17.2					
8.	27/08/2021	63.2	20.5	13.8	19.4					
o. Avei		58.1	21.8	13.9	17.4					

Analysis Method Reference: SPM - IS: 5182 (Part 4), 1999, PM₁₀ - IS: 5182 (Part 23), 2006, PM₂₅- Guidelines by CPCB (Vol·1), SO₂ - IS: 5182 (Part 2), 2001, NO₈ - IS: 5182 (Part 6), 2006, Hg: AA5 by VGA Method -3112 B APHA 22 Edison & Hg: 2 ppbO3: IS - 5182 (Part 9) 2009Ozone BDL limit: S μg/m3

(Authorized Signatory)



While House Near G.I.O.C. Ottlad, Char Rasta, Vapi - 596 1(%, Guparal, India Phone : +91 260 2423986 / 2/ 25510 Email response@uerLin Weesite ...www.uerun

I.

I.

MoBHACC (GCI) Repairized Environments appraising a Gentre Man 1956 (12,01 WW) to 7,03,202	a (XCHACT A) orsofied dA GPC6 Recognized Livé uniterral (SCHACT A) Orsofied dA GPC6 Recognized Livé uniterral (SCHACT A) Contraction (SCHACT A) CONTRACT A) CONTRACT A) CONTRACT A) CONTRACT A) CONTRACT A) CO
	Monthly Average Report Amblent Air Quality Monitoring
Name and Address of Client	 M/s. Adani Power (Mundra) Ltd. Village: Tunda & Siracha, Tal. Mundra, Dist.: Kulch. GUJARAT – 370 435.
Month of Monitoring	: August - 2021
Name of Location	: Village - Kandagara
ID No.	: URA/ID/A-21/08/002

		Concentration in Amblent Air (µg /m³)							
Sr. No.	Sampling Date	PM ₃₀ μg/M ²	ΡΜ ≿s μg/M ³	Sulphur Dioxide (SO ₂) µg/M ⁸	Nitrogen Dioxide (NO ₂) µg/M ⁹	Ozone (O 3) µg/M ⁹	Mercury (Hg) µg/M ⁵		
	B Permissible it (TWA for 24 hrs.)	100	6D	80	80	100	N.A.		
1.	03/08/2021	54.9	17.1	16.5	20.2				
2.	06/08/2021	60.1	23.9	11.2	14.6		-		
3,	10/08/2021	55.1	19.2	14.8	18.5				
4.	13/08/2021	\$6.4	22.3	12.7	15.3		-		
5.	17/08/2021	\$2.7	24.4	17.6	20.8				
6.	20/08/2021	60.5	23.3	13.5	16. 9	17.4	BDL		
7.	24/08/2021	64.8	21.0	10.2	13.5				
8,	27/08/2021	72.2	28.3	12.7	20.3				
Average		59.6	22.4	13.7	17.5				

Remark: Calibrated equipment & instruments were used during monitoring & analysis of above identified sample.

Analysis Method Reference: SPM– IS: 5182 (Part 4), 1999, PM₁₀– IS: 5182 (Part 23), 2006, PM_{2.5}- Guidelines by CPCB (Vol-1), SO₂– IS: 5182 (Part 2), 2001, NO₂– IS: 5182 (Part 6), 2006, Hg: AAS by VGA Method -3112 B APHA 22 Edison & Hg: 2 ppb O3: IS ~ 5182 (Part 9) 2009Ozone BDL limit: 5 μg/m3

(Authorized Signatory)



Watte House Near O I.U.C. Office, Char Ras A, Vapi - 398 195, Crijarat, Indië, Phone - +011 280 24338(%) (2425810 Email 1 resubree @Juert.in Wabette : www.uert.in

WUEFSCO (GO) Reportived Environmental Jocombay under the Phan 1986 (12,01 Woylds 17,03 97%)	OCENASE: Accredited BA GMCD Recognized Environment Consultant Organization Aurd/Toxin [Sighter Cuttor: 1]	BO - 9661 : 2015 Cei Fest Compony	66 43001 : 2018 Cer Teil Compony
	Monthly Average Report Ambient Alr Quality Monitoring		
the set of the set of Client	M/s. Adani Power (Mundra) Ltd.		

Name and Address of Client	: M/s. Adani Power (Mundra) Lto Village: Tunda & Siracha, Tal. Mundra, Dist.: Kutch. GUJARAT – 370 435.

Month of Monitoring : August - 2021

Name of Location : Village · Wandh

10 No.

: URA/ID/A-21/08/003

	Sampling Date	Concentration in Amblent Air (µg /m³)						
Sr. No.		ΡΜ 10 μg/M ⁰	ΡΜ15 μg/M ⁵	Sulphur Dioxide (SO2) µg/M ⁵	Nitrogén Dioxide (NO ₂) µg/M ³	Ozone (O₃) μg/M³	Mercury (Hg) µg/M ⁸	
GPCB Permissible Limit (TWA for 24 hrs.)		100 60		30	80	100	N.A.	
1.	03/08/2021	55.3	29.7	19.3	18.5			
2.	06/08/2021	64.9	31.4	21.2	24.6			
3.	10/08/2021	68.5	28.7	20.4	23.1			
4.	13/08/2021	59.8	32.8	13.0	15.7			
5.	17/08/2021	60.7	34.3	14.9	20.6			
6.	20/08/2021	68.5	31.1	15.7	22.2	20.2	BDL	
7.	24/08/2021	72.2	28.6	17.6	19.8			
в.	27/08/2021	63.4	20.5	15.2	22.3			
Aver		64.2	29.6	17.3	20.9			

Remark: Calibrated equipment & instruments were used during monitoring & analysis of above identified sample.

Analysis Method Reference: SPM - IS: 5182 (Part 4), 1999, PM₁₀ - IS: 5182 (Part 23), 2006, PM₂₃. Guidelines by CPCB (Vol-1), SO₂ - IS: 5182 (Part 2), 2003, NO₂ - IS: 5182 (Part 6), 2006, Hg: AAS by VGA Method 3112 B APHA 22 Edison & Hg: 2 ppb O3: IS – 5182 (Part 9) 2009Ozone BDL limit: 5 μg/m3

ias.

(Authorized Signatory)



White House Near C U.D.C. Ciffue, Char Rasiz Vebi - 366 195 (Cujarat, Invia, Phone : +91 260 2463966 / 2425610 Emell : rosponee@uar..n. Website : vavvuert.in

.

MaEF&CC (CC), Reubigh act Environment Iobu ole y unext the SPA-1986 (1201,222) to 17.0.0202	nl GCIA-ABL(AwredingteA GACBDecographic unformanic) ISO AND 100-5 100 ASCC1 2016 S Consultant Cryonization Aug/tion (Some duile 11) Centier Company Centier Company
	Monthly Average Report Ambient Air Quality Monitoring
Name and Address of Client	: M/s. Adani Power (Mundra) Ltd. Village: Tunda & Siracha, Tal. Mundra, Dist.: Kutch. GUJARAT – 370 435.
Month of Monitoring	: August 2021

Name of Location : Nr.20 MLD Plant

1D No.

: URA/ID/A-21/08/004

T		Concentration in Ambient Air (µg /m³)						
Şr. No.	Samplink vare	РМ 10 µg/М ³	PM25 µg/M²	Sulphur Dioxide (SO ₂) µg/M ⁰	Nitrogen Dioxide (NO ₂) µg/M ⁵	О zone (О₃) µg/M ⁹	Mercury (Hg) μg/M ³	
	B Permissible Limit TWA for 24 hrs.)	100	60	80	80	100	N.A.	
1	11/08/2D21	63.4	24.0	13.9	22.1	21.9	BDU	
Avera	ge and a second	63.4	24.0	13.9	22.1	21.9	BDL	

Remark: Calibrated equipment & instruments were used during monitoring & analysis of above identified sample.

Analysis Method Reference: SPM - IS: S182 (Part 4), 1999, PM₂₀ - IS: 5182 (Part 23), 2006, PM_{2.5} - Guidelines by CPCB {Vol-1}, SO₂ - IS: 5182 {Part 2}, 2001, NO₈ - IS: 5182 {Part 6}, 2006, Hg: AAS by VGA Method -3112 B APHA 22 Edison & Hg: 2 ppb O3: IS - 5182 (Part 9) 2009Ozone BDL limit: 5 μg/m3

(Authorized Signatory)



White House Near GJ, TJC, Othee, Ghar Rasta, Vapi - 386 1997 Bujatar, India. Phone : +91 260 245-1966 / 2425510 Email : response@uert.in Website : vww.uert.in

MoEF&CC (GC) Recognized Environment Laboratory under the His (Web) 2002/2014 / 2020/0		GPC5 Recognized Environmento A utilitation (Sicilitational Definition)	ISC – 9001 : 2015 Cer if yo Company	ISC 45001 2019 Co40leo Compriny
	Monthly Ave			
	Ambient Air Quali			
Name and Address of Client	: M/s. Adani Por Village: Tunda -	wer (Mundra) Ltd. & Siracha,		

Tal. Mundra, Dist.: Kutch. GUJARAT – 370 435.

Month of Monitoring : August 2021

Name of Location : Nr. Shantlniketan - 1

ID No. : URA/ID/A-21/08/005

Şr. Nç.		Concentration in Ambient Air (µg /m³)						
	Sampling Date	PM ₂₀ µg/M ³	ΡΜ₂₅ μg/Μ³	Sulphur Dioxíde (SO2) µg/M ³	Nitrogen Diaxide (NO2) µg/M ³	Ozone (Os) μg/M ^s	Mercury (Hg) µg/M ⁸	
GI	PCB Permissible Limit {TWA for 24 hrs.}	100	60	80	80	100	N.A.	
1	11/08/2021	56.2	19.8	12.1	19.7	18.5	BÐL	
Aver	age	56.2	19.8	12.1	19.7	18.5	BDL	

Remark: Calibrated equipment & instruments were used during monitoring & analysis of above identified sample.

Analysis Method Reference: SPM - IS: 5182 (Part 4), 1999, PM₁₀ - IS: 5182 (Part 23), 2006, PM₂₅- Guidelines by CPCB (Vol-1), SO₂ - IS: 5182 (Part 2), 2001, NO₂ - IS: 5182 (Part 6), 2006, Hg: AA5 by VGA Method -3112 B APHA 22 Edison & Hg: 2 ppb O3: IS – 5182 (Part 9) 2009Ozone BDL limit: 5 μg/m3

(Authorized Signatory)



White House Near G 1.D.C. Office, Char Rasta, Vap - 296 195, Gujarat, India, Phone : 493 260 242(3)867 (242567) Emell , response@uerl.in, Website : www.uort.in

.

rAGEF2CC (GOI) Recognized Environment Tobornoly under the SPA-1785 (1201-2020 to 17.03.202		SPCB Recognized Environmenta AUGHER - [Schedules11]	ISCALLSOCTIONS Conflictionspory	30 – 48001 : 2018 Cortlas Company
	Monthly Aver Ambient Air Quali			
Name and Address of Client	: M/s. Adani Pov	wer (Mundra) Ltd.		

Name and Address of Client	: M/s. Adani Power (Mundra) Ltd. Village: Tunda & Siracha, Tal. Mundra, Dist.: Kutch. GUJARAT – 370 435.
Month of Monitoring	: September - 2021

Name of Location : Village - Siracha

ID No.

: URA/ID/A-21/09/001

		Concentration in Ambient Air (µg /m ⁹)								
Sr. No.	Sampling Date	РМ 10 µg/M ³	PM₂s µg/M²	Sulphur Dioxíde (SO ₂) µg/M ³	Nitrogen Dioxide (NO ₂) µg/M ³	Ozone (Os) µg/M ⁵	Mercury (Hg) μg/M ³			
	B Permissible it (TWA for 24 hrs.)	100	60	80	80	100	N.A.			
1.	01/09/2021		1.0							
z .	05/09/2021									
З.	18/09/2021		Rain	nfall						
4.	12/09/2021						_			
5.	15/09/2021						_			
6.	17/09/2021	53.6	22.2	10.2	13.4	14.5	BDL			
7.	21/09/2021	49.2	18.7	13.7	17.2		_			
8.	26/09/2021		D-1-		_					
9.	29/09/2021		Rair		_					
Aven	age	51.4	20.5	12.0	15.3		_			

Analysis Method Reference: SPM - IS: 5182 (Part 4), 1999, PM₁₀ - IS: 5182 (Part 23), 2006, PM₂₅- Guidelines by CPCB (Vol-1), SO₂ - IS: 5182 (Part 2), 2001, NO₃ - IS: 5182 (Part 6), 2006, Hg: AAS by VGA Method -3112 B APHA 22 Edison & Hg: 2 ppbO3: IS – 5182 (Part 9) 2009Ozone BDL limit: 5 μg/m3

(Authorized Signatory)



Willie House Near G.I.D.C. Office, Char Res.s, Vebl - 396 195 (Cujeret, India, Phone 1 -- 81 260 24335667 2425610 Email: response@ueit.in_Website : www.ueit.ir

MoEf&CC	100 L	Recog	D ES T	Enviror	ner ul	Q
saccionary (ndrs tic	HFA 954	1 2013	690 K 27	C3 2022)	C

CI-NABET	Accredited IIA	
onsu prol	Counterfor	

GPC3 Recognizes Billionnivelul Austron (Schodulie-11)

\$31, 9001 (2015) Cariboa Company. 150 4900 2015 CertFed Concorn

M	onthly Average Report
Ambi	ent Air Quality Monitoring

1

Name and Address of Client : M/s. Adani Power (Mundra) Ltd. Village: Tunda & Siracha, Tal. Mundra, Dist.: Kutch. GUJARAT - 370 435.

Name of Location

 Village - Kandagara 5

ID No.

: URA/ID/A-21/09/002

			Ce	oncentration in A	mblent Air (µg /r	n³)	
Sr. No.	Sampling Date	PM ₁₀ µg/M³	PM _{2.5} μg/M ³	Ozone (O₃) μg/M ⁹	Mercury (Hg) μg/M ⁹		
	B Permissible It (TWA for 24 hrs.)	100	60	80	80	100	N.A.
1.	01/09/2021				1. Tax		
2.	05/09/2021				1		
3.	18/09/2021		R	ainfall			-
4.	12/09/2021						_
5.	15/09/2021						_
6.	17/09/2021	58.0	23.6	12.8	15.3	16.4	BDL
7.	21/09/2021	43.7	19.9	10.2	13.5		
8.	26/09/2021		P	ainfall			
9.	29/09/2021		r.				
Avera	age	50.8	21.8	11.5	14.4		-

Remark: Calibrated equipment & instruments were used during monitoring & analysis of above identified sample.

Analysis Method Reference: SPM-IS: 5182 (Part 4), 1999, PM₁₀-IS: 5182 (Part 23), 2006, PM₂₅ - Guidelines by CPCB (Vol-1), SO₂-IS: 5182 (Part 2), 2001, NO₂-IS: 5182 (Part 6), 2006, Hg: AAS by VGA Method -3112 B APHA 22 Edison & Hg: 2 ppb O3: IS - 5182 (Part 9) 2009Ozone BDL limit: 5 µg/m3

123

(Authorized Signatory)



While House Naer G I.D.C. Office, Char Reeta, Vkp1-396 135 Gujarat India. Phone: +91 280 2483866 (2125310 Creat: response@part in Website "www.uerLin

M: 578CC (GOI) Recognized Environmental Toherology under the SPA(1968/12/01.2020 of 7/03.2020)		NeBH eccluditor FA autorit i Organization	SPUB Kessgrivet Fastanne (*) Auditer (Scheduse 11)	180 - 900 il: 2015 Cer fied Compony	so asoci pris Calified Concervi
	A	Monthly Aver nbient Air Qualit	and the second second		
Name and Address of Client	:	M/s. Adani Pov Village: Tunda 8 Tal. Mundra, Dis GUJARAT – 370	st.: Kutch.		

Month of Monitoring	: September - 2021
---------------------	--------------------

Name of Location

ID No.

Village Wandh

:

URA/ID/A-21/09/003 :

			Concentration in Ambient Air (µg /m³)									
Sr. No.	Sampling Date	РМ₁₀ µg/M ³	PM _{2.5} μg/M ²	Sulphur Dioxide (SO ₂) µg/M ²	Nitrogen Dioxide (NO ₂) µg/M ³	Ozone (O ₃) µg/M ³	Mercury (Hg) µg/M ⁸					
	B Permissible It (TWA for 24 hrs.)	100	60	80	80	100	N.A.					
1.	01/09/2021	24	1.1		-		_					
2.	05/09/2021				4		_					
3.	18/09/2021		R	ainfall			_					
4.	12/09/2021						_					
5.	15/09/2021						_					
б.	17/09/2021	66.4	30.8	15.3	20.7	19.7	BDL					
7.	21/09/2021	51.8	21.6	14.6	16.8							
8.	26/09/2021		B									
9.	29/09/2021		R									
Averi	age	59.1	26.2	15.0	18.8							

Remark: Calibrated equipment & instruments were used during monitoring & analysis of above identified sample.

Analysis Method Reference: SPM - IS: 5182 (Part 4), 1999, PM₁₀ - IS: 5182 (Part 23), 2006, PM_{2.5}- Guidelines by CPCB (Vol-1), \$02 - IS: 5182 (Part 2), 2001, NO_X - IS: 5182 (Part 6), 2006, Hg: AAS by VGA Method -3112 B APHA 22 Edison & Hg: 2 ppb O3: IS - 5182 (Part 9) 2009Ozone BDL limit: 5 pg/m3

(Authorized Signatory)



White House Near GJ.D.C. Office, Char Rasta, Vapil 1396-165, Gujarat India, Phone : --01-260-2463936 / 2425610 Email: response@uerLin Website : www.uerLin

ioBF200 (GC) — Repogn acciency under the BFA 1994)		ibi Addredited LIA eni i Giganization	GPC5 Recognized Auroliticatio (Sis		40 - 2001 (2015 Certified Contoury	150 4500 : 20 Co 1965 Compo		
			Aonthly Avera ient Air Qualit					
Name and Address	of Client	V Ti	1/s. Adani Pow illage: Tunda & al. Mundra, Dis WARAT – 370-	a Siracha, st.: Kutch.	td.			
Month of Monitori	ng	: S	eptember - 202	21				
Name of Location		: Nr.20 MLD Plant						
ID No.		; U	RA/ID/A-21/0	9/004				
-			Conce	entration in Ar	nblent Air (j	ug / m³)		
Sr. Sampling No.	; Date	РМ 10 µg/M ²	Ρ Μ 25 μ _Β /Μ ⁹	Sulphur Dioxide (SO ₂) µg/M ³	Nitrogen Dioxide (NO ₂) µg/M ²	Ozone (Ο₃) μġ/M²	Mercury (Hg) µg/M ³	
GPCB Permissible (TWA for 24 h		100	60	80	80	100	N.A.	

 1
 18/09/2021
 60.2
 27.8
 13.8
 18.9
 14.8
 BDL

 Average
 60.2
 27.8
 13.8
 18.9
 14.8
 BDL

Remark: Calibrated equipment & instruments were used during monitoring & analysis of above identified sample.

Analysis Method Reference: SPM - I5: 5182 (Part 4), 1999, PM₁₀ - I5: 5182 (Part 23), 2006, PM₂₅ Guidelines by CPCB (Vol-1), SO₂ - IS: 5182 (Part 2), 2001, NO₄ - IS: 5182 (Part 6), 2006, Hg: AAS by VGA Method -3112 B APHA 22 Edison & Hg: 2 ppb O3: IS - 5182 (Part 9) 2009Ozone BDL limit: 5 μg/m3

(Authorized Signatory)



White House Nee 1G.I.E.C. O'lice, Char Rasta, Vapi - 395 195 (Gujarat, Jacia, Phone : +91 260 2/ 53366 / 2425610 Emotil : response@Jert.in, Website , www.uert.in

MoEF&CC (GOI) Recognized Environments		CFCR Potogrifed Environmental	ISO 19001 : 2013	50 - 15001 - 2010
(obtralory under the SPA-1285 (12.0), 2020 to (M.0), 20, 20		Auditor ((Schoolafor) ()	Cernfod Company	Certified Company
	Monthly Aver Amblent Air Qualit			

Name and Address of Client	:	M/s. Adani Power (Mundra) Ltd.
		Village: Tunda & Siracha,
		Tal. Mundra, Dist.: Kutch.
		GUJARAT - 370 435.

Month of Monitoring	:	September - 2021
---------------------	---	------------------

Name of Location : Nr. Shantiniketan - 3

ID No. : URA/ID/A-21/09/005

	Sampling Date	Concentration in Ambient Air (µg /m³)							
Sr. No.		ΡΜ _{τυ} μg/M ³	PM _{2.5} µg/M ³	Sulphur Dioxide (SO ₂) μg/M ³	Nitrogen Dioxide (NO ₂) µg/M ⁵	Ozone (O3) µg/M²	Mercury (Hg) µg/M ³		
G	CB Permissible Limit (TWA for 24 hrs.)	100	60	80	80	100	N.A.		
1	18/09/2021	54.4	Z2.3	12.7	16.7	13.2	8DL		
Aver	age	54.4	22.3	12.7	16.7	13.2	BDL		

Remark: Calibrated equipment & Instruments were used during monitoring & analysis of above identified sample.

Analysis Method Reference: SPM - IS: 5182 (Part 4), 1999, PM₁₀ - IS: 5182 (Part 23), 2006, PM₂₅- Guidelines by CPCB (Vol-1), SO₂ - IS: 5182 (Part 2), 2001, NO₄ - IS: 5182 (Part 6), 2006, Hg: AAS by VGA Method -3112 B APHA 22 Edison & Hg: 2 ppb O3: IS - 5182 (Part 9) 2009Ozone BDL limit: 5 µg/m3

(Authorized Signatory)



					_			
				TEST REPOR				
Task Das	and Black	LIPA (2		IT AIR MON	eport issue Da	ta	2000	/2021
Sample l	ort No.:		1/09/A-AP001 D/A-21/0 9 /001	- No	epon issue ba	UE .	Jana	72021
	Add. of Custon		dan) Power (Mi	ndrai I tri				
	NGG. DI COSTON		:: Tunda & Sirach		ra. Dist.: Kutch	. GUJARAT -	370 435	
lates of	Sampling:	17/09/			ate of Testing			/2021
	A Procedure:		Suideline					•
	of Sampling /		Village - Si	racha				
*			Used for Monito					
Instru	ment id No.	Instrume		and the second s	Number	Cali. D	ate	Next Cali. Date
UERL//	AIR/RØS/24	Respirable D	ust Sampler	2345-0	ТВ-20 12	02/08/2	2021	01/08/2022
				1039-D	TC-2012			
	AIR/FPS/30	Fine Particula	· · ·		TL-2012	02/08/2	2021	01/08/2022
>	General Samp		g Observation a					
Sr. No.	Description		Unit	of measurem	ent		Observation	
1.	Monitoring Duration			h			24	
2.	Flow Rate of				m³/mln		-	1.22
3.	Volume of Air Sampled for PM to			² m			1756	
4.		r Sampled for PP	M2.8	m ^a		-	24.04	
5.	Flow Rate for				L/min		-	0.2
6.		r Sample for Gas			L			288
2			Ing testing: Tem	ip.: 25 ± 5 °C,	Relative Hu	midity: 4D to	50%	
نز ماه م	Test Paramete		11-74	Denuit	Barraia	-7-1-1-1	-	
Sr. No.	lest	Parameter	Unit	Result		sible Limit NAAQMS)		Test Method
ì .	Particulata M	latter. (PM ₁₀)	µg/m'	53.6		100	15	5 - 5182 , Part - 23
2.		latter. (PMLs)	µg/m²	22.2		60		JERL/AIR/SOP/11
3.	Salphur Diox		με/m²	10.7	-	80		5 – 5182, Part – 2
4.	Nitrogen Dio		με/m ⁴	13.4		50	_	5 - 5182, Part - 6
5.	Carbon Mon		mg/m ^a	1.03		4.0		- 5182, Part - 10
б.	Ozone		µg/M ⁸	14.5		180	-	S – 5182, Part – 9
7.	Ammonia		wg/m°	<70		400		JERL/AIR/SOP/05
8.	Lead		µg/m [×]	<0.50	_	1.0	15	5-5182, Part - 22
9.	Nickel		ng/m³	<1.0		20	15	5 · 5182, Part – 22
10.	Arsenic		ng/m ⁵	<1.0		6.0	15	5 – 5182, Part – 22
11.	Benzene		με/m ^s	<1.0		5.0	_	5 – 5182, Part – 11
	Benzo pyren		ng/m²	<0.1		1.0	19	5-5182, Part - 12

Remarks:

Opinion & Interpretation (if required):

****** End of Report ******

Checked By:

Nikunj D. Patel (Chemist) Page No.: 1 of 1

Authorized By:

Jaivik S. Tandel (Manager - Operations) UERL/AIR/F-05/05



White House Near S L3 C. Office: Char Raste Vect - 346 195 (Gujeret, India Phone : +91 360 24339667 2425610 Email: rosponsziguer in Wahstel: www.uet.in

		_		1		_			
					EST REPOR				
Test Ren	iort No.:	10	PA/71/	VAIVIDICIV	T AIR MON	eport issue		30/09/2021	
Sample				A-21/09/002	1		Butt		
	Add. of Custon			ani Power (Mur	ndral Itd.				
			•	•	•	ra, Dist.: Ku	itch. GUIARAT – 37	0 435.	
Dates of	Sampling:	1	7/09/20	021	Da	ate of Testi	ng	20/09/2021	
Sarnplin	Protedure:	C	PCB Gu	idelin e					
Location	of Sampling/	Monitoring		Village - Ka	ndagara				
*	Details of Mas	ster Instrum	ient Us	ed for Monitor	ing				
Instru	ment Id No.	Inst	rument	Name	Serial I	Number	Cali. Date	e Nex	t Cali. Dəte
UERL//	AIR/RDS/25	Respira	ble Dus	t Sampl e r		TA-2013	02/08/202	21 01	/08/2022
						TJ-2012			
	AIR/FPS/41			e Sampler		10-2013	03/08/20:	21 02	/08/2022
>	General Samp			Observation as					
Sr. No.	Description			Ur	nit of meas	arement		rvation	
1.	Monitoring Duration			h			24		
2.	Flow Rate of PMm			m³/m	In	and set of the set of	24		
3.		Volume of Air Sampled for PM16				, m,			786
4.	Volume of Al		or PM ₂	.5	m ³				4.04
5.	Flow Rate for					L/mi	n		0.2
6.	Volume of Ai								288
Č			s durin	<u>e testing:</u> Temp	1.: 25 1 5 4,	Relative	Hurnidity: 40 to 50	776	
÷ 40	Test Paramete	Parameter		Unit	Result	P	ermissible Limit	Tach	Method
Śr. No.	resc	Parameter		Unit	Result		s per NAAQMS)	Test	
1.	Particulate N	latter (PM)	(c)	μg/m²	58.0		100	15 - 518	2, Part - 23
Z.	Particulate N		-	µg/m ³	23.6		60	-	IR/SOP/11
3.	Sulphur Diox		,	με/m ^s	12.8		80		2, Part - 2
4.	Nitrogen Dio		_	μg/rn ^s	15.3		80		2, Part - 6
5.	Carbon Mon			mg/m ^a	0.85		4.0		2. Part – 10
6.	Ozone			μ <u>ε</u> /M ³	16.4		180	IS 518	2, Part – 9
7.	Ammonia			us/m ^s	<20		400	UERE/A	IR/SOP/05
8.	Lead			με/m ^s	<0.50		1.0	15-5182	2, Part – 22
9.	Nickel			ng/m ^o	<1.0		20	15-5183	2, Parl – 22
10.	Arsenit			ng/m³	<1.0		6.0		2, Part – 22
11.	Benzene			µe/m ^s	<1.0		5.0		2, Part – 11
12.	Benzo pyren	e		ng/m ^a	<0.1		1.0	15-518	2, Part - 12

Remarks:

Opinion & Interpretation (if required):

Checked By:

Nikunj D. Patel (Chemist) Page No.: 1 of 1

****** End of Report ******

Authorized By:

Jaivik S. Tandel (Manager - Operations) UERL/AIR/F-05/05



White House Kear G. J.C. Clince, Clist Rasia Vapi - 096 205. (5 ijaral, rodia Phone : +91 200 24238067 2425610 Email : response)@uart.n. Websita : www.te1.in

	Τ			
HENT AIR MON			A the second	
	eport Issue Dat	e	30/09/2021	
13 				
[Mundra) Ltd. acha, Tal. Mundr	ra, Dist.: Kutch.	GUJARAT - 3	70 435.	
Dé	ate of Testing		20/09/2021	
- Wandh				
nitoring				
Serial N	umber	Cali. Date	e Next Call. Da	
1745-DT/ 1139 DT.		02/08/202	21 01/08/2022	
125-DTC		03/08/202	21 02/08/2077	
in as per CPC6 Gi				
	t of measurem	ent	Observation	
	h		74	
-	m³/min		1.26	
	m³		1814	
-	۰۰۰ ۲۱۳		24.04	
-	L/min		0.2	
	L		288	
remp.: 25 ± 5 °C,		ridity: 40 to 5		
Result		sible Limit NAAQMS)	Test Method	
66.4		100	i5 - 5182, Part - 23	
30.8		60	UERL/AIR/SOP/11	
15.3		60	IS - 5182, Part - 2	
20.7		80	IS - 5182, Part - G	
1.10		4.0	IS - 5182, Part 11	
19.7		180	IS - 5182, Part - 9	
<20		400	UERI/AIR/SOP/05	
<0.50		1.0	IS = 5182, Part = 2	
<1.0		20	IS - 5182, Part – 2	
<1.0		6.0	IS - 5182, Part - 2	
<1.0		5.0	IS-5182, Part-1:	
<0.1		1.0	IS = 5182, Part = 13	
ilorin	<0.1 R Standard		<0.1 1.0 g Standard.	

Opinion & Interpretation [if required]:

Checked By:

Nikunj D. Patel (Chemist) Page No.: 1 of 1

****** End of Report ******

Authorized By:

Jaivik S. Tandel (Manager - Operations) UERL/AIR/F-05/05



White House Notar GUD C. Office, Char Reeta, Vopi - 546 195, Gujarat Tope Phone : –91 260 24338167 (242:6)10 mail : response@uctlin Webote : www.en.m

_					_	_		
				IEST REPOR				
est Rec	wrt No.:	URA/21	/09/A-AP004		aport Issue Date	30/09/202	1	
ample			A-21/09/004			100,001202	-	
	Add. of Custon	ier M/s. Ad	ani Power (Mu		ra, Dist.: Kutch, GLUA	.RAT - 370 435		
ates of	Sampling:	18/09/2			ate of Testing	20/09/202		
amplin	g Procedure:	CPCB Gi	uideline					
	i of Sampling / I	-	Nr.20 MLD					
· >	Details of Mas	ter Instrument U						
	ment Id No.	instrumen				Call. Date		all. Date
	AIR/RDS/03	Respirable Du		3355-	DTB-2008	2/08/2021		9/2022
	AIR/FPS/06	Fine Particula		-		2/08/2021	01/08	8/2022
7	General Samp	ling / Monitoring	Observation as					
r. No.		Description		Unit c	of measurement	0	bservation	1
1.	Monitoring D				h		24	
2.	Flow Rate of				ni ^a /min		1.22	
3.	Volume of Air Sampled for PM ₃₀			m ¹		1756		
4.		Sampled for PM:	2.5		m²		24.04	
5.	Flow Rate for Gas			U/min		0.2		
6. >		r Sample for Gas I Conditions dur h	a tartian 1 am	a · 26 + 6 00	L Relative Humidity:	40 +a 50W	288	
2	Test Paramete		ig testing; rem	p 2515-C,	Relative Harmorty.	40 10 50%		
ir. No.	-	Parameter	Linit	Result	Permissible Limi (As per NAAQMS		est Metho	d
1 .	Particulate M	atter. (PMLp)	pg/M ²	60.2	100	-	5182, Part	- 23
2.	Particulate M		₩R/M ³	27.8	60		RL/AIR/SOP	
З.	Svlphur Dioxi	de	μg/M³	13.8	80	15-	5182, Part	:- 2
4.	Nitrogen Dio		μg/M [*]	18.9	80		- 5182, Part	
5.	Carbon Mone	oxide	mg/m ^a	1.13	4.0		5182, Part	
Б.	Ozone		µR/M ⁴	14.6	180		-518Z, Parl	
7.	Ammonia		μg/m ³	<20	400		RL/AIR/SOP	-
8.	Lead		μg/m³	<0.50	1.0		5182, Part	
9.	Nickel		ng/m ³	<1.0	20		5182, Part	
10.	Arsenic		^e m\sn	<1.0	6.0		5182, Parl	
11.	Benzene Benze purepa		μg/m³ ng/m³	<1.0	5.0		5182, Part 5182, Part	
12.	Benzo pyrene			<0.1	1.0	- 21	5182, Part	- 12
Note: 1	NAAQIMS: Natio	: inal Ambient AIT (lmit:1¦ Hg: 0.001	Quality Monitor	ing Standard		13-	5182, Part	- 12

Checked By:

Nikunj D. Patel (Chemist) Page No.: 1 of 1

****** End of Report *****

Authorized By:

Jaivik S. Tandel (Manager - Operations) UERL/AIR/F-D5/D5



White House Near G I.C.C. Office, Char Resta, Vept-396 195 Oujerst, India. Phone 1-91 260 2433966 / 2425610 small_instance@ueitio_Websiteli.www.uertin

McCIACO (GOI) Recognized Anvironmental Euclore of version line EPA-1956 (12.01.2020 lo 17.03.2023)

Page No.: 1 of 1

QCI NABLI Addred Fol-Convertent - Organization

GPC: Retagnized Environmental Augustavi (Cathedule-11)

4SO (900) (2015) ISO 45001 (2018) Certified Cempany (Call Fed Control v

			_	EST REPOR	-				
			•	T AIR MÓN					
	ort No.:		/09/A-AP005	Re	port Issue Dat	e	30/09/202	22	
Sample I			/A-21/09/005						
Name &	Add. of Custor		lani Power (Mu Tunda & Sirach:		a, Dist.: Kutch,	GUJARA	AT - 370 435	5.	
Dates of	Sampling:	LB/09/2			te of Testing		20/09/202		
	g Procedure:	CPCB G				-			
	of Sampling /		Nr. Shantin	iketan - 1					
		ster Instrument U							
	nent ki No.	Instrument		Serial N	umber	Cal	l. Date	Next Cali. Date	
UERL//	AIR/RD5/27	Respirable Dus	t Samples	1751-DT 1142-DT		02/0	8/2021	01/08/2022	
LIERL (AIR/FPS/50	Fine Particulat	e Samoler	129 DT		03/0	8/2021	02/08/2022	
>		ling / Monitoring	the second se			0010	.,		
5r. No.		Description			f measuremer	nt		Observation	
1.	Monitoring 1				h	-	-	24	
2.	Flow Rate of				m [#] /min			1.25	
3,		ir Sampled for PM	10		m'	_		1800	
4.		ir Sampled for PM			m ⁵			24.04	
5.	Flow Rate to			L/min				0.2	
6 .		ir Sample for Gas		L		-	288		
~ ~		al Conditions durin	ng testing: Tem	p.: 25 ± 5 ℃,	Relative Hun	nidity: 4	0 to 50%	200	
Sr. No.	1	Parameter	Ųnit	Result	Permissible (As per NA)			Test Method	
1.	Particulate N	Aalter. (PMac)	μg/M ⁵	54.4	100	-	IS -	- 5182, Part - 23	
2.	Particulate N	Aatter, (PM ₂₅)	µg/M°	22.3	60		LJE	RL/AIR/SOP/11	
3.	Sulphur Diox	ide	μg/M ³	12.7	80		IS	– 5182, Part – 2	
4.	Nitrogen Dio	xide	μg/M ⁵	16.7	80		IS	– 5182, Part 6	
5.	Carbon Mon	oxide	mg/m ⁵	1.09	4.0	_	15-	- 5182, Part - 10	
6.	Ozone		μ <u>α</u> /M ^s	13.2	180		IŞ -	– 5182, Part – 9	
7.	Ammonia		µg/m ³	<20	400		UE	RL/AIR/SOP/05	
8.	Lead		µg/m³	<0.50	1.0		IS -	- 5182, Part - 22	
9.	Nickel		ng/m²	<1.0	20		IS -	- 5182, Part – 22	
10.	Arsenic		ng/m ^s	<1.0	6.0		15 -	- 5162, Part - 22	
11.	Benzene		μg/m ³	<1.0	5.0		IS -	- 5182, Parl — 11	
12.	Benzo pyren	e	ng/m ⁵	⊲0.1	1.0		IS -	5182, Part - 12	
BDL: Be Remark	low Detection	onal Ambient Air (Umit:1) Hg: 0.001							
Opinion	& Interpretat	ion (If required):				_			
Che	cked By:		48 *** *	End of Repor				uthorized By: Elawer	
Milan	nj D. Patel							lvik S. Tandel	
	hemist)						(Mana	ager - Operations	

(Manager - Operations) UERL/AIR/F-05/05



MoHFM(C) (CC) - Kecogrized - Environmental Labor: ory under the L-A 1998 (1901-9069) is 1978 9983		GPC3 Roonghzad Brynchmerial St. Austrian (Saltabal) St. Ce	u poor : 2015 ISA 46001 2015 rithed Company Configer Company
	Monthly Average Stack Monit		
Name and Address of Client	 M/s. Adani Power Välage: Tunda & Si Tal. Mundra, Dist.: GUJARAT – 370 43 	Kutch.	

Month of Monitoring : September 2021

Sr. N Q.	Unit	Date of Monitoring	ID No.	Particulate Matter (mg/Nm³)	Sulphur Dłoxide (mg/Nm³}	Oxide of Nitrogen (mg/Nm³)	Mercury (mg/Nm³)
		GPCB Permissi	ble Limit	SD	600	450	0.03
1.	Unit – 1	18/09/2021	URA/ID/5-21/09/001	33.3	472.8	233.6	BDL
2.	Unit – 2	18/09/2021	URA/ID/S-21/09/002	30.8	453.6	244.7	BDL
з.	Unil – 3	18/09/2021	URA/ID/5-21/09/003	38.1	468.7	251.4	BDL
4.	Unit – 4	30/09/2021	URA/ID/5-21/09/004	32.4	470.2	242.6	BDL
5.	Unit – 5	22/09/2021	URA/ID/5-21/09/005	33.2	519.7	733,3	BDL

Remark: Calibrated instruments were used during monitoring & analysis of above identified sample.

Analysis Method Reference: Particulate Matter – IS 11255(Part 1), Sulphur Dioxide – IS 11255(Part 2), Oxide of Nitrogen IS 11255(Part 7), Mercury – AAS by VGA Method -3112 B APHA 22 Edison.

BDL: Below Detection Limit: Hg: 0.018mg/ Nm³ Note: As per MOEFCC letter CG-DL-E-22102020-222659 dt. 22.10.2020 revised NOx limit

al

(Authorized Signatory)



White Heave Near G.I.D.C. Office, Char Rasta, Vapi - 398, 165, Gujarat, India. Phone: 31263243396872425810 Emeil : response guert in Website : www.uprt.m.

App718.0.0 (200) - Koongrized - Environmental	QCHNARELAccording EA	G108 keopaized usvirannaniat	PO 5001 2018	180 – 4500 ir 2018
Labors on crock the ETA 1984 (120-1000) to 17.0.0.20)	Constrant Organization	Apoil on 178 chedicter 111)	ComPetiOration	Certified Cemaany
	Monthly Average Stack Monit	Parameter and Parameter and Parameter		

Name and Address of Client	:	M/s. Adani Power (Mundra) Limited (APMuL) Village: Tunda & Siracha, Tal. Mundra, Dist.: Kutch. GUIARAT – 370 435.
		GUJARAT - 370 435.

Month of Monitoring

: September - 2021

Sr. No.	Unit	Date of Monitoring	ID No.	Plant Load Capacity (MW)	GPCB Permissible Limit	Particulate Matter (mg/Nm³)
1.	Unit – 1	18/09/2021	URA/ID/S-21/09/001	330	50	33.3
2.	Unit – 2	18/09/2021	URA/ID/S-21/09/002	330	50	30.8
3.	Unit – 3	18/09/2021	URA/ID/5-21/09/003	330	50	38.1
4.	Unit – 4	30/09/2021	URA/ID/S-21/09/004	660	50	32.4
5.	Unil – 5	22/09/2021	URA/ID/S-21/09/005	660	50	33.2

Remark: Calibrated instruments were used during monitoring & analysis of above identified sample.

Analysis Method Reference: Particulate Matter - IS 11255(Part 1), Sulphur Dioxide - IS 11255(Part 2), Oxide of Nitrogen IS 11255(Part 7), Mercury - AAS by VGA Method -3112 B APHA 22 Edison.

BDL: Below Detection Limit: Hg: 0.018mg/ Nm³

al v

(Authorized Signatory)



White Jouse Near G.I.D C. Office, Char Rasta, Vabi - 396 165, Gujarat, India. Phone . +91 230 2433968 / 2425810 Email: response@cert.in: Website : www.uert.in

SD 9001:2015

Collico Conservy

GNDS Recognized Environmental Addition (Signed Director)

100 - 4500 (:20 c Corl heal Company

TEST REPORT (STACK MONITORING)

	14	, , , , , , , , , , , , , , , , , , ,	
Test Report No.	URA/21/09/S-AP001	Report Issue Date	30/09/2021
Sample ID No.	URA/ID/5-21/09/001		
Name & Add. of Customer	M/s. Adani Power (Mundra Village: Tunda& Siracha, Tal GUJARAY – 370 435.	-	
Date of Sampling	18/09/2021	Date of Testing	19/09/2021
Stack Attached to	Unit – 1 (Boiler)	M	
Air Pollution Control Device	Electrostatic Precipitator (E	SP).	
Fuel Used	Imported Coal		

2 Details of Instrument Used for Monitoring

Instrument Id No.	UERL/AIR/SMK/S1		
Instrument Name	Stack Monitoring Kit, VSS1	Serial Number	319, DTE - 14
Calibration Date	01/07/2021	Next Calibration Due On	30/06/2022

¥ General Stack Monitoring Observation

Sr. No.	Description	Unit of measurement	Observation
1.	Stack Height	m	220
2.	Stack Dia	m	5.2
з.	Ambient Temperature	ર	33
4.	Flue Gas Temperature	°C	110
5.	Exit Gas Velocity	m/s	22.6
б.	Capacity (MW)	MW	330
7.	Operating load during monitoring	MW	320

Test Parameter Results

Sr. No.	Test Parameter	Unit of measurement	Result	Permissible Limit	Test Method
1.	Particulate Matter	mg/Nm ⁵	33.3	50	IS 11255 (Part 1)
2.	Sulphur Dioxide	mg/Nm ^s	472.8	600	IS 11255 (Part 2)
З.	Oxide of Nitrogen	mg/Nm ³	233.6	450	IS 11255 (Part 7)
4.	Mercury	mg/Nm ⁵	BDL	0.03	AAS by VGA Method 3112 B APHA 22 Edison

Note: All Monitored Values for So2 and No3 corrected at 6% Oxygen, on Dry Basis.

As per MOEFCC letter CG-DL-E-22102020-222659 dt. 22.10.2020 revised N0x limit

BDL: Below Detection Limit: Hg: 0.018 mg/Nm³

Remarks:

Opinion & Interpretation (If required):

****** End of Report ******

Checked Bv:

Nikunj D. Patel (Chemist) Page No.: 1 of 1

Authorized By:

Jaivik S. Tandel (Manager - Operations) UERL/AIR/F-04/04



White House Near GLO C. Office, Char Bases Vapi 1398 195, Gularat, India Phone: +91 260 2403968 / 24250 00 Email::response@uerun/Website::www.uertun/

MoFFACC (COIL Recognized Environmental Jebord by under the E-9, 1996 [15.01.2020 to 17.08/2026]

AE beforecover TBA A-DD Consultant Organization

GPCS Ecograds Hyterments Auditor (Schedule 14)

50 9001,2015 Certified Contrary

150 45001 2215 To fittee Company

TEST REPORT (STACK MONITORING)

Test Report No.	URA/21/09/S-AP002	Report Issue Date	30/09/2021		
Sample ID No.	URA/ID/S-21/09/002				
Name & Add. of Costomer	M/s. Adani Power (Mundra) Ltd. Village: Tunda& Siracha, Tal. Mundra, Dist.: Kutch. GUJARAT – 370 435.				
Date of Sampling	18/09/2021 Date of Testing 19/09/2021				
Stack Attached to	Unit – 2 Boiler (\$2)				
Air Pollution Control Device	Electrostatic Precipitator (ESP).				
Fuel Used	Imported Coal				

Details of Instrument Used for Monitoring

Instrument Id No. UERL/AIR/SMK/51				
Instrument Name	Stack Monitoring Kit, VSS1	Serial Number	319, DTE - 14	
Celibration Date	01/07/2021	Next Calibration Due On	30/06/2022	

General Stark Monitoring Observation

Sr. No.	Description	Unit of measurement	Observation
1.	Stack Height	m	220
2.	Stack Dia	ń.	5.2
З.	Amblent Temperature	"C	32
4.	Flue Gas Temperature	۹Ç	115
5.	Exit Gas Velocity	m/s	23.1
6.	Capacity (MW)	P/IW	330
Υ.	Operating load during monitoring	MW	315

Test Parameter Results

Sr. No.	Test Parameter	Unit of measurement	Result	Pennissible Limit	Test Method
1.	Particulate Matter	mg/Nm ^a	30.8	50	IS 11255 (Part 1)
2.	Sulphur Dioxide	mg/Nm ²	453.6	600	IS 11255 (Part 2)
З.	Oxide of Nitrogen	mg/Nm ⁴	244.7	450	IS 11255 (Part 7)
4.	Mercury	mg/Nm ⁹	BDL	0.03	AAS by VGA Method - 3112 B APHA 22 Edison

Note: All Monitored Values for So₂ and No₂ corrected at 6% Oxygen, on Dry Basis.

As per MOERCC letter CG-DL-E-22102020-222659 dt. 22.10.2020 revised NOx limit.

BDL: Below Detection Limit: Hg: 0.018mg/Nm³.

Remarks:

120

Opinion & interpretation (if required):

** * ** * End of Report ******

Checked By:

Nikunj D. Patel (Chemist) Page No.: 1 of 1

Authorized By:

Jaivik S. Tandel (Manager - Operations) UERL/AIR/F-04/04



White House Near 0.1 D.C. Office, Char Rasia Vepl - 3%6 195. Guiaral, India Phone : +91 200 2435956 / 2425610 Email::response@uer_in_Website::www.uerLin

GROS Kongazos Revisimental Aulo I pri (Sistiano (Ista)

90 (9001 : 2015 150 43001 2013 Certified Company.

Certified Company

TEST REPORT (STACK MONITORING)

Test Report No.	URA/21/09/\$-AP003	Report Issue Date	30/09/2021			
Sample ID No.	URA/ID/5 21/09/003					
Name & Add. of Customer	M/s. Adani Power (Mundra) Ltd. Village: Tunda& Siracha, Tal. Mundra, Dist.: Kutch. GUJARAT – 370 435.					
Date of Sampling	18/09/2021	18/09/2021 Date of Testing 19/09/2021				
Stack Attached to	Unit – 3 Boiler (\$3)	Unit – 3 Boiler (\$3)				
Air Pollution Control Device	Low Nox Burner [LNB) and Electrostatic Precipitator (ESP).					
Fuel Used	Imported Coal					

Details of Instrument Used for Monitoring ۶

Instrument Id No.			
Instrument Name	Stack Monitoring Kit, VSS1	. Serial Number	319, DTE - 14
Calibration Date	01/07/2021	Next Calibration Due On	30/06/2022

General Stack Monitoring Observation

Sr. No,	Description	Unit of measurement	Observation
1.	Stack Height	m	275
2.	Stack Dia	ព	5.4
з.	Ambient Temperature	26	31
4.	Flue Gas Temperature	સ્	118
5,	Exit Gas Velocity	m/s	23.6
6.	Capacity (MW)	MW	330
7.	Operating load during monitoring	MW	280

For Test Parameter Results

Sr. No.	Test Parameter	Unit of measurement	Result	Permissible Limit	Test Method
1.	Particulate Matter	mg/Nm ³	38.1	50	15 11255 (Part 1)
2.	Sulphur Dioxide	mg/Nm ²	468.7	600	IS 11255 (Part 2)
З.	Oxide of Nitrogen	mg/Nm ³	251.4	450	IS 11255 (Part 7)
4.	Mercury	mg/Nm ^s	BDL	0.03	AAS by VGA Method - 3112 B APHA 22 Edison

Note: All Monitored Values for So₂ and No₂ corrected at 6% Oxygen, on Dry Basis.

As per MOEFCC letter CG-DL-E-22102020-222659 dt. 22.10.2020 revised NOx limit.

BDL: Below Detection Limit: Hg: 0.018mg/Nm²

Remarks:

١Ŀ

Opinion & Interpretation (if required):

Checked By:

Nikunj D. Patel (Chemist) Page No.: 1 of 1

****** End of Report ******

Authorized By:

Jalvik S. Tandel (Manager - Operations) UERL/AIR/F-04/04



White House Near C.I.D.C. Office, Char Rasta, Vepl - 386 195, Gujara., India. Phone : +91 260 2438968 / 2425810 Email : response@uer (n. Webstel, www.uerl.in

> \$0 9001 : 2015 Certifico Company.

GPC5 Recognized Biviorarentel Auditorial (School) (e-11)

150 4500 2018 Certified Company

TEST REPORT (STACK MONITORING)

Test Report No.	URA/21/09/5-AP004	Report Issue Date	04/10/2021		
Sample ID No.	URA/ID/S 21/09/004	URA/ID/S 21/09/004			
Name & Add. of Customer	M/s. Adani Power (Mundra) Ltd.				
	Village: Tunda& Siracha, Tal. Mundra, Dist.: Kutch.				
	GUJARAT - 370 435				
Date of Sampling	30/09/2021	Date of Testing	01/10/2021		
Stack Attached to	Unit – 4 Boller (S4)				
Air Pollution Control Device	Electrostatic Precipitator (ESP).				
Fuel Used	Imported Coal				

j, Details of Instrument Used for Monitoring

Instrument Id No.	UERL/AIR/SMK/51		
Instrument Name	Stack Monitoring Kil, V551	Serial Number	319, DTE - 14
Calibration Date	01/07/2021	Next Calibration Due On	30/06/2022

General Stack Monitoring Observation

Sr. No.	Description	Unit of measurement	Observation
1.	Stack Height	m	275
2.	Stack Dia	m	5.4
З.	Ambient Temperature	°(33
4.	Flue Gas Temperature	20	134
5.	Exit Gas Velocity	ni/s	23.5
б.	Capacity (MW)	MW	330
7	Operating load during monitoring	MW	312

١. Test Parameter Results

Sr. No.	Test Parameter	Unit of measurement	Result	Permissible Limit	Test Method
1.	Particulate Matter	mg/Nm ^{>}	32,4	50	IS 11255 (Part 1)
2.	Sulphur Dioxide	mg/Nm ⁵	470.2	600	JS 11255 (Part 2)
3.	Oxide of Nitrogen	mg/N/m ⁶	742.6	450	IS 11255 (Part 7)
4.	Mercury	mg/№m ³	BDL	0.03	AAS by VGA Method - 3112 B APHA 22 Edison

Note: All Monitored Values for So₂ and No₄ corrected at 6% Oxygon, on Dry Basis.

As per MOEFCC letter CG_DL-E_22102020_222659 dt. 22.10.2070 revised NDx limit

BDL: Below Detection Limit: Hg: 0.018 mg/Nm²

Remarks:

Opinion & Interpretation (if required):

Checked By:

Nikunj D. Patel (Chemist) Page No.: 1 of 1

Authorized By:

Jaivik S. Tandel (Manager - Operations) UERL/AIR/F-04/04

Note: This report is subject to Terms and Conditions mentioned overleaf.

****** End of Report ******



190 900 12011

Certified Company

MOSESCO.		Recognized		
Loherelary a	nadi his	CP-+1206+12.01	.2020 (0.17/03.2028)	-

GCENASE: Accredited BA Consultant Organization CEC8 SetAgreed Environmenta Auditor [Schedule 11]

20 42001 : 2010 Certified Company

TEST REPORT (STACK MONITORING)

		an and a				
Test Report No.	URA/21/09/5-AP005	Report Issue Date	30/09/2021			
Sample ID No.	URA/ID/S-21/09/005					
Name & Add. of Customer	M/s. Adani Power (Mundra) Ltd. Višlage: Tunda& Siracha, Tal. Mundra, Dist.: Kutch. GUJARAT – 370 435.					
Date of Sampling	22/09/2021	22/09/2021 Date of Testing 23/09/2021				
Stack Attached to	Unit – 5 Boller (S5)					
Air Pollution Control Device	Electrostatic Precipitator (E	SP}.				
Fuel Used	Imported Coal					

Details of Instrument Used for Monitoring ۶

Instrument Id No.	UERL/AIR/SMK/S1		
Instrument Name	Stack Monitoring Kit, VS\$1	Serial Number	319, DTE – 14
Cellbration Date	01/07/2021	Next Calibration Due On	30/06/2022

General Stack Monitoring Observation ۶.

Sr. No.	Description	Unit of measurement	Observation
1.	Stack Height	m	275
Ζ.	Stack Dia	m	7.3
3.	Ambient Temporalure	20	33
4.	Flue Gas Lemperature	°C	148
5.	Exit Gas Velocity	m/s	23.2
δ,	Capacity (MW)	NAM	560
7.	Operating load during monitoring	MW	480

24 Test Parameter Results

	rest Parameter neauna				
Sr. No.	Test Parameter	Unit of measurement	Result	Permissible Limit	Test Method
1.	Particulate Matter	mg/Nm ^a	33.2	50	IS 11255 (Part 1)
2.	Sulphur Dioxide	mg/Nm²	519.7	200	IS 11255 (Part 2)
з.	Oxide of Nitrogen	mg/Nm ⁵	233.3	450	IS 11255 (Parl 7)
4.	Mercury	mg/Nm ^s	BDL	0.03	AAS by VGA Method 3112 B APHA 22 Folson

Note: All Monitored Values for Sor and No. corrected at 6% Oxygen, on Dry Basis.

As per MOEFCC letter CG-DL E 22102020-222659 dt. 22.10.2020 revised NOx limit

BOL: Below Detection Limit: Hg: 0.018mg/Nm⁹

Remarks:

Opinion & Interpretation [If required]:

****** End of Report ******

Checked By:

Nikunj D. Patel (Chemist) Page No.: 1 of 1

Authorized By:

Jaivik S. Tandel (Manager Operations) UERL/AIR/F 04/04

Note: This report is subject to Terms and Conditions mentioned overleaf.



MoERCO (CO) Recognized Invinemental Laboratory under the GFA - 966 (12.01 2020 to 17.03 2023)

QCI NAULI Accredited CIA Consument Organization (PC3 Recognized End composic). Auditor (Schedule 11)

15.0 9001 2018 CAllie I Concourge

60 /500 20:5 Confled Company

1.1.2	TEST REPORT	
(STA	CK MONITORING)	

Test Report No.	URA/21/09/S-AP006	Report Issue Date	30/09/2021
Sample ID No.	URA/ID/S-21/09/006		
Name & Add. of Customer	M/s. Adani Power (Mundra Village: Tunda & Siracha, Tai GUJARAT – 370 435.	-	
Fuel Used	Imported Coal		

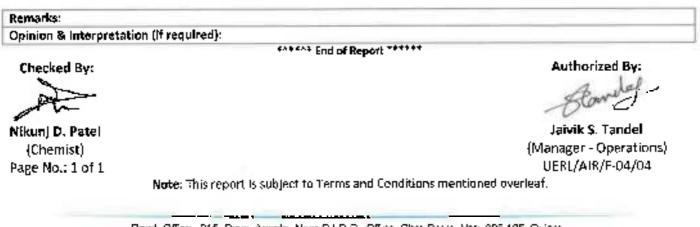
Details of Instrument Used for Monitoring 1

Instrument Name	Flue Gas Analyzer	Serial Number	01902183
Calibration Date	02/01/2021	Next Calibration Due On	01/01/2022

Test Parameter Results ۶.

Unit	Date of Monitoring	Plant Load Capacity (MW)	Plant Load during Monitoring (MW)	CO ₂ Emission %
Unit — 1	18/09/2021	330	320	13.2
Unit–2	18/09/2021	330	315	12.7
Unit-3	18/09/2021	330	280	12.6
Unit – 4	30/09/2021	330	312	13.3
Unit – 5	22/09/2021	660	480	11.6

Note: The flue gas analyzer consists of different sensor and it works on Electrochemical Sensor.



Regd: Office: 215, Roya Arcado, Near GUD.C., Office: Chat Rasta, Vap-396 195, Gujara... Extended Work Office : G.I.C.C., Danej-II, Bharuon, Gujarat, CIN: Bage: 203:01-345 463



White House Near G.J. J.C. Office: Char Rosca. Vapi - 390 195, Gujarat, India. Phone : +91 260 24039887 2425810 Email: rasponse@uerun_Website: www.uerlin

GC VCCI : 2015

Correct Company.

MoEF&CC (COI) Receiption Environmente Tehnniery under the EAA 1916 (12.01.2020 to 17.02.2028)

QC_NAXE Acceptied BA Consultant Cogenization

GPCs Recognized Environmental Audition in [Sighted piech]

30 40001 (2019 Conflict Company

TEST REPORT AMBIENT NOISE LEVEL MONITORING REPORT

Test Report No.:	URA/21/09/AN-AP001	Date of Report:	30/09/2021	
Name & Add. Of Industries	M/s. Adani Power (Mund Village: Tunda & Siracha, T GWARAT – 370 435.			
Sampling Method	IS: 9989: 1981			

Details of Instrument Used for Monitoring ÷ر

instrument id No.	Instrument Name	Serial Number	Cali. Dote	Next Cali. Date
UERL/AIR/STM/09A	Sound Level Meter	24 DTE 2008	23/07/2021	22/07/2022

Date of Monitoring: 15-16.09.2021

Result

			Noise Le	evel dB(A)	
Sr. No.	Location	Sampling Time	Day Time dB(A) 06 am - 10 pm	Sempling Time	Night Time (B A) 10 pm - 06 am Limit 70 dB(A)
			Limit 75 dB(A)		
1.	Nr. LDD Pump House		62.7		61.5
Ζ.	Nr. 20 MLD Plant	15.1	\$1.5	22:50 pm - 00:30 am	59.9
з.	Nr. Pump House		61.1		58.4
4.	Nr. Coal Handiing plant		64.1		61.1
5.	Nr. Gate No.4	11:40 am -	56.0		55.7
6.	Nr. Integrated Ash Silo	13:30 pm	62.3		60.5
7.	Nr. Main Gale		59.5		56.8
8.	Nr. APCH Building		61.0		58.7
9.	Nr. Shantiniketan-i		61.2		59.2
10.	Nr. OHC Building		60.5		59.7

Remark: Calibrated instruments were used during monitoring of above identified sample.

Remarks: Opinion & Interpretation (if required): ****** End of Report ****** Authorized By: Checked By: Jaivik S. Tandel Nikunj D. Patel (Manager - Operations) (Chemist) UFRL/AIR/F-18/03 Page No.: 1 of 1 Note: This report is subject to Terms and Conditions mentioned overleaf.

Rogd, Office ; 215, Royal Arcarte, Near G.I.D.C., Office, Char Rasta, Vaci-396 126, Gujarat, Extended Work Office : G.I.D.C., Dahe RI, Bharuch, Sujarat, CIN: Bage: 204000 3451-65





Report No: - EE/ENV/2021/07/073

Dole: 27/07/2021

ANALYSIS REPORT

(For the Month of July- 2021)

			Sample Details		
Client Details		Somple Code	BIL/AA1		
	Strannia indosmes cran			Near Security Gale	
	Survey No. 169/	íμ.	Location	1100.00	
Address	Adani Port & Special Economic Zone. Ta, Mundra, Dist, Kuleh		Quantity	N/A	
			a to the selling	20/07/2021	
Sampling	Done By	Earth Envirotech Team	Date of Sampling	IS 5182: Port - 5: 2014	
Analysis Starls on 21/07/2021		21/07/2021	Sompling Melhod	15 5182, FOIL = 5, 2314	
			Sample Received Date	21/07/2021	
Anglysis	Completion On	24/07/2023	admple received and		

AMBIENT AIR MONITORING RESULTS

Šr. No,	Parametérs	Unit	Results	National Ambient Air Quailly Standards (NAAQS)	Reference Method
		un fault	40.12	100	IS 5182 Port 23 : 2017
1.	Particulate Matter PMic	ug/m ^o			CPCB manuel Volume
2.	Particulate Matter PMys	µg/m²	15,43	60	IS 5182 Part 2 : 2017
	Sulphur Dioxide (SO>)	pg/m ³	C4.25	80	
3.	Nitrogen D'oxide (NO2)	µg/m ³	09.52	80	IS 5182 Port 6 : 2017

arrivel Analyzed By:

Ihorized Signo 03109IPK9

- Analytis is subject to the condition in Which the Sample is ranelyed at our Laboratory.
- Repurts can not be used as an evidence anywhere including judicinity purpose without our prior permission.
- San we will be retained till 15 Days from the date of sampling.

🙆 097247 34757 🔇 02836-237150 💿 info@carthenvirotech.com 🛞 www.carthenvirotech.com

7 & 15, Ground Hoor, Madhav Palacc, Plot No. 55, SPage 205 joft 345 rt Mall, Gandhidhom, Kutch, 370201, Gujarat, India.





Report No: - EE/ENV/2021/07/074

Drate: 27/07/2021

ANALYSIS REPORT

(for the Month of July- 2021)

CR-ut Do	kently.		Sample Details		
Cflent Details Name Britannia Industrias Ltd.		Sample Code	BIL/ST3		
Name	5 Survey No. 169/Pr		Location	L2-C 3S-11	
Address			Nature of Sample	Stack Monitoring Kit	
			Quantity	N/A	
A			Date of Sampling	20/07/2021	
admining resserve		21/07/2021	Sampling Melhod	Guidelines on methodologies for source emission monitoring LATS/80/2013-14	
Analysis Completion On 24		24/07/2021	Sample Received	20/07/2021	

STACK MONITORING ANALYSIS RESULTS

Sr.	Parameters	Ųnit	Results L2-C-BS-11	Reference Method	
Na.	Oxygen (Cal	%	15.6		
1.	Carbon dioxide (CO2)	75	6.5	EPA method 3A	
2.		ppm	06	EPA method 10	
3.	Calbon Monoxide(CO)	°C	216	EPA method 3A	
4.	Slock Temperature (ST)	Mg/NM ³	24.12	IS 11255 (P-1)	
5.	Suspencied Particulate matter	ppm	3,54	(\$ 11255 (P-2)	
6.	Sulphur Di Oxide Oxides of Nilrogen	ppm	4.15	IS 11255 (P-7)	

Analyzed By: gasala



- Analysis is subject to the condition in Which the Sample Brocolves, at our casorotory-
- Reports can not be used as an evidence anywhere including judiciary purpose without our prior permission.
- Somple will be related fill 15 Days from the date of sampling.

🚨 097247 34757 🔇 02836-237150 🕥 info@earthenvirotech.com 🛞 www.earthenvirotech.com



Report No: - \$2/ENV/2021/07/075

Date: 27/07/2021

ANALYSIS REPORT (For the Month of July- 2021)

Client De	talls		Sample De lais		
Nome		Industries Ltd.	Sample Code	BIL/S12	
Address	-		Location	L2-C-8S 21	
	Survey No. 169/p. Adoni Port & Special Economic Zone, Ta, Mundra, Dist, Kurch		Nature of Sample	Stack Moniloring Kit	
			Quantity	N/A	
Samalina	Sampling Done By Earth Envirotoen Team		Date of Sampling	20/07/2021	
		21/07/2021	Sampling Method	Guidelines on methodologies for source emission monitoring LATS/80/2013-14	
Analysis Completion On 24/07/2021		24/07/2021	Sample Received	20/07/2021	

STACK MONITORING ANALYSIS RESULTS

Sr. No.	Paraméters	Unរីl	Results L2-C-BS-21	Reference Method	
1,	Oxygen [Ox]	×	16.7	EPA method 3A	
2.	Carbon dioxide (CC2)	%	7.1	EPA method 3A	
з.	Carbon Manaxide (CO)	ngo	01	FPA method 10	
4.	Stack Temporature (ST)	°С	2/1	EPA method 3A	
5.	Suspended Parliculate motter	Mg/NM ³	22.17	IS 11255 (P-1)	
6.	sulphur Di Oxide	ppm	4.16	(\$ 11255 (P-2)	
7.	Oxides of Nitrogen	ppm	3.87	IS 11255 [P-7]	

Analyzed By: Alavaila



Analysis is subject to the condition in which the Sample is received all our Laboratory.

- Reports can not be used as an evidence anywhere including judiciary purpose without our pror parmission. .
- Sample wit be relarise fil 16 Days from the nate of sampling.

💽 097247 34757 💿 02836-237150 🐵 info@carthenvirotech.com 🐵 www.earthenvirotech.com





Report No: - EE/ENV/2021/07/076

Date: 27/07/2021

Authorized Signat

40 MIAN3 FT

ANALYSIS REPORT

(For the Month of July- 2021)

Clieni De	lails		Sample Details		
Nome	Britannio	Industries Ltd.	Somple Code	BIL/ST3	
Address	Survey N	o. 169/p.	Location	L2-C-85-31	
	Adani Poli & Special Economic Zone, Ta, Mundra, Olst. Kutch		Nature of Sample	Stack Monitoring Kit N/A	
			Quantity		
Sompling	Sompling Done By Earth Envirolech Team		Date of Sampling	20/07/2021	
Analysis Starts on		21/07/2021	Sampling Method	Guidelings on methodologies for source emission (nonlforing LATS/80/2013-14	
Analysis Completion On		24/07/2021	Sample Received Date	20/07/2021	

STACK MONITORING ANALYSIS RESULTS

			Results	
Sr. No.	Pordmeters	Ųnit	L2-C-85-31	Reference Method
1.	Oxygen (C2)	%	14.2	EPA method 3A
2.	Cerpon dioxide (CO2)	5	6.9	EPA method 3A
3.	Carbon Monoxide(CO)	mqq	03	EPA method 10
4.	Stack Temperature (SC)	'C	363	EPA method 3A
5.	Suspended Particulate motter	Mg/NM ^S	26.14	\$\$ 11255 (P-1)
6.	Sulphur Di Oxide	pom	6.41	IS 11255 (P-2)
7.	Oxides of Nitrogen	ppm	5.87	IS 11255 (P.Z)

Analyzed By: Darmina

Analysis is sugject to the condition in Which for Sumale is received of our Laboratory.

- Reports can not be used as an avidance anywhere including Judia any purpose without our prior perior
- Sample will be retained all 15 Days from the calle of sampling.

7 & 15, Ground Floor, Madhay Palace, Plot No. 55, Septen S. Con. D-Mart Mal., Gandhidham Kritich, 370201, Gajarat India. Page 208 of 345

💽 097247 34757 🔇 02836-237150 🐵 info@earthenvirotech.com 🛞 www.earthenvirotech.com





Report No: - EE/ENV/2021/07/077

Date: 27/07/2021

ANALYSIS REPORT (For the Month of July- 2021)

Client Del	lails		Sample Details		
Name		Industries Ltd.	Sample Code	BIL/ST4	
Address	Survey No		Location	L2-C 85-41	
	Adani Port & Special Economic Zone, To, Mundro, Dist, Kutch		Nature of Sample	Stack Monitoring Kit	
			Quantity	N/A	
Sampling	Sampling Done By Earth Envirotech		Date of Sampling	20/07/2021	
Analysis Starts on		21/07/2021	Sampling Method	Guidelines on mathodologies for source emission manifering LATS/90/2013-14	
Analysis Completion On		24/07/2021	Sample Received	20/07/2021	

STACK MONITORING ANALYSIS RESULTS

St. No.	Parameters	Unit	Results L2-C-BS-41	Reference Method
1.	Oxygen (C2)	%	16.4	EPA method 3A
2.	Carbon dioxide (CO2)	%	4.1	EPA method 3A
3.	Carbon Monoxide (CO)	nqq	05	EPA method 10
4.	Slack Temperatura (S1)	°C	383	EPA method 3A
5.	Suspended Particulate matter	Mg/NM ^s	22.71	IS 11255 (? 1)
6.	Sulphur Di Oxide	ppm	5.64	IS 11255 (P-2)
7.	Oxides of Nitrogen	ppm	4.87	(\$ 11255 (P-7)

1 amiles Analyzed By:



- Analysis is subject to the condition in Which the Sample is received at our Laboratory.
- Reports can not be used as on avidance anywhere including, udiciary purpose without our proceedings (Sec.)
- Sample will be retained till 15 Days from the data of sampling.

7 & 15. Ground Floor, Machev Pelace, Plot No. 55, Sector-8, Opp. D. Mart Mell, Gondhioham-Kutch, 370201. Gujarat, india. Page 209 of 345

🙆 097247 34757 🔇 02836-237150 🐵 info@carthenvirotech.com 🐵 www.carthenvirotech.com





Report No: • EE/ENV/2021/07/078

Diote: 27/07/2021

ANALYSIS REPORT

(For the Month of July- 2021)

Client De	talls		Sample Details		
Name	Britannia	Indusities Ltd.	Sample Code	BIL/STS	
Address	Sarvey N	0.169/p.	Location	L2-C-BS	
	Adami Port & Special Economic Zone, Ta. Mundra, Dist. Kuich		Nature of Sample	Stack Monitoring Kil	
			Quantity	N/A	
\$ampling	Done By	Earth Envirotech Team	Date of Sampling	20/07/2021	
Anolysis		21/07/2021	Sampling Method	Guidelines on methodologies for source emission monitoring LATS/80/2013-14	
Analysis Completion On		24/07/2021	Sample Received Date	20/07/2021	

STACK MONITORING ANALYSIS RESULTS

Sr.			Results	
No.	Parameters	ers Unit L2-C-BS		Reference Method
1.	Oxygen (O2)	5	15.C	EPA mothod 3A
2.	Carban diaxide (CO2)	冗	4,3	5PA method 3A
3.	Carbon Monoxide(CO)	ppm	04	EPA method 10
4.	Stock Temperature (ST)	°C	238	EPA method 3A
5.	Suspended Particulate motter	Mg/NM ³	24,12	IS 11255 (P-1)
6.	Sulphur Di Oxide	ропт	6.20	IS 11255 (P-2)
7	CxIdas of Nitrogen	pom	5.12	IS LIZED IP T

Analyzed By: 19 main



Analysis is subject to the condition in which the Sample Is received at our Laboratory. .

- Reports cannot be used as an ovidence anywhere including judiciary purpose without our otion parmission. .
- Sample will be rolained fill 15 Days from the date of sampling.

🕒 097247 34757 🕓 02836-237150 🐵 info@carthenvirotech.com 🕲 www.earthenvirotech.com



Dole: 27/07/2021

Report No: - 68/6NV/2021/07/079

ANALYSIS REPORT

(For the Month of July- 2021)

		Somple Details	
cheat Delais		Sample Code	BIL/ST6
Britannia	Indusines Lta.		L1-SO-8S-11
SURVEY NO	5, 169/5).		Stock Monitoring Kit
Adani Port & Spec	A & Special Economic		N/A
Zone, 10.	5, Mundra, Dist, Kuten		20/07/2021 via datagint for
	21/07/2021	Sampling Method	Cuidelines on methodologies fo source emission monitoring LATS/80/2013-14
	24/07/2021	Sample Received	
	Biliannia Survey No Adani Po Zone, Ta Done By Slarts on	Biitannia Industries Ltd. Survey No. 169/p. Adani Port & Special Economic Zone, To, Mundra, Dist. Kutch Done By Earth Envirotech Team Starts on 21/07/2021	Bilitannia Indusities Era. Survey No. 169/p. Survey No. 169/p. Location Adani Port & Special Economic Nature of Sample Zone, To. Mundra, Dist. Kutch Quantily Done By Earth Envirotech Team Date of Sampling Starts on 21/07/2021 Sampling Method

STACK MONITORING ANALYSIS RESULTS

			Results	Reletence Method	
Sr. No.	Parameters	ប្រាវៃ	L1-SD-85-11	N-1-1-1-1	
	() di di la constante		15.8	EPA method 3A	
1,	Oxygen (O2)	aj 75	5.1	EPA method 3A	
2.	Carbon diaxide (CO2)	%	07	EPA method 10	
	Carbon Monoxide(CO)	ppm		EPA method 3A	
3.	Stack Temperature (ST)	'C	156	(\$ 11255 (?-1)	
4,	Suspended Particulate matter	Mg/NM ³	22.87	IS 11255 (P-2)	
ā.	Sulphur Di Oxide	ppm	6.41	LS 11255 (P-7)	
5. 7-	Oxides of Nitrogen	ppm	6.03	LS TT255 THE BROWER	

Analyzed By:



- Analysis is subject to the condition to which the Sumple is received at our Laboratory. Reports can not be used as an evidence on where including juriciary purpose without our prior permission.
- Sample will be rationed in 15 ways from the date of sampling. 4

🙆 097247 34757 🔇 02836-237150 🕥 info@earthenvirotech.com 🛞 www.earthenvirotech.com

7 & Eb, Groupe Floer, Machev Pelace, Plot No. 55, Sector-8, Opp. D-Mart Mel', Ganchidham-Kutch, 370201. Objarat, India. Page 211 of 345





Report No: - EE/ENV/2021/07/080

Date: 27/07/2021

ANALYSIS REPORT

(For the Month of July- 2021)

Client De	talls		Sample Details		
Name	3ritannia	Industries Ltd.	Sample Code	BL/ST7	
Address	Survey N	o.169/p,	Location	L1-SD-8S-21	
		irt & Special Economia	Nature of Sample	Stack Monitoring Kit	
	Zone, Te. Mundra, Dist, Kutch		Quantity	Ν/Α	
Sampling	Sampling Done By Earth Envirotech Team		Date of Sampling	20/07/2021	
Analysis		21/07/2021	Sampling Method	Guidalines on mathodologies for source emission manitoring LATS/80/2013-14	
Analysis Completion On 24		24/07/2021	Sample Received Date	20/07/2021	

STACK MONITORING ANALYSIS RESULTS

Sir. No.			Results	
	Parameters	Unil	L1-SD-85-21	Reference Method
1,	Oxygen (Oz)	%	14.8	EPA method 3A
2.	Carbon dioxide (CO2)	%	3.6	EPA method 3A
3.	Carbon Monexide[CO]	ppm	13	EPA method 10
4.	Stack Temperature (ST)	°C	231	EPA method 3A
5.	Suspended Particulate matter	Mg/NM ³	26.74	IS 11255 (P-1)
6.	Sulphur Di Oxide	ppm	6.98	(\$ 11255 (P-2)
7.	Oxides of Nitrogen	ppm	5.64	IS 11255 (P-7)

Analyzed By:





- Analysis is subject to the condition in Which the Sample is received at our Laboratory.
- Reports can not be used as an evidence on where including jurinkary purpose without our section. .
- Sample will be relained till 15 Days from the date of sampling.

7 & 15, Cround Floer Machev Pulace, Plot No. 55, Sector-8, Opp. D-Mart Mall, Gondhidham-Kutch, 370201, Gujarat, India. Page 212 of 345

🙆 097247 34757 💿 02836-237150 🖾 info@earthenvirotech.com 🕲 www.carthenvirotech.com



Report No: - 95/ENV/2021/07/081

Date: 27/07/2021

ANALYSIS REPORT

(For the Month of July- 2021)

Client Details		Sample Details			
		Industries Ltd.	Sample Code	RIL/ST8	
Address			Location	LI-SD-BS-31	
	Survey No. 169/p, Adani Port & Special Economic Zone, Ta, Mundia, Dist, Kutan		Nature of Sample	Stack Monitoring Kit	
			Quantily	N/A	
Sempling	Done By	Earth Enviroloch Team	Date of Sampling	20/07/2021	
Analysis		21/07/2021	Sompling Method	Guidelines on methodologies for source emission monitoring LATS/80/2013-14	
Analysis Completion On		24/07/2021	Sample Received Date	20/07/2021	

STACK MONITORING ANALYSIS RESULTS

Sr. No.			Results	Reference Method
	Parameters	Unit	L1-SD-85-31	
1.	Oxygen [O2]	%	13.9	EPA method 3A
2.	Calbon olicxide (CO2)	5	6.12	FPA method 3A
3.	Carbon Monoxide (CC)	mqg	17	EPA method 10
4.	Stack Temporature (ST)	'C	245	EPA method 3A
5.	Suspended Parliculate matter	Ma/NM ²	30.54	IS 11255 (P-1)
6.	Sulphur Di Oxide	ppm	8.4	IS 11255 (P-2)
7	Oxides of Nitrogen	DO:T	7.1	IS 11255 (P·7)

formini Analyzed By:



Analysis subject to the condition in Which the Sample is received at our Educatory.

- Reports can not be used as an evidence anywhere including judiciary purpose without our prior permission.
- Sample will be retained till 15 Days from the date of sampling.

7 & 15. Ground Freer, Madhov Poloce, Flot No. 55, Sector-8, Opp. D-Mart Moll, Gonshidham-Kutch, 370201, Ouja pl, India. Page 213 of 345

🙆 097247 34757 🔇 02836-237150 🞯 info@earthenvirotech.com 🛞 www.earthenvirotech.com





Date: 27/07/2921

Report No: - EE/ENV/2021/07/082

ANALYSIS REPORT

(For the Month of July- 2021)

Client Det	tella.		Sample Details		
Cilent Details Name - Britannia Industries Ltd.		Sample Code	BIL/ST9		
Name			Location	1-SD-BS-41	
Address	Survey No	t & Special Economic	Nature of Sample	Stack Monitoring Kit	
	Zone, Ta. Mundra, Dist, Kutch		Quantity	N/A	
		Sarth Envirotech Team	Date of Sampling	20/07/2021	
Sompting Analysis		21/07/2021	Sampling Method	Guidefines on methodologies for source emission menitoring 1,ATS/80/2013-14	
Analysis Completion On		24/07/2021	Sample Received	20/07/2021	

STACK MONITORING ANALYSIS RESULTS

Şr.	Parameters	Ųnit	Results L1-SD-BS-41	Reference Melhod
No.	2	3	15.2	EPA method 3A
1.	Oxygen (O2)	%	6,1	EPA method 3A
2.	Carpan dicxide (CO2)		07	EPA method 10
3.	Carbon Monoxide (CO)	ppm	309	EPA method 3A
4,	Stack Temperature (\$1)	"C		IS 11255 (P-I)
5.	Suspanded Particulate matter	Mg/NM ⁸	23.58	IS 11255 (P-2)
6.	Sulphur Di Oxlde	ppm	7,15	
7	Oxides of Nitrogen	ppm	5.90	IS LIZES IT PAGE





Analysis is subject to the consistion in Which the Somoto Is received at our Laboratory.

- Reports can not be used as an eVidence anywhere including judiciary purpose without aut prior parmission.
- Sample will be rotained till 15 Days from the date of sampling.

7 & 15, Ground Floor, Madhev Palace, Piet Ne. 55, Sector-8, Opp. D-Mark Mall Gandhidham-Kutch, 370201, Gujarat, India, Page 214 of 345

😃 097247 34757 🌑 02836-237150 🐵 info@earthenvirotech.com 🕲 www.earthenvirotech.com





Report No: - EE/ENV/2023/07/083

Date; 27/07/2021

ANALYSIS REPORT (For the Month of July- 2021)

Client De	Client Details		Sample Details	
Name Britannia Industries Ltd.		ries L1d.	Somple Code	BIL/ST10
Address	Survey No. 169/	(p.	Location	L1-SD-BS
	Adahi Port & Special Economic Zone, Ta, Mundra, Dist, Kutch		Nature of Sample	Stack Monitoring Kil
			Quantity	N/A
		Earth Environech Team	Date of Sampling	20/07/2021
Analysis Starts on		21/07/2021	Sampling Method	CuideEnes on methodologies for source emission monitoring LATS/80/2013-14
Analysis Completion On		24/07/2021	Sample Received Date	20/07/2021

STACK MONITORING ANALYSIS RESULTS

Sr. No.	Parameters	Unit	Results L1-SD-BS	Reference Method
Ι.	Oxygen (O2)	8 /2	14.6	EPA method 3A
2.	Carbon cloxide (CO2)	%	5.8	EPA method 3A
3.	Carbon Monoxide (CO)	ppm	14	EPA method 10
4.	Stack Temperature (\$7)	'C	2/4	EPA method 3A
5.	Suspended Particulate matter	Mg/NM ³	26.78	IS 11255 (P-1)
6.	Sulphur Di Oxide	ppm	06.21	IS 11255 (P-2)
7.	Oxides of Nilrogen	ppm	05.74	IS 11255 (P-7)

anon Analyzed By:



- Analysis is subject to the condition in Which the Sample is recorved at our liaboratory.
- Reports can not be used as an evidence anywhere including judiciary purpose without our prior parmission.
- Sample will be ratained rill 15 Days from the date of sampling.

7 & 15, Cround Floor, Madhav Palace, Plot No. 55, Sector-S. Onc. D-Mart Mall, Gandhidham-Kutch, 370201, Gujarut, India, Page 215 of 345

🙆 097247 34757 🔇 02836-237150 🖻 info@carthenvirotech.com 🛞 www.earthenvirotech.com





Report No: - EE/ENV/2021/07/084

Date: 27/07/2023

ANALYSIS REPORT

(For the Month of July- 2021)

Cilent De	talls		Sample Details	
Name	Britannia Indus	hies Ltdl.	Somple Code	BIL/STE
Address	Survey No. 169,	/p.	Location	13-RB-BS-11
	Adani Parl & Special Economic Zone.		Nature of Sample	Stack Monitoring Kit
Ta, Mundra, D		t. Kutoh	Quantity	N/A
Sampling Done By		Earth Sovirol och Tearr	Dale of Sampling	20/07/2021
Analysis Starts on		21/07/2021	Sampling Method	Guidelines on methodologios lar source emission monitoring LATS/80/2013 14
Analysis Completion On		24/07/2021	Sample Received	20/07/2021

STACK MONITORING ANALYSIS RESULTS

Sr. No.			Results L3-RB-BS-11 16.9	
	Parameters	Unit	L3-RB-85-11	Reference Method
1.	Oxygen (O2)	%	16.9	EPA method 3A
2.	Carbon dioxide (CO2)	%	3.7	EPA method 3A
3.	Carbon Morroxide (CO)	ppm	6/	EPA method 10
4.	Stack Temperature (ST)	.C	109	EPA method 3A
5.	Suspended Particulate matter	Mg/NM ^a	24.85	IS 11255 (P-1)
ć.	Su'phur Di Oxide	ppm	D6.15	IS 11255 (P-2)
7.	Oxides of Nitrogen	ppm	04.51	JS 11255 (P-7)

Analyzed By:



- Analysis is subject to the condition in which the Sample is received at our Laboratory.
- Reports can not be used as an evidence anywhord including judiciary purpose without our prior permission.
- Sample will be retained fill 15 Days from the date of sampling.

7 & 15, Ground Floor, Machav Polace, Flot No. 55, Sector 8, Opp. D-Mart Moll, Ganchidham-Kutch, 370201, Gujarat, India, Page 216 of 345

🙆 097247 34757 🔇 02836-237150 😉 info@earthenvirotech.com 🗐 www.earthenvirotech.com





Report No: • EE/ENV/2021/07/085

Dote: 27/07/2021

ANALYSIS REPORT (For the Month of July- 2023)

Samala Dataita

Client De	Client Details		Sample Delails	
Name	Britannia Indust	Britannia Industries Ltd.		BIL/STI 2
Address	Survey No. 169/	'p,	Sample Code Location	L3-RB-BS-21
	Adani Port & Special Economic Zone.		Nature of Sample	Slack Monitoring Kil
Ta, Mundra, Di		t. Kutch	Quantity	N/A
Sampling Done By		Earth Envirotech Team	Date of Sampling	20/07/2021
Analysis Starts on		21/07/2021	Sompling Method	Guidelines on methodologies for source emission monitoring LATS/80/2013-14
Analysis Completion On		24/07/2021	Sampie Received Date	20/07/2021

STACK MONITORING ANALYSIS RESULTS

Sr.	Deremoleus		Results L3-RB-BS-21 15.9 3.3 51 211	
No.	Poromelers	Unit		Reference Method
1.	Cxyger: (Q2)	76	15.9	EPA method 3A
2.	Corbon cloxida (CQ2)	%	3.3	EPA method 3A
3.	Carbon Monoxide (CO)	ppm		EPA method 10
4,	Stock Temperature (ST)	°C		EPA method 3A
5.	Suspended Parliculate matter	MQ/NM ²	27.86	IS 11255 (P-1)
6.	Sulphur Di Oxide	ppr	06.20	IS 1 1255 (P-2)
7.	Oxides of Nitroach	pom	G7,56	IS 11255 (P-7)





- Analysis is subject to the contril ion in Which the Sample Is received at our Laboratory.
- Reports connection used as an exincation onywhere including juniciony purpose without our prior permission.
- Sumale will be retained till 15 Days from the date of sampling.

7 & 15, Ground Flaer, Madhav Poloce, Piot No. 55, Sector-8, Opp. D-Mart Mall. Gondhidhem-Kutch. 370201, Gujaret, India. Page 217 of 345

💽 097247 34757 💿 02836-237150 💿 info@earthenvirotech.com 🐵 www.earthenvirotoch.com





Beport No: - EE/ENV/2021/07/086

Date: 27/07/2021

ANALYSIS REPORT

(For the Month of July- 2021)

Client De	talls -		Sample Details	
Name	Britannia Indust	ries Ltd.	Sample Code	BIC/\$713
Address Survey No. 169.			Localion	L3-RT-BS-13
	Adani Port & Special Economic Zone.		Nature of Sample	Stack Monitoring Kit
Ta, Mundra, Dis		t, Kutah	Quanity	N/A
Sampling Done By		Earth Envirotech Team	Date of Sampling	20/07/2021
Analysis Slarts on		21/07/2021	Sampling Melhod	Guidelines on methodologias for source ensssion monitoring LATS/80/2013-14
Analysis Completion On		24/07/2023	Sample Received Date	20/07/2021

STACK MONITORING ANALYSIS RESULTS

\$r. No.	Parameters	11-14	Results L3-RT-BS-11 12.7 6.9 74 168	D - K
	Forcineters	Qnit	L3-RT-BS-11	Reference Method
1,	Oxygen (O2)	70	12.7	EPA method 3A
2.	Carbon dioxide (CO2)	%	6.7	EPA method 3A
З.	Carbon Monoxide (CO)	ppm	74	EPA method 10
4.	Stack Temperature (ST)	°C	168	EPA method 3A
5.	Suspended Particulate marter	Mg/NM ²	31,45	IS 11255 (P-1)
6.	Sulphor Di Oxide	ppm	05.84	IS 11255 (P-2)
7.	Oxides of Nitrogen	ppm	06.92	IS 11255 (P-Z)

Analyzed By:



- Analysis subject to the condition to Which low Somalo is raceived of our Laboratory.
- Reports can not be used as an evidence anywhere including judiciary purpose without our prior permission.
- Sample will be retained til 15 Days kunn the pute of sampling.

7 & 15, Ground Floor, Madhav Palace, Plat No. 35, Sector-8, Opp. D. Mart Mall. Candhidham Katch. 370201, Gujaret, Inoia. Page 218 of 345

💽 097247 34757 🔘 02836-237150 回 info@earthenviroLech.com 🕲 www.earthenviroLech.com





Report No: • EE/ENV/2021/07/087

Dole: 27/07/2021

ANALYSIS REPORT

(For the Month of July- 2021)

Client De	Client Datails		Sample Details	
Name	Britannia Indust	ries Eld.	Sample Code	BIL/ST14
Address	Survey No. 169/	ρ,	Location	L3-RT-85-21
	Adani Port & Special Economic Zone.		Nature of Sample	Stack Monitoring Kit
	Ta, Mundra, Dis	I. Kulch	Quantity	N/A
Sampling Dane By Earth Enviro		Earth Envirotech Teorn	Date of Sampling	20/07/2021
Analysis Staris on		21/07/2021	Sampling Melhad	Guidelines on methodologies for source emission monitoring LATS/80/2013-14
Analysis Completion On		24/07/2021	Somple Received Date	20/07/2021

STACK MONITORING ANALYSIS RESULTS

Sr. No.			Results	
	Parameters	Unit	L3-R1-85-21	Reference Method
1.	Oxygen (Oz)	870 70	3,1	EPA method 3A
2.	Carbon dioxide (CO2)	×.	7.1	EPA method 3A
3.	Carbon Monoxide (CO)	ppm	240	EPA method to
4.	Slock Temperature (ST)	.c	11	SPA method 3A
5.	Suspended Particulate matter	Mg/NMS	28.41	IS 11255 (P-1)
6.	Sulphur Di Oxide	ppm	07.19	IS 1255 (P-2)
7.	Oxides of Nitragen	ppm	06.84	IS : 1255 (P-7)

and Analyzed By:

LANENT holized Sign SAUP ENVIR

- Analysis subject to the condition in Which the Sample is received at our Laboratory.
- Reports doninot be used ray on evidence phywhere including judiciary purpose without our prior permission.
- Sample will be retained fill 15 Days from the clare of someling,

🙆 097247 34757 💿 02836-237150 💿 info@earthenvirotech.com 🔘 www.earthenvirotech.com



Report No: - EE/ENV/2021/07/088

Date: 27/07/2021

ANALYSIS REPORT (For the Month of July- 2021)

Client De	Ialis		Sample Details	
Name	Britann'a Indusl	rios Lla.	Sample Code	BIL/ST15
Address	Survey No. 169/	φ,	Location	L3-R7-BS-31
	Aught Port & Special Economic Zone.		Nature of Sample	Stack Monitoring Kit
	Ta. Mundra, Dis	t. Kutch	Quantity	N/A
Sampling Done By		Earth Envirolech Team	Date of Sampling	20/07/2021
Analysis Starfs on		23/07/2021	Sampling Method	Guidelines on methodologies for source emission: monitaling LATS/80/2013-14
Analysis Completion On		24/07/2021	Sample Received Date	20/07/2321

STACK MONITORING ANALYSIS RESULTS

Sr. No.	Parameters	Unit	Results L3-RT-BS-31	Reference Method
1.	Oxygen (O2)	%	15.7	EPA mothed 3A
2.	Carbon dioxide (CO2)	%	6.8	EPA method 3A
3.	Corbon Monoxide (CO)	ppm	4	EPA method 10
4,	Stack Temperature (ST)	'C	184	EPA method 3A
5.	Suspended Patřculate matter	Mg/NM ^a	26.B1	IS 11255 (P-1)
6.	Sulphur Di Oxide	ppm	07.54	IS 11255 (P.2)
7.	Oxides of Nitrogen	ppm	05.71	IS LICENTER TH

Analyzed By:



- Analysis subject to the condition in Which line Sample is received all our Laboratory.
- Reports conjust be used as an evidence anywhere including judiciary purpose without our prior permission.
- Sample will be relained :1115 Days from the date of somoting.

7 & 15, Ground Floor, Madhav Polace, Plot No. 55, Sector-8, Opp. D. Mart Mall, Gendhutham-Kutch, 370201, Gujarat, India. Page 220 of 345

🖪 097247 34757 🔇 02836-237150 🐵 info@carthenvirotech.com 🍥 www.carthenvirotech.com





Report No: - EE/ENV/2021/07/069

Dote: 27/07/2021

ANALYSIS REPORT (For the Month of July- 2021)

Client Details		Sample Details			
Nome	Britannia Indust	ries Ltd.	Sample Code	BIL/ST16	
Address Survey No. 169/p.		p,	Location	D.G set	
	Adani Port & Special Economic Zone.		Nature of Sample	Slack Monitoring Kit	
Ta, Mundra, Dis		l, Kutch	Quantity	NZA	
Sampling Done By		Earth Envirotech Team	Date of Sampling	20/07/2021	
Analysis Slarts on		21/0//2021	Sampling Method	Guidelines on methodologies for source om/ssion moniforing LATS/80/2013-14	
Analysis Completion On		sis Completion On 24/07/2021		20/07/2021	

STACK MONITORING ANALYSIS RESULTS

Sr.	D		Results	Reference Mathod
Na.	Parameters	Unil	D.G set	
3.	Oxygen (O2)	%	15.8	EPA method 3A
2,	Carbon dioxide (CO2)	%	4,7	EPA molhod 3A
3.	Carbon Monoxide (CO)	ppm	27B	EPA method 10
4.	Stack Temperature (ST)	°C	59	FPA method 3A
5.	Suspended Particulate matter	Mg/NM ^a	85.11	15 3 1 2 55 (P-1)
6.	Sulphur Di Oxide	ppm	14.23	IS 11255 (P-2)
7.	Oxides of Nitrogen	nqq	08,54	S 11255 (P.7)

Analyzed By:



Analysis is subject to the condition in Which the Somple is received at our Lauraciany.

- Reports can not be used as an evidence anywhere including judiciary purpose without our procpormission.
- Sample will be relained 31.15 Days from the data of sampling.

7 & 15, Ground Floor, Machav Palace, Plot No. 55, Sector-8, Opp. D-Mort Mall, Candhicham-Kutch, 370201, Gujarat, India. Page 221 of 345

🙆 097247 34757 🔘 02836-237150 🐵 info@carthenvirotech.com 🐵 www.earthenvirotech.com





Report No: • EE/ENV/2021/07/090

Date: 27/07/2021

ANALYSIS REPORT (For the Month of July- 2021)

Client De	Client Details		Sample Détails		
Name Britannia Industries		ies ttd.	Sample Code	BIL/ST17	
Address	Survey No. 169/	0.	localion	Diasel Lingine Pump	
	Adani Parl & Special Economic Zane.		Nature of Sample	Slack Monitoring Kit	
Ig, Mundra, Dis			Quantity	N/A	
		Earth Enviroloch, Team	Date of Sampling	20/07/2021	
Analysis Starls on		21/07/2021	Sompling Melhod	Guidalines on methodologies for source emission monitoring LATS/80/2013-14	
Analysis Completion On		24/07/2021	Sample Received Dafe	20/07/2021	

STACK MONITORING ANALYSIS RESULTS

Sr. No.	Paraméters	Ųnit	Results Diesel Engine Pump	Reference Method
•	Oxygen (O>)	%	10.3	EPA method 3A
2.	Carbon dioxide (COz)	76	4.8	EPA mothod 3A
3,	Carbon Monoxide (CO)	ppar.	220	EPA method 10
4.	Stock Temperature (ST)	°C	67	EPA method 3A
5.	Suspended Particulate matter	Mg/NM ³	64.02	\$ 11255 (P-1)
6.	Şulphu Dİ Öxlde	ppm	09.41	IS 11255 (P-2)
7.	Oxides of Nitrogen	mag	06.74	IS FRATS HAVE





Analysis 's subject to the condition in Which the Sample is received all our Laboratory.

- Reports can not be used as an evidence anywhere including judiciary purpose without our prior nermission.
- Spimple will be related fit 15 Days from the date of sampling.

7 & 15, Ground Floor, Mudney Palece, Plot No. 55, Sector-8, Opp. D-Mart Mall, Gandhidham Kutch, 370201, Gujarat, India, Page 222 of 345

🙆 097247 34757 🔇 02836-237150 🕥 info@carthenvirotech.com 🚳 www.earthenvirotech.com





Report No: 66/6NV/2021/07/091

Date: 27/07/2021

ANALYSIS REPORT (For the Month of July- 2021)

Client De	fails		Sample Defails	
Name Britannio Industrios Lid.		Somple Gode	BIL/N1-N4	
TIMITPS			Location	As partable
	Survey No. 1	5urvey No. 169/p.		NA
Address	Adani Port & Special Sconomic Zone. Ta, Mundra, Dist, Kutah		Date of Measurement	20/07/2021
Sampling	Done By	Earth Envirolech Team	Sampling	Sound Lovel Meter
Measurement Completion Date			Instrument	(HTC/\$L-1350)
		20/07/2021	Sampfing Melhod	15 9876 : 1981 & 9989 : 1981

NOISE MONITORING RESULTS

			Day Time	
Sr. No.	Location Name	Units	Observed Value	Standard Limit
١.	Near Admin Office	dB [A]	56.7	75.0
2.	Near Cream Area	dB [A]	63.4	75.0
3.	Near Cream Preparation Room	d3 (A)	70.1	75.0
4.	Near Bisquit Outline Sugar Grindar	dB (A)	72.4	75.D
5.	Near D.G.Set Area	dB (A)	71.8	75.0





Analysis is subject to the consilion in Which the Sample is received at our caberatory.

- Reports car/mot be used as an evidence onywhere including judiciting puraces without our prior dermission.
- Sample will be retained till ane month from the date of sampling.

7 & 15, Ground Floor, Modhay Palach, Piet No. 55, Sector-S. Onc. D. Mart Mall, Gandhidham-Kutch, 370201, Gujarut, India. Page 223 of 345

💽 097247 34757 🔇 02836-237150 🕑 info@earthenvirotech.com 🔞 www.earthenvirotech.com





Report No: - EE/ENV/2021/07/092

Dale: 27/07/2021

ANALYSIS REPORT

(For the Month of July- 2021)

Client Det	toils		Somple Details	
Name Britannia Industrie		tries Ltd.	Sample Code	BIL/L1-L6
Survey No. 169/p.				As por table
	Adani Port & Special Economic Zone. Ta. Mundra, Dist. Kutch		Quantity	NA
Address			Date of Measurement	20/07/2021
Measure	ment Done By	Earth Envirotech Team	Sampling Instrument	Lux Moter [LX-101_A]
Measurement		20/07/20/21	Sum - Bus Mathad	Lutron - 1X-101 Inst, Manual
Completi	on Date		Sampling Method	FOULT FOULT INDUMENTION

LUX MONITORING RESULTS

Sr. No.	Location Name	In Lux
1.	Near Cream Area	173
2.	Near Sugar Grading Room	205
3.	In RM storage room	311
4.	In Finished product storage Area	267
5.	Rusk Line	169
6.	Biscult Line	179





- Analysis is subject to the condition in Which the Sample is root; we dat our Laboratory.
- Reports can not be used as an evidence anywhere including judiciary purpose without our prior permission.
- Sample will be refinited till one. Its days from the date of sampling.

7 & 15, Ground Flace, Madhav Palace, Flot No. 55, Sector-8, Opp. D. Mart Mall. Gandhidham-Kutch, 370201, Gujarut, Inoia. Page 224 of 345

🙆 097247 34757 🔇 02836-237150 🔞 info@earthenvirotech.com 🔞 www.earthenviratech.com





Report No: - EE/ENV/2021/07/093

Dole: 27/07/2021

ANALYSIS REPORT (For the Month of July- 2021)

Client Del	talls		Sample Details	
Name	Britannia Indu:	stries Lto'.	Somple Code	BIL/WW1
Survey No. 169/p.			Location	ETP Outler
Address	To: Mundra, D	pecial Sconomic Zong. ist. Kutch	Quantity	51
Sampling	Done By	Earth Envirotech Loam	Date of Sampling	20/07/2021
Analysis S	tarts on	21/07/2021	Sampling Melhod	I\$ 3025 (P-1)
Analysis C	Completion On	27/07/2021	Sample Received	21/07/2021

WASTE WATER ANALYSIS RESULTS

Sr. No.	Parameters	Unit	Results	GÞÇB Limil.
1.	,pH	-	7,7	6.5 - 8.5
2	Temporature	°C	29	45°C
2.	Colour	Units	14	100
4.	Suspended Splics	.mg/l	32	.00
5.	Oil & Crease	mg/l	.9	10
<u>ó.</u>	Phenolic Compound	mg/.	BDL	01
7.	% Sodium	mg/l	50.5	60
8.	Biochemical Oxygen Demand (5 days at 20°C)	mg/l	9.25	30
9.	Chemical Oxygen Demand	mg/l	31.7	100
10.	Cherides	Mg/I	230,43	600
11.	Stiphala as SO2	mg/l	64	1000
12.	Total Dissolved Solids	mg/.	749.8	2100





- Analysis subject to the contrition in Which the Solvinite is received at our adaptatory.
- Reports can not be used as an ovidence anywhere including judiciary purpose without our prior permission.
 Sample will be rehalved if 15 days from the data of any from the d
- Sample will be retained fill 15 days from the date of sampling.

O97247 34757
 O2836-237150
 info@earthenvirotech.com
 www.carthenvirotech.com
 / & 15, Cround Hoor, Maabov Polace, Plot No. 55, Soctor-8, Opp. D-Mart Mal., Gandbidham-Kutch 370201, Cujaral, India.
 Page 225 of 345
 Page 225 of 345





Report No: • EE/ENV/2021/07/094

Date: 27/07/2021

ANALYSIS REPORT

(Far the Month of July- 2021)

Client Details		Sample Details		
Name			Sample Code	BIL/WW2
	Survey No. 169	γр,	Location	SIP Outlet
Address	Adani Port & S Ta. Mundra, D	pecial Economic 7one. ist. Kutch	Quantity	5 L
Sampling	Done By	Earth Envirotech Learn	Date of Sampling	20/07/2021
Analysis S	starts on	21/07/2021	Sampling Method	(\$ 3025 (P-1)
Analysis Completion On 27/07/2021		Somple Received Date	21/07/2021	

WASTE WATER ANALYSIS RESULTS

Sr. No.	Parameters	Unit	Results	GPCB Limit
1.	pl-	-	7.5	6.5 - 9.0
2.	Temperature	<u>م</u>	28	45°C
3.	Colour	Unils	2:	100
4,	Suspended Solids	mg/l	26	50
5.	Oil & Grease	mg/l	3.9	10
<u>ó.</u>	Ammonical Nitrogen	mg/l	7.5	200
λ.	Biocherrical Oxygen Demand (5 days of 20°C)	mg/l	28	20
B.	Chemical Oxygen Demand	mg/l	99.2	100
9.	Chlorides	Mg/I	591.28	600
10.	Tatal Dissolved Solids	mg/l	1180	2100

CINCIPL Analyzed By:

ALL FR orized Signato 31000 Manse

Analysis is subject to the condition in Which the Sample's received at our Laboratory.

- Repairs cannot be used as an avidence anywhere including judiciary purpose without out prior participant
- Sample will be retained fill 15 Days from the date of sampling. 4

🙆 097247 34757 🔇 02836-237150 🙆 info@earthenvirotech.com 🕘 www.earthenvirotech.com

7 & 15, Ground Floor, Machov Polace, Pint No. 55, Sector-8, Opp. D. Mart Mall, Ganahidham-Kutch, 370201, Gujarat, India, Page 226 of 345





Report No: - EE/ENV/2021/07/095

Dote: 27/07/2021

ANALYSIS REPORT

(For the Month of July- 2021)

Cleni Dei	cills.		Sample Details		
Nome	Britannio Indu	stries Eld.	Sample Code	BIL/DW1	
Address	Survey No. 169		Location	Drinking Water	
		ipedial Economic dra, Dist. Kutch	Quantity	2L	
Sompling	Done By	Earth Envirolean Team	Date of Sampling	20/07/2021	
Analysis S	lorts on	21/07/2021	Sampling Method	IS 3025 (P-1)	
Analysis C	Completion On	27/07/2021	Sample Received Date	21/07/2021	

DRINKING WATER ANALYSIS RESULTS

Sr. No.	Parameter	Unil	Result	Desirable Limit IS-10500- 2012 Max-limit
1.	рН		7.9	6.5-B.5
2.	Ocion	-	Odorlass	Unobjectionable
3.	Color	Pt. Co.	Color'ess	05
۷.	Taste		Agrocable	Agrocobie
5.	Turbidiliy	NTU .	Nil	05
6.	TD\$	Mg/I	166.3	500
7.	iotal Hardness (as CaCO3)	Mg/I	10	300
8.	Chloride	Mg/I	32.50	250
9.	Iron	Mg/I	BOL	0.3
10.	Residual Frod Chlarine	Mg/l	BDL	0.2
11.	Calcium (as Ce)	Mg/I	6.41	75
12.	Magnesium	Mg/I	0.871	30
13.	Copper	Mg/I	BDu	0.08
14.	Manganese	Mg/I	BDL	0.12
15.	Sulphate	Mg/I	38	200
16.	Ruoride	Mg/I	BDL	0.87
17	Zine	Mg/I	BOL	03
18	Anionic Detergonis	Mg/i	BDL	0.1

😢 097247 34757 🔇 02836-237150 🐵 info@carthenvirotech.com 🛞 www.earthenvirotech.com



	- 1
_	_

8-egor	1 No; - EE/ENV/2021/07/075			Date: 27/07/2021
Sr. No.	Parameter	Unit	Result	Desirable Limit
39	Mineral Oil	Mg/l	BOL	0.01
20	Alkolinity	Mg/l	20	200
21	Aluminum	Mg/I	BOL	0.02
22	Baron	Mg/I	BDL	0.84
23	Barium	Mg/I	BDL	D.7
24	Silver	Mg/I	BD)L	0.1
25	Selenium	Mg/I	3DL	0.01
26	Molybdenum:	Mg/.	8D.	0.07
27	Sulphide	Mg/i	BDU	0.05
28	Ammonia	Mg/l	BDL	0.5
29	Chloramine	Mg/I	BDL	4.0
30	Phenolic Compound	Mg/I	BDL	D.QQ:
31	Nitrate	Mg/I	0.1	46
32	3acteriological Examination			
	(i) E.Coli Test	Per 100 ml	Absent	Absent

Note: ND: - Not Detected, BDL - Below Detectable Limit.

native Analyzed By:



- Analysis's subject to the condition in Which the Sample is received at our Laboratory.
- Reports can not be used as an evidence anywhere including Judia'ary purpose without our pilut permission.
- Scripte will be related till 15 days from the date of sampling

7 & 1p. Ground Floor, Madhav Palace, Plot No. 55, Sector-8, Opp. D-Mart Mall, Gandhidham-Kutch, 370201, Gujarat, India, Page 228 of 345

🙆 097247 34757 💿 02836-237150 💿 info@earthenvirotech.com 🛞 www.earthenvirotech.com





Report No: ~ EE/ENV/2021/07/096

Date: 27/07/2021

ANALYSIS REPORT

(For the Month of July- 2021)

Client Del	alis		Sample Details	
Nome	Address Survey Na. 169/p, Address Addani Port & Special Economic Zone Ta. Mundra, Dist. Kutab	stries Ltd.	Sample Code	BIL/W1
			Location	Raw Water (Namada)
Address			Quantilly	2L .
Sampling	Done By	Earth Environech team	Dale of Sampling	29/07/2021
Analysis S	ilarts on	21/07/2021	Sampling Method	IS 3025 (P-1)
Analysis (Completion On	27/07/2021	Sample Received	21/07/2021

WATER ANALYSIS RESULTS

Sr. No.	Parameters	Unit	Results	Reference Method
×	рН	_	7,7	IS 3025 (P-11)
2	Total Dissolved Solids	mg/l	/94.2	IS 3025 (P.16)
3.	Total Suspended Solids	mg/l	5.8	IS 3025 (P-17.)
4.	Chloride as Cl	mg/l	261.44	IS 3025 (P-32)
5.	Total Rardness as CaCO3	mg/l	76	IS 3025 (P-21)





- Analysis is subject to the condition in which the Sample is received at our Laboratory. 4
- Reports can not be used as an evidence anywhere including judic any purpose without our pilor permission. 4
- Sumple will be retained till 15 days from the data of sampling. a,

🚨 097247 34757 💿 02836-237150 🐵 info@carthenvirotech.com 🎯 www.carthenvirotech.com 7 & 15, Ground Floor, Madhav Palace, Plot No. 55, Sector-S, Opp. D. Mart Mail, Gundhildham-Kutch, 370201, Gujarat, India. Page 229 of 345



(Prescribed under rule 12-B)

Register containing particulars of monitoring of working environment required under section 7-A (a) (e). Name of the Department/Plant: Britannia Industries Limited-

- 1. Raw materials, by products and finished products involving in the process : Total Dust
- 2. Particular of sampling

	Date of Sa	ampling:	20/07/202	21					JE DATE	27/07/202 BIL/F37/0	
Sr. No	r. Location/	ldentifi ed Contam	Sampling Instrume nt used		Air borno otam nati		TWA concentration (As elven in		No of workers Exposed ce at the Rema		Name of Person person taking
		inant		No of samples	Range	Average	M@/m ⁹		being monito ed		sample
1	Paclong Area (Rusk Tuast 12:a)	RSPM (Total Dust]	RDS	U2	5-6	5.22	10	Gravimetr	IG 08-		Mr. Sagar Bhanderi



🙆 097247 34757 🕲 02836-237150 💿 info@carthenvirotech.com 🔘 www.earthenvirotech.com

7 & 15, Ground Floor, Madhav Palace, Plat Na. 95, Sector-8, Opp. D-Mart Mall, Gandhidham-Katch, 370201, Gujarat, India Page 230 of 345



(Prescribed under rule 12-8)

Register containing particulars of monitoring of working environment required under section 7-A (a) (c).

- Name of the Department/Plant: Britannia Industries Limited.
- 1. Raw materials, by products and finished products involving in the process : Total Dust
- 2. Particular of sampling

	Date of Sa	ampling:	20/07/202	1					ISSUE REF. 1	DATE NO	27/07/202 BIL/F37/09		
Sr. No	Location/ Operation Mentioned	Mentia ed Contam inant	Sempling Instrume ret used		Air borne Contamination		second	concentration (As given in second		ence 10d	No of workers Exposed at the iocation being	Romarios	Name of Person person taking sample
_				No of samples	Range	Average	Mg/m ³		_	monitor ed			
1	Mixing Area - Busk Plant	RSPM (Total Dust)	RDS	02	56	5.91	10	Gravin	wittis.	D9		Mr. Sagar Bhanderi	



7 & 15, Ground Floor, Madhav Palace, Piet No. 55, Sector-8, Opp. D-Mart Mall, Gandhidhorn-Kutch, 370201, Gujarat, India.

Page 231 of 345



(Prescribed under rule 12-B)

Register containing particulars of monitoring of working environment required under section 7-A (a) [e]. Nome of the Department/Plant: Britannia Industries Limited.

- 1. Raw materials, by products and finished products involving in the process : Total Dust
- 2. Particular of sampling

	Date of Sa	ampling:	20/07/202	21				-	ISSUE Ref. 1	DATE	27/07/2021 8IL/F37/09	
Sr. Ope	Location/ Operation Mentioned	identifi ed Contam Inant	Sampling instrume nt used	Ge	Air borne Atsminat		TWA concentration (As given in second schedule)	Refere Meth		No of workers Exposed at the location being	1	Name of Person person taking sample
_				No of samples	Range	Average	Mg/m ³		_	monitor ed		
ı	Raw Material Area	RSPM (Total Dustj	RDS	02	5-6	5.10	10	Gravimo	eeris	-25		Mr. Segar Bhanderl



😃 097247 34757 🔇 02836-237150 💿 info@earthenvirotech.com 💿 www.earthenvirotech.com

7 & 15, Ground moor, Madhav Palace, Plot No. 55, Sector 8, Opp. D-Mart Mail, Gandhidham-Kutch, 370201, Cujarat, India.

Page 232 of 345



(Prescribed under rule 12-B)

Register containing particulars of monitoring of working environment required under section 7-A (a) (c). Name of the Department/Plant: Britannia Industries Limited.

1. Raw materials, by products and finished products involving in the process ; Total Dust

2. Particular of sampling

			20/07/202						UE DATE	27/07/202 BIL/F37/10	
Sr. No	r. Describer	identifi ed Contam	ed nt used Contamination second Mether inant	R=ference Method	No of workers Exposed at the location being		Name of Person person taking sample				
		inaria		No of samples	Rang=	Average	Mg/m ³		monitor ed		
ı	Mpida and Sugar Handilita area	RSPM (Total Dust)	RUS	02	5-t	5.46	10	Grovimetr	i. 08	-	Mr. Sagar Əhanderi



🙆 097247 34757 🕓 02836-237150 🐵 info@earthenvirotech.com 🐵 www.carthenvirotech.com

7 & 15. Ground Floor, Madhav Palace, Flot No. 55, Sector-8, Opp. D-Mart Moll, Gaedhidham-Katan, 370201, Sujarat, India. Page 233 of 345



(Prescribed under rule 12-8) Register containing particulars of monitoring of working environment required under section 7-A (a) (e).

Name of the Department/Plant: Britannia Industries Limited. 1. Raw materials, by products and finished products involving in the process : Total Dust

- mentary of someling

			f sampling	1					SSUE REF. N		27/07/2021 BIL/F37/10	
ŚŦ.	Oberación	identifi ed Contam	Sampling Insurane at used		Air borne ntaminati	Ç n	TWA concentration (As given in second schedule)	Refer	2068	No of workers Exposed at the location being	Remarks.	Name of Person parson taking sample
Na		Inant		No of samples	Range	a Average Mg/m ³		_	monitor ed			
1	Maida Kandilug areq - Rusk	RSPM (Total Dust)	RD5	02	5-6	5.41	10	Gravin	petric	07		Mr. Səgəl Bhanderi





7 & 15, Ground Floor, Madhav Palace, Plot No. 55, Sector-8, Opp. D-Mort Mall, Candhidham-Kutch, 370201, Gujarat, India. Page 234 of 345



(Prescribed under rule 12-B) Register containing particulars of monitoring of working environment required under section 7-A (a) (c). Name of the Department/Plant: Britannia Industries Limited.

1. Row materials, by products and finished products involving in the process : Total Dust

where a fight method

	Date of \$a		t sampling 20/07/202						ISSUE REF. N		27/07/2021 BIL/\$37/10	
5r.	Location/	identifi ød	Sampling Instrume nt used		Air borne ntamīnati		TYVA concentration (As given in second schodule)	Relete		No of yorkers Exposed at the Jocation	Remarks	Name of Person person taking sample
No		Contain Inant		No of samples	Range	Average	Mg/m ²			being monitor ed		
1	Mixing area - Discult giant	959M 7otal Dust	RDS	02	5.6	5.64	10	Gravin	retra	C9		Mr. Sagar Ohanderi



🗵 097247 34757 💿 02836-237150 💿 info@earthenvirotech.com 🐵 www.earthenvirotech.com

7 & 15, Ground Floor, Madakiv Polace, Piol No. 55, Sector-8, Opp. D-Mart Mail, Gandaidhom-Kutch, 370201, Gujarot, India. Page 235 of 345





303-304, Shivalik-7, B/s. Bal Adalat, Gondal Road, RAJKOT - 360 002. Ph; +91 281 2360695 = E-mail : royalerwironment@live.com = admin@royalconsultancy.com

Ref.No.: 404/04/2021-22

Date: 30/04/2021

REPORT OF AMBIENT AIR QUALITY MONITORING

Name of Company: Ahlstrom Munksjo Fibercomposites India Pvt. Ltd.

Address: Mundra SEZ Intigrated Textile & Appartle Park, (MITAP), Plot No. - 07 Survey No. -141, Mundra, Kutch-370421

Test Method : As per IS Standards - 5182_2/4/6

Sr.No.	Particulars	Unit	Location No. 1	Location No. 2
01.	Location of Sampling	1973) (1974)	Nr. New Security Gate	Nr. Old Security Gate
02.	Date of sampling	(111)	24/04/2021	24/04/2021
03.	Time of sampling	Hr.	11.20	11.50
04.	Duration of sampling	Hrs.	24.00	24.00
05.	Dominant Wind Direction (From)		NE	NE
06.	Average Wind Speed	Km/Hr.	7.3	7.5
07.	Average flow rate during sampling	m³/minute	1.2	1.1
08.	Average flow rate for Gas sampling	Meter	0.2	0.2
09.	Permissible Limits of PM2.5	µg/m³	60	60
10.	Measured Concentration of PM2.5	µg/m ³	33	42
11.	Permissible Limits of PM10	µg/m²	100	100
12.	Measured Concentration of PM10	µg/m ³	71	62
13.	Permissible Limits of SO ₂	µg/m³	80	80
14.	Measured Concentration of SO ₂	µg/m ^a	15.3	12.8
15.	Permissible Limits of NO ₂	µg/m³	80	80
16.	Measured Concentration of NO ₂	µg/m ³	21.5	25.3

Fallet

Instrument Used : Ecotech make AAS - 217 BL , Gasious Sampler AAS 109, PM 2.5 Sampler AAS 127

Calibration Done on. : 15/06/2020

Diada Page 236 of 345 Royal Environment Auditing & Consultancy Service





303-304, Shivalik-7, B/s. Bei Adalat, Gondal Road, RAJKOT - 360 002. Ph.: +91 281 2360695 * E-mail : royalenvironment@live.com * admin@royalconsultancy.com

Ref.No.: 405/04/2021-22

Date: 30/04/2021

REPORT OF AMBIENT NOISE LEVEL MEASUREMENT

Name of Company : Ahlstrom Munksjo Fibercomposites India Pvt. Ltd. Address: Mundra SEZ Intigrated Textile & Appartle Park,

(MITAP), Plot No. - 07 Survey No. -141, Mundra, Kutch-370421

Date of sampling : 24/04/2021

Sr. No.	Location of Sampling	Day Time 6:00 AM - 10:00 PM	Night Time 10:00 PM - 6:00 AM
	Permissible Limits	75 dB(A)	70 dB(A)
01.	Nr. Sec.Main Gate	53.4	55.3
02	Nr. STP	65.4	56.8
03.	Nr. FO Storage Area	70.5	57.8

Instruments used : Sound level meter, Model : SL - 4030 (Lutron Make) Range : A - 30 to 80 dB, B-50 to 100 dB,C-80 to 130 Meter Calibration Done On : 12/09/2020

Deader Royal Environment Auditing & Consultancy Service Rajkot



Environment Auditing & Consultancy Service

303-304, Shivalik-7, B/s. Bal Adalat, Gondal Road, RAJKOT - 360 002. Ph.: +91 281 2360695 * E-mail : royalenvironment@live.com * admin@royalconsultancy.com

Ref.No.: 504/07/2021-22

Date: 26/07/2021

REPORT OF AMBIENT AIR QUALITY MONITORING

Name of Company: Ahlstrom Munksjo Fibercomposites India Pvt. Ltd.

Address: Mundra SEZ Intigrated Textile & Apparrle Park,

(MITAP), Plot No. - 07

Survey No. -141, Mundra,

Kutch-370421

Test Method : As per IS Standards - 5182_2/4/6

Sr.No.	Particulars	Unit	Location No. 1	Location No. 2
01.	Location of Sampling	21000	Nr. New Security Gate	Nr. Old Security Gate
02	Date of sampling	-	16/07/2021	16/07/2021
03.	Time of sampling	Hr.	11.30	10.55
04.	Duration of sampling	Hrs.	24.00	24.00
05.	Dominant Wind Direction (From)		sw	SW
06	Average Wind Speed	Km/Hr.	10.7	10.4
07.	Average flow rate during sampling	m ³ /minute	1.1	1.2
08.	Average flow rate for Gas sampling	Meter	0.2	0.2
09.	Permissible Limits of PM2.6	µg/m³	60	60
10.	Measured Concentration of PM2.5	µg/m³	37	40
11.	Permissible Limits of PM10	µg/m°	100	100
12.	Measured Concentration of PM10	µg/m ³	66	60
13.	Permissible Limits of SO ₂	µg/m³	80	80
14.	Measured Concentration of SO ₂	µg/m³	13.2	11.1
15.	Permissible Limits of NO;	µg/m³	80	80
16	Measured Concentration of NO ₂	µg/m²	19.8	22.8

Instrument Used : Ecotech make AAS - 217 BL , Gasious Sampler AAS 109, PM 2.5 Sampler AAS 127

Calibration Done on. : 15/06/2020

DPada ? Royal Environment Auditing & Consultancy Seage 238 of 345

Ashist Analyst





Ph.: +91 281 2360695 * E-mail : royalerwironment@live.com * admin@royaliconsultancy.com

Ref.No.: 505/07/2021-22

Date: 26/07/2021

REPORT OF AMBIENT NOISE LEVEL MEASUREMENT

Name of Company : Ahlstrom Munksjo Fibercomposites India Pvt. Ltd.

Address: Mundra SEZ Intigrated Textile & Apparrle Park,

(MITAP), Plot No. - 07 Survey No. -141, Mundra, Kutch-370421

Date of sampling : 16/07/2021

Sr. No.	Location of Sampling	Day Time 6:00 AM - 10:00 PM	Night Time 10:00 PM - 6:00 AM
	Permissible Limits	75 dB(A)	70 dB(A)
01.	Nr. Sec.Main Gate	51.9	49.8
02.	Nr. STP	67.2	54.6
03.	Nr. FO Storage Area	68.4	55.4

Instruments used : Sound level meter, Model : SL - 4030 (Lutron Make)

Range : A - 30 to 80 dB, B-50 to 100 dB,C-80 to 130 Meter

Calibration Done On : 12/09/2020

ade Royal Environment Auditing & Consultancy Service



Ashish Analyst



GPCB



ANALYSIS REPORT (AMBIENT AIR QUALITY MONITORING)

Report No.:	ECS/OCCL/A/21-22/481
Report issue Date:	07/08/2021
Field Data Sheet No.:	ECS/FDS/07/21/032
Sample ID No.:	ECS/ID/A-150-153/08/21/01-04
Name & Add. of Industry:	ORIENTAL CARBON & CHEMICALS LIMITED (PCB ID: 13896) Plot No: 141/P, Mundra SEZ, Tal:- Mundra, Dist.: Kutch 370421.
Analysis Started on:	28/07/2021
Analysis Completed on:	05/08/2021
Sampling Done By:	Envirochem Consultancy Services Team.
Sampling Method:	CPCB Guideline.

> Test Parameter Results

			Location	Nr. Office Area	Nr. R O Plant	Nr. Storage Area (U34)	Nr. (CF) Boiler Area	Permissible Limit
Sr. No.	Test Parameter	Unit	Date of Sampling	26/07/2021	26/07/2021	27/07/2021	27/07/2021	(As per NAAQMS)
			Test Method		Resi	ilts		
1.	Particulate Matter. (PMas)	µg/m³	IS - 5182, Part - 23	78.64	85.83	88.47	74.29	100 -
2,	Particulate Matter. (PMz.t)	µg/m³	ECS/AIR/SOP/11	26,56	33.16	48.52	24.57	60
3.	Sulphur Dioxide (SO1)	µg/m ³	15 - 5182, Part - 2	16.32	19.34	21.84	17.65	80
4.	Nitrogen Dioxide (NOx)	µg/m³	15 - 5182, Part - 6	20.49	24.18	21.61	22.83	80

Sampling Done by:

Tested By:

Authorized by:

Consul/ ECS aikol

2|Page

Office No.: 201, Rodhika, Rodhokrushna Nagar, Street No.: 1, Opp. Vivek & Lathiya Motors, B/h. Umiya Mobile, Gondal Road, Rojkot-360 004. M : 98791 88568. E : environment consultancy@gmail.com, W : www.environhem.co.in Page 240 of 345



CONSULTANCY SERVICES

Recognized Environmental Auditor (Schedule-II)

GPCB



TEST REPORT (STACK EMISSION ANALYSIS REPORT)

Report No.:	ECS/OCCL/S/21-22/482
Report issue Date:	07/08/2021
Field Data Sheet No.:	ECS/FDS/07/21/032
Sample ID No.:	ECS/ID/S-190-193/08/21/01-04
Name & Add. of Industry:	ORIENTAL CARBON & CHEMICALS LIMITED (PCB ID: 13896) Plot No: 141/P, Mundra SEZ, Tal:- Mundra, Dist.: Kutch 370421.
Analysis Started on:	28/07/2021
Analysis Completed on:	04/08/2021
Sampling Done By:	Envirochem Consultancy Services Team.
Sampling Method:	Sampling: Guidelines on methodologies for source emission monitoring LATS/80/2013-14

> General Stack Monitoring Observation

Stack Attached to	CF Boiler	D. G. Set (1010 KVA)	Refiner (U1)	Refiner (U2)
Fuel Used	Coal/Agro waste	HSD	HSD	HSD
Stack Height in (Meter)	40	22	10	10

> Test Parameter Results

			Stack attached to	CFB Boiler	D. G. Set (1010 KVA)	Refiner (U1)	Refiner (U2)	Permissible
Sr. No.	Test Parameter	Unit	Sampling Date	26/07/21	27/07/21	27/07/21	27/07/21	Limit as per GPCB
			Test Method		Re	sults		Consent
1.	Particulate Matter (PM)	mg/Nm ³	IS: 11255 (Part-1)	34.28	72.41	41.64	38.15	150
2.	Sulphur Dioxide (SO ₂)	ppm	IS: 11255 (Part-2)	26.74	24.96	21.58	22.46	100
3.	Oxide of Nitrogen (NO _x)	ppm	IS: 11255 (Part-7)	18.56	14.38	12.39	14.28	50

Sampling Done by:

Tested By:

ECS

Patho?

3|Page

Office No.: 201, Radhika, Radhakrushna Nagar, Street No.: 1, Opp. Vivek & Lathiya Motors, B/h. Umiya Mobile, Gondal Road, Rojkot-360 004. M : 98791 88568. E : envirochem.consultancy@gmail.com, W : www.envirochem.co.in Page 241 of 345



INSULTANCY SERVICES

Recognized Environmental Auditor (Schedule-II)

GPCE



TEST REPORT WASTE WATER ANALYSIS REPORT

Report No.:	ECS/0CCL/W/21-22/483
Report issue Date:	07/08/2021
Field Data Sheet No.:	ECS/FDS/07/21/032
Sample ID No.:	ECS/ID/W-141-144/08/21/01-04
Name & Add. of Industry:	ORIENTAL CARBON & CHEMICALS LIMITED (PCB ID: 13896) Plot No: 141/P, Mundra SEZ, Tal:- Mundra, Dist.: Kutch 370421.
Date of Sampling:	27/07/2021
Analysis Started on:	29/07/2021
Analysis Completed on:	05/08/2021
Sampling Done By:	Envirochem Consultancy Services Team.
Sampling Procedure:	IS 3025 Part 1
Mode of Collection	Grab
Parameters Analyzed onsite	pH & Temperature

> Test Parameter Results

Sr.	VILMOONNER		GPCB limit for		Res	ults	
No.	Parameters	Test Method	Treated Effluent	ETP Inlet	Aeration	Without Filtration	ETP Outlet
1.	pH @ 25 ° C	(APHA 23 rd Ed.,2017, 4500-H*B)	6.5 - 8.5	6.65	6.57	6.95	7.14
2.	Temperature	(APHA 23 rd Ed.,2017,2550)	40 °C.	28,6	27.2	26.4	27.8
3.	Color (pt. co. scale.)	(APHA 23rd Ed.2017,2120)	100 Units	2.8	3.9	0.8	Colorless
4.	Suspended Solids	(APHA 23 rd Ed.,2017,2540 -D)	100 mg/L	58	84	31	23
5.	Oil & Grease (mg/L)	(APHA 23rd Ed.,2017,5220-B)	10 mg/L	1.9	1.3	1.0	BDL
6.	BOD (3 days at 27 °C)	(APHA 23 rd Ed.,2017,5210-B)	30 mg/L	11.6	10.8	6.3	6.2
7,	COD	(APHA 23 rd Ed.,2017,5220-B)	100 mg/L	183	145	58	57
8.	Chlorides	(APHA 23 rd Ed.,2017,4500-Cl)	600 mg/L	568	674	497	482



4|Page

Office No.: 201, Radhika, Radhakrushna Nagar, Street No.: 1, Opp. Vivek & Lathiya Matars, B/h. Umiya Mobile, Gandal Road, Rajkat-360 004, M : 98791 88568. E : envirachem.consultancy@gmail.com, W : www.envirachem.co.in Page 242 of 345



GPCE



9.	Sulphates	(APHA 23 rd Ed.,2017,4500-E)	1000 mg/L	93	98	104	102
10.	Total Dissolved Solids	(APHA 23 ⁿⁱ Ed.,2017,2540- C)	2100 mg/L	1131	1361	1385	1377
11.	Phenolic Compound	IS 3025(Part 43)1992, Amd.2	02 mg/L	BDL	BDL	BDL	BDL
12.	Ammonical Nitorgen	(APHA 23 rd Ed.,2017,4500 NH ₃ -B&C)	50 mg/L	5.4	8.6	3.4	3.3
13.	Sodium Absorption Ratio	IS 11624	26	7.2	9.1	9.3	9.2
14.	Total Chromium (As Cr)	(APHA 23 rd Ed.,2017,3111-B)	0.2 mg/L	BDL	BDL	BDL	BDL
15.	Hexavalent Chromium (As Cr+6)	(APHA 23 rd Ed.,2017,3500 Cr- B)	0.1 mg/L	BDL	BDL	BDL.	BDL
16.	Total Copper (As Cu)	(APHA 23 rd Ed.,2017,3111-B)	1.0 mg/L	BDL	BDL	BDL	BDL.
17.	Total Iron (As Fe)	(APHA 23 rd Ed.,2017,3111-B)	1.0 mg/L	BDL	BDL	BDL.	BDL

BDL = Below Detectable Limit.

(AL) Sampling Done by:

0 Tested By:

onsulta Authorized by: 500 ECS

5|Page

Office No.: 201, Rodhika, Rodhakrushna Nagar, Street No.: 1, Opp. Vivek & Lathiya Matars, B/h. Umiya Mobile, Gondal Road, Rajkat-360 004, M | 98791 88568. E : envirochem.co.to.com/@gmail.com, W : www.envirochem.co.in Page 243 of 345



GPCB



TEST REPORT WASTE WATER ANALYSIS REPORT

Report No.:	ECS/OCCL/W/21-22/484
Report issue Date:	07/08/2021
Field Data Sheet No.:	ECS/FDS/07/21/032
Sample ID No.:	ECS/ID/W-145-146/08/21/01-02
Name & Add. of Industry:	ORIENTAL CARBON & CHEMICALS LIMITED (PCB ID: 13896) Plot No: 141/P, Mundra SEZ, Tal:- Mundra, Dist.: Kutch 370421.
Date of Sampling:	27/07/2021
Analysis Started on:	29/07/2021
Analysis Completed on:	05/08/2021
Sampling Done By:	Envirochem Consultancy Services Team.
Sampling Procedure:	IS 3025 Part 1
Mode of Collection	Grab
Parameters Analyzed onsite	pH & Temperature

Test Parameter Results

Sr. No.	Barran sterre	Test Method	GPCB limit for	Results		
	Parameters		Treated Effluent	STP Inlet	STP Outlet	
1.	pH @ 25 ° C	(APHA 23 rd Ed.,2017, 4500-H+B)	6.5 - 8.5	7.00	6.70	
4.	Suspended Solids (APHA 23 ^{ed} Ed., 2017, 2540 - D)		30 mg/L	156.8	25.9	
6.	BOD (3 days at 27 °C)	(APHA 23 rd Ed.,2017,5210-B)	20 mg/L	189.3	14.3	
8,	Residual Chlorine	(APHA 23 ⁻⁴ Ed.2017,4500 CI-B)	0.5 Min		0.67	

BDL = Below Detectable Limit.

Sampling Done by:

Tested By:

onsult. Authorized by: ECS

6|Page

Office No.: 201, Radhika, Radhakrushna Nagar, Street No.: 1, Opp. Vivek & Lathiya Motors, B/h. Umiya Mobile, Gondal Road, Rajkot-360 004. M | 98791 88568. E : envirochem.consultancy@gmail.com, W : www.envirochem.co.in Page 244 of 345



GPC



TEST REPORT (NOISE MONITORING REPORT)

Report No.:	ECS/OCCL/N/21-22/485			
Report issue Date:	07/08/2021			
Field Data Sheet No.:	ECS/FDS/07/21/032			
Sample ID No.:	ECS/ID/N-49/08/21/01			
Name & Add. of Industry:	ORIENTAL CARBON & CHEMICALS LIMITED (PCB ID: 13896) Plot No: 141/P, Mundra SEZ, Tal:- Mundra, Dist.; Kutch 370421.			
Date of Monitoring:	27/07/2021			
Sampling Done By:	Envirochem Consultancy Services Team.			
Sampling Method:	IS:9989:1981			

> Results

Sr. No.	Location	Noise Level dB(A) (Day Time)	Permissible Limit GPCB	
1,	Near Office Area	53.2		
2.	Near Main Gate	541		
3,	Near RO Plant	54.2		
4.	Near ETP	65.2		
5,	Near STP	70.4	<75 dB(A)	
6.	Near CFPC Boiler	66.8	(Day Time)	
7.	Near Material Gate	63.3		
В.	Near Refiner Gate	72.8		
9.	Near Storage Area	67.4		
10.	Near Plant Boundary	58.3		

Note: Ambient Air Quality Standards in respected of Noise as per CPCB.

Area		Limit in dB (A) Leq		
Area Code	Category of Area/Zone	Day Time (6:00 am to 10:00 pm)	Night Time (10:00 pm to 6:00 am)	
(A)	Industrial area	75	70	
(8)	Commercial area	65	55	
(C)	Residential area	55	45	
(D)	Silence Zone	50	40	

we Sampling Done by:

7|Page



Authorized by:

Office No.: 201, Radhika, Radhakrushna Nagar, Street No.: 1, Opp. Vivek & Lathiya Motors, B/h. Umiya Mobile, Gondal Road, Rajkot-360 004, M : 98791 88568. E : envirochem.consultance@gmail.com, W : www.envirochem.co.in Page 245 of 345



GPCB




TEST REPORT (HAZARDOUS WASTE ANALYSIS REPORT)

Report No.:	ECS/0CCL/H/21-22/486			
Report issue Date:	07/08/2021			
Field Data Sheet No.:	ECS/FDS/07/21/032			
Sample ID No.:	ECS/ID/H-14/08/21/01			
Name & Add. of Industry:	ORIENTAL CARBON & CHEMICALS LIMITED (PCB ID: 13896) Plot No: 141/P, Mundra SEZ, Tal:- Mundra, Dist.: Kutch 370421.			
Date of Sampling:	27/07/2021			
Analysis Started on:	28/07/2021			
Analysis Completed on:	03/08/2021			
Sampling Done By:	Envirochem Consultancy Services Team.			
Sampling Location:	ETP Sludge			
Sampling Method:	EPA SW 846			

Test Parameter Results

Sr. No.	Parameters	Test Method	Unit	Results
1.	pH @ 25 " C	(APHA 23rd Ed., 2017, 4500-H*B)		8.24
2.	Moisture Content	(APHA 23rd Ed., 2017, 2540 D)	96	28.51
3.	Loss of Ignition	(APHA 23 rd Ed., 2017, 2540 E)	%	45.28
4.	Volatile Solids	(APHA 23rd Ed., 2017, 2540 E)	%	31.67





ansulta Authorized by: ECS Rain

8|Page

Office No.: 201, Radhika, Radhakrushna Nagar, Street No.: 1, Opp. Vivek & Lathiya Motors, B/h. Umiya Mobile, Gondal Road, Rajkat-360 004. M : 98791 88568. E : ePage 246 of 345



Report No: - EE/ENV/2021/09/028

Date: 09/09/2021

ANALYSIS REPORT

(For the month of September - 2021)

Client De	atails		Sample Details	
Name M/s. Terram Geosynthetics Pvt, Ltd.		Sample Code	TGPL/AA1	
Address	Plot No.: 5, Block - 8, Sector-12 S.		Location	Near Security Gate
Audiess			Quantity	N/A
1	Sampling Done By Earth Envirotech Team		Date of Sampling	04/09/2021
Analysis Starts on 04/09/2021 Analysis Completion 07/09/2021		04/09/2021	Sampling Method	IS 5182: Part - 5: 2014
		Sample Received	04/09/2021	

AMBIENT AIR MONITORING RESULTS

			Results	National Ambient	
Sr. No.	Parameters	Unit	Near Security Gate	Air Quality Slandards (NAAQS)	Reference Method
1.	Particulate Matter PMI0	µg/m²	61.52	100	IS 5182 Part 23 : 2017
2.	Particulate Matter PM2.5	µg/m³	22.65	-60	CPCB manual Volume I
З.	Sulphur Dioxide (SO ₂)	µg/m ³	16.87	80	IS 5182 Part 2 : 2017
4,	Nitrogen Dioxide (NO2)	µg/m³	20.71	80	IS 5182 Part 6 : 2017

Analyzed By:



Analysis is subject to the condition in Which the Sample is received at our Laboratory. ٠

- Reports can not be used as an evidence anywhere including judiciary purpose without our prior permission. .
- Sample will be retained sill 15 Days from the date of sampling. .

O 097247 34757 ◎ 02836-237150 info@earthenvirotech.com www.earthenvirotech.com



Report No: - EE/ENV/2021/09/029

Date: 09/09/2021

ANALYSIS REPORT (For the month of September - 2021)

Client Details			Sample Details		
Name	Name M/s. Terram Geosynthetics Pvt. Ltd.		Sample Code	TGPL/AA2	
*******		lock - B, Sector-12 S,	Location	Near Canteen Area	
Address	Adani Port & SEZ, Tal: Mundra, Dist: Kulch.		Quantity	N/A	
Sampling	Sampling Done By Earth Envirotech Team		Date of Sampling	04/09/2021	
Analysis Starts on 04/09/2021 Analysis Completion 07/09/2021		04/09/2021 Sampling Method		IS 5182: Part - 5: 2014	
		07/09/2021	Sample Received	04/09/2021	

AMBIENT AIR MONITORING RESULTS

			Results	National Amblent	
Sr. No.	Parameters	Unit	Near Security Gate	Air Quality Standards (NAAQS)	Reference Method
L.	Particulate Matter PMia	µg/m³	56.25	100	IS 5182 Part 23 : 2017
2	Particulate Matter PM2.1	hð/w3	19.43	60	CPCB manual Volume I
3.	Sulphur Dioxide (SO ₂)	µg/m ²	15.29	80	IS 5182 Part 2 : 2017
4.	Nitragen Dioxide (NO2)	µg/m ³	18.06	80	IS 5182 Part 6 : 2017

Analyzed By:



Analysis is subject to the condition in Which the Sample is received at our Laboratory.

Reports can not be used as an evidence anywhere including judiciary purpose without our prior permission. .

Sample will be retained fill 15 Days from the date of sampling.

(2) 097247 34757 (2) 02836-237150 (2) info@earthenvirotech.com (2) www.earthenvirotech.com



Report No: - EE/ENV/2021/09/030

Date: 09/09/2021

ANALYSIS REPORT (For the month of September - 2021)

Client De	tails		Sample Details		
Name		n Geosynthetics Pvt. Ltd.	Sample Code	TGPL/ST1	
Address	Plot No.: 5, Block – B, Sector-12, S, Adani Port & SEZ, Tal: Mundra, Dist: Kutch.		Location	Boiler	
Address			Sampling Instrument	Stack Monitoring Kit	
Sampling Done By		Earth Envirotech Team	Date of Sampling	04/09/2021	
Analysis S		04/09/2021	Sampling Method	Guidelines on methodologies for source emission monitoring LATS/80/2013-14	
Analysis Completion On		07/09/2021	Sample Received Date	04/09/2021	

STACK MONITORING ANALYSIS RESULTS

Sr.	1000		Results	Limit as	Reference Method
No.	Parameters	Unit	Boiler	GPCB Norms	
1.	Particulate Matter (PM)	mg/Nm ³	78.21	150	I\$ 11255 ; Port 1
2.	Sulphur dioxide (SO2)	ppm	26.57	100	IS 11255 : Part 2
3.	Oxides of Nitrogen (NOx)	ppm	22.33	50	IS 11255 : Part 7

Analyzed By:



Analysis is subject to the condition In Which the Sample is received at our Laboratory.

- Reports can not be used as an evidence anywhere including judiciary purpose without our prior permission.
- Sample will be retained till 15 days from the date of sampling.

7 & 15, Ground Floor, Madhov Palace, Plot No. 55, Sector-8, Opp. D-Mart Mall, Gandhidham-Kutch, 370201, Gujarat, India, Page 249 of 345

🖸 097247 34757 🔇 02836-237150 💿 info@earthenvirotech.com 🐵 www.earthenvirotech.com



Report No: - EE/ENV/2021/09/031

Date: 09/09/2021

ANALYSIS REPORT

(For the month of September - 2021)

Client De	tails		Sample Details	
Name	Name M/s. Terram Geosynthetics Pvt, Ltd.		Sample Code	TGPL/ST2
	Plot No.: 5. Block – B. Sector-12. 5. Adani Port & SEZ. Tal: Mundra. Dist: Kutch.		Location	D.G.Set
Address			Sampling Instrument	Stack Monitoring Kit
Sampling	Done By	Earth Envirotech Team	Date of Sampling	04/09/2021
Analysis Starts on 04/09/2021		04/09/2021	Sampling Method	Guidelines on methodologies for source emission monitoring LATS/80/2013-14
Analysis Completion On 07/09/2021		Sample Received Date	04/09/2021	

STACK MONITORING ANALYSIS RESULTS

		1	Results	Limit as	
Sr. No.	Parameters	Unit D.G.Set		GPCB Norms	Reference Method
1,	Particulate Matter (PM)	mg/Nm ³	73.25	150	IS 11255 : Part 1
2.	Sulphur dioxide (SO ₂)	ppm	22.68	100	IS 11255 : Part 2
Э.	Oxides of Nilrogen (NOx)	ppm	18.74	50	IS 11255 : Part 7

amin Analyzed By:



Analysis is subject to the condition in Which the Sample is received at our Laboratory.

- Reports can not be used as an evidence anywhere including judiciary purpose without our prior permission.
- Sample will be retained till 15 Days from the date of sampling.

O 097247 34757 O 02836-237150 G info@earthenvirotech.com G www.earthenvirotech.com

7 & 15, Ground Floor, Machav Palace, Plot No. 55, Spage 250 of 345rt Mall, Gandhidham-Kutch. 370201, Gujarat, India.





Report No: - EE/ENV/2021/09/032

Date: 09/09/2021

ANALYSIS REPORT (For the month of September - 2021)

Client Det	alls		Sample Details	
Name M/s. Terram Geosynthetics Pvt. Ltd.		M/s. Terram Geosynthetics Pvt, Ltd. Sample		TGPL/N1-N5
	Plot No.	E Block B Sector 12 5	Location	As per table
Address	Plot No.: 5. Block – B. Sector-12 S. Adani Port & SEZ. Tal: Mundra, Dist: Kutch.		Quantity	NA
Address			Date of Measurement	04/09/2021
Measurement Done By		Earth Envirotech Team	Sampling Instrument	Sound Level Meter (HTC/SL-1350)
Measurement Completion Date		04/09/2021	Sampling Method	IS 9876 : 1981 & 9989 : 1981

NOISE MONITORING RESULTS

			Day Time	Night Time Spot Noise Level dB (B) Maximum	
Sr. No.	Location Name	Units	Spot Noise Level dB (A) Maximum		
Standard Limit		dB	75	70	
1.	Brattice	dB	73.5	70.8	
2.	Extruder Floor	dß	69.2	67.5	
3.	HDPE Area	dB	69.8	65.8	
4,	Near Capstan Machine	dB	70.6	68.1	
5.	Near Winder Area	dB	68.1	66.4	
6.	Utility Area	dB	67.8	64.7	

Queitei Analyzed By:

ENVIRONS ARO uthorized Signator · 1401

Analysis is subject to the condition in Which the Sample is received at our Laboratory.

Reports can not be used as an evidence anywhere including judiciary purpose without our prior permission.

Sample will be relained fill 15 days from the date of sampling.

O 097247 34757 O 02836-237150 O info@earthenvirotech.com O www.earthenvirotech.com

7 & 15, Ground Floor, Madhav Palace, Plot No. 55, Sector-8, Opp. D-Mart Mall, Gandhidham-Kutch, 370201, Gujarat, India. Page 251 of 345





Report No: - EE/ENV/2021/09/033

Date: 09/09/2021

ANALYSIS REPORT (For the month of September - 2021)

Client De	tails		Sample Details	
Name	ame M/s. Terrom Geosynthetics Pvt. Ltd.		Sample Code	TGPL/L1
	Plot No.: 5, Block – B, Sector-12, S, Adani Port & SEZ, Tal: Mundra, Dist: Kutch.		Location	As per table
Address			Quantity	NA
Autoress			Date of Measurement	04/09/2021
Measurement Done By Measurement Completion Date		Earth Envirotech Team	Sampling Instrument	Lux Meter
		s i une une si		(LX-101 A)
		16/05/2021	Sampling Method	Lutron - LX-101 Irist, Manual

LUX MONITORING RESULTS

Sr. No.	Location Name	In Lux (Day Time)	In Lux (Night Time)
1.	Near Capstan Machine	306	300





Analysis is subject to the condition in Which the Sample Is received at our Laboratory.

Reports can not be used as an evidence anywhere including judiciary purpose without our prior permission.

Sample will be retained till one 15 days from the data of sampling.

7 & 15, Ground Floor, Madhav Palace, Plot No. 55, Sector-8, Opp. D-Mart Mall, Gandhidham-Kutch. 370201, Gujarat, India.

Page 252 of 345

O 097247 34757 O 02836-237150 O info@earthenvirotech.com 🐵 www.earthenvirotech.com



Report No: - EE/ENV/2021/09/034

Dole: 09/09/2021

ANALYSIS REPORT (For the month of September - 2021)

Client De	tails		Sample Details		
Name M/s. Terram Geosynthetics Pvt. Ltd.		Sample Code	TGPL/WW1		
Address Plot No.: 5, Blo		ck - B. Sector-12 S.	Location	STP outlet	
	Adani Port & SEZ, Tal; Mundra, Dist: Kutch.		Quantity	2 L	
Sampling	Done By	Earth Envirotech Team	Date of Sampling	04/09/2021	
Analysis Starts on		04/09/2021	Sampling Method	APHA 1060	
Analysis Completion On		09/09/2021	Sample Received Date	04/09/2021	

WASTE WATER ANALYSIS RESULTS

Sr. No.	Parameters	Unit	Results	Reference
1.	pH		6.7	IS 3025 (P-11)
2.	Total Suspended Solids	mg/l	27	IS 3025 (P-17)
3.	Biochemical Oxygen Demand (5 days at 20°C)	mg/l	19.3	APHA 5210
4.	Fecal coll form MPN/100	MPN/100 ml	absent	APHA 9221

a mint Analyzed By:



Analysis is subject to the condition in Which the Sample is received at our Laboratory. ٠

Reports can not be used as an evidence anywhere including judickary purpose without our prior permission. .

Sample will be retained till 15 Days from the date of sampling.

🙆 097247 34757 🔇 02836-237150 🗐 info@earthenvirotech.com 📵 www.earthenvirotech.com





Report No: - EE/ENV/2021/09/035

Date: 09/09/2021

ANALYSIS REPORT (For the month of September - 2021)

Client De	talls		Sample Details		
Name M/s. Terram Geosynthetics Pvt. Ltd.		Sample Code	TGPL/WW2		
		ck-8, Sector-12 S,	Location	ETP outlet	
	Adani Port & SEZ, Tal: Mundra, Dist: Kutch.		Quantity	2 L	
Sampling	Done By	Earth Envirotech Tearn	Date of Sampling	04/09/2021	
Analysis Starts on 0		04/09/2021	Sampling Method	APHA 1060	
Analysis Completion On		09/09/2021	Sample Received Date	04/09/2021	

WASTE WATER ANALYSIS RESULTS

Sr. No.	Parameters	Unit	Results	Reference
1.	pH		7.1	IS 3025 (P-11)
2.	Temperature	°C.	31	APHA 2550 B
3,	Colour	Units	12	15 3025 (P-4)
4,	Total Dissolved Solids	mg/l	1984	IS 3025 (P-16)
5.	Total Suspended Solids	mg/l	26	IS 3025 (P-17)
6.	Oil & Grease	mg/i	1.4	IS 3025 (P-39)
7.	Ammonical Nitrogen	mg/l	9.3	IS 3025 (P-34)
8.	Chemical Oxygen Demand	mgA	80.9	15 3025 (P-58)
9.	Biochemical Oxygen Demand (5 days at 20°C)	mg/l	18.6	APHA 5210
10.	Residual Chlorine	mg/l	NU	IS 3025 (P-26)
11,	Percent Socium	%	5.9	IS 3025 (P-45)

arrivel Analyzed By:



Analysis is subject to the condition in Which the Sample is received at our Laboratory.

- Reports can not be used as an evidence onywhere including judiciary purpose without our prior permission. ٠
- Sample will be retained till 15 Days from the date of sampling. .

O 097247 34757 O 02836-237150 O info@earthenvirotech.com 🕝 www.earthenvirotech.com

7 & 15, Ground Floor, Madhav Palace, Plot No. 55, Sector-8, Opp. D-Mart Mall, Gandhidham-Kutch, 370201, Gujarat, India. Page 254 of 345





Date: 24/05/2021

ANALYSIS REPORT (For the month of May - 2021)

Client De	tails		Sample Details		
Name M/s. Terram Geosynthetics Pvt. Ltd.		Sample Code	TGPL/AA1		
		ck-B, Sector-12 S.	Location	Near Security Gate	
Address	Adani Port & SEZ, Tal: Mundra, Dist: Kutch		Quantity	N/A	
Samoling Done By Earth Envirotech Team Analysis Starts on 15/05/2021 Analysis Completion On 21/05/2021			Date of Sampling	15/05/2021	
		15/05/2021	Sampling Method	IS 5182: Part - 5: 2014	
		21/05/2021	Sample Received Date	15/05/2021	

AMBIENT AIR MONITORING RESULTS

			Results	National Ambient	
Sr. No.	Parameters	Unit	Near Security Gate	Air Quality Standards (NAAQS)	Reference Method
1,	Particulate Matter PM10	µg/m ³	77.54	100	IS 5182 Part 23 : 2017
2.	Particulate Matter PM2.5	µg/m ³	31.20	60	CPCB manual Volume I
3,	Sulphur Dioxide (SO2)	µg/m³	23.54	80	IS 5182 Part 2 : 2017
4.	Nitrogen Dioxide (NO2)	µg/m ³	21.47	80	IS 5182 Part 6 : 2017

 \bigcirc





Analysis is subject to the condition in Which the Sample is received at our Laboratory.

Reports can not be used as an evidence anywhere including judiciary purpose without our prior permission.

Sample will be retained till 15 Days from the date of sampling.

O 097247 34757 O 02836-237150 O info@earthenvirotech.com O www.earthenvirotech.com

7 & 15, Ground Floor, Madhav Palace, Plot No. 55, Sector-8, Opp. D-Mart Mall, Gandhidham-Kutch, 370201, Gujarat, India. Page 255 of 345



Report No: - EE/ENV/2021/05/021

Date: 24/05/2021

ANALYSIS REPORT (For the month of May - 2021)

Client Det	Client Details		Sample Details	
Name	M/s. Terran	Geosynthetics Pvt. Ltd.	Sample Code	TGPL/ST1
5197200	Plot No.: 5, Black - B, Sector-12 S,		Location	Boller
Address	Adani Port Dist: Kutch	& SEZ, Tal: Mundra.	Sampling Instrument	Stack Monitoring Kit
Sampling	Done By	Earth Envirotech Team	Date of Sampling	15/05/2021
alysis Starts on		15/05/2021	Sampling Method	Guidelines on methodologies for source emission monitoring LATS/80/2013-14
Analysis (On	Completion	21/05/2021	Sample Received Date	15/05/2021

STACK MONITORING ANALYSIS RESULTS

Sr.	Parameters	Unit	Results	Limit as per GPCB	Reference Method
No.			Boiler	Norms	
٦.	Particulate Matter (PM)	mg/Nm ³	90.78	150	IS 11255 : Part 1
2.	Sulphur dioxide (SO2)	ppm	25.41	100	IS 11255 : Part 2
4	Oxides of Nitrogen (NOx)	ppm	24.24	50	IS 11255 : Part 7

axpensi Analyzed By:



Analysis is subject to the condition in Which the Sample Is received at our Laboratory.

Reports can not be used as an evidence anywhere including judiciary purpose without our prior permission.

Sample will be retained till 15 days from the date of sampling.

O97247 34757 O 02836-237150 O info@earthenvirotech.com O www.earthenvirotech.com

7 & 15, Ground Floor, Madhav Palace, Plot No. 55, Sector-8, Opp. D-Mart Mall, Gandhidham-Kutch. 370201, Gujarat, India. Page 256 of 345





Date: 24/05/2021

ANALYSIS REPORT (For the month of May - 2021)

Client De	ails		Sample Details		
Name	M/s. Terram Ge	osynthetics Pvt. Ltd.	Sample Code	TGPL/ST2	
		k-B, Sector-12 S,	Location	D.G.Set	
Address Adani Port & SEZ, Tal: Mundra, Dist: Kutch,		Z, Tal: Mundra,	Sampling Instrument	Stack Monitoring Kit	
Sampling		Earth Envirotech Team	Date of Sampling	15/05/2021	
Analysis S	Starts on	15/05/2021	Sampling Method	Guidelines on methodologies for source emission monitoring LATS/80/2013-14	
Analysis (Completion On	21/05/2021	Sample Received Date	15/05/2021	

STACK MONITORING ANALYSIS RESULTS

Sr	772577777772.0CH	122-221	Results	Limit as	Reference Method
Sr. No.	Parameters	Unit	D.G.Set	per GPCB Norms	
١.	Particulate Matter (PM)	mg/Nm ³	81.27	150	IS 11255 : Part 1
2.	Sulphur diaxide (SO2)	ppm	26.87	100	IS 11255 : Part 2
3.	Oxides of Nitrogen (NOx)	ppm	21.14	50	IS 11255 : Part 7

Comuni Analyzed By:



Analysis is subject to the condition in Which the Sample is received at our Laboratory.

Reports can not be used as an evidence anywhere including judiciary purpose without our prior permission.

Sample will be relained fit 15 Days from the date of sampling.

O 097247 34757 O 02836-237150 O info@earthenvirotech.com O www.earthenvirotech.com

7 & 15, Ground Floor, Madhav Palace, Plot No. 55, Sector-8, Opp. D-Mart Mall, Gandhidham-Kutch. 370201, Gujarat, India Page 257 of 345





Date: 24/05/2021

ANALYSIS REPORT (For the month of May - 2021)

Client De	tails		Sample Details		
Name M/s. Terram Geosynthetics Pvt. Ltd.		Sample Code	TGPL/ST3		
	1 S M S O M S O M S O M S	Block - B, Sector-12 S,	Location	Drying Oven	
Address	Dist: Kutch	& SEZ, Tal: Mundra.	Sampling Instrument	Stack Monitoring Kit	
Sampling	Done By	Earth Envirotech Team	Date of Sampling	15/05/2021	
Analysis S	itarts on	15/05/2021	Sampling Method	Guidelines on methodologies for source emission monitoring LATS/80/2013-14	
Analysis (On	Completion	21/05/2021	Sample Received Date	15/05/2021	

STACK MONITORING ANALYSIS RESULTS

Sr.	Barrana altara	11-18	Results	Limit as	Reference Method
No.	Parameters	Unit	Drying Oven	per GPCB Norms	
1.	Particulate Matter (PM)	mg/Nm ³	88.56	150	IS 11255 : Part 1
٩,	Sulphur dioxide (SO2)	ppm	26.54	100	IS 11255 : Parl 2
3.	Oxides of Nitrogen (NOx)	ppm	24.74	50	IS 11255 : Part 7

Analyzed By: Astroney



Analysis is subject to the condition in Which the Sample is received at our Laboratory.

Reports can not be used as an evidence anywhere including judiciary purpose without our prior permission.

Sample will be relained till 15 days from the date of sampling.

O97247 34757
 O2836-237150
 info@earthenvirotech.com
 www.earthenvirotech.com
 A 15. Ground Floor, Madhav Palace, Plot No. 55. Sector-8. Opp. D-Mart Mall, Gandhidham-Kutch. 370201, Gujarat, India.
 Page 258 of 345





Report No: - EE/ENV/2021/05/024

Date: 24/05/2021

ANALYSIS REPORT

(For the month of May - 2021)

Client Detc	alls		Sample Details	
Name	M/s. Terran	n Geosynthetics Pvt, Ltd.	Sample Code	TGPL/N1-N5
0.0001100	Plot No.: 5.	Block - B, Sector-12 S.	Location	As per table
Address	Adani Port & SEZ, Tal: Mundra,		Quantity	NA
	Dist: Kutch	L.	Date of Measurement	15/05/2021
easurem	easurement Done By Earth Envirotech T		Sampling Instrument	Sound Level Meter (HTC/SL-1350)
Measurement Completion Date		16/05/2021	Sampling Method	IS 9876 : 1981 & 9989 : 1981

NOISE MONITORING RESULTS

			Day Time	Night Time Spot Noise Level dB (B) Maximum	
Sr. No.	Location Name	Units	Spot Noise Level dB (A) Maximum		
	Standard Limit	dB	75	70	
1,	Converting area	dB	69.1	65.8	
2.	Near Capstan Mochine	dB	73.6	66.4	
3.	Near Winder Area	dB	71.4	68.6	
4.	Extruder Floor	dB	74.5	69.2 -	
5.	Brattice	ciB	74.8 -	59.7 °	
6.	Utility Area	dB	69.7	67.1	

Assissi Analyzed By:



4 180

134

Analysis is subject to the condition in which the Sample is received at our Laboratory.

- Reports can not be used as an evidence anywhere including judiciary purpose without our prior permission.
- Sample will be retained till 15 days from the date of sampling.

7 & 15, Ground Floor, Madhav Palace, Flot No. 55, Sector-8, Opp. D-Mort Mall, Gandhidham-Kutch, 370201, Gujarat, India. Page 259 of 345

🖸 097247 34757 🔇 02836-237150 🚳 info@earthenvirotech.com 📵 www.earthenvirotech.com





Report No: - EE/ENV/2021/05/025

Date: 24/05/2021

ANALYSIS REPORT

(For the month of May - 2021)

Client Det	ails		Sample Details		
Name	Mame M/s. Terram Geosynthetics Pvt. Ltd.		Sample Code	TGPL/L1	
		ck-B, Sector-12 S,	Location	As per table	
Address	Adani Port & SEZ, Tal: Mundra, Dist: Kutch.		Quantity	NA	
0.7779.791			Date of Measurement	15/05/2021	
Measuren	nent Done By	Earth Envirotech Team	Sampling Instrument	Lux Meter (LX-101 A)	
Measurement Completion Date		STORAGE STREET		tex-tot Al	
		16/05/2021	Sampling Method	Lutron - LX-101 Inst. Manual	

LUX MONITORING RESULTS

Sr.	Location Name	In Lux	In Lux	Illumination Lux (As per Standard IS-
No.		(Day Time)	(Night Time)	3646 Part-II)
1.	Near Capstan Machine	290	246	200



Analysis is subject to the condition in Which the Sample is received at our Laboratory.

- Reports can not be used as an evidence anywhere including judiciary purpose without our prior permission.
- Sample will be retained till one 15 days from the date of sampling.

.

7 & 15, Ground Floor, Madhav Palace, Plot No. 55, Sector-8, Opp. D-Mart Mall, Gandhidham-Kutch. 370201, Gujarat, India. Page 260 of 345

O 097247 34757 O 02836-237150 O info@earthenvirotech.com 🕑 www.earthenvirotech.com





Report No: - EE/ENV/2021/05/026

Date: 24/05/2021

ANALYSIS REPORT

(For the month of May - 2021)

Client Det	tails		Sample Details		
Name	Name M/s. Terrom Geosynthetics Pvt. Ltd.		Sample Code	TGPL/WW1	
Address Plot No.: 5, Blo		ck-B, Sector-12 S,	Location	ETP outlet	
		EZ, Tal: Mundra,	Quantity	2 L	
Impling	Done By	Earth Envirotech Team	Date of Sampling	15/05/2021	
Analysis Starts on		15/05/2021	Sampling Method	APHA 1060	
Analysis (Analysis Completion On 21/05/		Sample Received Date	15/05/2021	

WASTE WATER ANALYSIS RESULTS

Sr. No.	Parameters	Unit	Results	Reference Method
1.	pH		7.23	IS 3025 (P-11)
2	Temperature	°C	25	APHA 2550 B
3.	Colour	Units	15	IS 3025 [P-4]
4.	Total Dissolved Solids	mg/l	1715	IS 3025 (P-16)
5,	Total Suspended Solids	mg/l	23	IS 3025 (P-17)
6.	Oil & Grease	mg/l	1.9	IS 3025 (P-39)
7.	Ammonical Nitrogen	mg/l	8,1	IS 3025 (P-34)
8.	Chemical Oxygen Demand	mg/l	56	IS 3025 (P-58)
9.	Biochemical Oxygen Demand (5 days at 20°C)	mg/l	12.3	APHA 5210
10.	Residual Chlorine	mg/l	Nii	IS 3025 (P-26)
11.	Percent Sodium	%	6.3	IS 3025 (P-45)

Analyzed By:



Analysis is subject to the condition in Which the Sample is received at our Laboratory. ٠

Sample will be retained till 15 Days from the date of sampling.

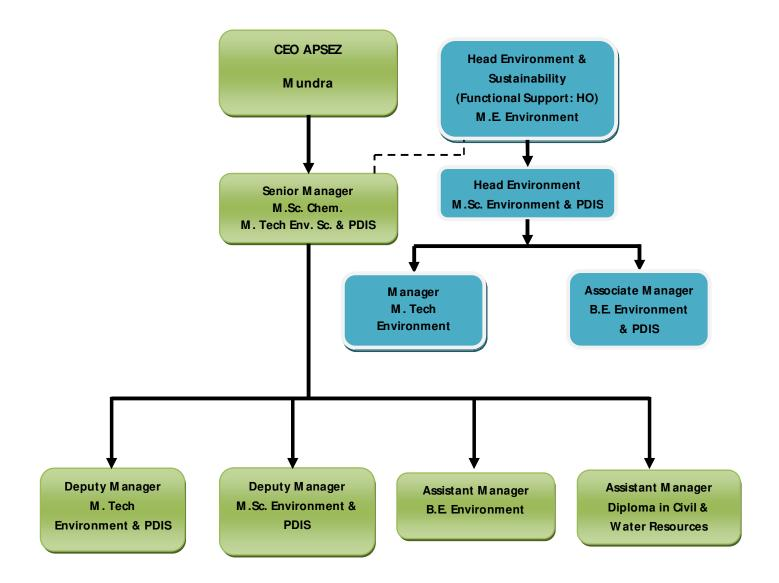
7 & 15, Ground Floor, Madhav Palace, Plot No. 55, Sector-8, Opp. D-Mart Moll, Gandhidhom-Kutch. 370201, Gujarat, India. Page 261 of 345

🖸 097247 34757 🔇 02836-237150 🞯 info@earthenvirotech.com 🛞 www.earthenvirotech.com

Annexure – 6



Organogram of Environment Management Cell, APSEZ, Mundra



Annexure – 7



Sr.	Activity	Cost incurred (INR in Lacs)			Budgeted Cost (INR in Lacs)
No.		2019 – 20	2020 – 21	2021 – 22	2021 – 22
				(Till Sep'21)	
1.	Environmental Study / Audit	0.33	6.2	6.82	7.0
	and Consultancy				
2.	Legal & Statutory Expenses	0.84	10 .58	10.04	12.0
3.	Environmental Monitoring	21.74	19.17	9.56	20.0
	Services				
4.	Hazardous / Non-Hazardous	108.43	83.55	57.64	114.10
	Waste Management & Disposal				
5.	Environment Days Celebration	1.5	5.3	1.8 1	7.0
	and Advertisement / Business				
	development				
6.	Treatment and Disposal of Bio-	1.62	2.09	0.89	2.04
	Medical Waste				
7.	Mangrove Plantation,	Nil	32.59	Nil	Nil
	Monitoring & Conservation				
8.	Other Horticulture Expenses	734.18	689	605.58	865.11
9.	O&M of Sewage Treatment	110.18	148.49	95.53	219.24
	Plant and Effluent Treatment				
	Plant (including STP, ETP of Port &				
	SEZ & Common Effluent Treatment				
	Plant)				
10.	Expenditure of Environment	105.13	89.11	88.28	85.35
	Dept. (Apart from above head)				
	Total	1083.95	1086.08	876.15	1331.84

Cost of Environmental Protection Measures

Annexure – 8

Certificate

Standard:	Zero Waste to Landfill Management System (ZWTL MS 2020)
Certificate Holder:	Adani Ports and Special Economic Zone Limited Mundra Port, Kutch - 370421, Gujarat,India

Scope: Providing Port Facilities for Import and Export of Bulk, Break Bulk, Liquid and Containerized Cargo, its Storage and RORO Operation for Export of Vehicles

Proof has been furnished by means of an audit that the Requirements of ZWTL MS 2020 are met, with the achievement of waste diversion rate of above 99%

Validity: This certificate is valid from 01-06-2021 until 31-05-2024 Subject to satisfactory annual surveillance audits.

Certificate No. TUV/ZWLMS/2021/Adani Ports/0501

TÜV Rheinland India Pvt. Ltd. Office 610, 6rd Floor, iThum Tower, A–40, Sector-62, Noida- 201301, India

New Delhi, 01-06-2021



CII-ITC Centre of Excellence for Sustainable Development



Confederation of Indian Industry

Certificate

Single-use Plastic Free

Adani Ports and Special Economic Zone Limited

Adani Mundra Port, Adani House, PO Box No. 1, Mundra, Kutch 370 421, Gujarat, India

This is to certify that <u>Adani Ports and Special Economic Zone Limited</u>, at the location mentioned above, is Single-use Plastic Free as verified by the Confederation of Indian Industry, under the provisions of the **Plastics-use Protocol: Verification and Certification (1.0)**.

This Certificate is valid from 26 May 2021 to 25 May 2022.





Deputy Director General Confederation of Indian Industry (CII) Centre of Excellence for Sustainable Development (CESD)

Certificate Date: 07 June 2021

Certificate No.: CII/PuP/2021/012

This certificate has been awarded after the company fulfilled the requirements for phasing-out single-use plastics and providing evaluace for it. Responsibility for the data provided to CII rests solely with the company. The conditions of certification and items are detailed in the Astron.



CII-ITC Centre of Excellence for Sustainable Development



Confederation of Indian Industry

Annex

The certification applies to the following single-use plastic items:

- · Cutlery (knives, forks, spoons, chopsticks)
- Crockery (plates, glasses, cups, lids, bowls)
- Food containers
- Straws
- Stirrers
- Carry bags
- Items of decoration (polystyrene)
- Garbage bags

Organizational Boundary: Adani Ports and Special Economic Zone Limited

Operational Boundary: Administration, canteen, kitchen and operational areas

Material Boundary: Single-use Plastics

Reference Verification Date: 26 May 2021 Verification Report No.: PuP/Verification/2021/AdaniPorts/004 Mode: On account of the COVID-19 pandemic, the verification process was virtual and followed provisions outlined in the Verification Procedure 1.0 of the Protocol

Chiragsing Rajput

From:	Chiragsing Rajput
Sent:	Tuesday, November 16, 2021 6:36 PM
То:	'rdwcr-cgwb@nic.in'
Cc:	Snehal Jariwala
Subject:	Submission of Ground Water Monitoring Report_APSEZ, Mundra
Attachments:	Submission of Ground Water Monitoring Report_APSEZ, Mundra.pdf

Kind Attn: The Regional Director,

CGWB, West Central Region, Ahmedabad

Dear Sir,

As part of the compliance requirement for our project activities at Adani Ports and SEZ Ltd., Mundra (Kutch), we hereby submit the analysis results of ground water samples taken from the project site through bore hole. This is for your records and suggestions, if any.

Thanks & Regards, Chiragsing Rajput Environment Cell | Adani Ports & Special Economic Zone Ltd. Mob +91 9687678443 | <u>chiragsing.rajput@adani.com</u> | <u>www.adani.com</u> Adani Corporate House, 8th Floor, East Wing, Shantigram, Ahmedabad - 382421, Gujarat, India.



Our Values: Courage | Trust | Commitment

Annexure – 9

Date: 16.11.2021



APSEZL/EnvCell/2021-22/078

To, **The Regional Director, Central Ground Water Board West Central Region** Swami Narayan College Building, Shah Alam Tolnaka, Ahmadabad, Gujarat – 380022.

Sub: Intimation regarding monitoring of ground water level & quality through bore hole

Dear Sir,

With reference to above stated subject, Adani Ports and Special Economic Zone Limited (APSEZ) located at Mundra, Tal. Mundra, Dist. Kutch – 370421 would like to clarify you as below.

APSEZ has constructed 02 Nos. of bore holes within Multi-product SEZ for regularly monitoring of ground water level and its quality. Locations of bore holes are as below.

Sr. No.	Location	Latitude	Longitude
1	Nr. Dhrub Railway Station	22°48'07.3"N	69°39'85.6"E
2	Nr. Common Effluent Treatment Plant	22°48'64.0"N	69°42'39.0"E

Ground water monitoring is being carried out at every six months (Pre-monsoon and Postmonsoon) by NABL accredited and MoEF&CC recognized agency namely M/s. Pollucon Laboratories Pvt. Ltd., Surat since 2015. Latest ground water monitoring reports are enclosed here as **Annexure – A** for you reference.

APSEZ is requesting you to kindly consider above mentioned facts and provide your opinion regarding the same.

Thanks & Regards, Adani Ports and Special Economic Zone Limited

Bhagwat Swaroop Sharma Head – Environment

Encl: As Above

Adani Ports and Special Economic Zone Ltd Adani House, PO Box No. 1 Mundra, Kutch 370 421 Gujarat, India CIN: L63090GJ1998PLC034182 Tel +912838255000 Fax +912838255110 info@adani.com www.adani.com

Registered Office: Adani Corporate House, Shantig Page 268h of 245Circle, S.G. Highway, Khodiyar, Ahmedabad – 382421, Gujarat, India



Environmental Auditors, Consultants & Analysts. Cleaner Production / Waste Minimization Facilitator

Recognised by MoEF. New Delhi Under Sec. 12 of Environmental (Protection) Act-1986

"HALF YEARLYENVIRONMENTAL MONITORING REPORT"

FOR



BORE HOLE WATER ADANI PORTS AND SPECIAL ECONOMIC ZONE LIMITED TAL: MUNDRA, KUTCH,MUNDRA – 370 421

> MONITORING PERIOD: APRIL 2021 TO SEPTEMBER 2021

> > PREPARED BY:

POLLUCON LABORATORIES PVT.LTD.

PLOT NO.5/6 "POLLUCON HOUSE", OPP. BALAJI INDUSTRIAL SOCIETY, OLD SHANTINATH SILK MILL LANE, NEAR GAYTRI FARSAN MART, NAVJIVAN CIRCLE, UDHANA MAGDALLA ROAD, SURAT-395007. PHONE/FAX – (+91 261) 2455 751, 2601 106, 2601 224. E-mail: pollucon@gmail.com Web: www.polluconlab.com

TC - 5945

ISO 9001:2015

ISO 14001:2015

ISO45001:2018

ANNEXURE - A



CULOCON LABORATORIES PVT. LTD

Environmental Auditors, Consultants & Analysts. Cleaner Production / Waste Minimization Pacilitator

Recognised by MoEF New Delhi Under Sec. 12 of Environmental (Protection) Act-1986

RESULTS OF BORE HOLE WATER

SR.	TEST PARAMETERS	UNIT	RESULTS	
NO	TEST PARAIVIETERS	UNIT	OPP. DRUB RAILWAY STATION	TEST METHOD
	Sampling Date		31/05/2021	
1	рН		7.73	IS 3025 (Part 5) 2017 Electrometric Method
2	Salinity	ppt	58.3	APHA 2520 B
3	Oil & Grease	mg/L	Not Detected	APHA(23rd Edition) 5520 B 2017
4	Hydrocarbon	mg/L	Not Detected	GC/GC-MS
5	Lead as Pb	mg/L	Not Detected	APHA (23rd Edition) 3111 B 2017
6	Arsenic as As	mg/L	Not Detected	APHA (23rd Edition) 3114 B 2017
7	Nickel as Ni	mg/L	Not Detected	APHA (23rd Edition) 3111 B 2017
8	Total Chromium as Cr	mg/L	0.039	APHA (23rd Edition) 3111 B 2017
9	Cadmium as Cd	mg/L	Not Detected	APHA (23rd Edition) 3111 B 2017
10	Mercury as Hg	mg/L	Not Detected	APHA (23rd Edition) 3112 B 2017
11	Zinc as Zn	mg/L	0.63	APHA (23rd Edition) 3111 B 2017
12	Copper as Cu	mg/L	Not Detected	APHA (23rd Edition) 3111 B 2017
13	Iron as Fe	mg/L	0.41	APHA (23rd Edition) 3500 Fe B 2017
14	Insecticides/Pesticides	mg/L	Absent	GC/GC-MS
15	Depth of Water Level from Ground Level	meter	2.1	

2

H. T. Shah

Lab Manager



Dr. ArunBajpai Lab Manager (Q)

PLOT NO.5/6 "POLLUCON HOUSE", OPP. BALAJI INDUSTRIAL SOCIETY, OLD SHANTINATH SILK MILL LANE, NEAR GAYTRI FARSAN MART, NAVJIVAN CIRCLE, UDHANA MAGDALLA ROAD, SURAT-395007. PHONE: [0261] 2635750, 2635751 EMAIL: polycon@groat.com Page 270 of V345



Environmental Auditors, Consultants & Analysts. Cleaner Production / Waste Minimization Pacilitator

Recognised by MoEF New Delhi Under Sec. 12 of Environmental (Protection) Act-1986

RESULTS OF BORE HOLE WATER

SR. NO	TEST PARAMETERS	UNIT	RESULTS	
SK. NO	TEST PARAMETERS	UNIT	NEAR CETP MAIN GATE	TEST METHOD
	Sampling Date		31/05/2021	
1	pH		7.76	IS 3025 (Part 5) 2017 Electrometric Method
2	Salinity	ppt	2.97	APHA 2520 B
3	Oil & Grease	mg/L	Not Detected	APHA(23rd Edition) 5520 B 2017
4	Hydrocarbon	mg/L	Not Detected	GC/GC-MS
5	Lead as Pb	mg/L	0.058	APHA (23rd Edition) 3111 B 2017
6	Arsenic as As	mg/L	Not Detected	APHA (23rd Edition) 3114 B 2017
7	Nickel as Ni	mg/L	Not Detected	APHA (23rd Edition) 3111 B 2017
8	Total Chromium as Cr	mg/L	0.037	APHA (23rd Edition) 3111 B 2017
9	Cadmium as Cd	mg/L	Not Detected	APHA (23rd Edition) 3111 B 2017
10	Mercury as Hg	mg/L	Not Detected	APHA (23rd Edition) 3112 B 2017
11	Zinc as Zn	mg/L	0.42	APHA (23rd Edition) 3111 B 2017
12	Copper as Cu	mg/L	Not Detected	APHA (23rd Edition) 3111 B 2017
13	Iron as Fe	mg/L	0.27	APHA (23rd Edition) 3500 Fe B 2017
14	Insecticides/Pesticides	mg/L	Absent	GC/GC-MS
15	Depth of Water Level from Ground Level	meter	2.2	

H. T. Shah

Lab Manager



Dr. ArunBajpai Lab Manager (Q)

PLOT NO.5/6 "POLLUCON HOUSE", OPP. BALAJI INDUSTRIAL SOCIETY, OLD SHANTINATH SILK MILL LANE, NEAR GAYTRI FARSAN MART, NAVJIVAN CIRCLE, UDHANA MAGDALLA ROAD, SURAT-395007. PHONE: [0261] 2635750, 2635751 EMAIL: patticon@great.com Page 271 of 345



Environmental Auditors, Consultants & Analysts, Cleaner Production / Waste Minimization Facilitator

Recognised by MoEE New Delhi Under Sec. 12 of Environmental (Protection) Act-1986

	Borehole Water Parameters								
SR. NO.	TEST PARAMETERS	UNIT	MDL						
1	рН		2						
2	Salinity	mg/L	0.5						
3	Oil & Grease	mg/L	2						
4	Hydrocarbon	mg/L	0.01						
5	Lead as Pb	mg/L	0.005						
6	Arsenic as As	mg/L	0.001						
7	Nickel as Ni	mg/L	0.01						
8	Total Chromium as Cr	mg/L	0.05						
9	Cadmium as Cd	mg/L	0.002						
10	Mercury as Hg	mg/L	0.0006						
11	Zinc as Zn	mg/L	0.05						
12	Copper as Cu	mg/L	0.02						
13	Iron as Fe	mg/L	0.05						
14	Insecticides/Pesticides	mg/L	0.1						



H. T. Shah

Lab Manager



harres

Dr. ArunBajpai Lab Manager (Q)

PCB ID: 31463



Logistics

APSEZ/EnvCell/2021-22/020

Date: 14.05.2021

To,

The Regional Officer,

Regional Office, Gujarat Pollution Control Board (East – Kutch), Sector No. 8, Gandhidham, Kutch – 370201.

Subject: Submission of compliance to observation/suggestion/instruction made by GPCB officials during inspection.

010

Reference: GPCB Inspection letter dated 07.05.2021, PCB ID: 31463 (Annexure - A)

Dear Sir,

With reference to the above mentioned subject, APSEZ is submitting the compliance details of your observations as below:

Sr. No.	Inspection Remark	Compliance
1.	W.r.t. progress report of the project Submit Chartered Engineer Certificate for project components developed and to be developed so far.	project components / infrastructure developed and to be developed so far within

APSEZ is submitting the compliances regularly and hope the above mentioned submission is in line with requirement.

Thanking you,

For, Adani Ports and Special Economic Zone Ltd.

25/05/2021

Aujarat Pollution Control Boaro Head Office Sector No. 18:A, Indhinagar-362010

Bhigwat Swaroop Sharma (Head – Environment)

Copy to:

Unit Head (Kutch unit)

Gujarat Pollution Control Board, Gandhinagar – 382010.

Adani Ports and Special Economic Zone Ltd Adani House, PO Box No. 1 Mundra, Kutch 370 421 Gujarat, India CIN: L63090GJ1998PLC034182 Tel +91 2838 25 5000 Fax +91 2838 25 5110 info@adani.com www.adani.com

Registered Office: Adani Corporate House, Shantigram, Nr. Vaishno Devi Circle, S.G. Highway, Khodiyar, Ahmedabad – 382421, Gujarat, India

PCB ID: 31463

0/0



APSEZ/EnvCell/2021-22/020

Date: 14.05.2021

To, **The Regional Officer,** Regional Office, Gujarat Pollution Control Board (East – Kutch), Sector No. 8, Gandhidham, Kutch – 370201.

Subject: Submission of compliance to observation/suggestion/instruction made by GPCB officials during inspection.

Reference: GPCB Inspection letter dated 07.05.2021, PCB ID: 31463 (Annexure - A)

Dear Sir,

With reference to the above mentioned subject, APSEZ is submitting the compliance details of your observations as below:

Sr. No.	Inspection Remark	Compliance							
1.	W.r.t. progress report of the project Submit Chartered Engineer Certificate for project components developed and to be developed so far.	project components / infrastructure developed and to be developed so far within notified SEZ area of 8434,5890 Ha is							

APSEZ is submitting the compliances regularly and hope the above mentioned submission is in line with requirement.

Thanking you,

For, Adami Ports and Special Economic Zone Ltd.

Bhigwat Swaroop Sharma (Head - Environment)

Copy to:

Unit Head (Kutch unit) Gujarat Pollution Control Board, Gandhinagar – 382010.

Adani Ports and Special Economic Zone Ltd Adani House, PO Box No. 1 Mundra, Kutch 370 421 Gujarat, India CIN: L63090GJ1998PLC034182 Tel +91 2838 25 5000 Fax +91 2838 25 5110 info@adani.com www.adani.com

28-1-21 Received Gujarat Pollution Control Board Regional Office Kutch (East)

Registered Office: Adani Corporate House, Shantigram, Nr. Vaishno Devi Circle, S.G. Highway, Khodiyar, Ahmedabad – 382421, Gujarat, India



ANNEXURE – A

GPCB INSPECTION LETTER



તપાસ માટે દાખલ થવાની સૂચના (નોટીસ)

પાણી અધિનિયમ ૧૯૭૪ ની કલમ - ૨૩, કૃયા અધિનિયમ ૧૯૮૧ ની કલમ - ૨૪ અને પર્યાવરાક (સુરક્ષા) અધિનિયમ - ૧૯૮૬ની કલમ-૧૦ ઠેઠળ ભાવે વેદીકાર વેસ્ટ નિયમ ૨૦૧૬ ઠેઠળ અમેને મળેલ સલાની રૂએ અમે તીચે સકી કરનાર અમેને પર્ણ્ટી લાગે તેની સહય લાંને તમામ સમયે નીચેના ઠેતુઓ માટે આપની જગ્યામાં દાખલ થવાનો અને તપાસ કરવાનો અધિકાર ધરાવીએ છીએ.

- (૧) અમોને સોંપેલા રાજ્ય બોર્ક/કેન્દ્ર સરકારના કાર્ય બજાવવાના કેતુ માટે
- (૨) આવા કોઇ કાર્યો બજવવાના છે કે કેમ અને તેમ ફૉય તો કઇ રીતે બજાવવાના છે અથવા આ અધિનિયમ અથવા તે ફેઠળ કરેલા નિયમોની અથવા આ અધિનિયમ ફેઠળ બજાવેલી કોઇ નોટીસની, કરેલા કોઇ કુકમની, આદેશની અથવા આપેલા કોઇ અધિકાર પત્રની કોઇ જોગવાઇનું પાલન કરવામાં આવી રહ્યું છે કે પાલન કરવામાં આવ્યું છે કે કેમ તે નક્કી કરવાના દેતુ માટે.
- (३) કોઇ સાધન સામગ્રી, ઔદ્યોગિક પ્લાન્ટ રેકર્ડ, સ્છાસ્ટર, દસ્તાવેજ અથવા અન્ય કોઇ મહત્વની વસ્તુની તપાસ કરવા અને તેની કસોટી કરવાના હેતુ માટે અથવા જે જગ્યામાં તેને એમ માનવાને કારણ હોય કે આ ગાગદા કે તે હેઠળ કરેલા નિયમો મુજબ કોઇ ગુનો કરવામાં આવ્યો છે, અથવા થવાની તૈયારીમાં છે, તેવી કોઇ જગ્યાની ઝડતી લેવા માટે અને તેને એમ માનવાને કારણ હોય કે આ કાયદા કે તે હેઠળ કરેલ નિયમો હેઠળ કરેલ શિક્ષાપાત્ર હોઇ ગુનો કર્યાનો, તેવા સાધન સામગ્રી ઔદ્યોગિક પ્લાન્ટ, રેકર્ડ, રછસ્ટર, દસ્તાવેજ અથવા અન્ય મહત્વની વસ્તુ કબજે લેવા માટે અમે નીચે જણાવેલ સમયે દાખલ થઇએ છીએ,

ઉદ્યોગ/.....માં દાબલ થવાનો સમય : સવારના / સાંજના..1.\...વિ.......લા. ૮૨/૨૬/૨૦૨/ અમારી સાથે સકાય માટે નીચેની વ્યક્તિઓ પણ છે.

(PCB ID- 31463 1. Harschal а. પ્રતિ, Atani. SEZ alathica St2 aug (Jundaga. Stor Sutch અધિકારીનું નામ નકલ મળેશ છે. मा सुधना (नोर्टास) भेणपनारने संह

Adani Ports and Special Economic Zone Ltd Adani House, PO Box No. 1 Mundra, Kutch 370 421 Gujarat, India CIN: L63090 GJ1998 PLC034182 Tel +912838255000 Fax +912838255110 info@adani.com www.adani.com

Registered Office: Adani Corporate House, Shantigram, Nr. Vaishno Devi Circle, S.G. Highway, Khodiyar, Ahmedabad – 382421, Gujarat, India Page 275 of 345



07/05/21

Houssha

1044er

Written Instruction

antoini 1 41++1 HALFETOR Bannon HEMITEL มาวิร มิส HHONA c ปหาศณน mo you not 님메이지식ㅋ ba 4000 RHUG CHI+) +Inona) 24 RUDIOIO -4 RIDINGIA

Parsmurs urshal

145. Bhaqua Com.

Munuger

Adani Ports and Special Economic Zone Ltd Adani House, PO Box No. 1 Mundra, Kutch 370 421 Gujarat, India CIN: L63090 GJ1998 PLC034 182 Tel +912838255000 Fax +912838255110 info@adani.com www.adani.com

Registered Office: Adani Corporate House, Shantigram, Nr. Vaishno Devi Circle, S.G. Highway, Khodiyar, Ahmedabad – 382421, Gujarat, India Page 276 of 345

ANNEXURE - B

© 2002 Reserved with Dr P J Gandhi

Tel / Fax # 0261 - 23 22 976

CHARTERED ENGINEER'S CERTIFICATE

For Area Utilization in their premises

This is to certify that the inline to the statutory approvals obtained from MOEF & CC & State Pollution Control Board, **M/s. Adani Ports and SEZ Limited, Mundra** has utilized the area of 1684 Ha from the total notified multi product SEZ area of 8434.5890 Ha, i.e. 20% of the total area.

As per the details and project schedule furnished to the undersigned, it can be said that the remaining area will be developed phase wise, as per the future requirement which includes processing zone, non-processing zone, water and wastewater treatment plants, desalination plant & intake / outfall channel, rail & road network, water supply network, effluent connection network, power supply network, IT network, drainage system, recycling water network and other utilities approved in Environmental & CRZ clearance.

This certificate is issued after the checking of the documented records produced before us, carried out the site visit, and at the request of the party without any prejudice as well as without any financial / legal liability on me as a chartered engineer & valuer and to the best of my knowledge and belief. I have no direct or indirect interest in the projects, its plant and machinery and in a company.

Date : 10.05.2021

Place : Surat, Gujarat



Dr. P. J. Gandhi Chartered Engineer Govt. Approved Valuer AM 089164 / 1; F 15927

3/2444-B, Tadwali Sheri, Nr. Police Station, Salabat Pure, Surat-395 003, Gujarat, Tel : 8866533383

40



PCB ID: 31463

Ref No. APSEZL/EnvCell/2021-22/041

09.06.2021

To, Member Secretary Gujarat Pollution Control Board Paryavaran Bhavan, Sector-10-A, Gandhinagar-382010

Dear Sir,

Sub: Environmental Statement for the financial year ending 31st March, 2021 for Adani Ports and SEZ Limited (Multi Product SEZ).

20

- Ref: 1. AWH 88998 Date of issue 23.11.2017 Valid till 21.08.2022
 - CC8A Amendment Letter No. PC/CCA-KUTCH-1044(2)/GPCB ID: 31463/480505 Date of issue 31.12.2018 Valid till 21.08.2022

With reference to the above mentioned subject and reference, please find enclosed Environmental Statement in Form V prescribed under Rule 14 of the Environment (Protection) Rules 1986, for M/s Adani Ports and SEZ Limited (Multi Product SEZ), Village & Taluka: Mundra, Dist. Kutch - 370421 for the financial year ending 31st March 2021.

Thank you,

Yours faithfully,

For Adani Ports and Special Economic Zone Limited

Gunt

18/06/00 " Gujarat Pollution Corkrol Board

Head Office Sector No.-10-A, Gandhinger-302010.

Authorized Signatory

Encl: As above.

Copy to: The Regional Officer, Gujarat Pollution Control Board, Gandhidham. Adani Ports and Special Economic Zone Ltd Adani House, PO Box No. 1 Mundra, Kutch 370 421 Gujarat, India

Registered Office: Adani House, Nr Michakhali Circle, Navrangpura, Ahmedabad 380 009, Gujarat, India

Page 278 of 345

adani Ports and Logistics

PCB ID: 31463

Ref No. APSEZL/EnvCell/2021-22/041

09.06.2021

To, Member Secretary Gujarat Pollution Control Board Paryavaran Bhavan, Sector-10-A, Gandhinagar-382010

Dear Sir,

Sub: Environmental Statement for the financial year ending 31st March, 2021 for Adani Ports and SEZ Limited (Multi Product SEZ).

po occ

- Ref: 1. AWH 88998 Date of issue 23.11.2017 Valid till 21.08.2022
 - CC&A Amendment Letter No. PC/CCA-KUTCH-1044(2)/GPCB ID: 31463/480505 Date of issue 31.12.2018 Valid till 21.08.2022

With reference to the above mentioned subject and reference, please find enclosed Environmental Statement in Form V prescribed under Rule 14 of the Environment (Protection) Rules 1986, for M/s Adani Ports and SEZ Limited (Multi Product SEZ), Village & Taluka: Mundra, Dist. Kutch - 370421 for the financial year ending 31st March 2021.

Thank you,

Yours faithfully,

For Adani Ports and Special Economic Zone Limited

6hurp

Received miarat Pollution Control Boste Regional Offica Kutch (East)

Authorized Signatory

Encl: As above.

Copy to: The Regional Officer, Gujarat Pollution Control Board, Gandhidham.
Adani Ports and Special Economic Zone Ltd
Adani House,
PO Box No. 1
Mundra, Kutch 370 421
Guiarat, India
Tel +91 2838 25 51110
info@adani.com
www.adani.com

Registered Office: Adani House, Nr Mithakhali Circle, Navrangpura, Ahmedabad 380 009, Gujarat, India

	Expense Details fo	r Fisherfol	k Amenitit	es work in d	lifferent cor	e areas Till S	Sep'21		
Sr.	Details	2016-17	20 17-18	20 18 - 19	20 19 - 20	2020-21	April -Sep-21	TOTAL	AMT IN LACS
	·	Expendi	ture Details (A	mount in Rs.)					
1	Vidya Deep Yojana	2069300	193000	2087000	1771000	110 225		6230525	62
2	Vidya Sahay Yojana	552580	495000	691000	708000	504336	622889	3573805	36
3	Adani Vidya Mandir – Shaping Lives	4200000	4030000	3472000	6434020	1593805	1265000	19729825	197
4	SENIOR CITIZEN HEALTH CARD		8430000	1750000	2975000	1750000		14905000	149
5	FINANCIAL SUPPORT TO POOR PATIENTS	4439507	1275000	8 130 0 0	1296063	763800	450000	9037370	90
6	Machhimar Kaushalya Vardhan Yojana	188708	200000	397000	73000			858708	9
7	Machhimar Sadhan Sahay Yojana			315000	522000			837000	8
8	Machhimar Awas Yojana	4592106	1165000		2311000	2424016		10492122	105
9	Machhimar Shudhh Jal Yojana	2236050	2700000	2038000	1773000	2348300	573275	11668625	117
10	Sughad Yojana	1367300	170000		192000	30000		1759300	18
11	Machhimar Akshay kiran Yojana	860850	100000	68000				1028850	10
12	Machhimar Ajivika Uparjan Yojana-Mangroves plantation	1558800	500000	1382000	1400000	1900272	1914432	8655504	87
13	Bandar Svachhata Yojana	106400	50000			367000		523400	5
14	Cricket league and Cycle Marathon	432000	657119	638000	610800			2337919	23
15	Sports Material For Children & Youth at Vasahats	197797						197797	2
16	New Pilot Initiative for Polyculture	398240	160000					558240	6
17	New Pilot Initiative for Cage farming Asian Seabass & Lobster	864000	660000					1524000	15
18	Sea Weed Culture Project				200000			200000	2
19	Mangrove Biodiversity Project			1890000	684000	499210		3073210	31
20	Approach road restoration at 9 vasahat					599000		599000	6
		24063638	20785119	15541000	20949883	12889964	4825596	97790200	978



Compliance Report of CIA Study Environment Management Plan

S. No.	Identified environmental and social impacts for the fully developed scenario (year 2030)	Type of Impact & Magnitud e1	Environment management plans adopted or being adopted by APSEZ as per permits, clearances, applicable regulations and guidelines etc.	Additional Risk Mitigation Measures/ESMP	Responsible agency	Timeframe for implementation	Compliance
1	Land Use Chang		•			•	
1.1	It is predicted that the built up land in the rural areas would increase by an order 50% from the baseline 2015. New settlements near the SEZ area might create slums. Unorganized urban development leading to poor sanitation and proliferation of vectors and disease.	Level - 1	APSEZ has developed two townships (Shantivan and Samudra) presently accommodatin g 1668 households. Necessary permissions from concerned authorities were already obtained for the development of townships and Associated infrastructure facilities.	The existing townships will be expanded to accommodate about 4 lakh people when the APSEZ is fully developed.	APSEZ	As and when Required	 APSEZ has developed two townships (Shantivan and Samudra) accommodating 2180 households and associated infrastructure facilities. Accommodation is made available for all interested employees working within Adani group & SEZ industries. Out of which 88% Occupancies are accommodated within the townships and rest are available for employees working within APSEZ. At present 60 nos. of industries (processing & non-processing) are present within the SEZ (45 nos. are in operation). Township facilities are also made by some of SEZ industries within Mundra town for their employees with basic infrastructure facilities and requirements. Most of the employees working in SEZ industries are residing in Mundra township having all basic requirements and associated facilities. The existing social infrastructure facilities are adequate for present development at APSEZ. The existing townships with associated facilities will be expanded as per requirement. APSEZ has also been granted permission for receiving domestic sewage @ 2.5 MLD from Mundra village (which was earlier discharged into open area within Mundra region)



S. No.	Identified environmental and social impacts for the fully developed scenario (year 2030)	Type of Impact & Magnitud e1	Environment management plans adopted or being adopted by APSEZ as per permits, clearances, applicable regulations and guidelines etc.	Additional Risk Mitigation Measures/ESMP	Responsible agency	Timeframe for implementation	Compliance
	Once the	Lovel 1	The study	Technical		Tophnical	in to wastewater treatment plant for treatment and disposal. APSEZ has already started receiving of domestic sewage from Mundra, which abates the poor sanitation and unhygienic condition within Mundra region. Total project cost for laying domestic sewage underground pipeline with other associated facilities from Mundra to APSEZ is 362 Lacs.
1.2	Once the project is fully developed, due to increase in built up land in the APSEZ area, there will be an increase in the storm water runoff from the facility.	Level-1	The study area experiences scanty rainfall less than 400 mm/year. Considering the natural gradient, ASPEZ have designed and implemented storm water drains in the existing facility to meet the peak daily rainfall of 440 mm/hr. Hence flooding of	Technical feasibility study can be carried out to explore the possibility of developing storm water collection ponds to utilize maximum possible storm water runoff for dust suppression in the coal yard areas during non- rainy days.	APSEZ	Technical Study - one time, Implementat ion - Continual process	Presently, ~40% of the total SEZ is developed. Based on technical studies, APSEZ has developed adequate storm water facilities that meets with daily demand as per recorded highest rainfall. At present all existing coal yards are designed with drain, for collection of water during water sprinkling and rainfall, which is carried away to dump pond. Supernatant water from dump pond is being collected and used for dust suppression activities or after sedimentation, discharged to sea. Details of drain and dump pond has been submitted in along with EC compliance report (Oct 19 to March 20). Analysis of said water discharging into sea during monsoon season is being carried out (twice in a year during monsoon) through NABL / MoEF&CC accredited laboratory. Analysis report of the same shows there is no any contamination. The report is attached herewith as Annexure – i . During compliance period April 2021 to Sept 2021, the maximum recorded rain fall was 85.4 mm/hr observed, which was much less than the design capacity of existing storm water drainage system. So our existing storm water management facility is adequate to handle the storm water



S. No.	Identified environmental and social impacts for the fully developed scenario (year 2030)	Type of Impact & Magnitud e1	Environment management plans adopted or being adopted by APSEZ as per permits, clearances, applicable regulations and guidelines etc.	Additional Risk Mitigation Measures/ESMP	Responsible agency	Timeframe for implementation	Compliance
			water in the neighboring areas is not envisaged.				runoff from the area. Hence flooding of water in the neighboring areas is not envisaged.
			As per the directions given in the environment al clearance issued for the proposed Multi- Product SEZ and CRZ clearance for Desalination, sea water intake, outfall facility and pipeline project, the master plan of the project was designed and being implemented without disturbing the natural flow of rainwater	The channel depth in all the natural streams shall be maintained to accommodate peak flood flow during the monsoon and periodical de- silting activities in the natural steams passing through the APSEZ area	APSEZ, District Administrati on* and Irrigation department	As and When Required	Presently there is no Desalination plant, sea water intake and outfall facility developed as part of EC & CRZ clearance of Multiproduct SEZ. The project will be designed and implemented as per requirement without disturbing the natural flow of rainwater in all the seasonal streams.



S. No.	Identified environmental and social impacts for the fully developed scenario (year 2030)	Type of Impact & Magnitud e1	Environment management plans adopted or being adopted by APSEZ as per permits, clearances, applicable regulations and guidelines etc.	Additional Risk Mitigation Measures/ESMP	Responsible agency	Timeframe for implementation	Compliance
			in all the seasonal streams				
1. 3	Due to conservatio n and protection of mangroves in the designated conservatio n area, it has been predicted that the current mangrove footprint area would marginally increase in next 15 years due to natural growth. This will enhance the overall biodiversity in the local coastal eco-	Positive Impact with ecologic al benefits	streams. In addition to conservation of the identified 1254 ha mangrove areas around Mundra port and SEZ, APSEZ has taken up large scale mangrove afforestation activities in an area of more than 2800 ha at various locations across the coast of Gujarat state in consultation with various organizations	APSEZ will continue mangrove afforestation as per the commitment made with concerned regulatory authority	APSEZ	Short Term	 APSEZ has carried out mangrove afforestation in 2890 ha. area across the coast of Gujarat till date. No further mangrove afforestation is pending w.r.t. commitment made with concerned regulatory authority for APSEZ, Mundra project. As per study conducted by NCSCM, Chennai in 2017, mangrove cover in and around APSEZ, Mundra has increased from 2094 Ha to 2340 ha (as compared between 2011 to 2017). The analysis has shown an overall growth of 246 ha. The cost for said study was INR 3.15 Cr. Recently study was carried out in the year 2019 and based on that there is an increase of mangrove cover between March 2017 (Total 2340) and September 2019 with an extent of 256 Ha (Total 2596 Ha Area) which is about 10.94% rise in growth rate, also It reveals that the mangrove and the tidal system in the creeks remained undisturbed over this period. Hence, there is an overall growth of mangroves in creeks in and around APSEZ, Mundra is 502 Ha between 2011 and 2019. Analysis of data between categories indicated that there was an increase in dense mangroves along with the conversion of scattered into sparse, that shows the growth



S. No.	Identified environmental and social impacts for the fully developed scenario (year 2030)	Type of Impact & Magnitud e1	Environment management plans adopted or being adopted by APSEZ as per permits, clearances, applicable regulations and guidelines etc.	Additional Risk Mitigation Measures/ESMP	Responsible agency	Timeframe for implementation	Comp	liance	
	system.						As a mang		 ssive direction. recommendations and NCSCM action plan, APSEZ has undertaken Compliance APSEZ entrusted NCSCM, Chennai to carry out Monitoring of mangrove distribution in creeks in and around APSEZ and shoreline changes in Bocha island. As a part of this study, overall growth of mangroves in the creeks in and around APSEZ was assessed comparing Google earth images of 20 17 & 20 19 and it is observed that there was increase in mangrove cover between March 20 17 and September 20 19 to the extent of 256 Ha, which is about 10.7%. This suggests that the mangroves and the tidal system in the creeks remain undisturbed over this period. Analysis of data between categories indicated that there was an increase in dense mangroves and also conversion of scattered to sparse which



 mangroves in a progressive direction. Hence, there is an overal growth of mangroves in creats in and around APSEZ Mundra is 502 Ha between 2011 and 2019. Tidal observation in creaks in and around APSEZ carried out the tidal observations at locations around APSEZ Tidal observation in creaks in and around APSEZ carried out the tidal observations at locations similar to 2017 in Kotil Baradimata, Navinal, Bocha and Khari creaks under the guidance of NCSCM. The cost of the said atuity was inflict the tidal and prosopis growth of mangroves areas Removal of Algal and Prosopis growth or analytication was done in and angle ancrustation was done in and angle ancrustation was doned in and prosopis growth anoth prosop	S. No.	Identified environmental and social impacts for the fully developed scenario (year 2030)	Type of Impact & Magnitud e1	Environment management plans adopted or being adopted by APSEZ as per permits, clearances, applicable regulations and guidelines etc.	Additional Risk Mitigation Measures/ESMP	Responsible agency	Timeframe for implementation	Comp	liance		
4. Awareness of • Adani Foundation – CSR Arm of								3.	in creeks in and around APSEZ Removal of Algal and Prosopis growth from mangrove areas	•	Hence, there is an overall growth of mangroves in creeks in and around APSEZ, Mundra is 502 Ha between 2011 and 2019. The cost of the said study was INR 23.56 Lacs incurred by APSEZ. APSEZ carried out the tidal observations at locations similar to 2017 in Kotdi, Baradimata, Navinal, Bocha and Khari creeks under the guidance of NCSCM. The observed tidal ranges indicate that the creeks experience normal tidal ranges, adequate for the growth of mangroves. The cost of the said activity was INR 1.0 Lacs. Algal and Prosopis growth monitoring was done in and around mangrove area and algal encrustation was found in some of the mangrove areas, which has been removed manually. The cost of the said activity



S. envi No. and impa the deve scer	rironmental	Type of Impact & Magnitud e1	Environment management plans adopted or being adopted by APSEZ as per permits, clearances, applicable regulations and guidelines etc.	Additional Risk Mitigation Measures/ESMP	Responsible agency	Timeframe for implementation	Compliance
							 importance in surrounding communities awareness camps/activities created in the community regarding importance of mangroves. Adani Foundation has also provided 8.95 lacs kg Dry Fodder and 24.25 lacs kg Green fodder in 21 villages of Mundra and Anjar Block to support the resource dependent villagers, to avoid their dependency on mangroves. The expenditure for fodder supporting activities was approx. 122.7 Lacs during FY 2021-22 (Till Sep'21). Village Gauchar land development for the fodder cultivation to made fodder sustain village & Avail green fodder in scarcity phase. With the support of Gauchar Seva Samiti Grassland development in Siracha – 85 Acre & Zarpara – 25 Acre done which resulted in total production of 82 ton. Other than this dedicated security guard with gate system deployed by APSEZ across the coastal area and no any unauthorized persons allowed within coastal as well as mangrove areas. Refer CSR report attached as Annexure – 1.



S. No.	Identified environmental and social impacts for the fully developed scenario (year 2030)	Type of Impact & Magnitud e1	Environment management plans adopted or being adopted by APSEZ as per permits, clearances, applicable regulations and guidelines etc.	Additional Risk Mitigation Measures/ESMP	Responsible agency	Timeframe for implementation	Compliance
1.	Developmen		Detailed	lt is	APSEZ	Continual	Other than this Adani Foundation – CSR Arm of Adani Group at Mundra-Kutch has initiated multi-species plantation of mangroves in Luni village in association with GUIDE, Gujarat. During 2018-2019 (Phase-I) multi-species mangrove plantation was carried out in 10 ha, during Phase-II (2019- 2020) it was 02 ha and during Phase III (2020-2021) it is 01 ha. Current year 3 ha development is planned to extend multi-species mangrove plantation. Shore line change study was carried out by M/s. Chola MS,
4	t activities along the coast might cause certain changes in hydro- dynamic characteristi cs along the shoreline. Shoreline of any area also can be influenced by storm surges and other natural processes.		Detailed hydro- dynamic modelling and shoreline change prediction for a fully developed APSEZ facility has been studied. The study reveals that the erosion and accretion in the study area at the end of 15th year will be within the designated	It is recommended to map the coastal morphology (Shoreline) at least once in three years	AFSEZ	Process	Shore line change study was carried out by M/s. Chola MS, Chennai (NABET accredited consultant) as a part of Waterfront Development Project – Expansion EIA study. The summary of the said study is as below. To estimate the shoreline change due to the earlier approved waterfront development plan, a historical shoreline change assessment has been undertaken using the satellite imagery for a period of 2008 to 2018. In order to avoid any major errors in estimating the shoreline, the satellite data for similar tidal condition was considered for 2008, 2013 and 2018. AMBUR Methodology was used to study the historical analysis 10km radius stretch of shoreline on either side of the APSEZ project boundary has been considered for assessing the historical shoreline change scenario. The baseline shoreline change assessment depicts the influence of both natural causes and also possible changes in the shore due to various development activities in the study area during the designated period. For the purpose of this study, shoreline on left side of APSEZ is termed as West Side Shoreline and that of the right side as East Side Shoreline for ease of recognition.



S. No.	Identified environmental and social impacts for the fully developed scenario (year 2030)	Type of Impact & Magnitud e1	Environment management plans adopted or being adopted by APSEZ as per permits, clearances, applicable regulations and guidelines etc.	Additional Risk Mitigation Measures/ESMP	Responsible agency	Timeframe for implementation	Compliance
			criteria of ± 0.5 m/year. which reconfirms that the waterfront development activities of APSEZ would pose insignificant impact on the Mundra shoreline.				The maximum accretion and erosion rate of the west side shoreline over a period of 10 years during the year 2008 – 2018 are observed to be 4.78 m/yr and 1.93 m/yr respectively. The maximum accretion and erosion rate of the east side shoreline over a period of 10 years during the year 2008 – 2018 are observed to be 05 m/yr and 0.82 m/yr respectively. However, next shoreline assessment study will be conducted in FY 2021-22.
2 2. 1	Regional Traffic The projected traffic data as per the EIA Report of Multi- Product Special Economic Zone, the peak vehicular traffic from the port and SEZ	c Managemer Level-1	nt Plan As per the master plan of APSEZ, eight artillery roads will be connected to either state highway or national highway for evacuating the goods from APSEZ. None of these roads	Additional road as per master plan will be built in future based on the overall progress of the project. Currently about 25% of cargo from APSEZ is transported by Rail and the same will be	APSEZ	As and When Required	Presently, ~40% of the total SEZ is developed. Based on technical studies, APSEZ has developed adequate storm water facilities that meets with daily demand as per recorded highest rainfall. Existing road/rail/conveyer infrastructure facilities are adequate to evacuate the existing cargo. Further, APSEZ's cargo evacuation through rail / conveyer / pipeline has increased to ~40 % thereby reducing the usage of road. Additional road facilities will be built as per master plan considering future development. The facilities for transportation of cargo other than road will be enhanced considering future development, which will reduce the traffic volumes on the regional road Network.



S. No.	Identified environmental and social impacts for the fully developed scenario (year 2030)	Type of Impact & Magnitud e1	Environment management plans adopted or being adopted by APSEZ as per permits, clearances, applicable regulations and guidelines etc.	Additional Risk Mitigation Measures/ESMP	Responsible agency	Timeframe for implementation	Compliance
	operations (including supporting facilities and colony) could be in the order of 18,300 and 10,400 vehicles per day respectively. There could be a possible increase in traffic congestions on village- highway intersection s and road accidents.		are passing through settlements, thereby avoiding traffic Congestions in the respective villages. The carrying capacity of the eight artillery roads connecting APSEZ is estimated to be about 16,000 PCU/hr as against the envisaged peak traffic volume of 4,500 PCU/hr. Out of eight artillery roads considered in	enhanced to 40% when the facility is fully developed in future. This will further reduce the traffic volumes on the regional road network.			



S. No.	Identified environmental and social impacts for the fully developed scenario (year 2030)	Type of Impact & Magnitud e1	Environment management plans adopted or being adopted by APSEZ as per permits, clearances, applicable regulations and guidelines etc.	Additional Risk Mitigation Measures/ESMP	Responsible agency	Timeframe for implementation	Compliance
			APSEZ master plan, seven roads were already developed and functional. APSEZ has been imparting Driver Training Programs to all their contractors to enhance awareness on road safety.	APSEZ can undertake technical feasibility of implementing Intelligent Transport System (ITS) for the freight carriers associated with their development activities.	APSEZ & GSRDC*	Long Term	 APSEZ is being imparting the regular in-house classroom and on-job training to all drivers and employees on below topics: Basic induction Training for drivers ITV Driver Training ITV Driver Induction for Supervisor Defensive Driving for LMV & HMV Defensive Driving & BBS Driver Assessment Road accident & rescue Traffic Management & Road Signage Driving safety training RORO Driver training Road Safety Defensive Driving & Emergency Action Plan Drivers Responsibilities & Safe driving Emergency Rescue (Vehicle) Training Approx. 2460 Participants (On roll and contractual manpower) were benefitted from above trainings in compliance period April 21 to Sept 21. The same will be



S. No.	Identified environmental and social impacts for the fully developed scenario (year 2030)	Type of Impact & Magnitud e1	Environment management plans adopted or being adopted by APSEZ as per permits, clearances, applicable regulations and guidelines etc.	Additional Risk Mitigation Measures/ESMP	Responsible agency	Timeframe for implementation	Compliance
							 APSEZ has also implemented the Remote traffic management system (RTMS) to manage the traffic movements and capturing the violations to further improve the system. Following steps were taken by APSEZ to reduce the accidents. ✓ Installation of approx. 100 Nos. of cameras which is being operated at ISCR (Integrated security control room) to monitor & manage the traffic system in APSEZ on real time basis. ✓ Installation of 05 Nos. RTMS - Remote traffic management system (having combination of Radar + OCR camera + LED display board - showing speed limit) to recognize the over speeded vehicles, so that timely capture the same and avoid any road accidents. ✓ Display of signboards at roadsides and various places within APSEZ, Mundra. ✓ Monitoring of vehicle speed through speed gun by security personnel on daily basis.
3				atment & disposal			
3. 1	For a fully developed APSEZ facility, water demand will be in the	No- Impact	APSEZ is meeting the current water demand through Narmada water supply	As per the master plan and permissions granted under EC, APSEZ will be developing	APSEZ	As and When Required	Currently there are two fresh water sources available with APSEZ. Desalination Plant – 47 MLD Narmada water through GWIL – 9 MLD (sanctioned capacity). Current water demand for APSEZ along with SEZ industries
	order of		scheme and	progressively			including Adani Power Plant is an avg. of 32 MLD.



S. No.	Identified environmental and social impacts for the fully developed scenario (year 2030)	Type of Impact & Magnitud e1	Environment management plans adopted or being adopted by APSEZ as per permits, clearances, applicable regulations and guidelines etc.	Additional Risk Mitigation Measures/ESMP	Responsible agency	Timeframe for implementation	Compliance
	4,30,000 m3/day (430 MLD). APSEZ will be sourcing majority of the water from the captive desalination plants, which will be developed in progressive manner.		47 MLD captive desalination plant at site. Necessary water allocation from concerned authorities was obtained and the same will be renewed from time to time as per the directions of state government.	4,50,000 m3/day (450 MLD) of desalination plants to meet the future demand. Hence stress on regional water resources due to these developmental projects will be less significant.			So presently, these sources are adequate to fulfill the current freshwater requirement of entire APSEZ including member units. The desalination plant of additional capacities will be installed on modular basis considering future requirement of APSEZ.
3.2	Existing water demand in the Mundra taluk is estimated as 8500 m3/day (@55 lpcd) and the potable	Level-2	Adani Foundation has been contributing to various watershed development projects in the Mundra region to	Adani Foundation is planning to implement the various water resource conservation programs in next ten years under various	APSEZ and CGWB*	Long Term	Water needs of APSEZ is being met through existing Desalination Plant of APSEZ and GWIL which may be further enhanced on modular basis, At present Ground water is not utilized for any activities within APSEZ. However various works are being carried out by Adani Foundation continuously under Water Conservation Work to achieve water security in Mundra region by Adani Foundation. Following works are carried out as a part of water conservation work since April – 2018.



S. envir No. and s impa the f deve scen	ronmental social lotsfor d ully loped	Type of Impact & Magnitud e1	Environment management plans adopted or being adopted by APSEZ as per permits, clearances, applicable regulations and guidelines etc.	Additional Risk Mitigation Measures/ESMP	Responsible agency	Timeframe for implementation	Compliance
wat wou incr 37,0 m3/ (@12 in futu the fully into mur due indu eco grov Wat dem the com is thro Nari wat syst som but	itation er needs uld ease to 000 day 25 lpcd) ure when area is y grown o larger nicipality to uced nomic wth. er nand of local munities met ough mada er supply		enhance ground water resources in the area. Adani Foundation has contributed about Rs. 300 Lakhs so far for the development of 18 check dams.	schemes.			 Water conservation Projects i.e. Roof Top Rain Water Harvesting, Desilting of Check dams, Bore Well Recharge and Pond deepening were taken up in past years, review and monitoring of all water harvesting structures had been taken up. To make connections between human actions and the level of biological diversity found within a habitat and/or ecosystem, this year Adani Foundation launch project "Sanrakshan" in coordination with GUIDE and Sahjeevan. Since, 10 years considerable Water Conservation Work carried out in Mundra Taluka. Due to satisfactory rain in current year 1.11 mtr ground water table increased as per increased in coastal belt of Mundra as per Government Figures. Our water conservation work is as below. Augmentation of 2 check dams in addition of existing 18 check dams (1 Check dam current year). Ground recharge activities (pond deepening work for more than 52 ponds) individually and 26 ponds under Sujlam Suflam Jal Abhiyan were built leading to a significant increase in water table and higher returns to the farmers. Roof Top Rain Water Harvesting 90 Nos. (35 Nos current year) which is having 10,000 litre storage which is sufficient for one year drinking water purpose for 5 people family. Recharge Borewell 125 Nos (50 Nos current year).



S. No.	Identified environmental and social impacts for the fully developed scenario (year 2030)	Type of Impact & Magnitud e1	Environment management plans adopted or being adopted by APSEZ as per permits, clearances, applicable regulations and guidelines etc.	Additional Risk Mitigation Measures/ESMP	Responsible agency	Timeframe for implementation	Compliance
	on the ground water in the study area. Mundra block is reported to be a safe ground block as on date. Due to influx of people and rapid urbanization due to the economic developmen t, there could be some stress on the ground water resources in future.						 Drip Irrigation 980 Farmers (56 Application current year) benefitted in coordination with Gujrat Green Revolution Company. Bund construction on way of Nagmati River could save more than 575 MCFT water quantity which recharged in ground due to which borewell depth decreased by 50-100 Ft in Zarpara, Bhujpur and Navinal Vadi Vistar. Luni Pond Bund Repairing Work is completed. With the objective of to preserve the rainwater to reduce the impact of salinity and recharge the ground water (the main source of water) to facilitate the Agricultural activities as well as for drinking water. Adani foundation has spent approx. INR 4977.63 lakhs from April – 2018 to Sep – 2021 for CSR activities which also includes water conservation projects as mentioned above.
3. 3	It is estimated that about 60,000 m3/day (60	No Impact	Seven sewage treatment plants with an aggregate	APSEZ is permitted to develop decentralized sewage	APSEZ	As and When Required	Current installed capacity of wastewater treatment plants is 6.05 MLD (ETP, STPs & CETP) for treatment of effluent & sewage generated at various locations of APSEZ excluding wastewater treatment plants installed within induvial member units.



S. No.	Identified environmental and social impacts for the fully developed scenario (year 2030)	Type of Impact & Magnitud e1	Environment management plans adopted or being adopted by APSEZ as per permits, clearances, applicable regulations and guidelines etc.	Additional Risk Mitigation Measures/ESMP	Responsible agency	Timeframe for implementation	Compliance
	MLD) of sewage will be generated from the APSEZ facility when the project is fully developed.		capacity of 3.1 MLD have already built at APSEZ. Treated sewage is utilized for greenbelt development and sewage is not discharged into either seasonal natural streams or marine environment.	treatment plants of total 62 MLD capacities. Existing sewage treatment facilities will be augmented progressively based on the development at APSEZ in future. Similar to existing practices, treated sewage will be utilized for greenbelt development.			Out of 45, only 4 operational industries within the SEZ are sending their partially treated industrial as well as domestic effluent to the CETP confirming to CETP inlet norms for further treatment and final disposal. Other SEZ industries have their own STPs / ETPs for treatment of wastewater generated from their industrial operation and discharging the treated water on land for horticulture purpose within their premises as per specific permission granted by SPCB. APSEZ also granted permission to treat 2.5 MLD of sewage generated from Mundra village through CETP and STP. Presently avg. 2.39 MLD of wastewater (in to ETP, STPs & CETP) is treated and being utilized on land for horticulture purpose within APSEZ premises during April'21 to September'21. Existing wastewater treatment plants are adequate to treat and handle the total effluent / sewage load considering current development. Existing wastewater treatment facilities will be augmented, or new plants will be developed on modular basis considering future requirement.
4	Air quality mana	agement Plar		1	·	-	
4. 1	Although all the regulated activities in the study area will be adopting	Level-2	APSEZ and other thermal power plants have obtained valid consent to operate	All existing and new industrial establishments will obtain requisite consents from GPCB and	APSEZ And Other Industries	Continual Process	APSEZ has been granted requisite permissions from the concerned authorities with stipulated norms for air emission (flue gas as well as ambient air). Ambient Air Quality monitoring is being carried out by NABL accredited and MoEF&CC authorized agency namely M/s. Pollucon Laboratory Pvt. Ltd. and M/s. UniStar Environment



S. No.	Identified environmental and social impacts for the fully developed scenario (year 2030)	Type of Impact & Magnitud e1	Environment management plans adopted or being adopted by APSEZ as per permits, clearances, applicable regulations and guidelines etc.	Additional Risk Mitigation Measures/ESMP	Responsible agency	Timeframe for implementation	Compliance				
	promulgated		and have	adhere to the			& Research L				
	emission		been	stipulated					nonitoring is a		
	norms, total air emission mass		operating the facilities as per the	emission norms regulations					of the same ies on regula		bmitted to
	discharge		emission	and guidelines			Adani power	plant has	installed cont	inuous emiss	ion and air
	from the		norms	issued by			quality monit	oring inst	truments as p	er CPCB Dir	ective and
	study area		stipulated in	authorities			submitting th		also. Another	power plant	of CGPL is
	would increase.		respective consent	from time to time.			out side APSE	Z area.			
			orders. APSEZ and other two power plants are				as below.	Nos. (APS	r last six mont SEZ – 12 + APL week		
			monitoring the ambient				Parameter	Unit	Мах	Min	Perm. Limit ^{\$}
			air quality on regular				PM 10	µg/m³	95.62	40.22	100
			intervals as				PM _{2.5}	µg/m³	57.32	15.58	60
			per				SO ₂	µg/m³	30.55	6.22	80
			GPCB/CPCB guidelines				NO ₂	µg/m³	42.68	13.50	80
			and the data is analyzed and presented to GPCB on monthly basis. Both				Approx. INR 9 monitoring a).56 Lakhs ctivities o includes	ded confirms to s is spent by A during the F ambient air	PSEZ for env / 2021-22 (T	d standards. ironmental ïII Sep'21),



S. No.	Identified environmental and social impacts for the fully developed scenario (year 2030)	Type of Impact & Magnitud e1	Environment management plans adopted or being adopted by APSEZ as per permits, clearances, applicable regulations and guidelines etc.	Additional Risk Mitigation Measures/ESMP	Responsible agency	Timeframe for implementation	Compliance
			the thermal power plants located within the study area have installed continuous emission and air quality monitoring instruments as per CPCB directive.				Other industries located within the SEZ have obtained requisite permissions from the competent authorities for their respective plant and they also carried out environmental monitoring within their premises to comply with the permission granted. The same has been ensured by APSEZ as well as SPCB during their regular visits. APSEZ carries out regular visits/inspections of member industries within SEZ and last visit was conducted during Feb & Mar' 2021 for EMS & compliance verification. During compliance verification, it was verified that monitoring of air emission was well within the permissible standards based on analysis reports. Same will be continued in future also. The monitoring reports of industries within SEZ are also being submitted to the regulatory authorities as a part of half yearly Compliance report of EC for Multi-Product SEZ.
				A common air quality management committee may be framed under the guidance of the State Pollution Control Board and district administration to manage regional level	APSEZ and Other Industries, Stakeholders , District Administrati on and GPCB*	Long Term And Continual	 APSEZ will co-operate and comply with the directions from concerned regulatory authorities for air quality management within APSEZ area. However, at present, APSEZ has formed Internal Environment Monitoring Committee, involving officials from APSEZ, Adani Power Limited and other SEZ member units with following role and responsibilities: Identification of sources of air & noise emission and its dispersion in surrounding villages Remedial measures to eliminate, control, reduce or capture air & noise emission Identify available resource to abate the air and noise emission



S. No.	Identified environmental and social impacts for the fully developed scenario (year 2030)	Type of Impact & Magnitud e1	Environment management plans adopted or being adopted by APSEZ as per permits, clearances, applicable regulations and guidelines etc.	Additional Risk Mitigation Measures/ESMP	Responsible agency	Timeframe for implementation	Compliance
				emission inventory data that can help to manage regional level air quality management goals.			 Required additional resources for control of air and noise emission Drinking water and its testing of all the available fresh water sources in surrounding villages Identify any surrounding villages affected by organization's improper waste disposal mechanism. Last committee meeting was conducted on dated 11th Sept 2021, and below was the point of discussion for way forward. Brief introduction about the Environment Management Plan (EMP) All members conveyed his environment management practices, issue & suggestions Discussed about the various ways to improve existing practice to control the emission in terms of Air, Water and Noise. Discussed about the cleaning of outside of the SEZ units. Discussed about the management of rain water & cleaning of the storm water drains.
	Release of		APSEZ has				Following safeguard measures are taken by APSEZ for



S. No.	Identified environmental and social impacts for the fully developed scenario (year 2030)	Type of Impact & Magnitud e1	Environment management plans adopted or being adopted by APSEZ as per permits, clearances, applicable regulations and guidelines etc.	Additional Risk Mitigation Measures/ESMP	Responsible agency	Timeframe for implementation	Compliance
4. 2	particulate emissions from handling and storage of coal at the port and power plants would influence PM10 and PM2.5 concentratio n in the background air. This could pose some health impacts such as asthma and COPD etc. among the local communities	Healt h Impact	been implementin g the following management plan to control emissions as per the applicable regulations and similar practices will be adopted in future: Entire bulk material handling facilities are mechanized. Regular water sprinkling on road and other open areas, regular cleaning of roads, dry fog dust suppression systems	All industries located in the APSEZ shall adhere to the emissions norms and minimum stack height guidelines issued by CPCB and consent to operate issued by Gujarat Pollution Control Board from time to time.	APSEZ and Other Industries	Continual Process	 abatement of dust emissions. Adequate stack heights to the Boilers, D.G. Sets, TFHs & HWGs for proper dispersion of pollutants within APSEZ Using of liquid & Gaseous fuels instead of solid fuels in Boilers, Thermic fluid heaters and hot water generators. Regular sprinkling on road and other open area Regular cleaning of roads Dry fog Dust Suppression System (DSS) in hopper, transfer towers and conveyor belts Use of water mist canon Closed type conveyor belts Regular sprinkling on coal heaps Covering other types of dry bulk cargo heaps Installation of wind breaking wall Development of greenbelt along the periphery of the storage yards/back up area Mechanized handling system for coal and other dry bulk cargo Wagon loading and truck loading through closed silo Adequate air pollution control measures like ESPs, FGDs, Bag Filters, etc. and adequate stack heights provisions are implemented within the thermal power plant. The stack monitoring summary for last six months (Apr'21 to Sep'21) are as below.



S. No.	Identified environmental and social impacts for the fully developed scenario (year 2030)	Type of Impact & Magnitud e1	Environment management plans adopted or being adopted by APSEZ as per permits, clearances, applicable regulations and guidelines etc.	Additional Risk Mitigation Measures/ESMP	Responsible agency	Timeframe for implementation	Compliance				
			(DSS) in				Frequency:				
			hoppers, transfer				Parameter	Unit	GPCB Limit	Min	Max
			towers and				PM	mg/Nm ³	150	15.30	35.42
			conveyor				SO ₂	Ppm	100	3.73	7.71
			belts, use of				NOx	ppm	50	24.27	38.50
			water mist					Values reco	rded con	firms to the s	tipulated standards.
			canon, covered conveyor belts, regular sprinkling on coal heaps,				monitoring which also Mundra. All other ind adequate st proper dis permissions inspected at regular basi	activities includes ustries loc ack heigh persion granted nd ensured s.	during stack m ated wit t and p of poll by the I by APS	the FY 202 nonitoring f thin SEZ are ollution cor utants as board. Th EZ as well a	for environmental 21-22 (Till Sep'21), or overall APSEZ, adhere to provide ntrol measures for per respective e same is being s SPCB officials on as formed Internal
			other types of dry bulk cargo heaps by protective materials, installation of wind breaking wall, development of greenbelt along the	An internal Coal Dust Management Working Group shall be formed by APSEZ to effectively co- ordinate the approach to	APSEZ and Other Industries, Concerned Stake holders, District Administrati on*	Long Term	Environmen APSEZ, Ada specific role The dry car transported wagons. Wind breaki of APSEZ as	t Monitori ni Power and respo go is being by cover ng wall is p swell as Ac	ng Com Limited onsibiliti g handle ed conv provided lani Pow	amittee, inv & other m es as define ed by mecha veyer syster around the ver Plant.	olving Officials of ember units, with



S. No.	Identified environmental and social impacts for the fully developed scenario (year 2030)	Type of Impact & Magnitud e1	Environment management plans adopted or being adopted by APSEZ as per permits, clearances, applicable regulations and guidelines etc.	Additional Risk Mitigation Measures/ESMP	Responsible agency	Timeframe for implementation	Compliance
			periphery of the storage yards/back up area and mechanized handling system for coal and other dry bulk cargo and Wagon loading and truck loading through closed silo. Both thermal power plants in the study area have installed electrostatic precipitators on the boilers and are meeting the emission norms as per the respective ECs granted.	coal dust management and monitoring			 Bag Filters, etc. and adequate stack heights provisions within the thermal power plant for proper dispersion of pollutants. Green belt / plantation is provided around the periphery of dry cargo storage area and regular water sprinkling is also being done to abate the dust emission from coal hips. Last committee meeting was conducted on dated 11th Sept 2021, and below were the point of discussion for way forward. Brief introduction about the Environment Management Plan (EMP) All members conveyed his environment management practices, issue & suggestions Discussed about the various ways to improve existing practice to control the emission in terms of Air, Water and Noise. Discussed about the cleaning of outside of the SEZ units. Discussed about the storm water drains.



S. No.	Identified environmental and social impacts for the fully developed scenario (year 2030)	Type of Impact & Magnitud e1	Environment management plans adopted or being adopted by APSEZ as per permits, clearances, applicable regulations and guidelines etc.	Additional Risk Mitigation Measures/ESMP	Responsible agency	Timeframe for implementation	Compliance
			Due to installation of tall stacks as per CPCB guidelines and EC conditions, the relative air pollution impacts due to release of emissions from two power plants is insignificant.				
4. 3	Ships are one of the significant sources of SO2 and NOX emissions in the study area. Marine diesel engines on the ships often utilize fuel oils that	Level-2	A Standard Operating Procedure (SOP) has be developed to be included as a part of APSEZ environment management	The current global limit for Sulphur content of ships fuel oil is 3.5 % m/m (mass by mass). According to MARPOL, the new global cap on sulphur in the marine	APSEZ and Ship Owners	Long Term	The ships coming to the APSEZ is complying with MARPOL and other shipping rules and regulations. APSEZ has already started providing shore power supply to the tugs (11 Nos.), dredgers (2 Nos.) and barges (1 No.). The feasibility of shore power will be explored and implemented on large scale for the visiting vessels to reduce idling stage ship emissions.



S. No.	Identified environmental and social impacts for the fully developed scenario (year 2030)	Type of Impact & Magnitud e1	Environment management plans adopted or being adopted by APSEZ as per permits, clearances, applicable regulations and guidelines etc.	Additional Risk Mitigation Measures/ESMP	Responsible agency	Timeframe for implementation	Compliance
	might contain higher sulphur content. As per the international best practices, these marine diesel engines are designed to meet MARPOL regulations with NOX emissions less than 14.4 gram/Kwhr of engine. Due to lower stack heights of the marine diesel engine, ship emissions often gets		plan to verify that all ships anchored at the port are adopting the MARPOL4 regulations.	vessel fuels will be 0.50% m/m by the 1st January 2025. APSEZ should explore the possibility of providing shore power to the ships at the port to reduce idling stage ship emissions.			



S. No.	Identified environmental and social impacts for the fully developed scenario (year 2030)	Type of Impact & Magnitud e1	Environment management plans adopted or being adopted by APSEZ as per permits, clearances, applicable regulations and guidelines etc.	Additional Risk Mitigation Measures/ESMP	Responsible agency	Timeframe for implementation	Compliance
	dispersed in the local environment and might pose risk of fumigation during the early morning and evening hours due to at mospheric inversion break-up periods.						
4.4	Road vehicle emissions will be other major contributors to the air pollution in the region when the facility is fully	Level-2	Not Applicable	Due to implementatio n of Bharat VI fuels (MoEF&CC)6 in near future the vehicular and diesel engine emissions will be reduced by about 50% from the current national levels. APSEZ should	APSEZ and All Industries	Short Term	Presently, cargo evacuation through rail / conveyer / pipeline has increased to ~40 % thereby reducing the usage of road. Vehicles having valid PUC certificate are only being allowed to enter within APSEZ area. In future, APSEZ will also explore the feasibility of using Electric Vehicles for internal cargo movement.



S. No.	Identified environmental and social impacts for the fully developed scenario (year 2030)	Type of Impact & Magnitud e1	Environment management plans adopted or being adopted by APSEZ as per permits, clearances, applicable regulations and guidelines etc.	Additional Risk Mitigation Measures/ESMP	Responsible agency	Timeframe for implementation	Compliance
	developed.			develop a robust contractor environmental policy to ensure that Bharat Stage VI emission norms are adopted by all their contractors and sub- contractors.			
5	Noise emissions						
5. 1	Noise emissions are envisaged from port operations, industrial operations and power plants in the study area. Any increase	Level-1	Due to adoption of various mechanized operations at the waterfront development, the noise emissions from the port cargo handling will be minimal.	APSEZ, all the tenant industries and facilities within APSEZ are required to undertake noise monitoring at their facilities to demonstrate the compliance	APSEZ	Continual Process	 Below Safeguard measures are already taken for abatement of noise emissions. Development of greenbelt along the periphery of the operational area. D.G. Sets having Acoustic enclosures. Maintenance of plant machineries and equipment's on regular frequency. Noise monitoring is being carried out by NABL accredited and MoEF&CC authorized agency namely M/s. Pollucon Laboratory Pvt. Ltd. as per permission granted and reports are being submitted to the concerned authorities on regular basis.



S. No.	Identified environmental and social impacts for the fully developed scenario (year 2030)	Type of Impact & Magnitud e1	Environment management plans adopted or being adopted by APSEZ as per permits, clearances, applicable regulations and guidelines etc.	Additional Risk Mitigation Measures/ESMP	Responsible agency	Timeframe for implementation	Compliance				
	in noise levels beyond three decibels		An adequate greenbelt is being developed by APSEZ to	with the Noise level standards. Continuous noise			Sep'21) are as Locations: 12	below. Nos.	ummary for last nonth (24 hourl		(Apr'21to
	from the		further	recording units			riequency. Of			y)	Leq
	background levels would		reduce any residual	can be installed by			Noise	Unit	Leq Max	Leq Min	Perm. Limit ^{\$}
	be perceived		impacts due	APSEZ at			Day Time	dB(A)	73.5	69.8	75
	as noise nuisance		to noise emissions	facility boundary to			Night Time	dB(A)	48.4	43.5	70
	nuisance (USEPA)7.		emissions from the facility. Periodic noise level monitoring programs were adopted by APSEZ. Predicted noise levels were found to be well within the designated noise standards for Industrial facilities.	boundary to address the community grievances, when ever required. To assess the overall site wide compliance and also to address any community grievances related to noise issues due to operation of APSEZ facilities.			Approx. INR 9 monitoring ac which also in Mundra. All the results be inferred t community. All other indu monitor and permission gra APSEZ as well Further, till	.56 Lakhs ctivities o acludes n are well w hat ther ustries lo control anted by s l as SPCB date		* as per GPC SEZ for envi 2021-22 (T og for overa dards. From on the su APSEZ are noise leve is being con is. not rece	B standards ronmental ill Sep'21), all APSEZ, this it can urrounding adhere to el as per nfirmed by ived any



S. No.	Identified environmental and social impacts for the fully developed scenario (year 2030)	Type of Impact & Magnitud e1	Environment management plans adopted or being adopted by APSEZ as per permits, clearances, applicable regulations and guidelines etc.	Additional Risk Mitigation Measures/ESMP	Responsible agency	Timeframe for implementation	Compliance
6	Surface water o	uality (Torre	etrial and Marine	In order to address the public grievances related to noise from the facility, an internal Noise Management Committee can be formed by APSEZ to investigate the root cause and to develop and implement noise mitigation plans in the specific zones.	APSEZ	Continual Process	 As mentioned above, presently, APSEZ has formed Internal Environment Monitoring Committee, involving Officials of APSEZ, Adani Power Limited & other member units, having role and responsibilities as defined above. Last committee meeting was conducted on dated 11th Sept 2021, and below were the point of discussion for way forward. Brief introduction about the Environment Management Plan (EMP) All members conveyed his environment management practices, issue & suggestions Discussed about the various ways to improve existing practice to control the emission in terms of Air, Water and Noise. Discussed about the proper management of the canteen waste. Discussed about the cleaning of outside of the SEZ units. Discussed about the management of rain water & cleaning of the storm water drains. No grievance received for noise related issues, and it is observed that ambient noise level are well within the permissible standards.
6	Surface water q	uality (Terre	strial and Marine)			
6. 1	In general, release of untreated	Level -1	As per the master plan of APSEZ, 67 MLD of	As per the master plan of APSEZ, the existing CETP	APSEZ	As and When Required	APSEZ has installed Common Effluent Treatment Plant (CETP) having 2.5 MLD capacities for treatment of partially treated effluent and sewage generated from industries within SEZ.



S. No.	Identified environmental and social impacts for the fully developed scenario (year 2030)	Type of Impact & Magnitud e1	Environment management plans adopted or being adopted by APSEZ as per permits, clearances, applicable regulations and guidelines etc.	Additional Risk Mitigation Measures/ESMP	Responsible agency	Timeframe for implementation	Compliance
	wastewater from industrial facilities would pose threat to water quality of streams, estuaries and marine water bodies.		wastewater is expected to be generated from the fully developed project scenario, for which necessary permissions to set up decentralized CETPs of various capacities are already obtained. Presently a CETP capacity of 2.5 MLD is in place. Presently member units treat their effluents to meet the CETP inlet norms and	shall be augmented to 67 MLD in progressive manner based on the future demand. The facility should limit the marine discharge of treated industrial wastewater to 16 MLD as per the permits. Remaining treated wastewater shall be utilized for horticulture purpose.			Currently, CETP receives 685 KLD (Avg.) hydraulic load and considering the current development scenario, existing CETP is adequate to treat and handle the total effluent load coming from industries within SEZ. Out of 45 only 4 industries within SEZ are sending their partially treated industrial as well as domestic effluent to the CETP confirming CETP inlet norms for further treatment and final disposal. Other industries within SEZ have their own STPs / ETPs for treatment of wastewater generated from their industrial operation and discharging the treated water on land for horticulture purpose within their premises as per permission granted by SPCB. The capacities of CETP will be enhanced on modular basis as per future requirement. Presently avg. 2.39 MLD (from CETP, ETP & STPs) of treated water is being utilized on land for horticulture purpose within APSEZ premises during period April 21 to Sept'21 and no discharge is made to any other source.



S. No.	Identified environmental and social impacts for the fully developed scenario (year 2030)	Type of Impact & Magnitud e1	Environment management plans adopted or being adopted by APSEZ as per permits, clearances, applicable regulations and guidelines etc.	Additional Risk Mitigation Measures/ESMP	Responsible agency	Timeframe for implementation	Compliance
			then send it to CETP. Treated wastewater from CETP meets the stipulated discharge norms for utilization for greenbelt development within the APSEZ areas.				
			Online wast ewat er quality monit oring systems are installed at CETP to ensure quality of treated effluent meets the requisite discharge norms. No wast ewat er	Efforts shall be made to recycle complete treated wastewater for port operations and industrial operations of APSEZ in future based on a detailed techno- economic feasibility	APSEZ	Based on outcome Techno- feasibility Study	Online continuous effluent monitoring system installed at the discharge point of CETP to track any deviation from discharge norms. Presently entire quantity of treated water from CETP is used for gardening / horticulture purpose within APSEZ premises.



S. No.	Identified environmental and social impacts for the fully developed scenario (year 2030)	Type of Impact & Magnitud e1	Environment management plans adopted or being adopted by APSEZ as per permits, clearances, applicable regulations and guidelines etc.	Additional Risk Mitigation Measures/ESMP	Responsible agency	Timeframe for implementation	Compliance				
			from CETP is discharged into natural bodies as on date	study.							
			Runoff during monsoon from coal storage yards	Storm water runoff from the facility during the first rain shall be			There are prov to runoff wate dust suppressi dust), is allowe	er to dump po ion or after se	nds. This edimentat	water is e	ither used for
			is collected in sedimentatio n ponds (dump pond) to remove any residual dust	sampled and analyzed for the presence of heavy metals or other criteria pollutants to	APSEZ	Continual	Presently Mar month by NAI M/s. Pollucon UniStar Enviro analysis repor concerned aut	BL and MoEF Laboratory onment & Res rts of the sa	&CC acc Pvt. Ltd. earch Lab me are b	redited ag for APS os Pvt. Ltd eing subn	ency namely EZ and M/s. . for APL. The
			particulates for further disposal into sea	adopt corrective and preventive actions to protect the marine water			The marine w months (Apr'2 Locations: 14 I Frequency: On	1 to Sep'21) is Nos. (APSEZ	s as per be - 9 + APL	elow. – 5)	ry for last six
				quality.			Parameter	l Init	face		tom
				All red and				Max	Min	Max	Min
				hazard			рН	8.47 mg/ 125	8.02	8.48	7.95
				category			TSS	L 135	46	156	46
				industry within APSEZ shall adopt spill			BOD (3 Days @27 °C)	mg/ L 5	2.26	3.9	ND*



S. No.	Identified environmental and social impacts for the fully developed scenario (year 2030)	Type of Impact & Magnitud e1	Environment management plans adopted or being adopted by APSEZ as per permits, clearances, applicable regulations and guidelines etc.	Additional Risk Mitigation Measures/ESMP	Responsible agency	Timeframe for implementation	Compliance
				prevention and control			DO ^{mg/} L 6.4 5.4 6 5
				program and			Salinity ppt 37.4 34.3 37.7 33.8
				no effluents shall be discharged into storm water-drains.			Approx. INR 9.56 Lakhs is spent by APSEZ for environmental monitoring activities during the FY 2021-22 (Till Sep'21) which also includes noise monitoring for overall APSEZ Mundra.
			Detailed marine hydrodynami c modelling studies	Good dredging practices shall be adopted by APSEZ: (i).Improving	APSEZ	Long Term	No capital dredging has been done, since Apr 2015. Dredged material generated during maintenance dredging is being disposed at designated locations within deep sea as identified by NIO.
			revealed that the current and proposed dredged soil disposal	the dredging accuracy (ii).Improving onboard automation			Dredging Management plan is adopted for carrying our dredging and management of dredge material. Presently there are 3 nos. (2 Nos. Cutter suction + 1 No. Trailer suction of dredgers are in operation for dredging.
			practices, sea water intake and outfall facilities and desalination plant outfall etc have	and monitoring, (iii). Reduce spill and loss, (iv). evaluating the need for installing silt			Marine monitoring is being carried out once in a month by NABL and MoEF&CC accredited agency namely M/s Pollucon Laboratory Pvt. Ltd. The analysis reports of the same are being submitted to the concerned authorities or regular basis. Summary of marine water for the last size months is as mentioned above.
			shown insignificant impact on the marine eco- system. As	screens near mangrove areas during the dredging phase operations, (v).			The same practice will be continued in future also as pe direction by MoEF&CC as well as GPCB. Monitoring will be focused near ecological sensitive area in case of need to carryout capital dragging near such areas.



S. No.	Identified environmental and social impacts for the fully developed scenario (year 2030)	Type of Impact & Magnitud e1	Environment management plans adopted or being adopted by APSEZ as per permits, clearances, applicable regulations	Additional Risk Mitigation Measures/ESMP	Responsible agency	Timeframe for implementation	Compliance
			and guidelines etc.				
			part of the comprehensi ve environment al monitoring program, APSEZ has been adopting marine water and sediment quality monitoring on monthly basis.	Environment friendly dredging activities can be undertaken in such a way that the overall turbidity levels near the mangrove and ecologically sensitive zones shall not exceed 100 NTU or 200 mg/l of TSS (10% lethal level of fish) Existing marine monitoring program shall be continued as per the directions of MoEF&CC and GPCB.			
7	Groundwater qu	uality and sal		I			
	While		APSEZ is not	A dedicated			Present source of water for various project activities is
	Mundra		utilizing	desalination		As and When	desalination plant of APSEZ and/or Narmada water through



S. No.	Identified environmental and social impacts for the fully developed scenario (year 2030)	Type of Impact & Magnitud e1	Environment management plans adopted or being adopted by APSEZ as per permits, clearances, applicable regulations and guidelines etc.	Additional Risk Mitigation Measures/ESMP	Responsible agency	Timeframe for implementation	Compliance
7.1	block is enjoying safe ground water status as on date (based on the data published by CGWB), due to induced economic and population growth, use of ground water resources by the local people might increase in Mundra region. This might increase the TDS and chloride levels in the ground water in	Level-2	ground water for any type of use. APSEZ is meeting the current water demand through Narmada water supply scheme and 47 MLD captive desalination plant at site.	plant of capacity 4,50,000 m3/day (450 MLD) will be developed in progressive manner to meet the APSEZ requirements.	APSEZ	Required	Gujarat Water Infrastructure Limited and same is sufficient to meet the present water demand. APSEZ does not draw any ground water. The desalination plant of additional capacities will be installed on modular basis considering future development and requirement.



S. No.	Identified environmental and social impacts for the fully developed scenario (year 2030)	Type of Impact & Magnitud e1	Environment management plans adopted or being adopted by APSEZ as per permits, clearances, applicable regulations and guidelines etc.	Additional Risk Mitigation Measures/ESMP	Responsible agency	Timeframe for implementation	Compliance
7.	future. Due to	Level-2	Ground water	The Govt. of			APSEZ will co-operate and comply with the directions from
2	induced growth in the region, pressure on the available ground water source would increase and this could pose some threat to salinity ingress.		is not drawn by APSEZ for its operations. Natural streams (seasonal rivers) passing through the APSEZ area will not be disturbed, the micro- watershed in the area will not be disturbed. Due to the above reasons, the possibility of salinity ingress due to APSEZ development is not envisaged.	Gujarat, Narmada, Water Resources, Water Supply & Kalpsar Dept.,(WRD)12 has been implementing various salinity ingress prevention projects	District Administrati on*	Long Term	 concerned regulatory authorities. APSEZ does not draw any ground water for the fresh water requirement. However, Adani Foundation – CSR arm of Adani Group has carried out rainwater harvesting activities in the nearby villages for benefit of the locals. Water conservation Projects i.e. Roof Top Rain Water Harvesting, Desilting of Check dams, Bore Well Recharge and Pond deepening were taken up in past years, review and monitoring of all water harvesting structures had been taken up. To make connections between human actions and the level of biological diversity found within a habitat and/or ecosystem, this year Adani Foundation launch project "Sanrakshan" in coordination with GUIDE and Sahjeevan. Since, 10 years considerable Water Conservation Work carried out in Mundra Taluka. Due to satisfactory rain in current year 1.11 mtr ground water table increased as per increased in coastal belt of Mundra as per Government Figures. Our water conservation work is as below. Augmentation of 2 check dams (1 Check dam current year).



S. No.	Identified environmental and social impacts for the fully developed scenario (year 2030)	Type of Impact & Magnitud e1	Environment management plans adopted or being adopted by APSEZ as per permits, clearances, applicable regulations and guidelines etc.	Additional Risk Mitigation Measures/ESMP	Responsible agency	Timeframe for implementation	Compliance
			Mundra and Anjar blocks fall under fresh water to medium salinity zones. It can be observed that little variation was observed in the ground water salinity levels from year 2013 to 2016 across the Mundra and Anjar blocks. This aspect confirms that the overall salinity ingress from the shore into the land due to existing				 Ground recharge activities (pond deepening work for more than 52 ponds) individually and 26 ponds under Sujlam Suflam Jal Abhiyan were built leading to a significant increase in water table and higher returns to the farmers. Roof Top Rain Water Harvesting 90 Nos. (35 Nos current year) which is having 10,000 litre storage which is sufficient for one year drinking water purpose for 5 people family. Recharge Borewell 125 Nos (50 Nos current year) which is best ever option to. Drip Irrigation 980 Farmers (56 Application current year) benefitted in coordination with Gujrat Green Revolution Company. Bund construction on way of Nagmati River could save more than 575 MCFT water quantity which recharged in ground due to which borewell depth decreased by 50-100 Ft in Zarpara, Bhujpur and Navinal Vadi Vistar. Luni Pond Bund Repairing Work is completed. With the objective of to preserve the rainwater to reduce the impact of salinity and recharge the ground water (the main source of water) to facilitate the Agricultural activities as well as for drinking water. Narmada Water Resources, Water Supply & Kalpsar Dept.,(WRD)1 has been implementing various salinity ingress prevention projects. Under Sardar Sarovar canal project, Govt. of Gujarat has proposed to implement about 8200 Km



S. No.	Identified environmental and social impacts for the fully developed scenario (year 2030)	Type of Impact & Magnitud e1	Environment management plans adopted or being adopted by APSEZ as per permits, clearances, applicable regulations and guidelines etc.	Additional Risk Mitigation Measures/ESMP	Responsible agency	Timeframe for implementation	Complianc				
			APSEZ facilities and power plant outfalls are less significant.				implement in about 18 This will s	water canal and the ation. Under this po 0 villages will be bo ignificantly reduce urces in the region	roject abo enefitted the pre	out 112,00 with irrig	0 ha of land ation needs.
				While the individual industries in the study area will continue to undertake ground water quality	All Concerned Stakeholders , District Administrati on and	Continual Process	Locations and repor regulatory The summ last six mo Nos. of	Locations - half y -quarterly) is carry ts of the same authorities on regu ary of APSEZ grour nths (Apr'21 to Sep	ing out g are bein Jar basis Id water	round wa ig submit s. quality mo	ter sampling ted to the
				monitoring as per the environmental clearances	CGWB*		Locati on: 07Sr. No.	Parameter	Unit	Min	Max
				issued for the			1	pН		7.73	8.35
				respective			2	Salinity	ppt	0.91	7.44
				projects, a regional level			3	Oil & Grease	mg/ L	ND*	ND*
				ground water			4	Hydrocarbon	mg/ L	ND*	ND*
				conservation action			5	Lead as Pb	mg/ L	0.02	0.22
				committee can be formed			6	Arsenic as As	mg/ L	ND*	ND*
				under the guidance of state ground			7	Nickel as Ni	mg/ L	ND*	ND*



S. No.	Identified environmental and social impacts for the fully developed scenario (year 2030)	Type of Impact & Magnitud e1	Environment management plans adopted or being adopted by APSEZ as per permits, clearances, applicable regulations and guidelines etc.	Additional Risk Mitigation Measures/ESMP	Responsible agency	Timeframe for implementation	Complianc	e			
				water board and district			8	Total Chromium as Cr	mg/ L	0.02	0.04
				Administration			9	Cadmium as Cd	mg/ L	ND*	ND*
							10	Mercury as Hg	mg/ L	ND*	ND*
							11	Zinc as Zn	mg/ L	0.14	0.64
							12	Copper as Cu	mg/ L	ND*	ND*
							13	Iron as Fe	mg/ L	0.27	3.86
							14	Insecticides/Pesti cides	mg/ L	ND*	ND*
							15	Depth of Water Level from Ground Level	met er	1.90	2.18 - Not Detectable
							monitoring which also Mundra. The freshw is being s encourage permission	R 9.56 Lakhs is spen activities during to includes noise m vater requirement of atisfied through Al d to monitor groun s granted by compe	he FY onitorin SEZ. / nd wat tent au	SEZ for e 2021-22 ng for ov industrie All the ir er quality thorities.	nvironmental (Till Sep'21), rerall APSEZ, es within SEZ ndustries are y as per the



S. No.	Identified environmental and social impacts for the fully developed scenario (year 2030)	Type of Impact & Magnitud e1	Environment management plans adopted or being adopted by APSEZ as per permits, clearances, applicable regulations and guidelines etc.	Additional Risk Mitigation Measures/ESMP	Responsible agency	Timeframe for implementation	Compliance
							APSEZ, Adani Power Limited and other member units, having role and responsibilities as defined above. APSEZ will co-operate and comply with the directions from concerned regulatory authorities for ground water management.
8	Waste Manager	nent	I	I	ł		
8. 1	Solid waste will be generated from industrial activities of APSEZ and other permitted facilities in the study area including Mundra town. These wastes would contain recyclable material, construction debris, organic	Level-2	APSEZ has been adopting Zero waste Initiatives and the entire waste generated from existing operations is segregated and disposed to recycling vendors, thereby APSEZ has achieved zero landfill status as on date.	APSEZ will continue to adopt Zero Waste Initiative and wastes will be segregated at source and disposed to various recycling vendors, co- processing in cement plants. This initiative helps not only to reduce the waste to landfill significantly, but also to recycle the materials there	APSEZ	Continual Process	Presently APSEZ has implemented Zero waste Initiatives as per 5R (Reduce, Reuse, Recycle, Recover & Reprocess) principles of waste management. At present, APSEZ has developed material recovery facility for 6.0 TPD capacities. A well-established system for segregation of dry & wet waste is in place. All wet waste (Organic waste) is being segregated & utilized for compost manufacturing and/or biogas generation for cooking purpose. The compost is further used by in house horticulture team for greenbelt development. Whereas dry recyclable waste is being sorted in various categories. Presently manual sorting is being done for sorting of different types of solid waste. Segregated recyclable materials such as Paper, Plastic, Cardboard, PET Bottles, Glass etc. are then sent to respective recycling units, whereas remaining non-recyclable waste is bailed and sent to cement plants for Co-processing as RDF (Refused Derived Fuel). The same practice will be continued in future also. APSEZ has also been recognized for Zero Waste to Landfill certification from reputed organization. APSEZ, Mundra is certified for Zero Waste to Landfill management system (ZWTL MS 2020) by TUVRheinland



S. No.	Identified environmental and social impacts for the fully developed scenario (year 2030)	Type of Impact & Magnitud e1	Environment management plans adopted or being adopted by APSEZ as per permits, clearances, applicable regulations and guidelines etc.	Additional Risk Mitigation Measures/ESMP	Responsible agency	Timeframe for implementation	Compliance
	waste, inert material and e-waste etc. In the absence of any organized source segregation programs and material recycling strategies and infrastructur e facilities, these wastes will enter into environment and would pose long term health impacts.			by avoiding ecological impacts.			India Pvt. Ltd. (valid up to 31.05.2024). APSEZ, Mundra has also been certified as Single Use Plastic (SUP) Free Port by Confederation of Indian Industry (CII) (valid up to 25.05.2022). Details of the same are attached as Annexure - 8. APSEZ will continue proper solid waste management in his operational area.
8.2	Considering an average solid waste generation	Level-2	APSEZ has made a provision for central waste management facilities	The existing waste segregation and material recycling facilities will	APSEZ	Continual Process	



S. No.	Identified environmental and social impacts for the fully developed scenario (year 2030)	Type of Impact & Magnitud e1	Environment management plans adopted or being adopted by APSEZ as per permits, clearances, applicable regulations and guidelines etc.	Additional Risk Mitigation Measures/ESMP	Responsible agency	Timeframe for implementation	Compliance
	of 0.25 Kg/person/d ay, the estimated solid waste from facilities within APSEZ will be in the order of 100 TPD (36,500 TPA).		within the existing site based on the future needs. As part of the Zero Waste Initiatives, no landfill facilities will be installed at APSEZ.	be augmented to dispose safely the wastes generated from APSEZ areas. Solid Waste Management Program shall be adopted and implemented as per Municipal Solid Waste Management Rules 2016 and Construction Waste Management Rules 2016			
8.3	About 35 TPD (13,000 TPA) of solid waste would be generated from the	Level-2	As per the MSW Rules 2016 all the industrial facilities and SEZs are required to	Solid Waste Management Program shall be adopted and implemented as per Municipal	All Industries	Continual Process	Industries located within the SEZ area are also complying with the waste management rules stipulated by statutory authorities and same is also being confirmed by APSEZ as well SPCB on regular basis.



S. No.	Identified environmental and social impacts for the fully developed scenario (year 2030)	Type of Impact & Magnitud e1	Environment management plans adopted or being adopted by APSEZ as per permits, clearances, applicable regulations and guidelines etc.	Additional Risk Mitigation Measures/ESMP	Responsible agency	Timeframe for implementation	Compliance
	proposed industrial areas located outside the APSEZ area.		adopt waste segregation facilities at the respective properties and non- recyclable waste shall be disposed to landfill sites.	Solid Waste Management Rules 2016 and Construction Waste Management Rules 2016			
9	Ecological aspe	cts (terrestri	ial and marine)				
9. 1	About 1576 ha of shrub forest land contiguous to APSEZ area is applied for land diversion for various developmen	Level -1	It is noted that the designated forest land is free from any native vegetation and comprises of Prosopis juliflora. It is also noted that no	APSEZ has approached concerned authorities for diversion of designated forest land. Suitable compensatory afforestation plan shall be adopted based on the recommendati ons and	APSEZ/State Forest Department*	Long Term	Stage – 1 forest Clearance for about 1576.81 Ha Forest land has been obtained. Presently APSEZ is in the process of compliance to the stage – 1 Forest Clearance conditions, for further submitting to Govt. authorities for issuance of Stage-2 Forest Clearance.



S. No.	Identified environmental and social impacts for the fully developed scenario (year 2030)	Type of Impact & Magnitud e1	Environment management plans adopted or being adopted by APSEZ as per permits, clearances, applicable regulations and guidelines etc.	Additional Risk Mitigation Measures/ESMP	Responsible agency	Timeframe for implementation	Compliance
	tal activities. This might have certain level of changes in the biodiversity in the study area.		endangered species are present at the shrub forests that are applied for land diversion. It is also noted that no forest produce is reported from this designated forest land parcel due to lack of economic importance of plant species reported in the shrub forest. It is also noted that no tribal lands are located in the	directions of the concerned authorities. Due to adoption of compensatory afforestation program through a scientific manner, the overall ecological footprint in the district will be increased. Due to plantation of native tree species as part of greenbelt development, the overall biodiversity of the region will increase considerably when the project is fully developed.			



S. No.	Identified environmental and social impacts for the fully developed scenario (year 2030)	Type of Impact & Magnitud e1	Environment management plans adopted or being adopted by APSEZ as per permits, clearances, applicable regulations and guidelines etc.	Additional Risk Mitigation Measures/ESMP	Responsible agency	Timeframe for implementation	Compliance
			designated forest land parcel. Hence there will not be any change in biodiversity due to the proposed diversion.				
9. 2	Mangrove conservatio n areas are located adjacent to the APSEZ area. Accidental discharges of industrial effluents into the marine environment would pose certain ecological	Level -1	No development activities will be undertaken within mangrove conservation areas. APSEZ has taken up large scale mangrove afforestation activities in an area of more than 2800 ha at various	Mangrove footprint and health status shall be monitored annually	APSEZ	Continual Process	As per study conducted by NCSCM in 2017, mangrove cover in and around APSEZ, Mundra has increased from 2094 Ha to 2340 ha (as compared between 2011 to 2017). The analysis has shown an overall growth of 246 ha. The cost for said study was INR 3.15 Cr. Recently study was carried out in the year 2019 and based on that there is an increase of mangrove cover between March 2017 (Total 2340) and September 2019 with an extent of 256 Ha (Total 2596 Ha Area) which is about 10.94% rise in growth rate, also It reveals that the mangrove and the tidal system in the creeks remained undisturbed over this period. Hence, there is an overall growth of mangroves in creeks in and around APSEZ, Mundra is 502 Ha between 2011 and 2019. Analysis of data between categories indicated that there was an increase in dense mangroves along with the



S. No.	Identified environmental and social impacts for the fully developed scenario (year 2030)	Type of Impact & Magnitud e1	Environment management plans adopted or being adopted by APSEZ as per permits, clearances, applicable regulations and guidelines etc.	Additional Risk Mitigation Measures/ESMP	Responsible agency	Timeframe for implementation	Comp	liance	
			across the coast of Gujarat state in consultation with various organizations				of ma As a mang follow	ngroves in a progre part of GCZMA rove conservation a ving activities.	recommendations and NCSCM action plan, APSEZ has undertaken
			The Adani Foundation introduced 'Mangrove Nursery Development and Plantation' scheme in the area as an alternative income generating activity for the people of the region.				Sr. No.	Recommendations Mangrove mapping and monitoring in and around APSEZ	 Compliance APSEZ entrusted NCSCM, Chennai to carry out Monitoring of mangrove distribution in creeks in and around APSEZ and shoreline changes in Bocha island. As a part of this study, overall growth of mangroves in the creeks in and around APSEZ was assessed comparing Google earth images of 2017 & 2019 and it is observed that there was increase in mangrove cover between March 2017 and September 2019 to the extent of 256 Ha, which is about 10.7% This suggests that the mangroves and the tidal system in the creeks remain undisturbed over this period. Analysis of data between categories indicated that there was an increase in dense mangroves and also conversion



S. No.	Identified environmental and social impacts for the fully developed	Type of Impact & Magnitud e1	Environment management plans adopted or being adopted by APSEZ as per	Additional Risk Mitigation Measures/ESMP	Responsible agency	Timeframe for implementation	Comp	liance		
	scenario (year 2030)		permits, clearances, applicable regulations and guidelines etc.							
							2.	Tidal observation in creeks in and around APSEZ	•	of scattered to sparse which also shows that the growth of mangroves in a progressive direction. Hence, there is an overall growth of mangroves in creeks in and around APSEZ, Mundra is 502 Ha between 2011 and 2019. The cost of the said study was INR 23.56 Lacs incurred by APSEZ. APSEZ carried out the tidal observations at locations similar to 2017 in Kotdi, Baradimata, Navinal, Bocha and Khari creeks under the guidance of NCSCM. The observed tidal ranges indicate that the creeks experience normal tidal ranges, adequate for the growth of mangroves. The cost of the said activity was INR 1.0 Lacs.
							3.	Removal of Algal and Prosopis growth from mangrove areas	•	Algal and Prosopis growth monitoring was done in and around mangrove area and algal encrustation was found in some of the mangrove areas, which has been removed manually. The cost of the said activity was INR 1.2 Lacs.



S. No.	Identified environmental and social impacts for the fully developed scenario (year 2030)	Type of Impact & Magnitud e1	Environment management plans adopted or being adopted by APSEZ as per permits, clearances, applicable regulations and guidelines etc.	Additional Risk Mitigation Measures/ESMP	Responsible agency	Timeframe for implementation	Com	oliance			
							4.	Awareness mangroves importance surrounding communities	of	•	Adani Foundation – CSR Arm of Adani group has done awareness camps/activities created in the community regarding importance of mangroves. Adani Foundation has also provided 8.95 lacs kg Dry Fodder and 24.25 lacs kg Green fodder in 21 villages of Mundra and Anjar Block to support the resource dependent villagers, to avoid their dependency on mangroves. The expenditure for fodder supporting activities was approx. 122.7 Lacs during FY 20 21-22 (Till Sep'21). Village Gauchar land development for the fodder cultivation to made fodder sustain village & Avail green fodder in scarcity phase. With the support of Gauchar Seva Samiti Grassland development in Siracha – 85 Acre & Zarpara – 25 Acre done which resulted in total production of 82 ton. Other than this dedicated security guard with gate system deployed by APSEZ across the coastal area and no any unauthorized persons allowed within coastal as well as mangrove areas. Refer CSR report attached as Annexure – 1 .



S. No.	Identified environmental and social impacts for the fully developed scenario (year 2030)	Type of Impact & Magnitud e1	Environment management plans adopted or being adopted by APSEZ as per permits, clearances, applicable regulations and guidelines etc.	Additional Risk Mitigation Measures/ESMP	Responsible agency	Timeframe for implementation	Compliance
							Other than this Adani Foundation – CSR Arm of Adani Group at Mundra-Kutch has initiated multi-species plantation of mangroves in Luni village in association with GUIDE, Gujarat. During 2018-2019 (Phase-I) multi-species mangrove plantation was carried out in 10 ha, during Phase-II (2019- 2020) it was 02 ha and during Phase III (2020-2021) it is 01 ha. Current year 3 ha development is planned to extend multi-species mangrove plnattion. Mangrove plantation done at Luni sea coast with fisher folk community during World Environment Day Celebration. Web talk show was organized on the occasion of "World Mangrove days On Multi species Mangrove bio diversity with Joint effort of GUIDE and Adani Foundation, Mundra. 8th June is celebrated as world ocean day. Adani foundation had celebrated the world ocean day by coastal cleaning activity at Juna Bandar, Luni Bandar and Bavadi Bandar. Mangroves nursery is developed in a Khari creek behind IOCL & 50,000 Nos. of new saplings were planted in creek area by APSEZ.
9.3	Outfall from the thermal power plants desalination and CETP would pose	Level-1	A detailed marine hydro- dynamic and dispersion modelling of the study area indicates that the	All approved marine outfalls shall be monitored for salinity, temperature and other designated	APSEZ and Concern ed Industry	Continual Process	Presently marine monitoring is being carried out by the Adani power plant at the marine outfall locations and reports are being submitted to the concerned authorities on regular basis. APSEZ is carrying out Marine monitoring once in a month at 9 locations in deep sea by NABL and MoEF&CC accredited agency namely M/s. Pollucon Laboratory Pvt. Ltd. The analysis reports of the same are being submitted to the



S. No.	Identified environmental and social impacts for the fully developed scenario (year 2030)	Type of Impact & Magnitud e1	Environment management plans adopted or being adopted by APSEZ as per permits, clearances, applicable regulations and guidelines etc.	Additional Risk Mitigation Measures/ESMP	Responsible agency	Timeframe for implementation	Compliance					
	certain level of impact on the marine environment		background temperature and salinity at mangrove conservation area will not increase from the prevailing background levels as the outfalls are located far	parameters as per consent to establish issued by GPCB. Existing mari ne envi ronmental monitoring prog ram			concerned au Adani power locations (2 NABL and Mo Environment of the sam authorities o quality is sho The comparis current moni	plant is location EF&CC & Resea e are l n regula wn abov son of n	also do s at ou accredit arch Lab being s r basis. re. narine w	ting marine tfall location ed agency is s Pvt. Ltd. T ubmitted The summa rater result	on) in d namely M The anal to the ary of m	eep sea by M/s. Unistar ysis reports concerned arine water
			away. APSEZ and respective power plants in the study area have been monitoring the marine water quality status on monthly basis for the stipulated environment al and ecological parameters.	shall be continued.			Parameter Temp. Salinity As per above deviation in indicates tha	the co	CIA 30.2 41.8 it can k ncentrat	ion of pa	CIA 28 34.9 at there	



S. No.	Identified environmental and social impacts for the fully developed scenario (year 2030)	Type of Impact & Magnitud e1	Environment management plans adopted or being adopted by APSEZ as per permits, clearances, applicable regulations and guidelines etc.	Additional Risk Mitigation Measures/ESMP	Responsible agency	Timeframe for implementation	Compliance
9.4	Terrestrial Ecology: Study area doesn't have any notified national parks or ecological sanctuaries. Since the area falls under dry deciduous shrubs. Due to scanty rains in the area, the overall natural green- cover/vegetati on in the area is very small.	Level-1	APSEZ has developed greenbelt in an area of 550 ha as against the committed area of 430 ha. A dedicatenurs ery is set up to promote plantation. APSEZ have undertaken a plantation with about 9.6 Lakh fully grown trees.	The compensatory afforestation area to be monitored annually to check the survival rate of the plantation.	APSEZ	Continual Process	APSEZ has developed its own "Dept. of Horticulture" which is taking measures/ steps for terrestrial plantation/greenbelt development. APSEZ, Individual SEZ Industries and Adani Power Plant has developed more than 700 Ha. area as greenbelt with plantation more than 10 Lacs saplings within the APSEZ area including SEZ industries & Adani Power Plant. Dedicated horticulture department is maintaining and monitoring the terrestrial green belt development on regular basis to check the survival rate of plantation. Total expenditures of the horticulture dept. of APSEZ during the FY 2021-22 (Till Sep'21) within APSEZ is INR 605 lakhs.
10	Socio- economic aspects						
10.1	Population growth in the Mundra region was reported to be in the order of	Level-1	Dedicated townships are developed within APSEZ area with necessary	The existing townships will be expanded to accommodate about 4lakh people when the	APSEZ	As and When Required	APSEZ has developed two townships (Shantivan and Samudra) accommodating 2180 households and associated infrastructure facilities. Accommodation is made available for all interested employees working within Adani group & SEZ industries. Out of which 88% Occupancies are



S. No.	Identified environmental and social impacts for the fully developed scenario (year 2030)	Type of Impact & Magnitud e1	Environment management plans adopted or being adopted by APSEZ as per permits, clearances, applicable regulations and guidelines etc.	Additional Risk Mitigation Measures/ESMP	Responsible agency	Timeframe for implementation	Compliance
	85%during the past decade (2001- 2011). Further expansion of the urban area could be possible due to induced economic growth in the region. Increase in population will have a additional need for public infrastructure in the region.		community infrastructures such as hospital, school, recreational facilities, sewage treatment and waste collection facilities. Adani Foundation has been undertaking various CSR programs under the principal themes such as education, community health, sust ainable livelihood and rural infrastructure. About Rs. 97 Cr has been spent on various CSR	project activity is fully developed.			 accommodated within the townships and rest are available for employees working within APSEZ. At present 45 nos. of industries (processing & non-processing) are operating within the SEZ. Township facilities are also made by SEZ industries within Mundra town for their employees having basic infrastructure facilities and requirements. Most of the employees working in SEZ industries are residing in Mundra township having all basic requirements and associated facilities. The existing social infrastructure facilities are adequate to accommodate the people considering present APSEZ development. The existing townships with associated facilities will be expanded as per requirement. Other infrastructure facilities have been developed for people are as follows. Multi-Specialty Hospital School Commercial complex Religious place APSEZ is actively working with local community (including fishermen community) around the project area and provides required support for their livelihood and other concerns through the CSR arm – Adani Foundation in the main five persuasions is mentioned below. Community Health Sustainability Livelihood – Fisher Folk Education Rural Infrastructures



S. No.	Identified environmental and social impacts for the fully developed scenario (year 2030)	Type of Impact & Magnitud e1	Environment management plans adopted or being adopted by APSEZ as per permits, clearances, applicable regulations and guidelines etc.	Additional Risk Mitigation Measures/ESMP	Responsible agency	Timeframe for implementation	Compliance
			activities in the Mundra region since 20 10. Similar community development programs (based on need based assessment) will be continued in future as well with allocation of appropriate budget.				 Adani foundation has spent approx. INR 4977.63 lakhs from April – 2018 to Sep – 2021 for CSR activities which also includes cost of rural infrastructure projects. Major works carried out since April 2018 as a part of CSR activities are as below. Pond Deepening work at Vadala & Mota Bhadiya Artificial recharge borewell in Borana, Mangara & Dhrub village. Under Dignity of Drivers Project, Adani Foundation has constructed Resting Shed for Drivers entering in SEZ Premises. Total 50 beds are constructed, drinking water and sanitation plus recreational – TV Facilities. Construction of 45 Toilet block and proper bathing place for labours. RO Plant – Samaghogha, Siracha village & Vallabh Vidyalaya at Mundra Basic sanitation facility (18 Nos) at Balvadi, medical centre and retiring places at labour settlements Ground recharge activities (pond deepening work for more than 52 ponds) individually and 26 ponds under Sujlam Suflam Jal Abhiyan were built leading to a significant increase in water table and higher returns to the farmers. Roof Top Rain Water Harvesting 54 Nos. and Recharge Bore well 75 Nos. Drip Irrigation 980 Farmers benefitted in coordination with Gujrat Green Revolution Company Participatory Ground Water Management in ten villages with holistic approach for Kankavati Sandstone Aquifer Programme. Bund construction on way of Nagmati River could save more than 575 MCFT water quantity which recharged in ground due



S. No.	Identified environmental and social impacts for the fully developed scenario (year 2030)	Type of Impact & Magnitud e1	Environment management plans adopted or being adopted by APSEZ as per permits, clearances, applicable regulations and guidelines etc.	Additional Risk Mitigation Measures/ESMP	Responsible agency	Timeframe for implementation	Compliance
							 to which bore well depth decreased by 50-100 Ft in Zarpara, Bhujpur and Navinal Vadi Vistar. Development of Prisha Park at Mundra. Pond Bund strengthening at Zarpara Village Approach Road Restoration at all Fisher folk vasahat. Garden Development at Primary School Rampar village Shed Development at Shukhpurvah Mundra Under Gram Utthan Project, Adani Foundation is supporting home biogas to farmers to Uthhan Villages phase wise. Current year supported 117 home biogas in Dhrub, Zarpara and Navinal Villages. Adani Foundation at Mundra-Kachchh has initiated multi- species plantation of mangroves in Kachchh in association with GUIDE. During 2018-2019 (Phase-I) multi-species mangrove plantation was carried out in 10 ha, during Phase-II (2019-2020) it was 02 ha and during Phase III (2020-2021) it is 01 ha. Sea Weed Culture - A pilot cultivation facility (5 KL tanks in 6 nos) for the farming of different economically important seaweeds in the tanks on the onshore has been established and commenced the cultivation trials with red sea weeds Kappaphycus alvarezii, Gracilaria dura and green sea weed Ulva. The initial trials have given very promising results and harvested 6-7 times the seeded material in a 40-45 days cultivation period. 31 RRWHS structure have been completed 45 Bore-well recharging activity is completed. Development Approach road Prasala vadi vistar Gogan Pachim at Zarpara Earthen bund Repairing work at Pond, Luni.



S. No.	Identified environmental and social impacts for the fully developed scenario (year 2030)	Type of Impact & Magnitud e1	Environment management plans adopted or being adopted by APSEZ as per permits, clearances, applicable regulations and guidelines etc.	Additional Risk Mitigation Measures/ESMP	Responsible agency	Timeframe for implementation	Compliance
	The overall			Suitable	APSEZ,		 Pre-monsoon activity Approach repairing, Village Pond Lake strengthen, and river cleaning (babul cutting) work is ongoing in Various Villages Approach Road repairing at Various Fishermen Vasahat (ARC). Similar community development programs (based on need based assessment) will be continued in future as well with allocation of appropriate budget. Major works carried out since April 2018 as a part of CSR
10.2	sex ratio was found to reduce by 28% in the Mundra taluk (study area) during the period 2001- 2011. This could be attributed to increase in influx of working men in the region due to rapid economic development. Similar trend might continue in future due to induced	Level-2	Adani foundation is taking up several girl child education programs as part of CSR activities to create awareness about girl child protection.	regional level awareness programs on the girl child protection and encouragement programs in line with state and national policies shall be adopted under Corporate Social Responsibility programs in association with district authorities.	Other development projects and District Administratio n*	Long Term	 activities to create awareness about girl child protection are as below. The Adani Foundation provided scholarship support to motivation and encouragement of fishermen boys and girls for higher education under this program. APSEZ provide 100% fees support to girls as a scholarship. Uthhan Project promotes girl child education, Creating awareness through various Govt schemes i.e. Vahali Dikri Yojana, Sukanya Samriddhi Yojana etc. till date covered more than 1200 girl child to get benefit out of it. Separate sanitation facilities for girl child in schools. Suposhan Project focus on adolescent and Reproductive age women nutrition part. Till date covered more than 12500 women and 8700 adolescents under this Project and brought them to considerable status. Beti Vadhavo Programme was organized in 32 Villages in the presence of Village Sarpanch and other leaders in year 2017-18. We explained people about the various topics i.e. importance of girl child, Sex Ratio, Gender



S. No.	Identified environmental and social impacts for the fully developed scenario (year 2030)	Type of Impact & Magnitud e1	Environment management plans adopted or being adopted by APSEZ as per permits, clearances, applicable regulations and guidelines etc.	Additional Risk Mitigation Measures/ESMP	Responsible agency	Timeframe for implementation	Compliance
	economic growth in the region.						 Equality and laws regarding Child abortion. This initiative was well accepted by community and we have observed a visible change in their mindset. We have facilitated 560 daughters with Kit (Small Bed sheet, Mosquito net, Soap and Cream with nutritious food for mother) To create awareness about health, personal hygiene, child education and nutritional diet in fishermen community, various awareness programs have been organized. During the year various activity like, Covid-19 awareness in village & Slum Area, Menstrual Hygiene Day, Breastfeeding Week, National Deworming Day, National Nutrition Month had been celebrated. Project Suposhan is initiated with the Motive Curb malnutrition amongst Children, Adolescent girls and Women in our CSR villages. ✓ 100 beneficiaries covered in Menstrual Hygiene Day - with slogan called "RED-ACHHA HAI" ✓ 204 beneficiaries covered in National Deworming Day ✓ 20 villages covered in celebration of NATIONAL NUTRITION MONTH ✓ 42 FAMILY COUNSELLING To reduce malnutrition and anemia amongst Children 95 % & adolescent girls and pregnant & lactating women by 70 % in three years Reduction IMR and MMR Support Awareness & Cover 100 % Vaccination taken by Child & women.



S. No.	Identified environmental and social impacts for the fully developed scenario (year 2030)	Type of Impact & Magnitud e1	Environment management plans adopted or being adopted by APSEZ as per permits, clearances, applicable regulations and guidelines etc.	Additional Risk Mitigation Measures/ESMP	Responsible agency	Timeframe for implementation	Compliance
							 SuPoshan Thanksgiving program was organized. In this webinar DDO, CDPO Mundra and other dignitiaries remained present and appreciated the efforts to overcome malnourishment in Mundra and Bitta. The National girl child day was celebrated with ICDC Department with Vahli Dikri Yojna form filling, paediatric health camp and Baby health kit distribution at Mundra. Mrs. Ashaben-CDPO Mundra was remain present in this event. Total 61 forms has received approval letter from GOG and 15 forms filled upon the same day. Adani Foundation is working with 15 Self help group and supporting to develop entrepreneur skills to become self reliant, sourcing more than 350 women to absorb in various job –this will give them identity, confidence and right to speak in any decision for home, village and working area. About INR 4977.63 lakhs has been spent on various CSR activities in the Mundra region since April 2018 till Mar 2021 including cost of community health and education for woman and girl child.
10. 4	Due to economic growth leading to rapid urbanization, which prompts the	Level-2	Adani hospitals, Mundra is setup by Adani group near Samudra township with a goal to provide	APSEZ will explore other possibilities to augment the primary and secondary healthcare facilities in future	APSEZ	Long Term	Adani hospitals (Multi-specialty), Mundra is having 110 bed facility and same is setup by Adani group near Samudra township. Primary health center and community health center are in place within the Mundra taluka.



S. Identified environment and social impacts for the fully developed scenario (year 2030)	Type of al Impact & Magnitud e1	Environment management plans adopted or being adopted by APSEZ as per permits, clearances, applicable regulations and guidelines etc.	Additional Risk Mitigation Measures/ESMP	Responsible agency	Timeframe for implementation	Compliance
need for healthcare facilities in the region. For an influx of 6 lakh people from APSEZ operations and addition 3 Lakh from induced growth by th year by 2030 (fully developed scenario), total hospita facilities with about 540 beds would b required.	al e Is	primary and secondary health care services to Adani group employees and the local populace of Mundra. The existing 100 bed Adani hospital at Mundra has been catering the services ranging from wellness and preventative care.	depending on the growth scenario at APSEZ development.			 Other than this Adani foundation is doing various activities as part of community health. The details of last year are as below. Adani foundation has spent approx. INR 4977.63 lakhs from April – 2018 to Mar – 2021 for CSR activities cost including cost of community health. Mobile Heath Care Units and Rural Clinics 9 Rural Clinics 06 from Mundra, 02 from Anjar & 01 from Mandvi block treated; 3843 patients 31 villages covered, with 94 types of general and lifesaving medicines through Mobile healthcare unit 3364 patients benefited during six months 06 patients are provided Dialysis treatment at 133 times with nominal charges at Adani Hospital. 471–Economically Challenged patients have been supported for operation, OPD, IPD, Medicines and lab-test. For Preventive health care General and multispecialty camps Pediatric camp, General Health camps in 9 villages and Super specialist camp which benefitted more than 1100 patients of Mundra Taluka. 16 Senior Citizens have been linked with Government Niradhar pension scheme, 34 senior Citizens linked up with Ayushman Yojana and 67 Senior Citizens were referred to GKGH Bhuj for chronic illness. Other than this, Adani Foundation has also worked for fight against COVID – 19 pandemic situations for last two years. Present Hospital facilities are adequate to avail the medical treatment for Mundra region considering present development. Other Occupational Health centres, primary



S. No.	Identified environmental and social impacts for the fully developed scenario (year 2030)	Type of Impact & Magnitud e1	Environment management plans adopted or being adopted by APSEZ as per permits, clearances, applicable regulations and guidelines etc.	Additional Risk Mitigation Measures/ESMP	Responsible agency	Timeframe for implementation	Compliance
10.5	Due to rapid economic development in the region, several employment opportunities can be generated to the local people. When the area is fully developed by the end of 2030, the working population of the Mundra taluk would increase from		APSEZ has been giving preferences to people from Gujarat for providing employment opportunities based on eligibility and skills. In Mundra, special programmes have been conducted by Adani Foundation to enhance the employability of youth from fisherfolk	APSEZ is committed to provide support for fishermen livelihood activities and has submitted a detailed 5 years plan to MoEF&CC with a total budget of Rs.13.5 Cr.	APSEZ	Short Term	 health centres and community health centres are also in place in Mundra to take care the people residing in Mundra. Adani group is also operating high quality health care services to the people of Kutch at G. K. General Hospital, Bhuj having 750 beds facilities on public private partnership (PPP) model, which is 60 km far from Mundra. APSEZ will explore other possibilities to augment the primary and secondary healthcare facilities in future depending on the future development at APSEZ. Following support provided during this compliance period as a fisherfolk livelihood. Average 75 KL of water was supplied to 676 households at 5 fisherman vasahat on a daily basis under Machhimar Shudhh Jal Yojana and other 4 fisherman vasahat has linkaged with Narmada water through GWIL and Mundra Gram Panachayat from which 355 households get benefited. 11 Fisher Youth were interviewed among that 5 have been selected. Our target is to support 60+ Fisherman in alternative livelihood till March 2022. Facilitation of Pagadiya Welfare scheme & boat license sanction letter to 06 Fishermen. Till date 59 Form has been submitted to fisheries department, Bhuj for pagadiya and boat License. During the Taukate cyclone fishermen family had been shifted to safe Places As well as support to disaster management team for advance preparation. To promote Natural farming Adani Foundation has originated cow-based farming initiative with



S. No.	Identified environmental and social impacts for the fully developed scenario (year 2030)	Type of Impact & Magnitud e1	Environment management plans adopted or being adopted by APSEZ as per permits, clearances, applicable regulations and guidelines etc.	Additional Risk Mitigation Measures/ESMP	Responsible agency	Timeframe for implementation	Compliance
	current level of 55,000 to as high as 4,00,000, which will be 45% of the total envisaged population in Mundra Taluk by the end of 2030.		communities. Based on the need assessment results, several livelihood options have been introduced by the Adani Skill Development Centre, Mundra. In these centres, youth can join and get vocational training for a number of technical and non-technical skills. An industrial Training Institute is set up at APSEZ, Mundra, to enhance the skill levels of the local youth to maximum				 interconnected techniques which can increase farmer yield. 23 wormicompost unit have been set-up. Which is facilitated through Government with farmer Contribution. 50 Farmers have started to preparing Jiva Mrut & Gaukrupa Amrutam Bio-fertilizer and using in agricrop. Series of Training is arranged by ATMA and Adani Foundation. Two Farmers Groups is registered with ATMA-Agricultural technology management Agency-it will leverage Government schemes. Adani Foundation provides Good Quality dry and green fodder to 24 Villages. Project is covering total 14116 Cattels / 3008 farmers and hence enhancing cattle productivity. Dry Fodder 895398 Kg Green –2425230 Kg. Fodder Cultivation-To made fodder sustain villages -25 Acre Gauchar land of Siracha village is being cultivated for the same. Current year for the dates Packaging and Marketing, KKPC Started to sell 10 Kg capacity packaging Box at Minimum Profit Margin At Rs.29/Boxes which resulted in turn over of Rs. 24 Lacs with Profit of 1 Lac. This initiative has supported more than 1800 farmers indirectly. Dragon fruit farming is on going by Five farmers each farmer is doing in 2 Acre farm –Total 11000 plants. Skill Development and Income Generation –Adani Foundation is working with 15 Self help group and supporting to develop entrepreneur skills to become self reliant, sourcing more than 350 women to absorb in various job.



S. No.	Identified environmental and social impacts for the fully developed scenario (year 2030)	Type of Impact & Magnitud e1	Environment management plans adopted or being adopted by APSEZ as per permits, clearances, applicable regulations and guidelines etc.	Additional Risk Mitigation Measures/ESMP	Responsible agency	Timeframe for implementation	Compliance
			possible extent.				 APSEZ is carrying out various initiatives specific to the Fisherfolk community which includes: Vidya Deep Yojana Vidya Sahay Yojana – Scholarship Support Adani Vidya Mandir Fisherman Approach in SEZ Machhimar Arogya Yojana Machhimar Kaushalya Vardhan Yojana Machhimar Sadhan Sahay Yojana Machhimar Shudhh Jal Yojana Sughad Yojana Machhimar Akshay kiran Yojana Machhimar Ayivika Uparjan Yojana Bandar Svachhata Yojana These initiatives are planned for the period 20 16 – 2021 with a committed expense of INR 13.5 Cr as submitted earlier in detail in the report namely "Silent Transformation of Fisher folk at Mundra", . Till, Sep'21 approx. 9.78 Cr. INR, has already been spent in support for fishermen livelihood activities.



OF /7 8 /10_\//T

TEST REPORT FOR WATER SAMPLE

M/s. ADANI PORT AND C/O. ENVIRONMENT C ADANI HOUSE NA TALUKA-MUNDR/	NDRA, Issue I	Test Report No.:PL/AM 073Issue Date:31/08/202Customer's Ref.:As Per W.C			
Description of Sample	:	Nr. ATT -2A			
Sampling Date	÷	24/08/2021	Quantity/No. of Samples	5 :	05 Lit/One
Sampling By	:	Pollucon Laboratories Pvt. Ltd.	Sampling Procedure	:	Grab
Sample Receipt Date	1	25/08/2021	Lab ID	:	AM/2108/68
	1	Sealed	Test Parameters	:	As per table
Packing/ Seal					

SR			RESULT	Provide the second s
NO	TEST PARAMETERS	UNIT	Nr. ATT -2A	TEST METHOD
1	Colour	Co-pt	10	IS 3025 (Part – 4) 2017
2	Odour	- new ork	Agreeable	IS 3025 (Part – 5) 2019
3	Total Suspended Solids	mg/L	21	IS 3025 (Part – 17) 2017
4	рН		7.43	IS 3025 (Part – 11) 2017 Electrometric Method
5	Temperature	°C	29.8	IS 3025 (Part-9) 2017
6	Oil & Grease	mg/L	Not Detected	APHA(23rd Edition) 5520 B 2017
7	Total Residual Chlorine	mg/L	Not Detected	APHA(23 rd Edition 2017) 4500 Cl G- DPD colorimetric method
8	Ammonical Nitrogen	mg/L	1.85	IS 3025 (Part-34) 2019 Nesslerization Method
9	BOD	mg/L	6.0	IS 3025 (Part-44) 2019
10	COD	mg/L	48	APHA (23rd Edition 2017) 5220 B Open Reflux Method
11	Arsenic as As	mg/L	Not Detected	APHA (23rd Edition 2017) 3114 B
11	Mercury as Hg	mg/L	Not Detected	APHA (23 rd Edition 2017)3112 B
12	Lead as Pb	mg/L	Not Detected	APHA (23 rd Edition 2017) 3111 B
13	Cadmium as Cd	mg/L	Not Detected	APHA (23 rd Edition 2017) 3111 B
			Contraction Production (Produc-	Continue.

0-0-H. T. Shah Lab. Manager

Dr. Arun Bajpai Lab Manager (Q)

form

Note: This report is subject to terms & conditions mentioned overleaf.

 FSSAI Approved Lab
 Recognised by MoEF, New Delhi Under Sec. 12 of Environmental (Protection) Act-1986

GPCB apprved • ISO 14801:2004 • OHSAS 18001:2007 • ISO 9001:2001
 schedule II auditor

"Pollucon House", Plot No.5/6, Opp.Balaji Industrial Society, Old Shantinath Silk Mill Lane, Near Gaytri Farsan Mart, Navjivan Circle,Udhana Magdalla Road, Surat-395007, Gujarat, India.

Phone : 0261-2635750, 0261-2635751, 0261-2635775, 070166051PageE342+Qfo845ntab.com, E. mail: pollucon@gmail.com, info@pollucontab.com

TEST REPORT FOR WATER SAMPLE

DECLUTTADIE

Customer's Name and Address :

M/s. ADANI PORT AND SPECIAL ECONOMIC ZONE LIMITED C/O. ENVIRONMENT CELL, 3rd FLOOR, ADANI HOUSE NAVINAL ISLAND, VILLAGE-MUNDRA, TALUKA-MUNDRA, DIST-KUTCH-370421

Test Report No.:PL/AM 0735Issue Date:31/08/2021Customer's Ref.:As Per W.O.

QF/7.8/19-WT

Page: 2 of 2

SR	CONTRACTOR AND ADDRESS POLICIES		RESULT	NOLIDON HALDON HALDON MALDON MALDON	
NO	TEST PARAMETERS	UNIT	Nr. ATT -2A	TEST METHOD	
14	Hexavalent Chromium as Cr ⁺⁶	mg/L	Not Detected	APHA (23 rd Edition 2017) 3500 Cr B Colorimetric method	
15	Total Chromium	mg/L	Not Detected	APHA (23rd Edition 2017) 3111 B	
16	Copper as Cu	mg/L	Not Detected	APHA (23 rd Edition 2017) 3111 B	
17	Zinc as Zn	mg/L	Not Detected	APHA (23 rd Edition 2017) 3111 B	
18	Selenium as Se	mg/L	Not Detected	APHA (23 rd Edition2017) 3114 B	
19	Nickel as Ni	mg/L	Not Detected	APHA (23rd Edition 2017) 3111 B	
20	Cyanide as CN	mg/L	Not Detected	APHA (23 rd Edition 2017) 4500 CN E Colorimetric Method	
21	Fluorides as F	mg/L	0.60	APHA (23rd Edition 2017) 4500 F D SPANDS Method	
22	Dissolved Phosphate as P	mg/L	0.027	IS 3025 (Part-16) 2017	
23	Sulphides as S	mg/L	Not Detected	APHA (23rd Edition 2017) 4500 S2 F Iodometric method	
24	Phenolic Compound as C_6H_5OH	mg/L	Not Detected	IS 3025 (Part – 43) 2019 Aminoantipyrine Method	
25	Bio-assay Test	%	90% survival offish after 96hours in 100%sample	OECD 203 B/IS: 6582-2001	
26	Manganese as Mn	mg/L	Not Detected	APHA (23rd Edition 2017) 3111 B	
27	Iron as Fe	mg/L	0.10	APHA (23rd Edition 2017) 3500 Fe E	
28	Vanadium as V	mg/L	Not Detected	APHA (23rd Edition 2017) 3111 B	
29	Nitrate Nitrogen as N	mg/L	0.11	IS 3025 (Part-34) 2019 Spectrophotometry	

Not Detection Limit: Oil & Grease :2.0 mg/L, Total Residual Chlorine:0.2 mg/L Arsenic as As : 0.001 mg/L, Mercury as Hg:0.0006 mg/L, Lead as Pb : 0.02 mg/L, , Cadmium as Cd : 0.004 mg/L, Total Chromium : 0.05 mg/L, Copper as Cu : 0.02 mg/L, Zinc : 0.05 mg/L, Selenium as Se:0.008 mg/L, Hexavalent Chromium as Cr+6:0.05 mg/L, Nickel as Ni:0.02 mg/L, Cyanides as CN: 0.01 mg/L, Sulphides as S:0.1 mg/L, Phenolic Compound as C6H5OH: 0.01mg/L, Vanadium as V:0.25 mg/L,Manganese as Mn: 0.03.

0-0-H. T. Shah Lab. Manager

Dr. Arun Bajpai Lab Manager (Q)

Iman

ISO 14001 : 2004 OHSAS 18001 : 2007 ISO 9001 : 2008

Note: This report is subject to terms & conditions mentioned overleaf.

 FSSAI Approved Lab
 Recognised by MoEF, New Delhi Under Sec. 12 of Environmental (Protection) Act-1986

GPCB apprved schedule II auditor

"Pollucon House", Plot No.5/6, Opp.Balaji Industrial Society, Old Shantinath Silk Mill Lane, Near Gaytri Farsan Mart, Navjivan Circle,Udhana Magdalla Road, Surat-395007, Gujarat, India.

Phone : 0261-2635750, 0261-2635751, 0261-2635775, 070166051PageE343aQfo845ntab.com, E. mail: pollucon@gmail.com, info@pollucontab.com

TEST REPORT FOR WATER SAMPLE

Customer's Name and Address :

M/s. ADANI PORT AND SPECIAL ECONOMIC ZONE LIMITED C/O. ENVIRONMENT CELL, 3rd FLOOR, ADANI HOUSE NAVINAL ISLAND, VILLAGE-MUNDRA, TALUKA-MUNDRA, DIST-KUTCH-370421

Test Report No.	:	PL/AM 0736
Issue Date	:	31/08/2021
Customer's Ref.	:	As Per W.O.

QF/7.8/19-WT

Page: 1 of 2

Description of Sample	:	Nr. ATT -4	Contract Contractor In		De la labor porto de la
Sampling Date	1	24/08/2021	Quantity/No. of Samples	:	05 Lit/One
Sampling By	:	Pollucon Laboratories Pvt. Ltd.	Sampling Procedure	:	Grab
Sample Receipt Date	1	25/08/2021	Lab ID	:	AM/2108/69
Packing/ Seal	+	Sealed	Test Parameters	:	As per table
Date of Starting of Test		25/08/2021	Date of Completion	:	31/08/2021

RESULT TABLE

SR	CON MY MICH MY MICH MY LIE		RESULT	Provide the second	
NO	TEST PARAMETERS	UNIT	Nr. ATT -4	TEST METHOD	
1	Colour	Hazen	5.0	IS 3025 (Part – 4) 2017	
2	Odour		Agreeable	IS 3025 (Part – 5) 2019	
3	Total Suspended Solids	mg/L	26	IS 3025 (Part – 17) 2017	
4	рН	7.:		IS 3025 (Part – 11) 2017 Electrometric Method	
5	Temperature	°C	30.0	IS 3025 (Part-9) 2017	
6	Oil & Grease	mg/L	Not Detected	APHA(23rd Edition) 5520 B 2017	
7	Total Residual Chlorine	mg/L	Not Detected	APHA(23 rd Edition 2017) 4500 Cl G- DPD colorimetric method	
8	Ammonical Nitrogen	mg/L	1.96	IS 3025 (Part-34) 2019 Nesslerization Method	
9	BOD	mg/L	5.0	IS 3025 (Part-44) 2019	
10	COD	mg/L	39	APHA (23rd Edition 2017) 5220 B Open Reflux Method	
11	Arsenic as As	mg/L	Not Detected	APHA (23rd Edition 2017) 3114 B	
11	Mercury as Hg	mg/L	Not Detected	APHA (23 rd Edition 2017)3112 B	
12	Lead as Pb	mg/L	Not Detected	APHA (23 rd Edition 2017) 3111 B	
13	Cadmium as Cd	mg/L	Not Detected	APHA (23 rd Edition 2017) 3111 B	
		A REAL PROPERTY AND	Constraint Library Library	Continue	

0-0-H. T. Shah Lab. Manager

Dr. Arun Bajpai Lab Manager (Q)

frein

Note: This report is subject to terms & conditions mentioned overleaf.

 FSSAI Approved Lab
 Recognised by MoEP, New Delhi Under Soc. 12 of Environmental (Protection) Act-1986

 GPCB apprved ISO 14001:2004 OHSAS 18001:2007 ISO 9001:2008 schedule II auditor

"Pollucon House", Plot No.5/6, Opp.Balaji Industrial Society, Old Shantinath Silk Mill Lane, Near Gaytri Farsan Mart, Navjivan Circle,Udhana Magdalla Road, Surat-395007, Gujarat, India.

Phone : 0261-2635750, 0261-2635751, 0261-2635775, 070166051PageE344aQfo845atab.com, E. mail: pollucon@gmail.com, info@pollucontab.com

TEST REPORT FOR WATER SAMPLE

DECLUTTANT

Customer's Name and Address :

M/s. ADANI PORT AND SPECIAL ECONOMIC ZONE LIMITED C/O. ENVIRONMENT CELL, 3rd FLOOR, ADANI HOUSE NAVINAL ISLAND, VILLAGE-MUNDRA, TALUKA-MUNDRA, DIST-KUTCH-370421

Test Report No.:PL/AM 0736Issue Date:31/08/2021Customer's Ref.:As Per W.O.

QF/7.8/19-WT

Page: 2 of 2

			RESULT TABLE		
SR			RESULT	TEST METHOD	
NO	TEST PARAMETERS	UNIT	Nr. ATT -4		
14	Hexavalent Chromium as Cr ⁺⁶	mg/L	Not Detected	APHA (23 rd Edition 2017) 3500 Cr B Colorimetric method	
15	Total Chromium	mg/L	Not Detected	APHA (23rd Edition 2017) 3111 B	
16	Copper as Cu	mg/L	Not Detected	APHA (23 rd Edition 2017) 3111 B	
17	Zinc as Zn	mg/L	Not Detected	APHA (23 rd Edition 2017) 3111 B	
18	Selenium as Se	mg/L	Not Detected	APHA (23 rd Edition2017) 3114 B	
19	Nickel as Ni	mg/L	Not Detected	APHA (23rd Edition 2017) 3111 B	
20	Cyanide as CN	mg/L	Not Detected	APHA (23 rd Edition 2017) 4500 CN E Colorimetric Method	
21	Fluorides as F	mg/L	0.54	APHA (23rd Edition 2017) 4500 F D SPANDS Method	
22	Dissolved Phosphate as P	mg/L	0.021	IS 3025 (Part-16) 2017	
23	Sulphides as S	mg/L	Not Detected	APHA (23rd Edition 2017) 4500 S2 F Iodometric method	
24	Phenolic Compound as C_6H_5OH	mg/L	Not Detected	IS 3025 (Part – 43) 2019 Aminoantipyrine Method	
25	Bio-assay Test	%	90% survival offish after 96hours in 100%sample	OECD 203 B/IS: 6582-2001	
26	Manganese as Mn	mg/L	Not Detected	APHA (23rd Edition 2017) 3111 B	
27	Iron as Fe	mg/L	0.13	APHA (23rd Edition 2017) 3500 Fe B	
28	Vanadium as V	mg/L	Not Detected	APHA (23rd Edition 2017) 3111 B	
29	Nitrate Nitrogen as N	mg/L	0.08	IS 3025 (Part-34) 2019 Spectrophotometry	

Not Detection Limit: Oil & Grease :2.0 mg/L, Total Residual Chlorine:0.2 mg/L Arsenic as As : 0.001 mg/L, Mercury as Hg:0.0006 mg/L, Lead as Pb : 0.02 mg/L, , Cadmium as Cd : 0.004 mg/L, Total Chromium : 0.05 mg/L, Copper as Cu : 0.02 mg/L, Zinc : 0.05 mg/L, Selenium as Se:0.008 mg/L, Hexavalent Chromium as Cr+6:0.05 mg/L, Nickel as Ni:0.02 mg/L, Cyanides as CN: 0.01 mg/L, Sulphides as S:0.1 mg/L, Phenolic Compound as C6H5OH: 0.01mg/L, Vanadium as V:0.25 mg/L, Manganese as Mn: 0.03

0-0-H. T. Shah Lab. Manager

Dr. Arun Bajpai Lab Manager (Q)

frein

ISO 14001 : 2004 OHSAS 18001 : 2007 ISO 9001 : 2008

Note: This report is subject to terms & conditions mentioned overleaf.

 FSSAI Approved Lab
 Recognised by MoEF, New Delhi Under Sec. 12 of Environmental (Protection) Act-1986

GPCB apprved schedule II auditor

"Pollucon House", Plot No.5/6, Opp.Balaji Industrial Society, Old Shantinath Silk Mill Lane, Near Gaytri Farsan Mart, Navjivan Circle,Udhana Magdalia Road, Surat-395007, Gujarat, India.

Phone : 0261-2635750, 0261-2635751, 0261-2635775, 070166051PageE345xQfo845ntab.com, E. mail: pollucon@gmail.com, info@pollucontab.com