adani

APSEZL/EnvCell/2017-18/005

Date: 23.05.2017

To,

Additional Principal Chief Conservator of Forests (C),

Ministry of Environment, Forest and Climate Change,

Regional Office (WZ),

E-5, Kendriya Paryavaran Bhawan, Arera Colony,

Link Road No. - 3, Bhopal - 462 016.

E-mail: rowz.bpl-mef@nic.in

Sub : Half yearly Compliance report of Environment Clearance for the project namely

"Development of Multipurpose berth (Terminal- 2) at Mundra Port, Dist. Kutch"

Ref : Environment clearance under CRZ notification granted to M/s Adami Ports & SEZ Limited vide letter dated 5th February, 2007 bearing no. 11-84/2006- IA.III

Dear Sir,

Please refer to the above cited reference for the said subject matter. In connection to the same, it is to state that copy of the compliance report for the Environmental / CRZ Clearance for the period of October – 2016 to March – 2017 is enclosed here for your records. The stated information is also provided in form of a CD (soft copy).

Thank you,

Yours Faithfully,

For, M/s Adani Ports and Special Economic Zone Limited

Ennarasu Karunesan Chief Executive Officer Mundra & Tuna Port

Enclosure: As above

Copy to:

1) The Director (IA Division), Ministry of Environment, Forests & Climate Change, Milita Paryana and Briawan, Jo Bagh Road, New Delhi-110003

2) Zonal Officer, Regional Office, CPCB – Western Region, Parivesh Bhawan, Opp MC Ward Office No. 10 Subhanpura, Vadodara – 390 023

3) Member Secretary, GPCB - Head Office, Paryavaran Bhavan, Sector 10 A, Gandhi Nagar -- 382 010

4) Deputy Secretary, Forests & Environment Department, Block – 14, 8th floor, Sachivalaya, Gandhi Nagar – 382 010

5) Regional Officer, Regional Office GPCB (Kutch-East), Gandhidham, 370201

Adani Ports and Special Economic Zone Ltd Adani House PO Box No 1 Mundra, Kutch 370 421 Guiarat, India Tel +91 2838 25 5000 Fax +91 2838 25 5110 Info@adani.com www.adani.com



Environmental Clearance Compliance Report

of



Multipurpose Berth (Terminal -2) at Mundra Port, Dist. Kutch, Gujarat

of Adani Ports and SEZ Limited

Period: OCtober-2016 to March-2017



<u>Index</u>

Sr. No.	Particulars				
140.			Nos.		
1	Compliance Re	port	1		
2	Annexures				
	Annexure – A Compliance Report of CRZ Recommendation				
	Annexure – 1 Copy of renewed CC&A order		30		
	Annexure - 2 Details of Greenbelt development and Mangrove		37		
	plantation				
	Annexure – 3 CSR Activity Report		46		
	Annexure – 4 Summary of Environment Monitoring Reports		63		
	Annexure - 5 Environment Protection Expenditure		116		
	Annexure – 6 Reply to the visit report of GPCB, RO				
	Annexure – 7 EMC Organogram				

Compliance Report



From : October'16 To : March'17

Status of the conditions stipulated in Environment Clearance

MoEF	MoEF letter no. 11-84/2006-IA.III dated 5 th February 2007				
Sr.	0 !!! !	Compliance Status as on			
No.	Conditions	31-03-2017			
A. Sp	ecific Condition				
(i)	All the conditions stipulated by Forests Environment Department, Government of Gujarat vide their letter no. ENV-10-2005-222-P dated 12/10/2006 should be strictly implemented.	Complied. Point wise compliance report of CRZ recommendations issued vide letter No. ENV-10-2005-222-P dated 12/10/2006 is enclosed as Annexure – A.			
(ii)	No Objection Certificate from Gujarat State Pollution Control Board should be obtained before initiating the project.	Complied. APSEZL had obtained No Objection Certificate vide GPCB letter No. GPCB/Unit-1/FT-139/11944 dated 27 th April 2005.			
		The project is in operation phase and have been granted Consent to Operate (CC&A) No. AWH-83561 valid till 20 th November, 2021 by GPCB. Copy of CTE was already submitted to MoEF&CC vide our previous submission dated 16.09.16. Copy of renewed CC&A is attached as Annexure – 1.			
(iii)	The proposed project should not handle any hazardous goods and cargo.	Complied. There is no handling of any type of hazardous cargo / goods on Multi-Purpose Berth (Terminal – T2).			
(iv)	Quarantine condition should be provided for keeping the hazardous containers if they are accidentally received.	Complied. There is no handling of any type of hazardous cargo / goods on Multi-Purpose Berth (Terminal – T2).			
(v)	Green belt area should be developed along the project and budget earmarked.	Complied. APSEZL has developed its own "Dept. of Horticulture" which is taking measures/ steps for terrestrial greening as well as mangrove plantation. So, far APSEZL have developed total 7.57 ha. area as greenbelt with plantation of 3264 tress within the APSEZ area. Please refer Annexure -2 for further details (along with			
		photographs). Total expenditures of the horticulture dept. for the period F.Y. 2016-17 are INR 555 lakh			



From : October'16 To : March'17

Status of the conditions stipulated in Environment Clearance

	letter no. 11-84/2006-IA.III dal	Led 5 February 2007
Sr.	Conditions	Compliance Status as on
No.	Condicions	31-03-2017
(vi)	A disaster management plan covering emergency evacuation mechanisms etc. to deal with natural disaster event should be prepared and furnished to the ministry.	Complied. Disaster Management plan is in place and implemented. Updated submitted to the MoEF & CC along with half yearly compliance report Apr – 2016 to Sep – 2016.
(vii)	The company must take up and earmark adequate funds for the socio-economic development and for welfare measures in the area including drinking water supply, vocational training, fishery related development programmes (like cold storages)	 Complied. Adani Skill development center, Mundra is providing skill development training to the locals for Soft Skill, Technical Training and for Carrier Guidance & knowledge based training. Total 941 students were trained as per above topics during FY 2016-17. Allocation of fund for education is availed by Adani Foundation. Total 105.43 Lacs were spent for community education & skill development during FY 2016-17.
		The CSR Activities are planned out at Mundra by Adani Foundation. 1 Community Health 2 Sustainable livelihood development -fisher folk 3 Education 4 Rural Infrastructure Development
		Drinking water is being regularly provided to fisher folk community as total of 93000 liters of water was supplied to 728 households from different settlements on a daily basis under Machhimar Shudhh Jal Yojana. Adani Foundation has installed RO Plant at Chhach Vistar at Zarpara. Also constructed under ground tank 1.0 lacs lit capacity at Rampar village of Anjar Taluka. Budget for CSR Activity for the FY 2016-17 is to the tune of INR 1535 lakh. Out of which, INR 1420 lakh are spent.
		Details of the CSR activity and expenditure for the period Oct-16 to March.'17 is enclosed as Annexure – 3



From : October'16 To : March'17

Status of the conditions stipulated in Environment Clearance

Sr.	letter no. 11-84/2006-IA.III dal	Compliance Status as on		
	Conditions	·		
No.		31-03-2017		
(viii)	The fishing activities by the fishermen living in the settlement along the creek should not be hindered and a mechanism may be evolved for the movement of fishing boats vis-a-vis shipping activities.	APSEZ proposed to provide four (4) dedicated accesses at Juna Bandar, Luni, Bavdi Bandar and Zarpara for the fishermen to approach the sea for fishing activity. However, during construction as well as operation, through fishermen consultative process, APSEZ has provided seven (7) access roads. Total length of all the approach roads is approx. 23 Kms and expenditure involved is Rs. 637 Lacs. There is no hindrance to the movement of fisherman boats Communication mechanisms have been developed for the smooth movement of fishing boats vis-à-vis shipping activities.		
(ix)	The relocation of the fishermen and local community if any, in the area should be done strictly in accordance with the norms prescribed by the State Government. The relocated communities should be provided with all facilities including health care, education, sanitation and livelihood.	Complied. The project was conceptualized in such a way that there are no fishermen settlements in the project proposal. APSEZ performs a large scale socio-economic upliftment program in consultation with FOKIA (Federation of Kutch Industries Association) chaired by District Collector quarterly. APSEZL have provided necessary facilities including health care, education, sanitation, livelihood, drinking water & other infrastructural support to fisher folk community in the region. Budget for CSR Activity for the FY 2016-17 is to the tune of INR 1535 lakh. Out of which, INR 1420 lakh are spent. Details of the CSR activity and expenditure from Oct'16 to March'17 is enclosed as Annexure - 3 .		



From : October'16 To : March'17

Status of the conditions stipulated in Environment Clearance

10.021	NOEF letter no. 11-84/2006-IA.III dated 5" February 2007					
Sr.	Conditions	Compliance Status as on				
No.	Condicions	31-03-2017				
(x)	The project proponent should not undertake any destruction of mangroves during construction and operation of the project.	Complied. Construction phase is already completed and there is no further change.				
		been identi conservation	fied as p . Same has CESS 2011 a	ootential been pre and satell	area f eserved a ite image	54 ha area has for mangrove and protected. e confirms the area.
(xi)	Sewage arising in the port area should be disposed off through septic tank – soak pit system or should be		reatment pl	ents and	treated s	eing treated in ewage is used
	treated along with the industrial effluent to conform to the standards stipulated by Gujarat	Location	Capacity		tity of ewater	Type of ETP / STP
		Liquid Terminal	265 KLD	150	KLD	Activated Sludge
	Pollution Control Board and should be utilized / recycled for gardening, plantation and irrigation.	out twice in agency nam	a month by ely M/s. P the same fo	NABL and ollucon l	d MoEF8 Laborato	s being carried CC accredited ries Pvt. Ltd. ct-16 to Mar-17
		Parameter	Unit	Max	Min	Perm. Limit ^{\$}
		Residual Chlorine	ppm	0.8	0.5	> 0.5
		рН		7.95	7.06	6.5 – 8.5
		TSS	mg/L	27.0	7.0	30
		BOD (3 Days (27 °C)	@ mg/L	17.0	BDL	20
		Please refer	27.95 Lakh	is spent	tailed an	PA granted by GPCB nalysis reports. environmental 17 periods.



From : October'16 To : March'17

Status of the conditions stipulated in Environment Clearance

WOFF	MoEF letter no. 11-84/2006-IA.III dated 5 th February 2007						
Sr.		Compliance Status as on					
No.	Conditions	•					
INO.		31-03-2017					
(xii)	Project proponent should prepare and regularly update the disaster management plan from time to time.	Complied. Disaster Management plan is in place and implemented. Updated submitted to the MoEF & CC along with half yearly compliance report Apr – 2016 to Sep – 2016 .					
(xiii)	There should be no	Complied.					
	withdrawal of ground water in CRZ area, for this project. The proponent should ensure that as a result of the proposed constructions,	There is no withdrawal this project. Entire wa Narmada water and des	ater requi	rement is s	ourced from		
	ingress of saline water into ground water does not take place. Piezometers should be installed for regular monitoring for this purpose	A detail report on the g possibility of rain wate with Half Yearly EC Cor – 2013.	r harvesti	ng was subi	mitted along		
	at appropriate locations on the project site.	However, piezometers ground water level an submitted along with Apr – 2013 to Sep – 2 ground water is being by NABL and MoEF&Co	d quality Half Yearl 2013. Thio carried ou	of water. I y EC Compl rd party and ut at every	Details were iance report alysis of the three month		
		Pollucon Laboratories F			•		
		duration from Oct-16 to	Mar-17 is	mentioned	below.		
		Parameter	Unit	Min.	Max.		
		рН	-	7.57	8.41		
		Salinity Oil & Grease	mg/L	2.98 BDL*	22.2 BDL*		
		Hydrocarbon	mg/L mg/L	BDL*	BDL*		
		Lead as Pb	mg/L	0.011	0.012		
		Arsenic as As	mg/L	BDL*	BDL*		
		Nickel as Ni	mg/L	BDL*	BDL*		
		Total Cromium as Cr	mg/L	0.017	0.022		
		Cadmium as Cd	mg/L	BDL*	BDL*		
		Mercury as Hg	mg/L	BDL*	BDL*		
		Zinc as Zn	mg/L	0.029	0.93		
		Copper as Cu	mg/L	BDL*	BDL*		
		Iron as Fe Insecticides/Pesticides	mg/L mg/L	0.041 BDL*	0.48 BDL*		
		*BDL = Below Detectable Limit	ilig/L	DDL	DDL		



From : October'16 To : March'17

Status of the conditions stipulated in Environment Clearance

WOFF	NoEF letter no. 11-84/2006-IA.III dated 5 th February 2007				
Sr.	Ocadibiosa	Compliance Status as on			
No.	Conditions	31-03-2017			
(xiv)	The project should not be commissioned till the requisite water supply and electricity to the project are provided by PWD/Electricity Department.	Complied. Construction activity is already completed. Necessary agreement for supply of Water & Electricity is done with MPSEZ Utilities Pvt. Ltd. Copies of agreements were already submitted to MoEF&CC vide our previous submission dated 16.09.16.			
(xv)	Specific arrangements for rainwater harvesting should be made in the project design and the rain water so harvested should be optimally utilized. Details in this regard should be furnished to this Ministry's Regional Office at Bhopal within 3 months.	Complied. Project is developed in reclaimed land, so rain water harvesting is not viable in the project area. Groundwater recharge cannot be done at the project site since the entire project is in the intertidal / sub tidal areas. Rain water within project area is managed through storm water drainage. However, APSEZL has carried out rainwater harvesting activities in the nearby villages for benefit of the locals as pond deepening activities carried out at Dhrub, Mota Bhadiya villages in FY 2016-17 by Adani foundation. Earthen bund construction was carried out across the			
		river at Baroi and Bhujpur village for the benefit of local farmers. A detail study report on the same was submitted to the Ministry of Environment, Forest & Climate Change along with Half Yearly EC Compliance report Apr – 2013 to Sep – 2013.			
(xvi)	The facilities to be constructed in the CRZ area as part of this project should be strictly in conformity with the provisions of the CRZ Notification, 1991 as amended subsequently.	Complied. Construction activities are completed in accordance with the prevailing laws.			
(xvii)	No product other than those permissible in the coastal Regulation Zone Notification, 1991 should be stored in the Coastal Regulation Zone area.	Complied. APSEZ store only those product / cargo within CRZ area, which are permissible as per Coastal Regulation Zone Notification, 1991.			
B. Ge	eneral Condition				



From : October'16 To : March'17

Status of the conditions stipulated in Environment Clearance

MoEF	letter no. 11-84/2006-IA.III da	ted 5'' February 2007
Sr.	Conditions	Compliance Status as on
No.	Conditions	31-03-2017
(i)	Construction of the proposed structures should be undertaken meticulously confirming to the existing Central / local rules and regulations including Coastal Regulation Zone Notification 1991 and its amendments. All the construction designs / drawings relating to the proposed construction activities must have approvals of the concerned State Government Department / Agencies.	Complied. Construction activities are completed in accordance with the prevailing laws.
(ii)	Adequate provisions for infrastructure facilities such as water supply, fuel, sanitation, etc. should be ensured for construction workers during the construction phase of the project so as to avoid felling of trees / mangroves and pollution of water and the surroundings.	Complied. Construction activity is completed and the project is in operation phase.



From : October'16 To : March'17

Status of the conditions stipulated in Environment Clearance

	letter no. 11-84/2006-IA.III dal	EO 2 FEDIDO	1 7 2007		
Sr.	Conditions	Compliance Status as on			
No.	Condicions	31-03-2017			
(iii)	The project authorities must make necessary arrangements for disposal of solid wastes and for the treatment of effluents by providing a proper waste water treatment plant	management The following practice (for	oted 5R c of differ g table su Oct'16	concept for environmentally sound rent types of solid & liquid waste. Immarizes the waste management to Mar'17) for different types of	
	outside the CRZ area. The quality of treated effluents, solid wastes and noise levels	Wastes at Mu	Quantity in MT	Disposal method	
	etc. must conform to the	Hazardous W			
	standards laid down by the	ETP Sludge	2.18	Landfilling at TSDF Site	
	competent authorities	Pig Waste	4.59	Co-processing at cement industries	
	including the Central / State Pollution Control Board and the Union Ministry of Environment and Forest under The Environment	Tank Bottom Sludge	42.90	Co-processing at cement industries	
		Oily Cotton waste	28.21	Co-processing at Cement Industries	
	Protection Act, 1986, whichever are more	Used / Spent Oil	86.40	Sell to registered recycler	
	stringent.	Discarded Containers	8.85	Sell to registered recycler	
		Municipal So			
		Dry Waste	62.77	After recovery sent for recycling	
		Wet Waste	25.78	Converted to Manure for Horticulture use	
		waste is in p is being manufacturing horticulture Dry Recyclal categories & E- Waste & recycler. Solid Hazard	lished systems, lace, by working; competeam for gole Waster finally be Used Batter dous Waster lack was sility i.e. (tem for segregation of dry & wet hich all wet waste (Organic waste) ed & utilized for compost ost is further used by in house green belt development. 2 - is being sorted out in various ing sent for recycling. 3 - is being sold to registered of the composition of the compositio	



From : October'16 To : March'17

Status of the conditions stipulated in Environment Clearance

	NoEF letter no. 11-84/2006-IA.III dated 5''' February 2007				
Sr.	Conditions	Compliance Status as on			
No.	Condicions	31-03-2017			
		Used/Waste Oil - It is being sold to authorized recycler/reprocesser. Downgrade Chemicals - It is being sold to authorized solvent recover. Slop Oil - Slop oil from vessels are received and water and oil particles from the same are separated in Oil Water Separator system. Separated oil from the same is being sold to authorized recycler /reprocessor.			
		<u>Liquid Effluent & Sewage</u> - It is being treated at ETP/STP plants out side the CRZ area, treated water from ETP/STP is being used for horticulture purposes. Please refer point no xi of the specific conditions above for further details.			
		All attributes of environment viz. air; water; soil and noise are being regularly analyzed by NABL and MoEF&CC accredited agency M/s Pollucon Laboratory Pvt. Ltd and the summery is attached as Annexure – 4.			
(i. A	The grand cate chard				
(iv)	The proponents should provide for a regular monitoring mechanism so as to ensure that the treated effluents conform to the prescribed standards. The records of analysis reports must be properly maintained and made available for inspection to the concerned state /central officials during their visits.				



From : October'16 To : March'17

Status of the conditions stipulated in Environment Clearance

MOEF	loEF letter no. 11-84/2006-IA.III dated 5''' February 2007					
Sr.	Conditions		•	ce Status	as on	
No.			31-	03-2017		
(v)	In order to carry out the environmental monitoring during the operational phase of the project, the project authorities should provide an environmental laboratory well equipped with standard	Complied. Ambient Air Qual a month) monit MoEF&CC accuratories Pv from Oct-16 to I	oring are redited a t. Ltd. Sur Mar-17 is n	being carr gency na nmary of t nentioned	ied out by mely M/s he same f	NABL and . Pollucon
	equipment and facilities and qualified manpower to carry	Parameter	Unit	Max	Min	Perm. Limit ^{\$}
	out the testing of various	PM ₁₀	µg/m³	97.29	44.47	100
	environmental parameters.	PM _{2.5}	µg/m³	56.64	18.72	60
		SO ₂	µg/m³	25.73	5.09	80
		NO ₂	µg/m³	43.31	14.23	80
		Noise	Unit	Avg. \	Value	Perm. Limit
		Day Time	dB(A)	65	5.7	75
		Night Time	dB(A)	_	5.4	70
		Please refer An Approx. INR 27 monitoring activ	'.95 Lakh	4 for deta	iled analy for all env	vironmental
(vi)	The sand dunes and mangroves, if any, on the site should not be disturbed in any way.	There are no sand dunes within the project site. Nearly conservation area of Mangroves is protected & i regular monitoring is being done through Gujard Institute of Desert Ecology (GUIDE).			cted & its	
(vii)	A copy of the clearance letter will be marked to the concerned Panchayat / local NGO, if any, from whom any suggestion / representation has been received while processing the proposal.	Complied.				



From : October'16 To : March'17

Status of the conditions stipulated in Environment Clearance

MOEF	MoEF letter no. 11-84/2006-IA.III dated 5 th February 2007				
Sr.	Conditions	Compliance Status as on			
No.	Concident	31-03-2017			
(viii)	The Gujarat Pollution Control Board should display a copy of the clearance letter at the Regional Office, District Industries center and Collector's Office / Tehsildar's Office for 30 days.	Not Applicable This condition does not belong to project proponent.			
(ix)	The funds earmarked for environment protection measures should be maintained in a separate account and there should be no diversion of these funds for any other purpose. A year wise expenditure on environmental safeguards should be reported to this Ministry's Regional Office at Bhopal and the State Pollution Control Board.	Complied. Separate budget for the Environment protection measures is earmarked every year. All environment and horticulture activities are considered at corporate level and budget allocation is done accordingly. No separate bank account is maintained for the same however, all the expenses are recorded in advanced accounting system of the organization. Budget for environmental management measures (including horticulture) for the FY 2016-17 is to the tune of INR 932 lakh. Out of which, Approx. INR 910 lakh are spent during F.Y. 2016-17 period. Detailed breakup of the expenditures is attached as Annexure -5 .			
(x)	Full support should be extended to the officers of this Ministry's Regional Office at Bhopal and the officers of the Central and State Pollution Control Board by the project proponents during their inspection for monitoring purposes, by furnishing full details and action plans including the action taken reports in respect of mitigative measures and other environmental protection activities.	Complied. APSEZL is always extending full support to the regulatory authorities during their visit to the project site. Last visit of Regional Office, GPCB was done on 12.01.2017 and 09.02.2017 for West port and Main port respectively. APSEZL has submitted the reply to the site visit report vide letter dated 29.01.2017 and 17.02.2017 incorporating details of action taken in respect of the observations of the GPCB representative. Please refer Annexure -6 for a copy of the communication.			



From : October'16 To : March'17

Status of the conditions stipulated in Environment Clearance

MoEF	MoEF letter no. 11-84/2006-IA.III dated 5 th February 2007				
Sr.	Conditions	Compliance Status as on			
No.	Conditions	31-03-2017			
(xi)	In case of deviation or alteration in the project including the implementing agency, a fresh reference should be made to this Ministry for modification in the clearance conditions or imposition of new one for ensuring environmental protection.				
(xii)	This Ministry reserves the right to revoke this clearance, if any of the conditions stipulated are not complied with to the satisfaction of this Ministry.	Point noted.			
(xiii)	This Ministry or any other competent authority may stipulate any other additional conditions subsequently, if deemed necessary, for environmental protection, which should be complied with.	Point noted.			



From : October'16 To : March'17

Status of the conditions stipulated in Environment Clearance

MoEF	MoEF letter no. 11-84/2006-IA.III dated 5 th February 2007				
Sr.		Compliance Status as on			
No.	Conditions	31-03-2017			
(xiv)	The project proponent should advertise in at least in two local newspapers widely circulated in the region around the project, one of which should be in the vernacular language of the locality concerned informing that the project has been accorded environmental clearance and copies of clearance letter are available with the State Pollution Control Board and may also be seen at the website of the Ministry of Environment & Forests at http://www.envfor.nic.in .	Complied			
(xv)	The advertisement should be made within seven days from the date of issue of the clearance letter and a copy of the same should be forwarded to the Regional office of this Ministry at Bhopal. The projects proponents should inform regional Office at Bhopal as well as the Ministry, the date of financial closure and final approval of the project by the concerned authorities and the date of start of land development work.	Complied. The construction phase is complete and the project is in operation phase.			

Annexure - A



From : October'16 To : March'17

Status of the conditions stipulated under CRZ Recommendation

Sr. No.	Conditions	Compliance Status as on 31-03-2017
Spe	cific Condition	
1	The provision of the CRZ notification of 1991 and subsequent amendments issued from time to time shall be strictly adhered to by the GAPL. No activity in contradiction to the provision of the CRZ Notification shall be carried out by the GAPL.	APSEZ strictly adhere the provision of CRZ notification of 1991 and
2	All permissions from different Government Departments / agencies shall be obtained by the GAPL before commencing the expansion activities.	Construction activity is already completed and the project is in operation phase. APSEZL had obtained No Objection Certificate vide GPCB letter No.



From : October'16 To : March'17

Status of the conditions stipulated under CRZ Recommendation

EN\	ENV-10-2005-222-P dated 12 th October,2006				
Sr.	Conditions	Compliance Status as on			
No.	Conditions	31-03-2017			
3	No Dredging	Complied.			
	and/or reclamation activity shall be	No dredging or reclamation is carried out in CRZ(1)A area. Maintenance dredging is being performed regularly for maintaining navigation channel.			
	activity shall be carried out in the CRZ area categorized as CRZ (i) and it shall have to be ensured that the mangrove habitats and	monitoring is being done through Gujarat Institute of Desert Ecology			
	other ecologically important and significant areas are not affected due to any of the project activities.				



From : October'16 To : March'17

Status of the conditions stipulated under CRZ Recommendation



From : October'16 To : March'17

Status of the conditions stipulated under CRZ Recommendation

EN	ENV-10-2005-222-P dated 12 th October,2006						
Sr.	O and the transfer	Compliance Status as on 31-03-2017					
No.	Conditions						
5	Massive mangrove plantation activity in at least 1200 ha. Area shall be carried out within a time frame of 5 years commencing from July, 2006 without any delay whatsoever. No effluent or sewage shall be discharged into the sea / creek or	Complied. Mangrove plantation activity is carried out in more than 1287 hectare at different locations of Gujarat including Mundra and nearby villages. Please refer Annexure – 2 for further details (along with photographs). Total expenditures of the horticulture dept. for the period F.Y. 2016-17 are INR 555 lakh. Complied. Complied. Entire quantity of sewage generated is being treated in designated STPs and treated sewage is used for gardening.					
	in the CRZ area and shall be	Location	Сара	city	Quantity of Wa	estewater	Type of ETP / STP
	treated to conform the	Liquid Terminal	265 I		150 KL		Activated Sludge
	norms prescribed by the Gujarat Pollution Control Board and would be reused/ recycled within	month by I	NABL and s Pvt. Ltd	d MoEF&C d. Summa	CC accredited	agency n	rried out twice in a amely M/s. Pollucon ation from Oct-16 to
	the plant	Param	eter	Unit	Max	Min	Perm. Limit ^{\$}
	premises.	Residual (Chlorine	ppm	0.8	0.5	> 0.5
		р⊦	1		7.95	7.06	6.5 – 8.5
		TS	S	mg/L	27.0	7.0	30
		BOD (3 Day	/s @ 27 °C)	mg/L	17.0	BDL*	20
		S as per CC&A granted by GPCB BDL – Below Decatable Limit					
			ent for al			•	s. Approx. INR 27.95 ities during the F.Y.



From : October'16 To : March'17

Status of the conditions stipulated under CRZ Recommendation

Sr.	Conditions	Compliance Status as on		
۱o.		31-03-2017		
7	All the recommendation and suggestions given by the NIO in its	Complied. All the recommendation and suggestions for conservation / protection and betterment of environment given by the NIO in its comprehensive EIA have been implemented.		
	Comprehensive Environment	Already Complied. Not applicable at present		
	Impact Assessment report for conservation / protection and	Environmental Clearance was granted based on the submission of said documents. Rapid EIA was submitted on Feb 29, 2000 & Risk Assessment Report containing worst case scenario and detailed oil spill control management plan was submitted on Dec 28, 1999.		
	betterment of environment shall be implemented	All the recommendations given in the report of NIO and Tata AIG Risk Management Services are implemented. Few examples are provided below		
	strictly by the GAPL.	Few Marine EIA recommendations:		
		Operational protocols and safety procedure should be printed and freely and safety procedures as a part of ISO 14001:2008, Staff. The employees OHSAS 18001:2008 and must be adequately trained to inculcate a high level of competence not only in day to day operations but also during emergency sictuations. The company has written the company has written the operational protocols and safety procedures as a part of ISO 14001:2008, OHSAS 18001:2008 and ISO 9001:2008 trained to inculcate a certifications. APSEZ has established training department to impart training to its employees.		
		refresher cources must also be organized to maintain the level of their competence. IMO module course organized by Maritime Training Institute is conducted & 36 personnel have achieved IMO level 1 & 4 personnel have achieved IMO Level 2. Different training modules as Oil Spill, Oil Spill Equipment, Notification exercise, Incident are conducted at		



From : October'16 To : March'17

Status of the conditions stipulated under CRZ Recommendation

Sr. No.	Conditions	Compliance Status as on 31-03-2017		
		Temporary colonies of workforce should be located sufficiently away from the HTL with proper sanitation. Adequate arrangement of fuel supply to the workers should be made to discourage them from using mangroves for firewood.	Construction activity is already completed. Most of the construction labours were residing in the nearby villages where all basic facilities are easily available. However, for those residing near the construction site, infrastructure facilities such as water supply, fuel, sanitation, first aid, ambulance etc. were provided by APSEZL.	
		Periodic monitoring should be undertaken at the designated sites after the terminals become operational and the results of each monitoring should be carefully evaluated to identify changes if any and to take corrective measures, if warranted.	Monitoring of various environmental parameters for Ambient Air, Noise, Wastewater, ground water, marine water and sediments is being carried out by NABL and MoEF&CC accredited agency. Monitoring reports for the period from Oct'16 to March.'17 are enclosed as Annexure-4.	
		Adequate vigilance is required to adherence of ships to Marpol protocol and related regulations.	During the vessel declaration compliances with respect to Air Pollution and Oil are monitored by the Port Authority. The ships are certified with international certification bodies only after complying with the Marpol protocol	



From : October'16 To : March'17

Status of the conditions stipulated under CRZ Recommendation

Sr. Conditions	Compliance Status as on 31-03-2017		
	Procedure for conducting made availated availated availated availated availated available to the concerned staff. Procedure for conducting made availated availated availated availated availated availated available to the concerned staff. conducting made availated	Recommendations: 11 Dolphin tugs fitted with Oil Spill Dispersant boom and proportionate pump to mix OSD and Sea water as required; out of them 10 Dolphin Tugsare fitted with a fire curtain and remote controlled fire monitors. Oil spill contingency plan is in place to handle Tier 1 level oil spills considering different accident scenarios, and the vulnerable areas are identified and mitigation plan is prepared. Oil spill contingency plan updated & approved by coast guard is attached as details is submitted to the MoEF & CC along with half yearly compliance report Apr – 2016 to Sep – 2016.	



From : October'16 To : March'17

Status of the conditions stipulated under CRZ Recommendation

	, 10 2005-222°F 000	ted 12 th October,2006
Sr.	Conditions	Compliance Status as on
No.	Conditions	31-03-2017
8	The construction and operational activities shall be carried out in such a way that there is no negative impact on mangroves and other coastal / marine habitat. The construction activities and dredging shall be carried out only under the constant supervision of the NIO.	Complied. Construction and capital dredging activity is already completed. All operational activities are being carried out in such a way that there are no impacts on the nearby mangroves. Nearby conservation area of Mangroves is protected & its regular monitoring is being done through Gujarat Institute of Desert Ecology (GUIDE).
9	The GAPL shall strictly ensure that no creeks are blocked due to any activity at Mundra Port and the mangrove habitats are neither disturbed nor destroyed due to any activity.	As per Marine EIA carried out by NIO in 2008, prominent creek system (main creeks and small branches of creeks) in the study region are: (1) Kotdi (2) Baradimata (3) Navinal (4) Bocha (5) Mundra (Oldest port (Juna Bandar) leading to Bhukhi river) All above creeks are in existence allowing free flow of water and there is no filling or reclamation of any creek area. APSEZL has so far constructed 19 culverts having total length of approx. 1100 m with total cost of INR 20 Crores. Three RCC Bridges have been constructed over Kotdi creek with total length of 230 m and cost of INR 10 Crores.



From : October'16 To : March'17

Status of the conditions stipulated under CRZ Recommendation

EN\	ENV-10-2005-222-P dated 12 th October,2006				
Sr. No.	Conditions	Compliance Status as on 31-03-2017			
10	The GAPL shall contribute financially for any common study or	Point Noted. Following studies were proposed by the FED and MOEF&CC. Marine EIA study was carried out by NIO in 2008.			
	project proposed that may be proposed by this Department for environmental management /	Bathymetry & Topography study of Mundra is being carried out by National Center for Sustainable Coastal Management (NCSCM), Chennai. The study being carried out by NCSCM covers preparation of plan for protection of creeks/ mangrove area including buffer zone, mapping of co-ordinates, running length, HTL, CRZ boundary.			
	conservation / improvement for the Gulf of Kutch.	Cumulative Impact Assessment study is being carried out by MS Cholamandamam. The study started in March-2017 and the same is expected to be completed by June 2017.			
11	The construction debris and/or any other type of waste shall not be disposed of into the sea, creek or in the CRZ areas. The debris shall be removed from the construction site immediately after the construction is over.	, , , ,			



From : October'16 To : March'17

Status of the conditions stipulated under CRZ Recommendation

EN/	ENV-10-2005-222-P dated 12 th October,2006			
Sr.		Compliance Status as on		
No.	Conditions	31-03-2017		
12	The construction camp shall be located outside the CRZ area and the construction labour shall be provided the necessary amenities, including sanitation, water supply & fuel and it shall be ensured that the environmental conditions are not deterioted by the construction labours.	Complied. The construction activity of said project is already completed. Project is in operation phase.		
13	The GAPL shall prepare and regularly update their local Oil Spill Contingency and Disaster Management Plan in for their all activities in Mundra Port consonance with the National Oil Spill and Disaster Contingency Plan and shall submit the same to this department after having it vetted through Indian Coast Guard.	Complied. Cost gurad approved Oil Spill Contingency Response Plan is updated regularly and the updated OSCRP was submitted to the MoEF & CC along with half yearly compliance report Apr – 2016 to Sep – 2016. Disaster Management Plan is updated regularly and the updated DMP was submitted to the MoEF & CC along with half yearly compliance report Apr – 2016 to Sep – 2016.		



From : October'16 To : March'17

Status of the conditions stipulated under CRZ Recommendation

	ENV-10-2005-222-P dated 12 th October,2006					
Sr.	Conditions	Compliance Status as on				
No.		31-03-2017				
14	The Gujarat Maritime Board shall expedite for the Vessel Traffic Management System for the Gulf of Kutch and would work out the modus operandi for cost sharing by the different players in the Gulf indicating the GAPL. The GAPL shall contribute for the same as may be decided by the Gujarat Marine Board or any other competent authority for this purpose.	Point noted. Gujarat Maritime Board control & monitor shipping traffic in Gulf of Kutchh through Vessel Traffic & Port Management System (VTPMS). APSEZL regularly contribute in VTMS. Gazette notification dated 12th April, 2013 submitted to the MoEF & CC along with half yearly compliance report Apr – 2013 to Sep – 2013.				
15	The GAPL shall bear the cost of the external agency that may be appointed by this Department for supervision / monitoring of proposed activities and the environmental impacts of the proposed activities.	Point noted.				



From : October'16 To : March'17

Status of the conditions stipulated under CRZ Recommendation

EΝ\	ENV-10-2005-222-P dated 12 th October,2006				
Sr.	Conditions	Compliance Status as on 31-03-2017			
No.					
Gen	eral Condition				
16	The ground water shall not be tapped by the GAPL to meet with the water requirement in any case.	Complied. APSEZ does not draw any ground water for the water requirement. Average water requirement of Main Port Terminal (including Terminal – 2) is 1.74 MLD which is sourced from desalination plant of APSEZ and/or GWIL.			
17	The GAPL shall take up massive greenbelt development activities in consultation with Forest and Environment Department.	APSEZ has consulted Gujarat Institute of Desert Ecology (GUIDE) as they are one of the authorized agencies of Dept. of Forest & Env., Govt. of Gujarat for carrying out mangrove afforestation.1400 trees are planted covering 0.6 hectare of land at Terminal – 2. Total 396 hectares of green belt is developed by APSEZ at Port SEZ and Townships. Details of the green belt development activity done by APSEZL Mundra are attached as Annexure – 2 .			
18	The GAPL shall have to contribute financially for taking up the socio-economic upliftment activities in this region in consultation with the Forests and Environment Department and the District Collector / District Development officer.	Complied. APSEZ performs a large scale socio-economic upliftment program and shares with FOKIA (Federation of Kutch Industries Association) chaired by District Collector quarterly. APSEZL have provided necessary facilities including health care, education, sanitation, livelihood, drinking water & other infrastructural support to Local community in the region. The CSR Activities are planned out at Mundra by Adani Foundation. 1 Community Health 2 Sustainable livelihood development -fisher folk 3 Education 4 Rural Infrastructure Development Drinking water is being regularly provided to fisher folk community as total of 93000 liters of water was supplied to 728 households from different settlements on a daily basis under Machhimar Shudhh Jal Yojana.			



From : October'16 To : March'17

Status of the conditions stipulated under CRZ Recommendation

EN/	NV-10-2005-222-P dated 12 th October,2006					
Sr. No.	Conditions	Compliance Status as on 31-03-2017				
19	A separate budget shall be earmarked for the purpose of socioeconomic upliftment activities and details thereof shall be furnished to this department as well as the MoEF&CC, GOI from time to time. The details with respect to the expenditure from this budget head shall also be furnished on annual basis.	Adani Foundation has installed RO Plant at Chhach Vistar at Zarpara. Also constructed under ground tank 1.0 lacs lit capacity at Rampar village of Anjar Taluka. Budget for CSR Activity for the FY 2016-17 is to the tune of INR 1535 lakh. Out of which, INR 1420 lakh are spent. Details of the CSR activity and expenditure for the period Oct-16 to March.'17 is enclosed as Annexure – 3				
20	A separate environment management cell with qualified personnel shall be created for environmental monitoring and management during construction and operational phases of the project.	Complied. M/s APSEZL has a well structured Environment Management Cell, staffed with qualified manpower for implementation of the Environment Management Plan. Organogram of environment management cell is enclosed as Annexure -8.				



From : October'16 To : March'17

Status of the conditions stipulated under CRZ Recommendation

FNV	ENV-10-2005-222-P dated 12 th October,2006								
Sr. No.	Conditions	Compliance Status as on							
NO.		31-03-2017							
21	Environmental Post Project Monitoring report indicating the changes, if any, with respect to the baseline environmental quality in the	Complied. The quality of treated effluent, emission and noise level is being monitored regularly by a MoEF&CC/NABL accredited agency namely M/s. Pollucon Laboratories Pvt. Ltd. Monitoring results are confirming to the applicable norms. Marine monitoring is being carried out once in a month. Summary of the same for duration from Oct'16 to Mar'17 is mentioned below.							
	marine Total Sampling Locations: 12 Nos.								
	environment shall be submitted every year by the	Parameter	Unit	Surf		В	ottom	Baseline (EIA, 2004)	Baseline (EIA, 2004)
	GAPL to this			Max	Min	Max	Surface	Surface	Bottom
	department as	ρН		8.28	7.1	8.4	7.2	7.7- 8.3	8.1-8.3
	well as to the	TDS	mg/L	538320	34120	56780	35330		
	MoEF&CC, GOI.	TSS	mg/L	55	14	47	18		
		BOD (3 Days @ 27 °C)	mg/L	8.6	0	10	3	0.1-4.4	<0.1-3.8
		DO	mg/L	6.6	4.8	8	4.2	1.8-5.7	1.8-5.7
		Salinity	ppt	44.72	30.6	4209	37.8	35.9- 39.0	36.0- 39.0
			ent for				lysis reports oring activit		



From : October'16 To : March'17

Status of the conditions stipulated under CRZ Recommendation

FIN	NV-10-2005-222-P dated 12 th October,2006				
Sr.	0 4:1:	Compliance Status as on			
No.	Conditions	31-03-2017			
22	The GAPL shall	Complied			
22	have to contribute financially to support the National Green Corps Scheme being implemented in Gujarat by the GEER foundation, Gandhinagar in consultation with Forests and Environment	Complied. Necessary support will be provided on hearing from GEER foundation to support NGC scheme.			
23	Department. A six monthly	Complied.			
	report of compliance of the conditions mentioned in this letter shall have to be furnished by the GAPL on a regular basis to this department without fail.	Six Monthly environment clearance compliance report is being submitted regularly to the concerned authorities. Last half yearly environmental clearance compliance report was submitted on 28.11.2016 in soft as well as hard copy.			



From : October'16 To : March'17

Status of the conditions stipulated under CRZ Recommendation

EN/	ENV-10-2005-222-P dated 12 th October,2006					
Sr. No.	Conditions	Compliance Status as on 31-03-2017				
24	Any other condition that may be stipulated by this department from time to time for environment protection / management purpose shall also have to be complied with by the GAPL.	Complied. Any other condition stipulated for environment protection / management purpose will be complied by APSEZ.				

Annexure - 1



GUJARAT POLLUTION CONTROL BOARD

PARYAVARAN BHAVAN

Sector 10-A, Gandhinagar 382 010

Phone : (079) 23226295 Fax : (079) 23232156

Website: www.gpcb.gov.in

By R.P.A.D.

In exercise of the power conferred under section-25 of the Water (Prevention and Control of Pollution) Act-1974, under section-21 of the Air (Prevention and Control of Pollution)-1981 and Authorization under rule 6(2) of the Hazardous & Other Waste (Management & Transboundary Movement) Rules-2016, framed under the Environmental (Protection) Act-1986. The board has granted the consent order no. AWH- 80627 vide letter No. PC/CCA-KUTCH/39(4)/ID-17739/364963 dated-01/08/2016.

And whereas Board has received application inward No. 113691 dated 21/11/2016 for the Renewal Consolidated Consent and Authorization (CC&A) of the Board under the provisions / rules of the aforesaid Acts. Consents & Authorization are hereby granted as under:

CONSENTS AND AUTHORISATION:

(Under the provisions /rules of the aforesaid environmental acts)

M/s. Adani Ports & Special Economic zone Limited,

Plot No: 169/P AT-Navinal Island, Taluka: Mundra. Dist: Kutch - 370 421

1. Consent Order No. AWH-83561 Date of Issue: 09/01/2017.

2. The consent shall be valid up to 20/11/2021 for storage & distribution of following products:

No.	Product	Quantity in MT/Month
1.	General Cargo	4.0 Lac MT/Month
2.	Liquid Cargo (Chemical/Poc Products	2.65 Lac MT/Month
3.	Import, Stoarge And Distribution Of Edible Oil	1.25 Lac MT/Month
4.	Storage And Distribution Of Bitumen	6,400 MT/Month
5.	Dry Cargo Handling	9 MMT/Month
6.	Container Terminal Handling Operation	4.5 Million TEUs/Annum
7.	Waste destruction system for decomposition/destruction of municipal solid waste	3.5 Cubic Meter (MSW Destruction Capacity @ 500 Kg/day)
8.	Oil water separate (Flame Proof) to remove –Oil portion from slope oil received from Vessels/Ships	25 M³/Hr

PARYAVARAN BHAVAN

Sector 10-A, Gandhinagar 382 0 m

Phone : (079) 2322628 Fax : (079) 23232156 Website : www.gpcb.gov.in



8048

SUBJECT TO THE FOLLOWING SPECIFIC CONDITIONS:

- 1. You shall not carry out any activity which may attract applicability of EIA Notification-2006.
- 2. No ground water shall be withdrawal without obtaining prior permission from competent authority.
- 3. You shall operate 18 No of D. G Sets as stand by, as mentioned in 4.2 No.
- 4. You shall comply all conditions of CTE issued vide order No. PC/NOC/CCA-Kutch 582/16783, 01/08/2009 for "Waterfront development Plan" which includes four Port Clusters, ship yard, Desalination plant, Intake and outfall facility and associated area development.
- 5. You shall have to comply with all the condition mentioned in the Environment Clearance accorded for all port activities vide bearing number 10-47/2008-IA-III dated 12/01/2009 & dated 15/07/2014.
- 6. The project proponent shall comply with all the orders/directions of the Hon'ble High Court of Gujarat and Hon'ble supreme court in the matter including any pending order.

3. CONDITIONS UNDER WATER ACT 1974:

- 3.1 The quantity of industrial effluent generation from industrial operations shall not exceed 90.31 KI/day
- 3.2 The quantity of the domestic waste water (Sewage) shall not exceed 248 KL/day.
- 3.3 The quality of the industrial effluent shall conform to the following standards;

PARAMETER	PERMISSIBLE LIMIT		
рН	6.5 to 8.5		
Temperature	40 °C		
Colour (pt.co.scale units)	100 units		
Suspended Solids	100 mg / I		
Oil & Grease	10 mg / l		
Phenolic Compound	01 mg / l		
Amonical Nitrogen	50 mg / I		
BOD (3Days at 27 oC)	30 mg / I		
COD	100 mg / l		
Chlorides	600 mg / l		
Sulphates	1000 mg / l		
Total Dissolved Solids	2100 mg / l		
Sulphides	02 mg / l		
Copper	03 mg / I		
Lead	0.1 mg / l		
Cadmium	02 mg / I		
Fluorides	02 mg / l		

All efforts shall be made to remove colour & unpleasant odour as far as practicable.

Texas (--) in the first that it is the first that



Fax

PARYAVARAN BHAVAN

Sector 10-A, Gandhinagar 382 010

Phone : (079) 23226295

: (079) 23232156

Website: www.gpcb.gov.in

3.4 The treated effluent conforming to the above standards shall be used for plantation & gardening purpose within the premises.

- 3.5 Sewage shall be treated in existing ETP.
- 3.6 The unit shall install meters at utilities for measuring category wise (Category as given in Schedule II of "Water (Prevention & Control of Pollution) Cess Act-1977") consumption of water.

4 CONDITIONS UNDER AIR ACT 1981:

4.1 The following shall be used as fuel in the boiler/ furnace / Thermic fluid Heater / D.G Sets as following rates after proposed expansion:

Sr. no.	Name of Fuel	Quantity
1.	Furnace oil/LDO/HSD	860 Liter/Hour
2. •	HSD	100 Liter/Hour

4.2 The flue gas emission through various stacks/vent of boiler, heaters shall conform to the following standards:

Sr. no.	Stack attached to	Stack height in meters	Parameter	Permissible limit
1.	Hot Water Generator1	35	PM	150 mg/Nm ³
2.	Hot Water Generator2	35	SO ₂	100 ppm
3.	Thermic fluid heater (2 Nos)	35	NOx	50 ppm
4.	D.G. Set – 9 Nos (500 KVA) (Stand By)	9 Meter Each		
5.	D.G. Set - 3 Nos (1250 KVA) (Stand By)	30 Meter common		
6.	D.G. Set – 6 Nos (1500 KVA) (Stand By)	30 Meter Each		

4.3 The applicant shall install & operate air pollution control system in order to achieve process gas emission norms as prescribed below;

Sr.	Stack attached to	Stack height	Air Pollution	Parameter	Permissible
no.	CONTRACT SERVICES	in meters	· Control System		limit
1.	Waste Destruction System with Auxiliary heater	, 10	Ventury Scrubber	SO ₂ NOx	40 mg/Nm ³ 25 mg/Nm ³

4.4 The concentration of the following parameters in the ambient air within the premises of the industry shall not exceed the limits specified hereunder as per National Ambient Air Quality Standards issued by MoEF & CC dated 16th November-2009.

Sr. No.	Pollutant	Time Weighted Average	Concentration in Ambient air in µg/m³	
1.	Culphus Diavida (CO.)	Annual	50	
	Sulphur Dioxide (SO ₂)	24 Hours	80	
0	Nitro and Righted (NO.)	Annual	40	
2.	Nitrogen Dioxide (NO ₂)	24 Hours	80	
0	Particulate Matter	Annual	60	
3.	(Size less than 10 μm) OR PM ₁₀	24 Hours	100	
1	Particulate Matter	Annual	40	
4.	(Size less than 2.5 μm) OR PM _{2.5}	24 Hours	60	

PARYAVARAN BHAVAN

Sector 10-A, Gandhinagar 382 01

: (079) 23226290

Phone

: (079) 23232156

Fax

Website: www.gpcb.gov.in



4.5 The applicant shall provide portholes, ladder, platform etc at chimney(s) for monitoring the air emissions and the same shall be open for inspection. The chimney(s) vents attached to various sources of emission shall be designed by numbers such as S-1, S-2, etc. and these shall be painted / displayed to facilitate identification.

4.6 The concentration of Noise in ambient air within the premises of industrial unit shall not exceed following levels:

Between 6 A.M. to 10 P.M.: 75 dB (A) Between 10 P.M. to 6 A.M.: 70 dB (A)

- 5 Authorization under Hazardous & Other Waste [Management, Transboundary Movement] Rules, 2016 & amended.
- 5.1 Authorization Number: AWH-83561 and shall valid up to 20/11/2021.
- 5.2 M/s. Adani Ports & Special Economic zone Limited, is hereby granted an authorization to operate facility for following hazardous wastes on the premises situated at, Plot No: 169/P, AT-Navinal Island, Taluka: Mundra, Dist: Kutch 370 421.

Sr. No	Waste	Quantity /Year	Category	Facility
1.	Used Oil	300 MT	5.1	Collection, storage, Transportation,, Disposal by selling out to registered recyclers/reprocessers
2.	ETP Sludge	1.095 MT	35.3	Collection, storage, Transportation, Disposal at TSDF site of SEPPL
3.	Sludge and filters contaminated with oil	5 MT	3.3	Collection, storage, Transportation,, Disposal by sending to common facility of
44	183	118-414	1	SEPPL/NECL and/or sent for co-process at cement industries through recycling solutions Pvt. Ltd, Panoli.
4.	Asbestoes Waste	Whatever quantity generated	B-1	Collection, storage, Transportation, Disposal at TSDF site
5.	Glass wool Waste (Thermal Insulation Material)	Whatever quantity generated	H-6.1	Collection, storage, Transportation, Disposal at TSDF site
6.	Downgrade Chemicals	Whatever quantity generated	20.2	Collection, storage, Transportation, Disposal by sending to authorized Solvent Recover
7.	Discard containers/barrels	16 MT	33.3	Collection, storage, Transportation,, Disposal by selling to registered vendor
8.	Bottom sludge	Whatever quantity generated	3.2	Collection, storage, Transportation,, Disposal by sending to common facility of SEPPL/NECL and/or sent for co-process at cement industries through recycling solutions Pvt. Ltd, Panoli
9.	Waste Residue containing Oil	100 MT	33.2	Collection, storage, Transportation, Disposal by Co-processing at cement Industries and / or incineration at CHWIF site.



PARYAVARAN BHAVAN

Sector 10-A, Gandhinagar 382 010

Phone : (079) 23226295 Fax : (079) 23232156

Website: www.gpcb.gov.in

10.	Pig Waste	24 MT	3.1	Collection, storage, Transportation,,
				Disposal by sending to common facility of
				SEPPL/NECL and/or sent for co-process
				at cement industries through recycling
		A Second	N 18 100	solutions Pvt. Ltd., Panoli

- **5.3** The authorization is granted to operate a facility for collection, storage, within factory premises, transportation, and ultimate disposal of Hazardous wastes by selling out to registered recyclers.
- 5.4 The authorization is subject to the conditions stated below and such other conditions as may be specified in the rules from time to time under the Environment (Protection) Act-1986.

5.5 TERMS AND CONDITIONS OF AUTHORISATION:

- 1. The authorized person shall comply with the provisions of the Environment (Protection) Act, 1986, and the rules made there under.
- 2. The authorization or its renewal shall be produced for inspection at the request of an officer authorized by the State Pollution Control Board.
- 3. The person authorized shall not rent, lend, sell, transfer or otherwise transport the hazardous and other wastes except what is permitted through this authorization.
- 4. Any unauthorized change in personnel, equipment or working conditions as mentioned in the application by the person authorized shall constitute a breach of his authorization.
- 5. The person authorized shall implement Emergency Response Procedure (ERP) for which this authorization is being granted considering all site specific possible scenarios such as spillages, leakages, fire etc. and their possible impacts and also carry out mock drill in this regard at regular interval of time;
- 6. The person authorized shall comply with the provisions outlined in the Central Pollution Control Board guidelines on "Implementing Liabilities for Environmental Damages due to Handling and Disposal of Hazardous Waste and Penalty"
- 7. It is the duty of the authorized person to take prior permission of the State Pollution Control Board to close down the facility.
- 8. The imported hazardous and other wastes shall be fully insured for transit as well as for any accidental occurrence and its clean-up operation.
- The record of consumption and fate of the imported hazardous and other wastes shall be maintained.
- 10. The hazardous and other waste which gets generated during recycling or reuse or recovery or pre-processing or utilization of imported hazardous or other wastes shall be treated and disposed of as per specific conditions of authorization.
- 11. The importer or exporter shall bear the cost of import or export and mitigation of damages if any.
- 12. An application for the renewal of an authorization shall be made as laid down under these Rules.
- 13. Any other conditions for compliance as per the Guidelines issued by the Ministry of Environment, Forest and Climate Change or Central Pollution Control Board from time to time.

 Clean Gujarat Green Gujarat

ISO-9001-2008 & ISO-14001 - 2004 Certified Organisation age 5 of 7

PARYAVARAN BHAVAR

Sector 10-A, Gandhinagar 382 0 ml

Phone : (079) 23226295

:(079) 23232156

Website: www.gpcb.gov.in



14. Annual return shall be filed by June 30th for the period ensuring 31st March of the year.

6. **GENERAL CONDITIONS:**

- 6.1 As per "Public liability insurance act-91" company shall get Insurance policy of total project cost, if applicable & submit the valid policy to this office.
- 6.2 Unit shall develop green belt within premises as per the CPCB guidelines. However, if the adequate land is not available within premises, the unit shall tie up with local agencies like gram panchayat, school, social forestry office etc. for the plantation at suitable open land in nearby locality and submit an action plan of plantation for next three years to GPCB.
- 6.3 Adequate plantation shall be carried out all along the periphery of the industrial premises in such a way that the density of plantation is at least 1000 trees per acre of land and a green belt of 10 meters width shall be developed. The applicant shall have to submit the returns in prescribed form regarding water consumption and shall have to make payment of water cess to the Board under the Water (Prevention and Control of Pollution) Cess Act- 1977.
- 6.4 In case of change of ownership/management the name and address of the new owners/partners/directors/proprietor should immediately be intimated to the Board.
- 6.5 The applicant shall however, not without the prior consent of the Board bring into use any new or altered outlet for the discharge of effluent or gaseous emission or sewage waste from the proposed industrial plant. The applicant is required to make applications to the Board for this purpose in the prescribed forms under the provisions of the Water (Prevention and Control of Pollution) Act-1974, the Air (Prevention and Control of Pollution) Act-1981 and the Environment (Protection) Act-1986.
- 6.6 The overall noise level in and around the plant area shall be kept well within the standards by providing noise control measures including engineering control like acoustic insulation hoods, silencers, enclosures etc on all sources of noise generation. The ambient noise level shall conform to the standards prescribed under the Noise Pollution (Regulation and Control) Rules, 2000 framed under Environment (Protection) Act, 1986.
- 6.7 Applicant is required to comply with the manufacturing, Storage and Import of Hazardous Chemicals Rules-1989 framed under the Environment (Protection) Act-1986.



PARYAVARAN BHAVAN

Sector 10-A, Gandhinagar 382 010

Phone : (079) 23226295 Fax : (079) 23232156

Website: www.gpcb.gov.in

6.8 If it is established by any competent authority that the damage is caused due to their industrial activities to any person or his property in that case they are obliged to pay the compensation as determined by the competent authority.

- 6.9 Applicant shall have to comply with all the guidelines / directive issued / being issued by MoEF&CC / CPCB / DoEF from time to time.
- 6.10 Environmental cell shall be setup and shall be responsible for the total Environmental management. Monitoring in respect to Air, Water, Noise level shall be carried out and results shall be submitted to GPCB on quarterly basis.

For and on behalf of GUJARAT POLLUTION CONTROL BOARD

(Sushil Vegda)

Senior Environment Engineer

NO: PC/ CCA- KUTCH-39(4)/ ID 17739/ 4 03 658

Date: 9/2/2017

ISSUED TO:

M/s. Adani Ports & Special Economic zone Limited,

Plot No: 169/P AT-Navinal Island.

Taluka: Mundra, Dist: Kutch - 370 421

Annexure - 2

Details of Greenbelt development at APSEZ, Mundra

	То	otal Green Zone Detail Till Up to March - 2017					
LOCATION	Area (In Ha.)	Trees (Nos.)	Palm (Nos.)	Shrubs (SQM)	Lawn (SQM)		
SV COLONY	61.09	28287.00	6965.00	50020.00	80069.00		
PORT & NON SEZ	71.96	124946.00	18613.00	62986.78	58455.18		
SEZ	94.01	158335.00	15924.00	250449.60	27462.03		
MITAP	2.48	8168.00	33.00	1670.00	4036.00		
WEST PORT	81.34	181827.00	50221.00	24112.00	22854.15		
AGRO- PARK	7.52	17244.00	1332.00	5400.00	2121.44		
SOUTH PORT	14.08	25150.00	3430.00	3882.00	4826.97		
Samundra Township	48.62	24602.00	12505.00	19978.07	35071.67		
Productive Farming (Vadala Farm)	15.69	19336.00	0.00	0.00	0.00		
TOTAL (APSEZL)	396.7	587895.0	109023.0	418498.4	234896.4		
		69691	8.00				



















Within Residential Township (Samudra and Shantivan)









Within CETP Premises











	Mangrove Afforestation Detail						
S. NO.	Location	FY	Area (Hectare)	Clearance Reference	Plantation/Gap Filling	Species	
A.1	Mundra Port Area (Mundra, Kutch)		24.00	Environment Clearace - Mundra (J-16011/13/95-IA.III dated 25 August 1995)	Plantation	Avicennia marina	
	Total Plantation		24.00				
B.1	Mundra Port Area (Mundra, Kutch)		25.00	Environment Clearace - Mundra (J-16011/30/2003-IA.III dated 21 July 2004)	Plantation	Avicennia marina	
	Total Plantation		25.00				
C.1		2007-08	40.00		Plantation		
C.2		2009-10	10.00		Gap Filling Work		
C.3	Luni/Hamiramora	2010-11	10.00	CRZ Recommendation - Mundra (Env-10-2005-222-P dated 12 October, 2006)	Gap Filling Work	Avicennia marina Rhizophora mucronata Ceriops tagal	
C.4	(Mundra, Kutch)	2011-12	95.40		Plantation		
C.5		2012-13	25.40		Plantation		
C.6		2013-14-15	70.00		Gap Filling Work	1	
	Total Plantation (C.1+C.4+C.5)		160.80				
D.1	Kukadsar	2012-13	66.50	CRZ Recommendation - Mundra (Env-10-2005-222-P dated 12 October, 2006)	Plantation	Avicennia marina	
D.2	(Mundra, Kutch)	2013-14	10.00		Gap Filling Work	Avicennia marina	
	Total Plantation (D.1)		66.50				
E.1	Forest Area	2011-12	50.00	Forest Clearance - Mundra (F.No. 8-2/1999-FC (pt) dated 27 February	Plantation	Avicennia marina	
E.2	(Mundra)	2012-13	248.00	2009)	Plantation	Avicennia marina	
	Total Plantation (E.1+E.2)		298.00				



S. NO.	Location	FY	Area (Hectare)	Clearance Reference	Plantation/Gap Filling	Species
F.1	Jangi village	2012-13	50.00	CRZ Recommendation - Mundra (Env-10-2005-222-P dated 12 October, 2006)	Plantation	Avicennia marina
F.2	(Bhachau, Kutch)	2013-14	20.00		Gap Filling Work	Avicennia marina
	Total Plantation (F.1)		50.00			
G.1		2007-08	40.10	CRZ Recommendation - Mundra (Env-10-2005-222-P dated 12 October, 2006)	Plantation	
G.2		2008-09	10.00		Gap Filling Work	
G.3		2009-10	10.00		Gap Filling Work	
G.4		2011-12	50.00	Environment Clearance - Dahej (11-37/2007-IA-III dtd 11 November, 2008)	Plantation	- Avicennia marina
G.5	Jakhau Village (Abdasa, Kutch)	2013-14	20.00		Gap Filling Work	Rhizophora mucronata Ceriops tagal
G.6		2012-13	30.00		Gap Filling Work	- Ceriops tagai
G.7		2012-13	20.50	CRZ Recommendation - Mundra (Env-10-2005-222-P dated 12 October, 2006)	Plantation	
G.8		2012-13	200.00	Environment Clearance - Mundra (10-47/2008-IA.III dtd. 12th Jan,2009)	Plantation	
G.9		2013-14-15	50.00		Gap Filling Work	
Total Plantation (G.1 + G.4 + G.7 + G.8)		310.60				
H.1	Sat Saida Bet (Kutch)	2014-15	250.00	Commitment with KPT for 250 Ha Tuna (By undertaking dated 3 June, 2013)	Plantation	Avicennia marina
H.2	Sat Saida Bet (Kutch)	2016-17	5.00	Commitment with KPT for 5 Ha. Bio-Diversity-Tuna.	In Progress.	Bio Diversity (Three Var.)
H.3	AKBTPL, Tuna Area	2016-17	30.00		Gap Filling Work-In Progress	Avicennia marina
	Total Plantation		255.00			



S. NO.	Location	FY	Area (Hectare)	Clearance Reference	Plantation/Gap Filling	Species
I.1		2006-07	200.00	CRZ Recommendation - Mundra	Plantation	
1.2		2007-08	100.00	(Env-10-2005-222-P dated 12 October, 2006)	Plantation	0
1.3	Village Dandi (Navsari)	2007-08	100.00	Environment Clearance - Dahej (11-37/2007-IA-III dtd 11 November, 2008)	Plantation	Avicennia marina Rhizophora mucronata Ceriops tagal
1.4		2008-09	200.00	CRZ Recommendation - Mundra	Plantation	Cerrops tagar
1.5		2010-11	200.00	(Env-10-2005-222-P dated 12 October, 2006)	Plantation	
	Total Plantation (1.1 + 1.2 + 1.3 + 1.4 + 1.5)		800.00			
J.1	Village Talaza (Bhavnagar)	2011-12	50.00	Environment Clearance - Dahej (11-37/2007-IA-III dtd 11 November, 2008)	Plantation	Avicennia marina
J.2	Village Narmada (Bhavnagar)	2014-2015	250.00	CRZ Recommendation - Mundra (Env-10-2005-222-P dated 12 October, 2006)	Plantation	Avicennia marina
	Total Plantation (J.1 + J.2)		300.00			
K.1	Village Malpur (Bharuch)	2012-13-14	200.00	CRZ Recommendation - Dahej ENV-10-2006-71-P dtd 29th May, 2007	Plantation	Avicennia marina
K.2	Village Kantiyajal (Bharuch)	2014-15	50.00		Plantation	Avicennia marina
K.3	Village Devla Bharuch	2014-15	50.00	CRZ Recommendation - Hazira ENV-10-2012-30-E dtd 11th May,2012	Plantation	Avicennia marina
K.4	Village Devla Bharuch	2015-16	100.00		Plantation	Avicennia marina
	Total Plantation (K.1 + K.2 + K.3 + K.4)		400.00			
L.1	Village Tada Talav (Khambat, Anand)	2015-16	100.00	Environment and CRZ clearance - Mundra SEZ	Plantation	Avicennia marina
L.2	Village Tada Talav (Khambat, Anand)	2015-16	100.00	(10-138/2008/IA.III dated 15 July 2014)	Plantation	Avicennia marina
	Total Plantation (L.1 + L.2)		200.00			
	G. Total (Plantation+ Gapfilling)		2889.90			



Dandi



Hamiramora




Jakhau



Dandi

Annexure - 3





Adani Foundation

Adani House, Port Road, Mundra – Kutch 370 421 [info@adanifoundation.com] [www.adanifoundation.com]

Message from Head, Adani Foundation, Mundra....

The year 2016-17 has passed off with passion and courage to work for the commitment given to the community. It is essential that sustained growth is achieved at rural level along with the industrial development. This can be made possible by involving more and more people in the rural development programme.

This year conceded with more streamline procedure of grievance mechanism, milestone achievement in malnourishment project, considerable impact created by fisherman amenities projects and new era defined in agriculture projects.

The people of Kutch, especially that of Mundra, have generously supported the activities carried out by the Adani Group or else this wouldn't have been possible. Their determination, understanding and commitment have strengthened the development even more.

Our Achievement would not be possible without the ultimate support by Mr. Rakshit Shah, Executive Director - APSEZ and plentiful faith and passionate support by Dr. (Mrs.) Priti G Adani, Managing Trustee – Adani Foundation.

Mr. Mukesh Saxena Head, Adani Foundation



Index

1	COMMUNITY HEALTH		Food for cattle
	Mobile Van and Rural Clinics		Beti Vadhavo Abhiyan
	Health Card to Senior Citizen		Women Empowerment Projects
	"Suposhan"		Coordination with Government for Widow and Senior CitizeN
	Support for Medical Aid to Deprived	3	EDUCATION
	Health Camps		UDAAN
	CALMED Project		Material Support to Govt Schools
	Kidney Stone : Awareness n Treatment		Shala Praveshotsav
	AWARENESS SESSIONS BY MEDICAL OFFICERS		Adai Education Development Centre
	Gujrat Adani Institute of Medical Sciences		Adani Vidya Mandir Bhadreshwar
2	SUSTAINABLE LIVLIHOOD DEVELOPMENT – FISHEREOI K	4	RURAL INFRASTRUCTURE DEVELOPMENT
	Vidya Deep Yojana		Water Conservation Projects
	Vidya Sahay Yojana – Scholarship Support		Drinking Water Related Projects
	Machhimar Arogya Yojana		Education Related Projects
			Health Related Projects:
	Machhimar Kaushalya Vardhan Yojana		Fisherman Related Projects:
	Machhimar Shudhh Jal Yojana		Other Projects
	Machhimar Awas Yojana	5	ADANI SKILL DEVLOPMENT CENTRE
	Machhimar Sadhan Sahay Yojana	6	EVENTS
	Sughad Yojana	7	THANKS LETTERS
	Machhimar Ajivika Uparjan Yojana	8	MEDIA NOTE
	Drive for Technology to use in agriculture	8	MIEDIA NOTE







Mobile Dispensaries & Rural Clinics

The population of Mundra block is spread over various villages. Due to inadequate transportation facilities, the villagers have to face many hardships even for reaching to the doctor in case of common diseases. The medical expenses and zero earning per day add surplus to their

To help them in the above mentioned health related problems, the service of mobile medical van has been started by the Adani Foundation in Mundra block. In big villages, rural dispensaries have been started considering their population and area.

The Adani Foundation runs two mobile health care units - One at Mundra and the other at Bitta. Main objective of Mobile Van is to reduce travel time, hardships and expenses. Two mobile health care units cover 29 villages at Mundra, 8 villages at Bitta and 06 fishermen settlements. Around 121 types of general and life saving medicines are available in these units. It has turned out to be a boon for women and children as the service is availed at their door - step.

The Adani Foundation operates Rural Dispensaries in 08 villages of Mundra block, 03 villages of Anjar block and at SEZ Gate. At these dispensaries, health services are provided free of charge for two hours daily by a doctor and a volunteer.

Sr.	Month	MHCU Month wise Data-2016/17	Rural Clinic OPD Data-2016/17
1	April	2714	2833
2	May	2873	2505
3	June	2947	3055
4	July	3262	3550
5	Aug.	3197	3712
6	Sep.	4384	3659
7	Oct.	2865	3631
8	Nov.	3890	3513
9	Dec.	4242	3513
10	Jan.	3936	3989
11	Feb.	4367	3790
12	March	3900	3200
	Total	42547	40950



Health Cards to Senior Citizens

The major junctures of human life are - childhood, adulthood and old age. The first phase is well looked after by the parents and second phase is of self-reliant but the last phase is a dependent one. The needs of old people are less looked after. When people become old, they start living a life of aloofness and solitude. Therefore, the Adani Foundation has started the Adani Health Programme for the aged to look after their health. To address the health care issues related to ageing, AF launched a 3 year long pilot project - 'Adani Vadil Swasthya Yojna' on 20th February 2011 at Mundra and further extended the same for the next three years i.e. up to 2017. Under this programme, the individuals aged 60 years and above are benefitted. Health Cards are issued to them with the purpose of providing adequate and timely treatment. The families consisting of aged ones with a yearly income of Rs. 2 lacs or more get a Blue Card. The Blue Card holders can avail diagnosis facility and treatment at a subsidized rate in the Adani hospitals. Mundra. The families with a yearly income of less than Rs. 2 lacs are issued a Green Card. Green Card holder aged people get treatment for illness in Adani hospitals, Mundra with an aid up to the limit of Rs. 50,000/- within a period of 3 years.

During the year 2016-17, total 9367 transactions were done by 7487 card holders of 66 villages of Mundra Taluka. They received cash less medical services under

In Green Card category, 6665 aged people got treated for various illness & diseases at Adani hospitals, Mundra with an aid up to a limit of Rs. 50,000/- within the period of 3 years.

The 822 Blue Card Holders can avail diagnosis facility and treatment at a subsidized rate in the Adani

Scheme is continue since six years and We are planning



Sr.	Month	Sr.Citizen
1	April	677
2	May	648
3	June	698
4	July	757
5	Aug,	815
6	Sep.	822
7	Oct.	871
8	Nov.	742
9	Dec	808
10	Jan	833
11	Feb	896
12	March	800
	Total	9367

Health Cards to Senior Citizens

Rapport building with families of old age persons and other stakeholders. 62 Rappur during will be covered through this intervention.

District Civil Hospital in Bhuj will take care of all planned medical District Civil Hospital in Bhuj will take care of all planned medical District Civil Hospital

interventions. Only emergency and primary treatment cost will be incurred from Adani Hospital Mundra

Social security for old age persons (as health matters in old age). Building good image and long run relationship.

"Suposhan"

Basis of Requirement

Malnutrition amongst Children, Adolescent girls and Women in India is an alarming phenomenon. (In India: 48 % or 54 million children underfive years were stunted. India accounted for 33 %of stunted children in the world. As per Global Nutrition Report released recently, Children below five years- 38.7 % Stunted and 15.1% are wasted. 69.5% children6-59 months old, 55.8% adolescent girls aged 15-18 years, 55.3% women aged 15-49 years have Anaemia. Moreover anaemia prevalence in pregnant women is as high as 58.7%) Curbing Malnutrition was part of Millennium Development Goals and again focussed through second and third Sustainable Development Goals on Zero hunger and Good Health & Wellbeing respectively.



Sr. No.	Detail of Village & Work	No of total
1	Total village	61
2	Pending village	7
3	Villages in progress	54
4	Total sangini	28
5	Total Anganwadi in Mundra block	104
6	Total cover Anganwadi	86
7	Pending Anganwadi	20
8	Anthropometric study	7101
9	SAM children	22
10	MAM children	9
11	CMTC admitted	16
12	Total adolescent group	169
13	Reproductive women group	185
14	FGD	369
15	Hb testing(adole. girls and women)	2292
16	RUTF distribution	23
17	PRA	6
18	Camps-CMTC (SAM-MAM)	2
19	No. of beneficiaries	106
20	Total household survey	18185
21	family based counselling	83
22	Total events of project	95
23	Total sangini meeting	10
24	Total training	6

"Suposhan"

A child's entire life is determined in large measures by the food given to him/her during his/her first five years because childhood is the period of rapid growth and development. Nutrition is one of the most influencing factors in this period. Malnutrition substantially raises the risk of infant and child deaths, and increases the vulnerability to a variety of diseases in later life.

Project Suposhan is initiated with the objectives

- · Curb malnutrition amongst Children,
- Adolescent girls and Women in our CSR villages
- · To reduce malnutrition and anaemia amongst adolescent girls and pregnant & lactating women by 70% in three years
- Reduction IMR and MMR
- · With combined efforts of Adani Foundation health team, ICDS and Child malnourishment treatment centre of GoG, we had identified 45 malnourished children and started intervention as per their illness. Now, 14 children reached to normal category and it is achievement of Adani Foundation. RUTF distribution done to 23 children and it really started to give magical results and positive response of parents for RUTF therapy has increased our enthusiasm.
- · Adolescent girls group forming is in progress Total 169 groups are already formed. HB Testing completed for 2292 girls. We are getting good support in HB testing as the Touch HB machine is needle less capacity.
- · Likewise more than 180 groups are formed for reproductive age group women. In this age group we are getting most appreciable response due to most of our Sangini are of the same age.



Support for Medical Aid to Deprived

The scope of the organization extended up to providing best health care facilities to the needy, poor, challenged and not so well-to-do families for the treatment of illness and diseases. It is not always possible to predict the medical expenses. Moreover, those who are economically not so sound, become indebted for lifetime in case of certain illnesses. Therefore, Adani Foundation provides primary health care and financial assistance for ailments such as kidney related problems, paralysis, cancerous and tumor surgeries, neurological and heart problems, blood pressure, diabetes etc.

In current month we organized two medical examination camps in which Medical Support was given to 1413 People from Mundra, Bhadreshwar, Zarpara, Shekhadia Nana Mota Kapaya, Bhuipur, Vadala, Wandi and other villages under our work area.

	Medical Suppo	orts
1	April	58
2	May	50
3	June	40
4	July	43
5	Aug.	95
6	Sep.	96
7	Oct.	85
8	Nov.	98
9	Dec.	166
10	Jan.	257
11	Feb.	225
12	March	200
	Total	1413



Implementation Strategy

Base line data was provided for Mundra Taluka in initial phase of Project.

•Total Number Aanganwadis in the selected

Information on Sub-centers/ Primary Health Centres/ Community Health centres/ Referral Hospitals

·Availability of Healthy worker- male & female both, ANMs, LHVs, Doctors, specialists such as Gynaecologist, Paediatricians, Pharmacist, Dietician Lab. Technician, Nursing Staff etc. at above centres (Number & names with contact details)

•Selected areas' Birth rate, Death rate, Infant Mortality Rate, Mother Mortality Rate, Sex ratio, Child Sex ratio against district, state and national average

•Total number of beneficiaries and against that enrolled beneficiaries at Anganwadi/ICDS 0-6 year children, Adolescent girls, pregnant women and lactating mothers

·Identified malnourished and anaemic children/ adolescent girls and women (numbers & name as well as current level of malnutrition & anaemia with dates- Base Line

•Current Inputs provided through the Government machineries

Other services available through CBOs, NGOs etc.- Details of inputs and contact details of those organizations

·Understanding & Listing of area specific cultural and behavioural barriers

Expected Outputs

Community Health vertical at each location would focus on project on "Curbing Malnutrition amongst Children, Adolescent girls and Women "with combined approach of community management of Malnutrition and Anaemia and necessary medical treatment components

- · Each child and especially malnourished will be mapped with growth chart
- Regular inputs of RUTF treatment when
- · FDGs with mothers and adolescent girls. · Village meeting one in a month at every
- village
- Health camp every month
- · Awareness campaigns.

Expected Outcomes

To reduce the occurrence of malnutrition amongst Children by 95 % in three years

•To reduce malnutrition and anaemia amongst adolescent girls and pregnant & lactating women by 70% in three years

•To create awareness about the issue of malnutrition and anaemia and related factors amongst all stakeholders and role they may play in curbing the issue

•To create a nool of resources to be utilised for compating the issue of Malnutrition and

•To support efforts in reducing IMR and

General Health Camp Data

Sr.no.	Month	Date	Place	Total Patinets
1	16-Apr	26827.04.2016	Tuna- Wandh Health Camp	74
2	16-Apr	15.4.2016	Samuh Sadi Mundra	81
3	16-Apr	9.4.2016	Ganesh mandir Mela	31
4	16-May	384.05.2016	Tuna- Wandh Health Camp	111
5	16-May	8.5.2016	Boliya Samuh Sadi	76
6	16-Jul	20.7.2016	Govt.School Health Camp-Bhadreshwar	178
7	16-Aug	16-Aug	Marin police through Medical Camp- Bhadreshwar	37
8	16-Aug	13 to 15.8.2016	Bharadi Mata Camp Navinal	100
9	16-Sep	2 to 9.9.2016	Shiv puran Katha Vandh	275
10	16-Oct	24.10.2016	Uras – Luni & Garib Kalyan Melo-Mundra	218
11	16-Dec	13.12.2016	Bukhari pir melo-Mundra	110
12	16-Dec	26.12.2016	Juna Bandar	53
13	17-Jan	27.01.2017	AVM-Bhadreswar	14
14	01-Feb	18.02.2017	Seth R.D. High school - Health Camp	210
		То	tal	1568

Health Camps

Various health camps are organized at regular intervals to meet the specific requirements of the community. Screening camps are organized regularly as per the route map planned in coordination with Adani Hospitals. During the year 2016-17, 14 specialty camps were organized and 1568 Patients were honofitted



CALMED PROJECT- Collaborative Actions in Lowering Maternity Encounters Death

Adani Foundation has been looking after the health requirements of Mundra block for a long time. It has got a rich experience to address the preventive and curative health measures at Mundra belt. Therefore it was assessed by the Adani Foundation team that the most burning problem of this region is to cure Maternal Health, therefore. The demand was raised from the AF staff to improve the maternal health. Looking at the strengths of AF the following role has been identified.

The prime objective is to reduce maternal and new born mortality through a collaborative cascade of training, briefings, publicity and monitoring. An effective programme to reduce maternal mortality (MDG 5A) requires collective efforts by Government, Professionals and Communities to deal with medical and administrative issues in a top down and bottoms up approach as both the approaches are important and complimenting to one another.

Activities proposed for this project are Selection of CHC/PHC, Training of trainers, AF Involvement in Target Areas, Identification of Needs in Target Areas, Implementation-mechanism, Publicity, and Communication-A Preparing Training Materials in MCH- Funding -Reporting: The project consultant of this project will submit monthly planning to AF

Capacity building inputs to AF staff in Maternal and child health situation so that at the initial stage they can reduce the maternal encountered death at Mundra Block. Implementation Strategy of the project: Master trainers has identified i.e. doctors from Adani Foundation, Adani Hospitals Mundra and Gujarat Adani Institute of Medical Sciences. Co - trainers would also be selected. These Master trainers had further percolated the knowledge and skill to ANM/ ASHA for the last 2 years and will continue current year also.

Drinking water of Mundra contains high Fluoride (amount of salt).

Hence, the proportion of patients with urinary stone and kidney failure

is more . A project for patients who need dialysis is thus initiated so

that the poor patients can receive the treatment at Adapi hospitals.

The main objective of providing dialysis treatment is to help the

Total 5 Patients were being supported for regular dialysis (twice in a

Urinary stone -

week) during this year.

Dialysis Treatment

extremely needy patients to live a healthy life.



PHYSIPTHERAPY CAMPS



Adani Foundation is providing physiotherapy service to

differently abled children's in coordination with BRC-Mundra. This year total 18 children have taken physiotherapy at Adani





Month	Topic	Villages	Total
April	Health Hygiene & Cleanliness	Ganesh Mandir- Luni	80
June	Health Hygiene & Cleanliness	Govt.School- Bhadreshwar	70
July	Diseases & Personal Hygiene in monsoon season	Govt.school - Moti Bhujpur	370
Aug.	Personal Hygiene in monsoon season	Govt.School- Moti Khakhar	75
Sep.	Health Hygiene & Cleanliness	Govt.school- Zarpara	325
Oct.	Dengue fever information & Awareness Generation session	Govt.school- Gundala	75
Nov.	Personal Hygiene & Cleanliness	Govt High .School – Moti Bhujpur	210
Dec.	HIV-aids information & Awareness Generation session	Bed collage Mundra	110
	Total		1315

AWARENESS SESSIONS BY MEDICAL OFFICERS:

to sensitize the future generations and teachers for further We had included women health issues such as anemia, menstrual mong the people. During this year more than 1300 students are enefitted by awareness sessions

Gujarat Adani Institute of Medical Sciences

Gujarat Adani Institute of Medical Science is the first Medical College of Kutch region. It started in partnership with Adani Group and Government of Gujrat in the year 2009. This college was affiliated by the Medical council of India in the year 2014 for the MBBS with 150 seats per year. Guiarat Adani Institute of Medical Science is affiliate with the first digital university "Krantiguru Shyamji Krishna Verma Kutch University". In GAIMS, currently 750 students are studying, The GAIMS Medical College is situated in heart of Bhuj city on a large plot of 27 acres.

A teaching hospital (G K General Hospital) with 700 beds is established with GAIMS in which patients of Kutch are getting subsidized medical facilities. The Hostel facility is also available for the students in the campus only. The accommodation facility is given to the staff of GAIMS.

- · Adani Foundation Team has initiated coordination with GKGH hospital since last year and established a reception area for the smooth patient coordination and preparation for the social networking organizeme
- Adani Foundation organized General Health Camps and Speciality Camps in various interior villages of Kutch in coordination with GKGH which created magical impact and benefitted 3335 patients. Adani Foundation Bhui Health team has also organized more than ten awareness camps and village level meetings at 293 villages of Kutch regarding services of GKGH
- · Dead body medical van Dignity to death is one of the noble initiatives taken up by the Adani Foundation. If any death occurs in GKGH, dead bodies are shifted to the native village of the concerned in the Kutch District free of cost. Total 584 dead bodies privileged till now to different locations in Kutch.



Disease wise Data											
Month	Dengue	Jaundice	Malaria	HIV	тв						
April	7	0	0	8	55						
May	11	35	2	7	46						
Jun	4	46	1	4	35						
July	1	149	6	4	47						
Aug	3	54	19	6	48						
Sep	25	80	33	3	32						
Oct	49	41	27	6	35						
Nov	75	18	35	18	26						
Dec	29	7	11	3	24						
Jan	16	6	5	0	40						
Feb	15	5	7	0	32						

	OPD/IPD Data	
Month	OPD	IPD
April	16221	2130
May	15652	2223
Jun	15420	2232
July	16819	2396
Aug	18494	2597
Sep	19121	2575
Oct	17919	2471
Nov	19998	2541
Dec	23053	8534
Jan	22693	7381
Feb	23217	7241

	Safe child Projec	Annual Analysis	
No.	Month	Students	School
1	June	573	3
2	July	1489	7
3	August	1305	6
4	September	1964	6
5	October	1007	4
6	November	68	1
7	December	882	5
8	January	163	5
9	February	204	3
Total		7507	38

	Death	Body Van Data	
No.	Month	AF Van	Death in GKGH
1	April	51	72
2	May	46	134
3	Jun	52	103
4	July	51	115
5	Aug	50	115
6	Sep	54	72
7	Oct	50	82
8	Nov	59	75
9	Dec	53	73
10	Jan	60	77
11	Feb	58	64
	Total	584	982

Education

Education is one of the most important stepping stones to bring about a unified development in any community. The Adani Foundation, through its rigorous surveys and assessments, could understand that it was education which should be taken up to bring about a real change in the status of the fisher folk communities. Following are some of the major education initiatives taken up by the foundation.


	Balvadi	
Sr.	Village & Bandar	Children
1	Juna Bandar	50
2	Luni Bandar	28
3	Bavdi Bandar	35
4	Zarapra	32
	Total	145



Vidya Sahay Yojana – Scholarship Support

Under this programme, special attention is given to motivation higher education by providing books. The Adani Foundation provided transport facilities to students from Std. 6 to 8, studying in nearby villages. Bicycles have been distributed to students who have enrolled for higher education. The Foundation also gave scholarships to the students of ITI, Diploma Engineering and Degree Engineering.





Machhimar Arogya Yojana

A healthy person can work well and earn for his family. Hence it is necessary to provide medical facilities to cure and prevent them and to provide then the treatment of diseases prevailing among the people specially women; children and elderly person, especially due the lack of balanced nutritious diet.

Mobile Health Care Unit - the mobile dispensaries have been run by the Adani Foundation since 2009 The mobile dispensary is available not only in the Vasahats/Settlements but also near the coast where the fishermen, can avail the facilities as and when needed. Total average 7801 fishermen were benefitted by Mobile Dispensary every year.



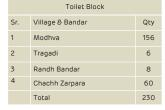


- 1. Apart from this, a number of subsidiary initiatives such as health awareness camps, medical check-ups, etc. are conducted by the Adani Foundation at frequent intervals, to provide the fisher folk community with the much needed and required information and assistance.
- 2. Medical Financial Support -Adani Foundation has extended financial assistance to more than 1187 financially challenged patients from the Fisher Folk Community in case of medical urgency during this year.
- 3. Health Card for Senior Citizen Project This is one of the major and prominent and the most innovative project of the Adani Foundation. Under this scheme Health Cards were given to the to Senior Poverty Stricken Citizens to provide them financial support to combat with their health related needs. The project for the senior citizens is popularly known as Vadil Swasthya Yojana and till date 263 senior citizens from fisher folk community are enrolled in the scheme. They are getting cash less medical services uptoRs. 50,000 for three years. Besides this, follow up with the card holders is a regular activity. It has been observed that card holders treat the card as an important document. Most of them keep these cards in their wallets with other important documents and cards.

Machhimar Awas Yoiana

Fishermen who stay at vasahat/settlement at the seashore have been provided with appropriate shelter to protect them from the harsh weather. A special design of foldable housing was chosen on the basis of consultation with residents. These shelters are equipped with basic facilities such as toilets and pure drinking water to provide them clean and hygienic residences. 164 refurbished shelters have already been handed over to fishermen families at Juna Bandar. Another 110 shelters, with the additional advantage electricity facilities, are being made at Luni Bandar.







Sughad Yojana

three Fisherman related Villages at Mandvi Taluka and Randh Bandar. The construction of infrastructure was also accompanied by a continuous awareness campaign on hygiene, sanitation and use of toilets in particular

Machhimar Kaushalya Vardhan Yojana


Apart from formal education, special programmes were conducted to enhance employability of the youth. Based on the need assessment, several trades were introduced by the Adani Skill Development Centre in Mundra, where the youth from the Fisherfolk communities could join and get vocational training for a number of technical and non-technical skills. These vocational trainings are unique as they include practical sessions and simulation activities. This programme has benefited 94 youths by various training





Machhimar Shudhh Jal Yojana

In order to reduce the hardships faced by women, potable water was provided this year to the communities of this region. Water tank platforms have been constructed and tanks have been set up in order to provide clean potable drinking water to the community. A total of 93000 litres of water was supplied to 728 households from different settlements on a daily basis..



Income Generation Activities: Painting Labour work and Mangroves plantation

Name of Fishermen	Year- 2015-16		16-May	16-Jun	16-Jul	16-Aug	16-Sep	16-Oct	16-Nov	16-Dec	17-Jan		Apr to Feb Year-16-17 Total		Order Amount Rs.
Vagher Talab Osman	2969	70	0	278	115	115	200	170	191	150	85	156	1530		3262568
Vagher Abbas Suleman	2961	240	400	268	185	70	168	204	200	200	216	208	2359		3417469
Vagher Mubark Iliyas	1090	150	40	160	232	145	150	110	35	15	80	62	1179		1903536
Total	7020	460	440	706	532	330	518	484	426	365	381	426	5068	12088	8583573

	Man-days											
Sr.	Name of Fishermen	Village	Jul	Aug	Sep	Oct	Nov	Dec	Jan	Feb	Total	Order Amount Rs
1	Mubarak Alimamad Vagher	Shekhadiya	167	167							334	100200
2	Abdul Satar Jam	Shekhadiya	167	167							334	100200
3	Ismail Hajibhai Jam	Shekhadiya	167	167							334	100200
4	Sidhik Hasan Reliya	Luni	216	216							432	129600
5	Latif Suleman Manjaliya	Luni	183	183							366	109800
6	Jakab Hasan Manjaliya	Luni	290	270	115	60	60	60	60	60	975	340000
7	Manek Jakariya Suleman	Bhadreswar	292	308							600	180000
	Total		1482	1478	115	60	60	60	60	60	3375	1060000







New Initiatives : Cage culture

Fishing occupation and Port business coexists. When we started port operations, condition of Fisherfolk community was deprived. After inception of CSR arm of Adani Group – Adani Foundation in 1996, strategy was planned based on priorities for socio-economic development of Fisherfolk community. The fishers of the Shekhadia fishing village (Juna Bandar) are one of the stakeholders of the Adani Port Ltd., Mundra. The Company likes to intervene to provide quality livelihood to the fishers especially the women under their CSR funds.

The main objectives for promotion of alternative livelihood is to raise the economic standard of fisher folk, second is to reduce the pressure on fishing effort.

It was reported that about big numbers of fisher folks are willing to change their occupation; therefore, Cage culture aimed to provide alternative employment and encouraging them to shift from full-time to part-time fishing.

The Institute shall provide training to the selected fishers in live lobster handling, seed transportation and quality testing, cage fabrication and deployment, lobster husbandry practices, harvest and marketing etc. with sufficient hands on exposure at the sea cage farm owned by the CMFRI at Veraval. First phase of exposure and cage fabrication is completed. Launching of cage is done in presence of Dr. Koya (CMFRI) in March.

New Initiatives : Polyculture

Polyculture is the practice of culturing more than one species of aquatic organisms in the same unit area (marine, pond, streams and rivers). The principle of Polyculture is that production of more organisms in the particular unit area having different food habits.

The main objectives for promotion of alternative livelihood is to raise the economic standard of fisher folk, second is to reduce the pressure on fishing effort.

It was reported that about big numbers of fisher folks are willing to change their occupation; therefore, Cage culture aimed to provide alternative employment and encouraging them to shift from full-time to part-time fishing.

The activities involved i.e. capacity building, expert inputs, machineries, seeds of fish and fish food. We will identify feasible sites for the Polyculture and implement the activities with participation of fisher folk committees who will take whole responsibilities. These Polyculture will add value to the fishing occupation of the local fisher folk community.



Exposure visit : Fish Research Centre at Okha

The Seaweeds are macrophysics algae, a primitive type of plants lacking true roots, stems and leaves. The word seaweed gives the wrong impression that it is a useless plant. Seaweeds are wonder plants of the sea and highly useful plants. Seaweeds grow in the shallow waters. Root system and conducting tissues like land plants are absent in seaweeds. Most of them have hold-fast for attachment and some drift loose in the sea. Adani Foundation Team (PO:SLD) has visited Okha for the same.

Seaweeds new renewable source of food, energy, chemicals and medicines. Provides valuable source of raw material for industries like health food, medicines, pharmaceuticals, textiles, fertilizers, animal feed etc.



Agriculture & Animal Husbandry

Adani Foundation puts efforts in Mundra block for consistent betterment in livelihood sector. The organization has carried out remarkable activities in the agricultural and animal husbandry sectors.

Drive for Technology to use in agriculture

- We have initiated Programme for Awareness of Farmers in collaboration with KVK. The outreach is approximate 70 farmers of 5 villages
 The purpose of this project is to initiate village wise integrated agricultural 8 allied development for sustaining agriculture and socio economic situation of farming community of Mundra block.
- · This year Main Focused Activities
- Biogas Support to 9 Nos of farmers (AF, Beneficiaries and Govt support)
- Kitchen Garden Kit distribution to 20 Farmers
- 3. Soil Health cards analysis: 25
- 4. Organic farming Related 15 Demonstration for "Jivamrut" at Zarpara
- 5. 20 Tissue culture Date palm demonstration is successfully done with farmers of Zarpara



Women Empowerment Projects

Encouraging women, to take control of their lives and building their confidence whether they are single, married or a widow; is one of the initiatives under the sustainable livelihood development program.

- Considering this situation, We have started our training programme with two major women's group of Villages near Adani Power and Adani Ports. Both the groups of women (90 women in total) successfully completed their training for preparing washing powder, phenyl, liquid for cleaning utensils and hand wash etc.
- We have selected 6 women groups having 15 members each, as per their ability for different work i.e. accounting, banking, leadership, marketing, administration etc.
- As a further step to bring sustainability, we thought to start a shop "Saheli Mahila Gruh Udyog" at Shantivan Colony after discussion with the Administrative Department of Ports and Power regarding the supply of the material, rate etc.
- Our pilot project is preparing Washing Powder and Phenyl. We are planning to start Home Made Products after discussion with HOD and Random groups of ladies in colonies and villages.
- <u>Till date "Saheli Mahila Gruh Udyog "has annual turn over of Rs.</u>
 3.70 Lacs.
- After one year of Pilot phase, Saheli Mahila Gruh Udyog includes 70 women. We are planning to convert "Saheli Mahila Gruh Udyog" into Producer company. Planning for 1. Production of Hyglene Products 2. Edible products and 3. Handicraft items with capacity building of women group



Marketing Linkages : Dates

To promote Date: Amrut fal of Kutchh, AF did various linkages for marketing. By this support, more than 1000 Kg Selling at Adani Residential Colonies, Ahmedabad and Surat with good rate.



Food for cattle

The organization provides fodder during the time of scarcity and the last 3 months of summer every year. During this period, fodder is regularly sent to every village with the help of the local people. This has given stability to the families who earn their livelihood through animal husbandry.

In order to meet the demand of fodder, the Adani Foundation purchases it from the regional farmers. This gives them fair rates in return.

This year we have given 59,224 mann fodder worth Rs. 127.00 Lacs approximately.



Exposure Visits

- 30 Farmers visited and discussed about results of Jivamutra and Kitchen Garden Feedback & "Agri Asia" Agriculture Technology Exhibition
- Animal Hostel visit Himatnagar and Gauchar Development workshop attended by Jayram Rabari and Karsan Gadhavi
- Group of farmers were taken to exposure visit of organic farming and bio gas bottling plant at Vaghodiya. This is totally new concept in agriculture. Organic products are demand of today's period. Bio gas plant is eco friendly and gives very good result



Coordination with Government for Widow and Senior Citizen Scheme

- We are playing the role of facilitator in case of tie up with Government Scheme for Widows, Senior Citizens and Handicapped people.
- The identity cards are issued to two persons for the handicapped in coordination with Bhuj Samaj Suraksha Khata for regular visit and follow up.
- Last year, 63 widows and 40 Senior citizens and 351 handicappedtotal 454 members got benefitted from the approval of pension certificate. The financial benefit of the senior citizen yojana is Rs. 400 per month and the widow scheme is of Rs. 900 per month.



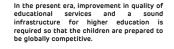
No.	Scheme Name	Total	Remark
1	Medical Certificate for specially abled	136	Under medical camp and G.K. General Hospital, Bhuj
2	Buss pass for specially abled and I card	109	Samaj Surakha Khata at Bhuj
3	Sadhan Sahay	30	Bicycle 15, Tricycle-9, wheelchair -2, hearing machine -1, lage-1
4	Physiotherapy – Children	10	Coordination with B.R.C and Adani hospital
5	I.G Sadhan Sahay	41	Sewing machine-36, hand cart-3, computer kit 1
6	Sadhan Sahay	23	By Adani foundation
7	Handicap pension	2	Sant surdas Yojana – Samaj suraksha – bhuj
8	Widows pension	63	Mamlatdar Kacheri Mundra
9	Senior Citizens pension	40	Mamlatdar Kacheri Mundra
	Total benefits	454	

Beti Vadhavo Abhiyan

Beti Vadhavo programme was organized in 32 Villages in the presence of Village Sarpanch and other leaders. We explained people about the various topics i.e. importance of girl child, Sex Ratio, Gender Equality and laws regarding Child abortion. This initiative was well accepted by community and we have observed a visible change in their mindset.

We have facilitated **500** daughters with Kit (Small Bed sheet, Mosquito net, Soap and Cream with nutritious food for mother)





Education in its broadest, general sense is the means through which the aims and habits of a group of people lives on from one generation to the next.

Adani Foundation has marked out FOUR major core areas for peripheral Developmental work, amongst ben "EDUCATION PROGRAMME" is one of the major areas where we work on following Objectives:

- To fill the gap understanding the importance & urgency of requirement through Material or Infrastructural Support
- Render support to improved School Environment
- Efforts for 100 % enrollment & retention of eligible children in Govt. Primary Schools
- Provide conducive & healthy environment along with nutritious food to Children of Fisherman at Vasahat by means of Balwadis

Key Focus:

- · Efforts to Improve Quality of Education
- Child Education & Nurturing
- Propagate Child Friendly Environment at schools
- · Community Participation
- Maximum [100%] enrollment and retention in Schools







Project UDAAN

Udaan is a learning based initiative focused on the youth coming from various schools across the state of Gujarat. Under this project, a two day free of cost exposure tour is organized wherein students are given a chance to visit the Adani Port, Adani Power & Adani Willmar facilities to get an insight upon the large scale business activity carried out at each of them.

Specifically students from high school (9th to 11th grade) are encouraged to take part in the exposure tours. It is believed that students of this age would be able to absorb the learning in a better way which could help them shape their lives by aspiring for big. The spread of the schools extends to various districts in Gujarat. There is a specific effort to reach out to schools in the rural areas. Other than schools even colleges where the exposure visit seems to be helping the curriculum are encouraged.

Till Date Total 2230 Schools and 169953 students have been part of project UDAAN.



Material Support

Adani Foundation is supporting for improving quality of Education, under the Teaching Learning Material to schools for Teachers & Students.

Role on infrastructure is must to achieve quality of Education. Many studies highlight that lack of infrastructure is also affected the school dropout ratio. Good & proper infrastructure is attracting children for school. So A.F. is also trying to full fill need of infrastructure in schools. Where there is no provision of Gov. grant & school's required support A.F. is there. During this period AF provided RO Plant at Tunda Wandh Primary School and constructed Science laboratory at School at Mundra.

In month of February 2017, supported district level annual event Kasturba Gandhi Kanya Vidvalava Addition to this Sound system given to Primary Schools at Siracha. Tunda Wandh and Vallabh Vidyalaya. Furniture support to Science School Mundra and Block resource center Mundra

Shala Praveshotsav

To motivate children for schooling by providing them welcome kit / Education kit and to Create conducive environment for children for "Joyful Learning" during Shala Praveshotsav.

Govt has wide spread network of 111 Govt Primary Schools in total 61 villages of Mundra Taluka, 3 villages in Anjar Taluka and two villages of Mandvi Taluka. Every Year on an average 2500 to 2700 children gets enrolled in 1st Std. in Taluka. For 2016 - 17 total 2500 children got enrolled & Adani Foundation provided the "Enrollment Kit" to all new enrollee in Taluka





Adani Education Development Center

Kutchh District is very poor in case of Primary Education. Educational Standards of Govt School is considerably deprayed. As per Government Figures, among 103 schools of Mundra Taluka, only 10 schools are in "A" Grade. It continuously destroying our young generation in absence of proper direction and base, keeping this situation in view. We have initiated Coaching center at Zarpara. After getting good results (62 students were in D grade now only 4 students are in D grade, 8 students in C Grade, 30 students are in B grade and 20 are reached to A grade) this year we have planned to start at Navinal Village

Other activities organized throughout the year

No	village	School's name	Activity	Beneficiaries
1	Jabalpur	Jabalpur Primary school.	Drawing Competition	47
2	Tuna	Tuna Group Primary school	Drawing & Fancy Dresses Comp.	371
3	Zarpara	Pransla (Zarpara) Primary school.	Essay Writing	115
4	Nana Kapaya	Nana Kapaya Primary school.	Quiz Competition	235
5	Gundala, Bhujpur	Gundala, Bhujpur, Mundra High school.	Costal Day Calibration	150
6	Tunda	Tunda Primary school.	Quiz Competition	178
7	Kandagara	Kandagara Wadi Vistar Primary school.	Quiz Competition	45
8	Zarpara, Shekhadia	Zarpara, Shekhadia, Navinal Primary school.	Balotsav Camp	115
9	Luni,Goyarasama,Baroi	Luni, Goyarsama, Baroi school	Elocution Competition	678
10	Zarpra	Zarpara kanya shala	Svachhata Abhiyan Program	57
11	Shekhadiya	Shekhadia Primary School	Svachhata Abhiyan Program	52
12	Mundra	B.Ed. Collage Mundra	Youth Day celebration	89
13	Mota Bhadia	vadi primary school	elocution	162
14	Mota Kandagra	primary school	quiz competition	338
			Total :-	2632

Adani Vidya Mandir, Bhadreshwar

provide free education to children of fishermen and activities and sports related events. economically challenged families. The foundation provides nutritious food to the pupils including lunch and snacks every The Annual sports Day Celebration was held on January 28, groomed to go back to their families and communities and be leaders and teachers of other government schools. the agents to change.

In the Year 2015-16, Adani Vidya Mandir became a school Also it is privilege to share that farewell was organized for having classes from 1st to 10th with total strength of 395 Board going students at Vidya Mandir. Executive director students. Right now 137 students are coming from Fisher folk communities

Additional Coaching for new enrolled students was structured level. upto 17th May, 2015. Main objective is to make the new

Adani Vidya Mandir, a unique Gujarati medium school was students cope up with new syllabus. Remedial Teaching has started in June 2012 at Bhadreshwar village of Mundra been started for Mathematics and Science subject. In addition Taluka. The objective behind setting up this school is to to quality education, we focus on overall health, co-curricular

day. Special care is taken to provide high quality education 2017, Shri Sharad Sharma was the special quest for the and overall development of children. The children are occasion, It was witnessed by around 150 parents, village

> APSEZ and Head AF Mundra remained present and encouraged students and all the teachers of AVMB for tirelessly working with the students to bring them up to this



RURAL INFRASTRUCTURE DEVELOPMENT



Building a strong community relationship is the key to progress of Adani Foundation. The programs such as Education, Health and Sustainable livelihood development play a very important role in building this strong relationship with the community. These three programs are incomplete without the inclusion of the Rural Infractivity. Development program

Whatsoever be the budget strategies for Infrastructure development, desired change is possible only if emphasis is laid on participation and leadership of the pupils therein. It is for this reason that Adani Foundation insists on including members of Gram Panchayat as well as thoughtful individuals from the rural areas for the implementation of programme. A remarkable development is the result of the joint efforts of the Adani Group and the Gram Panchayat. For the welfare of the rural area, the Gram Panchayat writes a requisition letter to Adani Foundation according to its primary needs. On the basis of this letter, several requisitions are registered in the "Request register". According to this registration, the programme is being implemented under the permission and guidance of the Gram Panchayat through appropriate decision - makino.

It is important to build new structures. It is equally important to maintain these with ease and regularity. Adani Foundation has designed, planned and built a strong infrastructure for the betterment of education, community health, agriculture and living standards,

Under this core area, the Projects undertaken including construction of various infrastructures in villages as per requirements.



- Education Related Projects: Education is the most powerful weapon which you can use to change the world." To improve the quality of education and to improve school environment, the Adani Foundation supports for infrastructure development on request basis. Adani Foundation carries out the construction of assembly hall, classrooms, computer labs, space for midday meal, playground, school walls, washrooms etc. as per the needs and preferences of the school. It is aimed at providing facilities in education sector to the present generation.
- We have constructed Science laboratory at Govt Science School at Mundra. We have repaired toilets and kitchen at Adani Vidva Mandir at Bhadreshwar.



 Health Related Projects: The proposed work was related to our major core area – health. Adani Foundation has constructed individual toilets at Juna Madhapar, Dinara and Varnora village at Bhuj as per request from District collector. Also constructed 230 individual toilets for Fisherman Vasahats.





Other Projects: Some Projects we took up to fulfill the demands of communities. We have completed Canal connecting pond and river at Bhujpur, Shed Construction at Gundala, Construction of approach road at vadi Vistar at Zarpara.

- Water Conservation Projects: Scarcity of potable water in Kutch has led to acute problems in its coastal region. In Mundra, people mostly use ground water for drinking. Unfortunately this water has a high level of TDS which causes bone and kidney diseases. To alleviate this situation, the Adani Foundation has taken initiatives for water conservation including construction of check dams and pond deepening.
- This year Adani foundation carried out pond deepening in Dhrub, Mota Bhadiya Village and constructed earthen bund construction across the river at Baroi and Bhujpur village.





Drinking Water Related Projects: Potable drinking water is basic requirement of any village.
 For better health and hygiene of village drinking water should be clean and pure. So, this project will create positive and effective social impact. Adani Foundation has installed RO Plant at Chhach Vistar at Zarpara. Also constructed UG tank 1.0 lacs lit capacity at Rampar village of Aniar Taluka.

- Fisherman Related Projects: The primary objective of Adani Foundation is the development of the marginalized section of the region. The welfare of the Fisher Folk Community is of prime importance. In order to raise the standard of living of the fisherman community, Adani Foundation is active in providing good roads to reach ports and other remote corners
- Adani Foundation has also constructed platforms for drinking water, solar light, space for drying fish, etc. The construction of temporary residence of fishermen in order to provide them healthy lifestyle is being looked under the Fisherman Housing Programme by the Adani Foundation. In 2015-16, Adani Foundation constructed 2300 Mtr approach road for Pagadiya fisherman. We have refurbished 140 shelters at Juna Bandar.









Adani Skill Development Centre

Adani Skill Development Centre (ASDC) is playing a pivotal role in implementing sustainable development in the state.

Several miscellaneous industries exist in Kutch district. Considering the same, Adani Skill Development Centre has initialized in the Mundra block so that the needs of these industries are fulfilled, the local youth is enrolled in various training/ skill courses and the distance between both is minimized.

- The objective of this center is to impart different kinds of training to
 the students of 10th, 12th, college or ITI from surrounding areas.
 Thus, various employment-oriented trainings are organized to
 optimize the skills, art and knowledge through proper guidance and
 direction.
- Due to social and cultural traditions, various training programme are organized at school OR village level for youth and women so that they can gain its benefits in the fulture as well.
- Adani Skill Development Centre provides opportunities to the young people to become self-reliant, responsible and active citizens



ASDC is proud that along with generating employment, it has also been a source of inspiration for entrepreneurship.

Vision

To systematize the skill development efforts in the Nation and create an environment where youth and women not only get some vocational training but also gets some gainful employment, entrepreneurship and self-respect.

Objective:

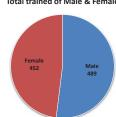
- Bridge the wide gap in demand & supply of human power.
- Awareness regarding availability, needs and vision for career development and education
- Facilitation, spreading awareness, creating new opportunity to upgrade skills through organizing various skill trainings in the region.
- To improve overall status of rural Youth and women in the society by enhancing confidence and entrepreneurship in them.

- Encouraging youth for participatory approach in social and economic activity and helping them to keep away from addictions, to become self-dependent, and empower them to live a dignified life.
- To build a feeling of harmony in the society by creating a rapport of goodwill, mutual trust and respect.

Skill development trainings administered by ASDC

Each training module of ASDC is well-designed to make the learning more effective.

Total trained of Male & Female







Skill development trainings administered by $\ensuremath{\mathsf{ASDC}}$

Each training module of ASDC is welldesigned to make the learning more effective. Hands on experiment are the key factor to enhance learning in all the courses offered by ASDC

IT- Basic Computer

Word, Excel, Power Point, Internet, Web Browser detail

Tally ERP 9

Basic Accounts, Voucher Entry, Ledgers, Group Creation, VAT, TDS, Service tax, Excise etc. is taught for 60 days to benefit students of class XII and above having commerce background.

Spoken English

Grammar, Tenses, Vowels, Articles, Prepositions, Phonetics, Tenses, Communication Skills etc. are offered especially for students and working people. This course duration is of 60 days.

Auto mobile Assistance

Training is regarding Units and Dimensions, Measuring & Marketing (Preparation of jobs for welding, Dismantling and assembly of components), Inspection, Preventive Mtc. And repair of bearing, gearbox, couplings, and TPM, Condition Monitoring, Kaizen

All the trainings are offered at either ASDC centre, at Port, at Power plant, at specific

villages depending on the need of the module and the students. Certificate for each course is given by ASDC or by partner institute.

O&M of Coal Handling System at Ports

This module includes Induction at Port + First Aid + Safety training, GSU (Grab Ship unloaded) Crane Theory training, GSU Crane Simulator training, Commercial Documentation 0 & M of coal handling Activities Stacker Reclaimer Theory training, Slib Theory Training, Conveyor Theory Training, On Job Training conveyor.

Checker cum RTG Crane Operator

Students get training regarding Safe Operating Practices, RTG Controls and Functions, Pre-Operational and Operational Checks, Driving, Hoisting and Lowering Loads, Operations - Transferring Loads for three months.

Mechanical & Electrical work of Container Terminal

It includes training of Crane Operation & maintenance for two months and minimum qualification is ITI Fitter & Electrical

Stitching & Bagging Machine Operator

It includes Stitching and bagging operation in FCC 7 plant. It is for 1 Month and min. qualification required is 10 Pass.

Checker

Students gets basic Induction on (Safety, Fire,

First Aid, Security, CT), Export Import procedures, Identification of containers, Container construction, Hazardous classification & Symbols, Role of yard checker, Role of deck checker, Role of Wharf checker, Bay Plan, Awareness of RDT. Custom Seal.

Forklift operator training

Forklifts are an incredibly useful tool, and in many cases are absolutely essential for the transport of goods in storage facilities, warehouses and construction sites. They tend to be fairly simple to operate, especially for people who can drive a car, and they help to lift loads that other readily accessible workplace machine cannot. They are therefore extremely common in a lot of different industries.



Adani Skill Development Centre, Mundra									
Course wise status, 1st April 2016 to 31st March 2017									
Sr. No.	Course Name	Female	No of students						
1	IT Basic Computer	ASDC Mundra	10	1	11				
2	IT Basic Computer	ASDC Mundra	6	3	9				
3	Tally Erp9.	ASDC Mundra	4	2	6				
4	IT Basic Computer	ASDC Mundra	2	2	4				
5	Vocation Training	Zarpara High School	59	36	95				
6	Basic Computer-RTG student	ASDC Mundra	16	0	16				
7	Basic Computer-RTG student	ASDC Mundra	8	0	8				
8	IT Basic Computer	AVMB	33	6	39				
9	IT-Basic Computer	Adani House	18	0	18				
10	Mehnadi work	Gundala	0	21	21				
11	Mehnadi work	Gundala	0	17	17				
12	Dori work training	Gundala	0	20	20				
13	Dori work training	Gundala	0	19	19				
14	IT Basic computer-RTG Student	ASDC	8	0	8				
15	IT Basic computer-RTG Student	ASDC	7	0	7				
16	IT Basic computer-RTG Student	ASDC	8	0	8				
17	IT Basic computer	Luni Bandar	14	0	14				
18	IT Basic computer	Luni Bandar	6	9	15				
19	IT Basic computer	ASDC	6	1	7				
20	IT-Basic Computer	Adani House	25	0	25				
		Total - A	230	137	367				

	Other Training								
Sr. No.	Course Name	Location	Male	Female	No of students				
1	Mobile Repairing	ASDC Mundra	12	0	12				
2	Stitching & Bagging Machine Operator	APSEZ	7	0	7				
3	Beauty Parlour	Nana Kapaya	0	24	24				
4	Beauty Parlour	ASDC Mundra	0	21	21				
5	Checker Cum RTG Crane Operator	APSEZ	14	0	14				
6	Tailoring	ASDC Mundra	0	18	18				
7	Tailoring	ASDC Mundra	0	13	13				
8	Beauty Parlour	Mundra	0	20	20				
9	Mechanical & Electrical training of Container Terminal	APSEZ	6	0	6				
10	Tailoring	ASDC	0	20	20				
11	Forklift operator training	MSPVL	8	0	8				
12	Checker Cum RTG Crane Operator	APSEZ	23	0	23				
13	Tailoring	Old port	0	15	15				
14	Tailoring	Old port	0	15	15				
15	Beauti Parlour	MICT	0	23	23				
16	Forklift operator training	MSPVL	14	0	14				
17	Tailoring	Bhorara	0	15	15				
18	Tailoring	Bhorara	0	17	17				
19	Tailoring	Zarapara-Chach wadi	0	15	15				
20	Tailoring	Zarapara-Chach wadi	0	15	15				
		Total - B	84	231	315				

"Swachchh Bharat" Movement

Adani Vidya Mandir gives momentum to "Swachchh Bharat" movement at Bhadreshwar in coordination with government schools of Bhadreshwar.

Total 450 Students participated in drive Several activities were carried out during the day that marked the uniqueness of this drive. Shri Mukesh Saxena, (Head CSR) specially remained present on the occasion to motivate and participate in this event. He shared that a cleanliness drive was initiated by the Adani Vidya Mandir at Bhadreshwar, Mundra. Having a clean and hygienic living environment is utmost important for health and profession, but providing for the same is equally challenging



Model Making Competition Certification

We had organized Model Making Competition among Technical Students of Kutchh District in Aug 2014. Three Winners of the Competition constructed replica of their model at Nana Kapaya, Barol and Gundala Village under guidance of Engineers Team of Adani Foundation Which will be used as Medical Center at Gundala and Nana Kapaya and residence for poorest of poor at Barol Village. Launching of Booklet of process documentation and Certification of Students organized on 9th July 2016

Support to Blind Girls from AKPG

Adani Foundation Mundra Supported blinded girls of Andh Kanya Prakash Gruh by purchasing rakhis made by them.

Fisherman leader of Navinal Anwar bhai created best example of Hindu Muslim unity by tying Rakhi from differently abled girls from Andh Kanya Prakash Gruh, Ahmedabad. Not only that, They gave donation to institute... This shows binding of our team so deeply and socially with fisherman community...







SEA OF CHANGE: A JOUNRNEY OF TRANSFORMATION OF FISHERFOLK Adani Foundation Mundra Team has transcribed about Life of Fisherman and its transformation. The Book was launched by Shri Gautam Adani and appreciated by all dignitaries.



International Coastal Clean up Day

The International Coastal Clean-up is one of the largest volunteer efforts in the world dedicated to the health of our oceans. Every year, 20th September is dedicated to this noble cause of cleaning our beaches / shorelines impounded with lots of waste material which is considered nonbiodegradable in nature and considered hazardous to the ocean health. Indian Coast Guard had been associated with this international event in India and has been organizing clean-up drive for our beaches once in a year to represent its concern for the overall ocean health and generating awareness among public. Coast Guard Authority being in Mundra would be organizing a clean-up operation in coordination with Adani Foundation.

Adani Foundation gives momentum to "Swachchh Bharat" movement at Juna Bandar, Mundra with Fisher folk community.

Adani Premiere League

Adani Foundation, Mundra organized Cricket Tournament, "Adani Premiere League" among fishermen community to promote healthy sportsmanship and harmonically transparent community relationship among fisher folk of Mundra and Anjar Taluka from 13.07.2015 to 23.07.2015. The Adani Premiere League by Adani Foundation started on 13.07.2016 at Shantivan Colony Cricket Ground, Total 44 Teams of 12 villages and 528 Fisherman participated. Teams from Villages Zarpara, Navinal, Shekhadia Modhava, Salaya, Mundra, Tragadi, Luni, Sanghad, Gundiyali, Bhadreshwar & Vandi (Tuna) participated with great enthusiasm.



Safety awareness for fisherman

Safety awareness program for fisherman community was organized on 16th Sep 2016 in coordination with Indian coast guard, Air force and Fisheries department. Commandant Pradip Kumar did live demo for using different equipment like boya, ring and life jackets for safety purpose. Mr. Mukesh Saxena had given information about coastal safety and measures



Community Speaks....

"ADANI VIDYA MANDIR HAS CARVED OUR FUTURE !!!"

In the Mundra Taluka of Kutch district there is a village named Bhadreshwar. The population of this village is approx. 9000 to 9500. Wherin resides the people of different castes like Darbar, Harijan, Vagher, Bhrahmin, Lohana ,Darzi and Jains. These people find an occupation in the nearby companies and others continue their ancestral occupation and get an income. The community like Vagher and Manek are included in the activities of fishing. Fishing is their only means of finding Remuneration. Hence they are known as Sagar khedu. For their survival they completely sustain on these. The lives of the fishermen are full of velour. But the level of education is very low. They go fishing for 8 months. There is stagnancy in work during the rainy season. During those seasons they celebrate all their cultural festivities. With an aim that the children from the fisher folk community move forward in the field of education

Adani Foundation encourages them by various means. As a result the children form the fishermen community and the nearby locations are admitting to the Adani Vidhyamandir School in Bhadreshwar. Here the children receive quality education and nutritious food .In this school the underprivileged children from the nearby villages also gain education. With the progress in the field of education there is also a change observed amongst the fishermen families. The younger generation is also ready to leave their family occupation of fishing and progress in the field of education. Similar is the case of Haji Mohamad Sale.

He was disinterested in studying. He was very irregular, would not concentrate in class. He completed Std 7 with difficulty continuing the fishing lifestyle along with schooling. In this phase the Adani Foundation boosted his confidence by frequently visiting and with proper guidance he was admitted in the Adani Vidhyamandir, Bhadreshwar.

When they started he was very weak in Reading, writing and mathematics. Moreover he could not communicate with the co-students. In this phase they obtained education from the Adani Vidya Mandir After receiving personal attention from the teachers he started improving gradually. Presently He is studying in class 9 and participating in all the extra curriculum activities. After having a talk with him we realized that he is having future plans too. Haji replied that he wants to be a soldier when he grows up. For which he runs, does physical activities and is always mentally prepared for any sports activities. He realized the strengths only after getting educated.

Today the importance of education has increased in the fisher folk community. Moreover the parents are also equally realizing the importance. Those who were not interested in Primary education are taking further education. Hence the fishermen communities are thankful to Adani Foundation for making these changes possible





SAMANVAY

Samanvay - A Seminar was organized to define social responsibility with the perspective of Development on September 20, 2016 at Adani House, Auditorium, Port road, Mundra, Kutch. More than 35 Organizations namely Agakhan Rural Support Programme, Kutchh Navnirman Abhiyan, Vivekanand Research & Training Institute (VRTI), Navchetan Andhjan Mandal, Welspun Limited, Coastal Gujarat Power Limited, Ashapura group of industries, Sarv Seva Sangh, Kutch Mahila Vikas Sangathan (KMVS), Arid Community & Technology, SETU, Sahjeevan Trust, Veerayatan and Yusuf Meher Ali Centre (YMC) etc. took part in this Seminar. All NGO and Corporate shared their view for development from one common platform and impactful Work. The Chief Guest: Shri Apurva Oza (CEO, Agakhan Rural Support Programme) and other Distinguished guests were:

Mr. Lalji Prajapati, Navchetan Andhajan Mandal

Shri Lalbhai Rambhiya, Head CSR AARTI Group of Industries

Shri Ramesh Gor, Coordinator, Vivekanand Research & Training Institute

Smt. Raginiben Vyas (Head-CSR, Ashapura group of Industries) Dr. Punam Gupta (Welspun Limited)

Smt. Lataben Sachdev, KMVS

Shri Pradio Ghosal (Head - CSR, CGPL)

Dr. Yogesh Jadeia, Arid Community & Technolog

Shri Dharmendra Kumar, Director, YMC

Shri Jadavjibhai Shethia, from Sarva Seva Sangh



CSR Conclave: Adani Foundation

Adani foundation CSR Conclave- II was held on 14th and 15th October 2016 at AMDC, Ahmedabad, Sh. P.N. Rov Chowdhury briefed the participants regarding the CSR conclave and substantiated few activities being carried out at various sites of AF. He said that mature sites should start transformative CSR rather than demand based CSR.

Dr. Malay Mahadevia underlined the need for adding sensitivity in all CSR activities and Business we do. He further highlighted that through our CSR efforts, we are transforming to be a responsible corporate.

Dr. Pritiben G. Adani shared the vision of Adani Foundation She shared about sustainable CSR linked with Business Respected A Nath Sir was felicitated by long service award. All eleven CSR Sites from various places of India shared that startvision for five years. Mr. Ennarasu (CEO, APSEZ) shared the strategies for designing long term vision. Mr. Mukesh Saxena (COO, SEZ Operations) and Head (CSR-AF Mundra) had presented Startvision for Mundra and Tuna CSR Projects





Singing Sea Bird: Balvadi at Bandar

The Girl named Amina is 3 years old. She lives at Zarpara Bandar with her Family. She was living in unhygienic and unhealthy condition. Due to this condition she used to fall sick frequently. After joining Balvadi, she learned the importance of hygiene and started to remain clean. By nutritious food given in Adani Balvadi, she could keep herself healthy. Moreover, she learned to speak English Alphabets and now she sings poems and songs with full enthusiasm

Her parents expressed their gratitude to foundation in the words "Adani e Fn or i dikri ni jindagi sudhari didhi".

Senior Citizen Scheme is blessing!

Ameena ben, a resident of Shekhadia Village, never ever thought of that in spite of having three sons she will have to lead a life of desertion. None of them had time to look after her and she was suffering from high blood pressure and stomach problems.

She was worried about increasing health problems due to old age. During Senior Citizen health camp organized in her village she came to know about this facility. Adani Foundation arranged for critical drugs through senior citizen scheme. Due to regular intervention with Adani hospital she is now absolutely fine and living gracious life with smile.

She always says with gratitude: "Adani hospital provides very good service with lots of care and love. Thanks to Adani for giving me new life with self-respect.





"I AM SPECIALLY BLESSED NOT DISABLED!!!"

Myself Naresh Maheshwari 13 years old boy resident of village Baroi, 3 Kms Distant from Mundra. I am physically disabled since birth. My parents are working as a Labour, and can not take me for treatment or physiotherapy. My panchavat leader got news that for disable children physiotherapy treatment is available at Adani hospital. I started for the same and got very good results after regular treatment and exercises suggested by orthopedic doctor and physiotherapist. Now I can walk with help of stick, I am really thankful to Adani foundation for great help.

Healthcare at Door step!

Recently our primary health services are availed to 29 villages through the medium of mobile medical van. As many as 121 types of medicines are available in it. These services are liked by the neonle on a large scale. It has turned out like a boon for women and children as the service is availed at door - step. Bhorara is a village approximately 20 km away from Mundra wherein resides Krishna Maheshwari who was financially, health-wise and socially unstable until she availed help from AF at Mundra. She settled in Bhorara 5 years ago when she got married, she suffered from Abscess and Skin

Our Medical officer of Mobile Health Care Unit helped her a lot. He regularly went her home to change bandages and for dressing of abscess. Now she is completely alright and able to move and walk. Her blessings to Adani Foundation in her worlds " Due to Adani Foundation Medical Van I got fast relief. Doctor take care like my own family



Visitors

- · Mr. Michael Stephen, Mr. David Moor & Ms. Allison Joyce, Journalist Team from Australia along with MR. Jevakumar Janakarai (CEO Australia Port) visited Juna bandar for Adani Foundation Activity & Discussion with Fisher folk Group.
- Visit of Mr. Naren Karunakaran-The Economics Times on 28th June, 2016-visited Luni bandar and discussed with local fisherman about Mangrove plantation work at Luni site. He also visited Juna handar & Discussed with Fisher folk Group for activities of CSR by Adani Foundation
- · Visit of Mr. Sudhakar B.- Head HR Energy Business- visited at Junabadar for Adani Foundation Activity & dissuasion with Fisher folk Group.
- · Visit of auditors of OeEB Bank for review of CSR Activities at Juna Bandar, Presentation and information sharing was arranged at Adani House.



Appreciations Letters



श्री लु॰ प्राथमिड शाजा नं.२०

Sarber alver-3 Date. 5/11/2

कार्यों का का स्थापना का पार्ट के हैं, कार्यों काराक कापना की वाहित वाहित कारान कारान हैंदे । दि विकासी की विकास पार्ट है देकारों कार्य कार्य की कार्य पार्ट हैंदे कार्य कार्य कार्य की कार्य हैंदिक हैंद्राल कार्य कार्य कार्य fellengunge and since the morning interferent संदर्भ देवम संक्रमा उदयामा स्टामी करण काला पहिला धनी है कालाकों बालाई case sign strans and proper can can can say a grand strans and say and

wered affection, ye see

सी सुरू पे. प्राथमित सूप शाला तं. २०

date some dem de miles place stade some po-191 Principale stales som dem de de de dem esse sont gil done dad de dend glissom der (A) des som som filmissed

and assert wood and if it send all rested deleters-up of teres dy usta ubise sinde name go no ; sué mande planticiel élise ever son is boost schoo booss by boost below under from norm blob on loss is and in hard of \$5 to sale \$. I are not also are seend and not add add on some adults are of all it out the set all should willed and of the per prior on word some....

'at sound fishing out want under non - are

(al see from views formielle votes)

ed sweed, Barelevel- syr - sentimed at every recee)



your and need als all gett all sugar on the fire the second second of second of Release some today or the contract and the meles berries begin end

भारतीय डिसान संघ &

(recover new orthogy) (The series that

ર્યા પૈદા ત્રાં ગૌત શાળા inter went money courted states "Katerum a exact on our ann stilling વર્ષ - ૨૦૧૩-૧૦ આદે હાલાદાને જિલ્લા. પાતી જેવ , શિલાપોલી કરા જ ૧૯૦ નેલ De winter seen area of you ge ZONI . ZIDITLE DIGHT , CART ZHON , THEF-अगामान्य, इ अम्म नुवाददाना नी अगामा પરિદાર સામાં સમારાના ખુબ ખુબ

of gar in the time.

બ્લોક રિસોર્સ સેન્ટર – મંદરા

અદાવી કાઉન્ડેસન દ્વારા દર વર્ષે કન્યાકેળવાડી શાળા પ્રવેશોત્સવ અંતર્ગત -૧માં પ્રવેશ પાલનાબંદાજે ૨૧૦૦ જેવી સંવધિક કીટ લેગ મહિન મંદરા તાલકાની તમામ પ્રાથમિક શાળાઓને મળેલ છે જે બદલ અમો આપની સંસ્થા the property for



નખત્રાણા તાલુકાનાં લક્ષ્મીપર (તરા) ઉપરાંતના સાત ગામ માટે યોજાયેલા મેડિકલ કેમ્પમાં ઊમટેલા દરીઓની તસવીર

લક્ષ્મીપર (તરા) ગામે ચોજાચેલા મેડિકલ કેમ્પમાં ૩૦૦ દર્દી આવ્યા

્ર : અંદાથી સાથ સહકાર આપ્યો હતો. ભ્રાં કેમ્પને સંકંબ બનાવવા પાલી કાઉન્ડેશનના

લેલ જેલા જાય કોન્સના જાય માં દેવા જેલા તે કે કેલા ભાજ તાલુકાના ભુજોડી ગામ મધ્યે તે કે કેલા અમારોગ્ય જાગૃતિ કાર્યક્રમનું આયોજન **પ્ર** ઝદાણી ફાઉન્ડશેન લારા દ્યો. હથી ૧૨ના ૩૩ વિદ્યાર્થીઓને શિષ્યવૃત્તિના સ્ટ્રે^હ



વણીમાં માછીમાર સમદાયના છાત્રોને ઉચ્ચ અભ્યાસ માટે શિષ્યવિત અપાઇ

વુંકરા, તા ૨૮: માછીમાર અલીમામદ સર્વેલ મેન ઓક પ્ર આગળ હતા. માછીમાર આગળ તાની, સદાલી પરિવાદ ઉલ્લંત છે. દેવા અગા મેને અને માને અને પ્રસાનનો સ્વાર્ગિક સ્વાર્ગિ

्या व चुन्य स्थापा चनक व्याक्त स्याक्त स्थापा चनक व्याक्त स्थापा चनक व्याक्त स्थापा चनक व्याक्त ફાઉ. ના આયોજનમાં ४४ टीम लोडाई

ાવ, કારાયું, જુદ્ર માટે અને જાઈ કર્યું કરે કરો હતી. તેને અને લાં લા હતો. એ કરો હતી. તેને અને લાં લા હતો. અને હતો અને હતો. તેની અને હતો. તેની અને હતો અને હતો. તેની અને હતો અને હતો. તેની અને હતો. તેન

૨૦૦ દર્દીઓનું બ્લડ પ્રેશર તથા ડાયાબિટીશનું ચેક્અપ

ww. તા.૧૨ તથા પ્રયાબિટીસનું ચેકઅપ કરાયું :





Adani Foundation, Mundra CSR Budget Utilization 2016-17								
	Program		Expenditure	Expenditure	Total Expenditure			
Sr. No.		Budget 2016-17	Apr.16 to Sept.16	Oct.16 to Mar.17	2016-17			
A.	Admin Expense	136.44	62.54	60.76	123.30			
В.	Education							
(i)	Education Initiative	49.40	12.28	29.22	41.50			
(ii)	Adani Vidya Mandir-Bhadreshwar	125.78	46.19	59.24	105.43			
(iii)	Shanti Vihar (Project Udaan)	303.26	109.53	186.63	296.16			
	Sub Total	478.44	168.00	275.09	443.09			
C.	Community Health	271.18	62.37	181.01	243.38			
D.	Sustainable Livelihood Development	240.90	117.97	102.01	219.98			
E.	Rural Infrastructure Development	408.24	105.30	285.78	391.08			
		4555						
	GRAND TOTAL	1535.20	516.18	904.65	1420.83			

Annexure - 4



Recognised by MoEF, New Delhi Under Sec. 12 of Environmental (Protection) Act-1986

"HALF YEARLY ENVIRONMENTAL MONITORING REPORT"

FOR



ADANI PORTS AND SPECIAL ECONOMIC ZONE LIMITED TAL: MUNDRA, KUTCH, MUNDRA – 370 421

MONITORING PERIOD: OCTOBER 2016 TO MARCH 2017

PREPARED BY:



POLLUCON LABORATORIES PVT.LTD.
544, BELGIUM TOWERS, RING ROAD, SURAT – 395 003
PHONE/FAX – (+91 261) 2455 751, 2601 106, 2601 224.
E-mail: pollucon@gmail.com web: www.polluconlab.com

T 0820 - 821

ISO 9001:2008

ISO 14001:2004

OHSAS 18001:2007



Recognised by MoEF. New Delhi Under Sec. 12 of Environmental (Protection) Act-1986

MARINE WATER MONITORING SUMMARY REPORT

RESULTS OF MARINE WATER [M1 LEFT SIDE OF BOCHA CREEK - N 22°45'183" E 069°43'241"]

SR.	TEST		ОСТОВІ	ER 2016	NOVEMB	ER 2016	DECEMB	ER 2016	JANUAF	RY 2017	FEBRUA	RY 2017	MARCH	ł 2017	
NO.	PARAMETERS	UNIT	SURFACE	воттом	SURFACE	воттом	TEST METHOD								
1	pН		8.06	8.17	8.15	8.26	8.02	8.19	7.86	7.89	8.08	8.26	8.10	8.18	IS3025(P11)83Re.02
2	Temperature	°C	30	29	28	27	29	30	30	29	28	30	30	29	IS3025(P9)84Re.02
3	Total Suspended Solids	mg/L	22	20	30	38	14	18	20	24	30	22	16	22	IS3025(P17)84Re.02
4	BOD (3 Days @ 27 °C)	mg/L	6.8	8.6	4.0	5.0	BDL*	BDL*	6.0	7.0	8.6	6.8	5.0	6.0	IS 3025 (P44)1993Re.03Editi on2.1
5	Dissolved Oxygen	mg/L	5.4	5.0	5.8	4.4	5.6	5.0	5.6	4.8	5.6	8.0	5.40	4.80	IS3025(P38)89Re.99
6	Salinity	ppt	40.58	41.2	41.6	42.1	41.2	41.17	39.46	40.18	42.2	40.6	40.66	41.58	APHA (22 nd Edi) 2550 B
7	Oil & Grease	mg/L	BDL*	BDL*	APHA(22 nd Edi)5520 D										
8	Nitrate as NO₃	mg/L	0.667	0.731	0.382	0.505	0.536	0.757	0.453	0.83	0.672	0.732	0.605	0.711	IS3025(P34)88
9	Nitrite as NO ₂	mg/L	0.059	0.074	0.061	0.073	0.030	0.070	0.035	0.062	0.669	0.072	0.055	0.069	IS3025(P34)88 NEDA
10	Ammonical Nitrogen as NH ₃	mg/L	0.718	0.873	1.12	1.19	0.919	0.881	0.595	0.671	0.734	0.881	0.727	0.302	IS3025(P34)88Cla.2.
11	Phosphates as PO ₄	mg/L	0.093	0.102	0.935	1.24	1.16	0.836	1.35	1.88	0.093	0.103	0.111	0.133	APHA(22 nd Edi) 4500 C
12	Total Nitrogen	mg/L	1.444	1.678	1.563	1.769	1.485	1.708	1.083	1.563	2.07	1.685	1.387	1.582	IS3025(P34)88
13	Petroleum Hydrocarbon	mg/L	14	BDL*	18	BDL*	BDL*	BDL*	11	BDL*	18	BDL*	BDL*	BDL*	PLPL-TPH
14	Total Dissolved Solids	mg/L	50010	50670	47801	48260	48593	50560	48460	48990	50020	56780	48180	48590	IS3025(P16)84Re.02
15	COD	mg/L	25	36	16	20	19	38	16	18	20	25	16	20	APHA(22 nd Edi) 5520-D Open Reflux
16	Oxidisable Particular Organic Carbon	%	0.64	0.44	0.44	0.32	0.6	0.48	0.84	0.36	0.68	0.48	0.38	0.40	SOP – PLPL - 07
Α	Flora and Fauna	6/1													
17	Primary productivity	mgC/L /day	2.13	0.563	2.13	0.563	1.46	0.09	1.35	0.225	1.66	0.33	1.125	0.203	APHA (22nd Edi) 10200-J
В	Phytoplankton														ADHA (DONGER:)
18.1	Chlorophyll	mg/m³	1.629	0.454	1.62	0.454	1.46	0.32	2.93	0.641	1.65	0.481	1.896	0.320	APHA (22 nd Edi) 10200-H



H. T. Shah Lab Manager



Jestin



				Recogn	ised by Mol	EF. New De	lhi Under S	ec. 12 of E	nvironment	tal (Protecti	on) Act-198	36			
18.2 Ph	haeophytin	mg/m ³	0.576	1.50	0.57	1.5	0.41	1.73	0.838	3.47	2.12	3.63	0.421	1.810	APHA (22 nd Edi) 10200-H
18.3 Ce	ell Count	Unit x 10 ³ /L	168	59.47	178	16	121	8.0	242	16	121	8.0	36	24	APHA (22 nd Edi) 10200-H
18.4 aı	Name of Group Number and name of group species of each group		Bacillarioph yceae Navicula sp. Cymbella sp. Melosira sp. Coscinodisc us sp. Skeletonem a sp. Thallasione ma sp. Nitzschia sp. Cheatocero us sp. Gyrosigma sp	Bacillarioph yceae Fragillaria sp. Melosira sp. Nitzschia sp	Bacillarioph yceae Coscinodisc us sp. Gyrosigma sp. Pleurosigm a sp. Amphora sp. Skeletonem a sp. Amphora sp. Cymbella sp. Navicula sp. Nitzschia sp. Thallasiosir a sp. Synedra sp.	Bacillarioph yceae Fragillaria sp. Melosira sp. Pinnularia sp. Nitzschia sp	Asterionella sp. Biddulphia sp. Cyclotella sp. Navicula sp. Nitzschia sp. Coscinodisc us sp. Krill	Fragillaria sp. Naviculla Synedra 	Bacillarioph yceae Navicula sp. Asterionella sp. Skeletonem a sp. Thallasiosir a sp. Fragillaria sp. Coscinodisc us sp. Cyclotella sp. Synedra sp. Green algae Ulothrix sp. Cyanophyc eae Lyngbya sp.	Bacillarioph yceae Fragillaria sp. Melosira sp. Nitzschia sp	Bacillarioph yceae Navicula sp. Cymbella sp. Melosira sp. Coscinodisc us sp. Skeletonem a sp. Thallasiosir a sp. Nitzschia sp. Cheatocero us sp. Gyrosigma sp	Bacillarioph yceae Fragillaria sp. Melosira sp. Nitzschia sp	Bacillarioph yceae Nitzschia sp. Rhizosoleni a sp. Navicula sp. Asterionella sp. Cymbella sp. Synedra sp. Green Algae Pandorina sp. Pediastrum sp. Ulothrix sp. Cynophyc eae Oscillatoria sp.	Bacillarioph yceae Navicula sp. Fragillaria sp. Pinnularia sp. Biddulphia sp. Green Algae Ulothrix sp. Cyanophyc eae Oscillatoria sp. Spirulina sp	APHA (22 nd Edi) 10200-H
	Cooplanktons Abundance														APHA (22 nd Edi)
19.1	(Population)	no/m²	180	50	225	13	180	10	225	13	180	10	170	30	10200-G
19.2 aı	Name of Group Number and name of group species of each group		Ostracodes Polychaete worms Mysids Decapods Amphipods	Foraminifer ans Ctenophore S 	Polychaete s Nematodes Ctenophore s Bivalves Mysids	Nematodes	Gestropods Isopods Decapods Nematodes	Copepods	Copepods Polychaete worms Crustacean s Bivalves Mysids	Gastropods	Ostracods Polychaete worms Mysids Decapods Amphipods	Foraminifer ans 	Gastropods Isopods Decapods Krill Namatodes Molluscans Copepods	Copepods Polychaete worms Crustacean S	APHA (22 nd Edi) 10200-G
19.3	Total Biomass	ml/100	162	41	143	5.20	112	1.50	212	2.44	153	1.85	102	10.4	APHA (22 nd Edi)



H. T. Shah Lab Manager



Jesisin



Recognized by Mol	F New Delhi Under Sec	12 of Environmental	(Protection) Act-1086

		m^3													10200-G
D	Microbiological Para	meters													
20.1	Total Bacterial Count	CFU/ml	1860	1570	1610	1420	1130	1580	1520	1170	1840	1560	1520	1390	IS 5402:2002
20.2	Total Coliform	/ml	Absent	APHA(22 nd Edi)9221- D											
20.3	Ecoli	/ml	Absent	IS:1622:1981Edi.2.4 (2003-05)											
20.4	Enterococcus	/ml	Absent	IS: 15186:2002											
20.5	Salmonella	/ml	Absent	IS: 5887 (P-3)											
20.6	Shigella	/ml	Absent	IS: 1887 (P-7)											
20.7	Vibrio	/ml	Absent	IS: 5887 (P-5)											



H. T. Shah Lab Manager



Amin



Recognised by MoEF. New Delhi Under Sec. 12 of Environmental (Protection) Act-1986

RESULTS OF SEDIMENT ANALYSIS [M1 LEFT SIDE OF BOCHA CREEK - N 22°45'183" E 069°43'241"]

SR.	TECT DADAMETERS	LINITE	OCTOBER 2016	NOVEMBER 2016	DECEMBER 2016	JANUARY 2017	FEBRUARY 2017	MARCH 2017	TEST METUOD
NO.	TEST PARAMETERS	UNIT	SEDIMENT	SEDIMENT	SEDIMENT	SEDIMENT	SEDIMENT	SEDIMENT	TEST METHOD
1	Organic Matter	%	0.629	0.619	0.347	0.539	0.619	0.498	FCO:2007
2	Phosphorus as P	mg/kg	147	210	145	142	143	137	APHA(22 nd Edi) 4500 C
3	Texture		Sandy Loam	Sandy Loam	Sandy Loam	Sandy Loam	Sandy Loam	Sandy Loam	
4	Petroleum Hydrocarbon	mg/kg	BDL*	BDL*	BDL*	BDL*	BDL*	BDL*	PLPL-TPH
5	Heavy Metals								
5.1	Aluminum as Al	%	5.48	4.89	4.99	5.05	5.45	5.15	AAS APHA 3111 B
5.2	Total Chromium as Cr ⁺³	mg/kg	190	239	188	179	191	169	AAS 3111B
5.3	Manganese as Mn	mg/kg	869	599	788	700	859	731	AAS APHA 3111 B
5.4	Iron as Fe	%	2.17	2.09	2.6	4.13	2.12	3.65	AAS APHA(22 nd Edi)3111 B
5.5	Nickel as Ni	mg/kg	53.98	68.17	57.63	53.75	53.64	54.6	AAS APHA(22 nd Edi)3111 B
5.6	Copper as Cu	mg/kg	30.02	41.89	37.97	36.49	29.99	34.35	AAS APHA(22 nd Edi)3111 B
5.7	Zinc as Zn	mg/kg	143	196	142	133	143	129	AAS APHA(22 nd Edi)3111 B
5.8	Lead as Pb	mg/kg	1.19	1.17	1.13	1.55	1.19	1.42	AAS APHA(22 nd Edi)3111 B
5.9	Mercury as Hg	mg/kg	BDL*	BDL*	BDL*	BDL*	BDL*	BDL*	AAS APHA- 3112 B
6	Benthic Organisms								
6.1	Macrobenthos		Isopods Echinoderms Mysids	Mysids Echinoderms	Isopods Decapods	Polychaete worms Bivalves 	Isopods Polychaete worms 	Crabs Anthozoans Isopodes Decapodes	APHA (22 nd Edi) 10500-C
6.2	MeioBenthos		Nematodes Foraminiferans 	Nematodes Foraminiferans 	Copepods Foraminiferans 	Nematodes 	Nematodes Foraminiferans	Copepodes Foraminiferans	АРНА (22 nd Edi) 10500-С
6.3	Population	no/m2	205	377	288	377	238	288	APHA (22 nd Edi) 10500-C



H. T. Shah Lab Manager



Jestin



Recognised by MoEF. New Delhi Under Sec. 12 of Environmental (Protection) Act-1986

RESULTS OF MARINE WATER [M2 MOUTH OF BOCHA & NAVINAL CREEK - N 22°44'239" E 069°43'757"]

SR.	TEST PARAMETERS	UNIT	ОСТОВЕ	R 2016	NOVEMB	ER 2016	DECEMB	ER 2016	JANUAF	RY 2017	FEBRUA	RY 2017	MARCH	1 2017	TEST
NO.	IESI PAKAMETEKS	ONTI	SURFACE	воттом	SURFACE	воттом	SURFACE	воттом	SURFACE	воттом	SURFACE	воттом	SURFACE	BOTTOM	METHOD
1	pН		8.17	8.23	8.08	8.24	8.18	8.29	7.75	7.9	8.14	8.22	8.19	8.26	IS3025(P11)83R e.02
2	Temperature	°C	29	28	29	27	29	28	29	28	30	27	31	30	IS3025(P9)84Re .02
3	Total Suspended Solids	mg/L	22	28	31	39	22	26	22	32	31	26	28	24	IS3025(P17)84R e.02
4	BOD (3 Days @ 27 °C)	mg/L	5.4	4.2	3.0	8.0	4.0	6.0	6.0	5.0	5.6	4.6	4.0	6.0	IS 3025 (P44)1993Re.03 Edition2.1
5	Dissolved Oxygen	mg/L	5.4	4.8	5.7	5.2	5.4	4.8	5.0	4.6	5.2	4.4	5.40	5.00	IS3025(P38)89R e.99
6	Salinity	ppt	40.63	41.53	39.1	39.8	40.96	41.76	41.6	42.6	40.62	41.56	42.00	43.10	APHA (22 nd Edi) 2550 B
7	Oil & Grease	mg/L	BDL*	BDL*	BDL*	BDL*	BDL*	BDL*	BDL*	BDL*	BDL*	BDL*	BDL*	BDL*	APHA(22 nd Edi)5 520D
8	Nitrate as NO₃	mg/L	0.541	0.753	0.367	0.474	0.552	0.757	0.453	0.664	0.538	0.762	0.670	0.880	IS3025(P34)88
9	Nitrite as NO ₂	mg/L	0.06	0.042	0.027	0.043	0.061	0.04	0.025	0.053	0.080	0.046	0.068	0.049	IS3025(P34)88 NEDA
10	Ammonical Nitrogen as NH₃	mg/L	0.355	0.464	0.523	0.0616	0.337	0.468	0.479	0.537	0.367	0.477	0.420	0.540	IS3025(P34)88C la.2.3
11	Phosphates as PO ₄	mg/L	0.164	0.159	0.479	0.556	0.153	0.148	0.294	0.229	0.168	0.159	0.041	0.047	APHA(22 nd Edi) 4500 C
12	Total Nitrogen	mg/L	0.956	1.259	0.917	1.133	0.95	1.265	0.957	1.254	0.958	1.285	0.158	1.469	IS3025(P34)88
13	Petroleum Hydrocarbon	mg/L	11	BDL*	8	BDL*	10	BDL*	10.6	BDL*	8.0	BDL*	10.20	BDL*	PLPL-TPH
14	Total Dissolved Solids	mg/L	48410	49340	46910	47840	49460	49990	37670	38230	48420	49320	43820	46330	IS3025(P16)84R e.02
15	COD	mg/L	18	14	12	20	16	18	18	22	20	16	14	20	APHA(22 nd Edi) 5520-D Open Reflux
16	Oxidisable Particular Organic Carbon	%	0.368	0.744	0.36	0.41	0.79	0.33	0.36	0.5	0.366	0.746	0.80	0.30	SOP - PLPL - 07
Α	Flora and Fauna														
17	Primary productivity	mgC/ L/day	1.55	0.338	1.553	0.338	1.01	0.45	1.57	0.338	1.53	0.563	1.238	0.225	APHA (22nd Edi) 10200-J
В	Phytoplankton														
18.1	Chlorophyll	mg/ m³	1.148	0.347	1.14	0.347	1.36	0.16	2.72	0.32	1.22	0.267	1.095	0.134	APHA (22 nd Edi) 10200-H
18.2	Phaeophytin	mg/ m³	1.56	1.8	1.56	1.8	1.34	1.98	2.69	3.97	4.1	4.00	1.671	1.493	APHA (22 nd Edi) 10200-H



H. T. Shah Lab Manager



Lucian



				Recognis	sed bv MoE	F. New Dell	hi Under Se	ec. 12 of En	vironmenta	al (Protectio	on) Act-198	6			
18.3	Cell Count	Unit x 10³/L	184	43	170	46	118	23	236	46	118	23	155	45	APHA (22 nd Edi) 10200-H
18.4	Name of Group Number and name of group species of each group		Bacillariop hyceae Amphipror a sp. Asterionell a sp. Cyclotella sp. Gyrosigma sp. Nitzschia sp. Navicula sp. Pinnularia sp. Rhizosolen ia sp. Dianoflagll ates Peridinize m sp	Bacillariop hyceae Melosira sp. Fragillaria sp. Nitzschia sp	Bacillariop hyceae Navicula sp. Nitzschia sp. Coscinodis cus sp. Tabellaria sp. Skeletone ma sp. Melosira sp. Cyclotella sp. Pinnularia sp. Fragillaria sp. Fragillaria sp	Bacillariop hyceae Fragillaria sp. Nitzschia sp. Melosira sp. Synedra sp. 	Naviculle Synedra Gyrosigma Coscinodis cus Asterionell a Melrsia Syrirella Skeletone mel Certaium	Naviculle Nitishia 	Bacillariop hyceae Navicula sp. Nitzschia sp. Biddulphia sp. Fragillaria sp. Thallasiosi ra sp. Coscinodis cus sp. Cyclotella sp. Melosira sp. Synedra sp	Bacillariop hyceae Synedra sp. Navicula sp. Melosira sp	Bacillariop hyceae Amphipror a sp. Asterionell a sp. Cyclotella sp. Gyrosigma sp. Nitzschia sp. Navicula sp. Pinnularia sp. Rhizosolen ia sp	Bacillarioph yceae Melosira sp. Fragillaria sp. Nitzschia sp	Bacillariop hyceae Navicula sp. Synedra sp. Coscinodis cus sp. Asterionell a sp. Gyrosigma sp. Cocconeis sp. Pinnularia sp. Green Algae Pandorina sp. Chlorella sp.	Bacillariop hyceae Navicula sp. Fragillaria sp. Gyrosigm a sp. Pinnularia sp. Cyanophy ceae Lyngbya sp. Oscillatori a sp.	АРНА (22 nd Edi) 10200-Н
С	Zooplanktons														
19.1	Abundance (Population)	no/m	210	50	263	50	210	40	263	50	210	40	320	100	APHA (22 nd Edi) 10200-G



H. T. Shah Lab Manager



Imin

Dr. ArunBajpai Lab Manager (Q)



Recognised by MoEF. New Delhi Under Sec. 12 of Environmental (Protection) Act-1986

19.2	Name of Group Number and name of group species of each group		Isopods Bivalves Polychaete worms Fish eggs Brachiopod S Copepods	Polychaete worms Decapods Molluscans 	Copepods Decapods Polychaete S Gastropods	Decapods Gastropods 	Copepods Nematedoe s Polycleate Cnstaeen Foraminifer us	Nematodes Cnstaeen 	Bivalves Gastropods Nematodes Krill Fish egg	Decapods Copepods Bivalves 	Isopods Bivalves Polychaete worms Fish egg Brachiopod S Copepods	Polychaete worms Decapods Molluscans 	Crustacean s Copepods Krill Polychaete worms Decapods	Gastropods Polychaete worms	АРНА (22 nd Edi) 10200-G
19.3	Total Biomass	ml/10 0 m ³	132	29.87	135	32	119	1.32	203	1.56	143	1.52	59	6.0	APHA (22 nd Edi) 10200-G
D	Microbiological Param	eters													
20.1	Total Bacterial Count	CFU/ml	1810	1420	1640	1450	1810	1480	1830	1460	1820	1440	1670	1470	IS 5402:2002
20.2	Total Coliform	/ml	Absent	Absent	Absent	Absent	Absent	Absent	Absent	Absent	Absent	Absent	Absent	Absent	APHA(22 nd Edi)9 221-D
20.3	Ecoli	/ml	Absent	Absent	Absent	Absent	Absent	Absent	Absent	Absent	Absent	Absent	Absent	Absent	IS:1622:1981Ed i.2.4(2003-05)
20.4	Enterococcus	/ml	Absent	Absent	Absent	Absent	Absent	Absent	Absent	Absent	Absent	Absent	Absent	Absent	IS: 15186 :2002
20.5	Salmonella	/ml	Absent	Absent	Absent	Absent	Absent	Absent	Absent	Absent	Absent	Absent	Absent	Absent	IS: 5887 (P-3)
20.6	Shigella	/ml	Absent	Absent	Absent	Absent	Absent	Absent	Absent	Absent	Absent	Absent	Absent	Absent	IS: 1887 (P-7)
20.7	Vibrio	/ml	Absent	Absent	Absent	Absent	Absent	Absent	Absent	Absent	Absent	Absent	Absent	Absent	IS: 5887 (P-5)



H. T. Shah Lab Manager



Lucian



Recognised by MoEF. New Delhi Under Sec. 12 of Environmental (Protection) Act-1986

RESULTS OF SEDIMENT ANALYSIS [M2 MOUTH OF BOCHA & NAVINAL CREEK - N 22°44'239" E 069°43'757"]

SR.	TECT DADAMETERS	HAITT	OCTOBER 2016	NOVEMBER 2016	DECEMBER 2016	JANUARY 2017	FEBRUARY 2017	MARCH 2017	TEST METHOD
NO.	TEST PARAMETERS	UNIT	SEDIMENT	SEDIMENT	SEDIMENT	SEDIMENT	SEDIMENT	SEDIMENT	IESI METHOD
1	Organic Matter	%	0.586	0.483	0.680	0.598	0.556	0.670	FCO:2007
2	Phosphorus as P	mg/kg	169	171	173	156	168	1.57	APHA(22 nd Edi) 4500 C
3	Texture		Sandy Loam	Sandy Loam	Sandy Loam	Sandy Loam	Sandy Loam	Sandy Loam	
4	Petroleum Hydrocarbon	mg/kg	BDL*	BDL*	BDL*	BDL*	BDL*	BDL*	PLPL-TPH
5	Heavy Metals								
5.1	Aluminum as Al	%	5.29	5.09	5.3	5.16	5.26	5.21	AAS APHA 3111 B
5.2	Total Chromium as Cr+3	mg/kg	134	95.8	139	147	136	145	AAS 3111B
5.3	Manganese as Mn	mg/kg	712	755	709	669	714	807	AAS APHA 3111 B
5.4	Iron as Fe	%	2.31	2.04	2.32	2.17	2.34	2.07	AAS APHA(22 nd Edi)3111 B
5.5	Nickel as Ni	mg/kg	37.83	49.26	39.36	30.54	37.86	36.64	AAS APHA(22 nd Edi)3111 B
5.6	Copper as Cu	mg/kg	102	69.39	111	72.87	106	80.91	AAS APHA(22 nd Edi)3111 B
5.7	Zinc as Zn	mg/kg	135	171	145	127	138	119	AAS APHA(22 nd Edi)3111 B
5.8	Lead as Pb	mg/kg	1.32	1.1	1.26	1.2	1.36	1.11	AAS APHA(22 nd Edi)3111 B
5.9	Mercury as Hg	mg/kg	BDL*	BDL*	BDL*	BDL*	BDL*	BDL*	AAS APHA- 3112 B
6	Benthic Organisms								
6.1	Macrobenthos		Amphipods Isopods 	Isopods Mysids Copepods	Bivalves Amphipods Copepods	Polychaete worms Decapods Mysids	Amphipods Isopods 	Echinoderms Polychaete worms Isopods	АРНА (22 nd Edi) 10500-С
6.2	MeioBenthos		Copepods Bryozoans 		Copepods	Brachiopods Copepods	Copepods Bryozoans	Foraminiferans Nematodes Copepods	АРНА (22 nd Edi) 10500-С
6.3	Population	no/m²	137	252	192	252	159	433	APHA (22 nd Edi) 10500-C

- O-D

H. T. Shah Lab Manager



Lesian



Recognised by MoEF. New Delhi Under Sec. 12 of Environmental (Protection) Act-1986

RESULTS OF MARINE WATER [M3 EAST OF BOCHAISLAND - N 22°46'530" E 069°41'690"]

SR.	TEST PARAMETERS	UNIT	ОСТОВЕ	R 2016	NOVEMB	ER 2016	DECEMB	ER 2016	JANUAF	RY 2017	FEBRUA	RY 2017	MARCI	H 2017	TEST METHOD
NO.	ILSI PARAPILILAS	OINTI	SURFACE	BOTTOM	SURFACE	воттом	SURFACE	воттом	SURFACE	BOTTOM	SURFACE	воттом	SURFACE	воттом	
1	pН		7.56	8.01	7.90	8.18	7.76	7.87	7.88	7.85	7.54	8.02	7.76	8.01	IS3025(P11)83Re. 02
2	Temperature	°C	30	29	29	29	29	28	29	28	29	30	29	28	IS3025(P9)84Re.0 2
3	Total Suspended Solids	mg/L	20	24	38	47	24	25	26	30	38	20	24	30	IS3025(P17)84Re. 02
4	BOD (3 Days @ 27°C)	mg/L	5.6	8.0	3.0	5.0	BDL*	10	8.0	10	5.8	6.0	6.0	7.0	IS 3025 (P44)1993Re.03Ed ition2.1
5	Dissolved Oxygen	mg/L	5.32	4.58	5.80	4.40	5.64	4.80	5.40	4.80	5.34	4.54	5.64	4.62	IS3025(P38)89Re. 99
6	Salinity	ppt	42.76	43.08	42.8	43.2	41.72	42.8	40.8	41.6	44.72	43.06	41.72	42.96	APHA (22 nd Edi) 2550 B
7	Oil & Grease	mg/L	BDL*	BDL*	BDL*	BDL*	BDL*	BDL*	BDL*	BDL*	BDL*	BDL*	BDL*	BDL*	APHA(22 nd Edi)552 0D
8	Nitrate as NO₃	mg/L	0.311	0.413	0.3	0.36	0.331	0.41	0.573	0.664	0.314	0.418	0.317	0.438	IS3025(P34)88
9	Nitrite as NO ₂	mg/L	0.018	0.026	0.054	0.063	0.041	0.027	0.027	0.035	0.014	0.023	0.015	0.270	IS3025(P34)88 NEDA
10	Ammonical Nitrogen as NH ₃	mg/L	0.764	0.836	0.784	0.822	0.506	0.806	0.71	0.844	0.752	0.826	0.503	0.746	IS3025(P34)88Cla .2.3
11	Phosphates as PO ₄	mg/L	0.352	0.684	0.82	0.96	0.455	1.19	0.21	0.388	0.351	0.68	0.457	0.719	APHA(22 nd Edi) 4500 C
12	Total Nitrogen	mg/L	1.093	1.275	1.138	1.245	0.851	1.24	1.31	1.543	1.08	1.267	0.836	1.011	IS3025(P34)88
13	Petroleum Hydrocarbon	mg/L	14	BDL*	14	BDL*	BDL*	BDL*	10.6	BDL*	16	BDL*	BDL*	BDL*	PLPL-TPH
14	Total Dissolved Solids	mg/L	51470	51990	51960	52360	50150	51340	47550	48230	51420	51980	50150	51690	IS3025(P16)84Re. 02
15	COD	mg/L	20	29	14	18	20	28	26	30	14	18	20	22	APHA(22 nd Edi) 5520-D Open Reflux
16	Oxidisable Particular Organic Carbon	%	0.3	0.23	0.38	0.29	0.38	0.49	0.64	0.77	0.4	0.29	0.380	0.302	SOP - PLPL - 07
Α	Flora and Fauna														
17	Primary productivity	mgC/L /day	2.02	0.18	2.02	0.18	1.35	0.225	2.07	0.675	1.35	0.653	1.602	0.518	APHA (22nd Edi) 10200-J
В	Phytoplankton														
18.1	Chlorophyll	mg/m ³	1.709	0.481	1.7	0.481	1.84	0.187	3.68	0.374	2.24	0.32	2.350	0.187	APHA (22 nd Edi) 10200-H
18.2	Phaeophytin	mg/m³	0.758	1.65	0.758	1.65	0.625	1.94	1.25	3.88	2.69	3.94	0.379	2.130	APHA (22 nd Edi) 10200-H



H. T. Shah Lab Manager



Lucian



				Recognis	sed bv MoE	F. New Del	hi Under Se	ec. 12 of E	nvironment	al (Protecti	on) Act-198	6			
18.3	Cell Count	Unit x 10 ³ /L	250	24	152	38	126	19	252	38	126	19	79	22	APHA (22 nd Edi) 10200-H
18.4	Name of Group Number and name of group species of each group		Bacillarioph yceae Cyclotella sp. Coscinodisc us sp. Fragillaria sp. Melosira sp. Thallasione ma sp. Asterionella sp. Navicula sp. Pleurosigm a sp. Synedra sp	Bacillarioph yceae Synedra sp. Melosira sp. Gyrosigma sp	Bacillarioph yceae Nitzschia sp. Synedra sp. Coscinodisc us sp. Thallasione ma sp. Pinnularia sp. Gyrosigma sp. Fragillaria sp. Cyclotella sp. Navicula sp. Biddulphia sp	Bacillarioph yceae Melosira sp. Navicula sp. Nitzschia sp. Coscinodisc us sp. Decapods Bivalves	Navicula sp. Nitzschia sp. Coscinodic usus Skeletone ma sp. Melosira Thallasiosir a Synedra Fragillaria sp.	Melosira Navicula sp. Nitzschia sp. 	Bacillarioph yceae Asterionella sp. Biddulphia sp. Cheatocero us sp. Fragillaria sp. Rhizosoleni a sp. Coscinodisc us sp. Melosira sp. Gyrosigma sp. Synedra sp	Bacillarioph yceae Nitzschia sp. Fragillaria sp. Thallasiosir a sp. 	Bacillarioph yceae Cyclotella sp. Coscinodisc us sp. Fragillaria sp. Melosira sp. Thallasione ma sp. Asterionella sp. Navicula sp. Pleurosigm a sp. Synedra sp	Bacillarioph yceae Synedra sp. Melosira sp. Gyrosigma sp. 	Bacillarioph yceae Amphiprora sp. Asterionella sp. Biddulphia sp. Cocconeis sp. Pleurosigm a sp. Nitzschia sp. Thallasiosir a sp. Pinnularia sp. Green Algae Ankistrodes mus sp. Pandorina sp. Chlorella sp. Cyanophyc eae	Bacillariop hyceae Achnanthe s sp. Cocconeis sp. Navicula sp. Nitzschia sp. Pleurosig ma sp.	APHA (22 nd Edi) 10200-H
С	Zooplanktons														
19.1	Abundance (Population)	no/m²	140	20	175	25	140	30	175	38	140	30	110	50	APHA (22 nd Edi) 10200-G

- O-D

H. T. Shah Lab Manager



forción



Recognised by MoEF. New Delhi Under Sec. 12 of Environmental (Protection) Act-1986

19.2	Name of Group Number and name of group species of each group		Nematodes Rotifers Copepods Ostracods Isopods Hydrozans	Decapods Gastropods 	Nematodes Polychaete S Gastropods Isopods 	Crustacean S 	Crustacean s Fish egg Mysids Mollusca 	Nematodes Polychaete worms 	Decapods Polychaete worms Crustacean s Bivalves Foraminifer ans	Gastropods Crustacean S 	Nematodes Rotifers Copepods Ostracods Isopods Hydrozans	Decapods Gastropods 	Crustacean s Fish egg Mysids Molluscans	Polychaete worms Nematode s	APHA (22 nd Edi) 10200-G
19.3	Total Biomass	ml/100 m ³	143	12.54	126	2.3	124	1.35	213	2.35	213	2.35	93.25	33.1	APHA (22 nd Edi) 10200-G
D	Microbiological Para	meters													
20.1	Total Bacterial Count	CFU/ml	1850	1540	1570	1330	1810	1140	1750	1450	1820	1560	1810	1620	IS 5402:2002
20.2	Total Coliform	/ml	Absent	Absent	Absent	Absent	Absent	Absent	Absent	Absent	Absent	Absent	Absent	Absent	APHA(22 nd Edi)922 1-D
20.3	Ecoli	/ml	Absent	Absent	Absent	Absent	Absent	Absent	Absent	Absent	Absent	Absent	Absent	Absent	IS:1622:1981Edi.2 .4(2003-05)
20.4	Enterococcus	/ml	Absent	Absent	Absent	Absent	Absent	Absent	Absent	Absent	Absent	Absent	Absent	Absent	IS: 15186:2002
20.5	Salmonella	/ml	Absent	Absent	Absent	Absent	Absent	Absent	Absent	Absent	Absent	Absent	Absent	Absent	IS: 5887 (P-3)
20.6	Shigella	/ml	Absent	Absent	Absent	Absent	Absent	Absent	Absent	Absent	Absent	Absent	Absent	Absent	IS: 1887 (P-7)
20.7	Vibrio	/ml	Absent	Absent	Absent	Absent	Absent	Absent	Absent	Absent	Absent	Absent	Absent	Absent	IS: 5887 (P-5)



H. T. Shah Lab Manager



Amin



Recognised by MoEF. New Delhi Under Sec. 12 of Environmental (Protection) Act-1986

RESULTS OF SEDIMENT ANALYSIS [M3 RIGHT SIDE OF BOCHA CREEK - N 22°46'530" E 069°41'690"]

SR.	TECT DADAMETERS	LIBITT	OCTOBER 2016	NOVEMBER 2016	DECEMBER 2016	JANUARY 2017	FEBRUARY 2017	MARCH 2017	TECT METUOD
NO.	TEST PARAMETERS	UNIT	SEDIMENT	SEDIMENT	SEDIMENT	SEDIMENT	SEDIMENT	SEDIMENT	TEST METHOD
1	Organic Matter	%	0.535	0.620	0.514	0.539	0.569	0.501	FCO:2007
2	Phosphorus as P	mg/kg	147	198	163	157	147	163	APHA(22 nd Edi) 4500 C
3	Texture		Sandy Loam	Sandy Loam	Sandy Loam	Sandy Loam	Sandy Loam	Sandy Loam	
4	Petroleum Hydrocarbon	mg/kg	BDL*	BDL*	BDL*	BDL*	BDL*	BDL*	PLPL-TPH
5	Heavy Metals								
5.1	Aluminum as Al	%	5.35	5.25	5.22	5.17	5.31	5.23	AAS APHA 3111 B
5.2	Total Chromium as Cr ⁺³	mg/kg	142	174	150	151	145	151	AAS 3111B
5.3	Manganese as Mn	mg/kg	901	690	824	859	903	825	AAS APHA 3111 B
5.4	Iron as Fe	%	2.15	1.84	1.96	1.95	2.17	1.97	AAS APHA(22 nd Edi)3111 B
5.5	Nickel as Ni	mg/kg	48.21	58	50.49	52.92	48.25	50.52	AAS APHA(22 nd Edi)3111 B
5.6	Copper as Cu	mg/kg	35.88	30.2	32.54	35.33	35.85	32.43	AAS APHA(22 nd Edi)3111 B
5.7	Zinc as Zn	mg/kg	135	172	128	133	137	129	AAS APHA(22 nd Edi)3111 B
5.8	Lead as Pb	mg/kg	1.59	0.94	1.44	1.63	1.56	1.44	AAS APHA(22 nd Edi)3111 B
5.9	Mercury as Hg	mg/kg	BDL*	BDL*	BDL*	BDL*	BDL*	BDL*	AAS APHA- 3112 B
6	Benthic Organisms								
6.1	Macrobenthos		Polychaete worms Turbellaria 	Polychaete worms Decapods	Polychaete worms Ostracods	Bivalves Isopods 	Polychaete worms 	Polychaete worms Bivalves Anthozoans	АРНА (22 nd Edi) 10500-С
6.2	MeioBenthos		Hydrozoa Foraminiferans 	Foraminiferans Nematodes 	Nematodes Copepods 	Copepods Ostracods	Hydrozoa Foraminiferans	Foraminiferans Copepodes	АРНА (22 nd Edi) 10500-С
6.3	Population	no/m²	171	314	240	314	198	337	APHA (22 nd Edi) 10500-C

- O-D

H. T. Shah Lab Manager



Jestin



Recognised by MoEF. New Delhi Under Sec. 12 of Environmental (Protection) Act-1986

RESULTS OF MARINE WATER [M4 JUNA BANDAR N 22°47'577" E 069°43'620"]

SR.	TEST PARAMETERS	UNIT	ОСТОВІ	ER 2016	NOVEMB	ER 2016	DECEMB	ER 2016	JANUAF	RY 2017	FEBRUA	RY 2017	MARCH	1 2017	TEST
NO.	IESI PARAMETERS	ONTI	SURFACE	воттом	SURFACE	воттом	METHOD								
1	рН		7.83	8.10	8.21	8.34	7.56	7.87	7.82	7.77	7.84	8.40	8.02	8.00	IS3025(P11)83R e.02
2	Temperature	°C	30	29	28	27	29	28	30	29	28	27	29	30	IS3025(P9)84Re .02
3	Total Suspended Solids	mg/L	26	32	24	28	16	24	16	18	24	28	28	32	IS3025(P17)84R e.02
4	BOD (3 Days @ 27 °C)	mg/L	5.4	7.2	6.0	10	5.0	7.0	7.0	5.0	5.6	7.4	4.0	8.0	IS 3025 (P44)1993Re.03 Edition2.1
5	Dissolved Oxygen	mg/L	5.6	4.8	6.0	5.2	5.6	4.6	5.0	4.2	5.8	4.6	5.80	4.80	IS3025(P38)89R e.99
6	Salinity	ppt	39.74	40.92	37.20	38.2	41.64	42.36	42.6	43.2	39.76	40.94	38.40	39.10	APHA (22 nd Edi) 2550 B
7	Oil & Grease	mg/L	BDL*	BDL*	APHA(22 nd Edi)5 520D										
8	Nitrate as NO ₃	mg/L	0.353	0.386	0.413	0.566	0.789	0.852	0.453	0.528	0.538	0.388	0.384	0.222	IS3025(P34)88
9	Nitrite as NO ₂	mg/L	0.053	0.065	0.027	0.091	0.073	0.079	0.051	0.067	0.056	0.064	0.054	0.076	IS3025(P34)88 NEDA
10	Ammonical Nitrogen as NH₃	mg/L	0.673	0.763	0.896	1.10	0.618	0.618	0.729	0.806	0.679	0.771	1.010	1.290	IS3025(P34)88C la.2.3
11	Phosphates as PO ₄	mg/L	0.234	0.144	0.657	0.071	0.812	0.836	0.158	0.149	0.239	0.145	0.540	0.675	APHA(22 nd Edi) 4500 C
12	Total Nitrogen	mg/L	1.079	1.214	1.336	1.757	1.48	1.549	1.233	1.401	1.273	1.223	1.448	1.588	IS3025(P34)88
13	Petroleum Hydrocarbon	mg/L	12	BDL*	10	BDL*	10.2	BDL*	10.2	BDL*	16	BDL*	BDL*	BDL*	PLPL-TPH
14	Total Dissolved Solids	mg/L	47010	48220	44910	45840	43940	45180	49580	50120	47020	48240	45315	46173	IS3025(P16)84R e.02
15	COD	mg/L	20	29	20	28	16	22	20	24	28	28	14	24	APHA(22 nd Edi) 5520-D Open Reflux
16	Oxidisable Particular Organic Carbon	%	0.818	0.454	0.52	0.34	0.89	0.37	0.84	0.42	0.816	0.456	0.500	0.460	SOP - PLPL - 07
Α	Flora and Fauna														
17	Primary productivity	mgC/L/d ay	1.845	0.563	1.84	0.563	1.46	0.585	2.25	0.788	1.73	0.81	1.575	0.675	APHA (22nd Edi) 10200-J
В	Phytoplankton	•													
18.1	Chlorophyll	mg/m ³	1.78	0.534	1.78	0.53	1.36	0.267	2.72	0.534	1.28	0.16	1.89	0.16	APHA (22 nd Edi) 10200-H
18.2	Phaeophytin	mg/m³	1.08	1.67	1.08	1.67	1.51	1.93	3.03	3.87	4.47	4.25	0.067	1.69	APHA (22 nd Edi)



H. T. Shah Lab Manager



Justin



Recognised by MoEF. New Delhi Under Sec. 12 of Environmental (Protection) Act-1986

18.3	Cell Count	Unit x 10³/L	192	44	158	34	142	17	284	34	142	17	162	33	10200-H APHA (22 nd Edi) 10200-H
18.4	Name of Group Number and name of group species of each group		Bacillarioph yceae Biddulphia sp. Amphiprora sp. Cheatocero us sp. Navicula sp. Synedra sp. Coscinodisc us sp. Pinnularia sp. Skeletone ma sp. Rhizosoleni a sp. Dianoflagll ates Peridinizem sp. Ceratium sp	Bacillarioph yceae Thallasione ma sp. Fragillaria sp. Synedra sp. Nitzschia sp. 	Bacillarioph yceae Navicula sp. Cyclotella sp. Nitzschia sp. Coscinodisc us sp. Pinnularia sp. Melosira sp. Gyrosigma sp. Synedra sp. Asterionella	Bacillarioph yceae Navicula sp. Fragillaria sp. Melosira sp	Naviculla Biddulphia Coscinodic usus Synedra Thallasiosir a Melosira Cymebella Fragilloria Sketepnem a	Biddulphia Naviculla Nituschia 	Bacillarioph yceae Asterionella sp. Biddulphia sp. Skeletone ma sp. Rhizosoleni a sp. Cymbella sp. Thallasiosir a sp. Pinnularia sp. Navicula sp	Bacillarioph yceae Navicula sp. Fragillaria sp. Gyrosigma sp	Bacillarioph yceae Biddulphia sp. Amphiprora sp. Cheatocero us sp. Navicula sp. Synedra sp. Coscinodisc us sp. Pinnularia sp. Skeletone ma sp. Rhizosoleni a sp. Dianoflagll ates Peridinizem sp. Ceratium sp	Bacillarioph yceae Thallasione ma sp. Fragillaria sp. Synedra sp. Nitzschia sp. 	Bacillarioph yceae Asterionella sp. Coscinodisc us sp. Navicula sp. Nitzschia sp. Fragillaria sp. Surirella sp. Thallasione ma sp. Green Algae Ankistrodes mus sp. Chlorella sp. Pandorina sp. Cyanophyc eae Anabaena sp.	Bacillariop hyceae Tabellaria sp. Navicula sp. Gyrosigma sp. Coscinodis cus sp. Asterionell a sp. Cyanophy ceae Oscillatori a sp. Nostoc sp.	APHA (22 nd Edi) 10200-H
С	Zooplanktons												·		
19.1	Abundance (Population)	no/m²	200	30	250	38	190	10	238	13	190	10	267	133	APHA (22 nd Edi) 10200-G



H. T. Shah Lab Manager



Jerrien



Recognised by MoEF. New Delhi Under Sec. 12 of Environmental (Protection) Act-1986

19.2	Name of Group Number and name of group species of each group	-	Decapods Nematodes Bryozoans Polychaete worms Gastropods Copepods	Decapods Gastropods 	Polychaete worms Nematodes Mysids Isopods Fish eggs	Polychaete worms 	Lopepods Decapods Neatodes Bivalves Gestropods	Nematodes	Copepods Nematodes Krill Gastropods Crustacean S Bivalves	Nematodes	Decapods Nematodes Bryozoans Polychaete worms Gastropods Copepods	Decapods Gastropods 	Gastropods Copepods Decapods Ostracods Krill	Ctenophor es Gastropod es Krills Nemotode s	APHA (22 nd Edi) 10200-G
19.3	Total Biomass	ml/100 m ³	192	21.40	182	35	145	1.10	186	1.80	186	1.80	75	15	APHA (22 nd Edi) 10200-G
D	Microbiological Parar	neters													
20.1	Total Bacterial Count	CFU/ml	2080	1910	1760	1540	1730	1560	2020	1930	2060	1920	1850	1680	IS 5402:2002
20.2	Total Coliform	/ml	Absent	Absent	Absent	Absent	Absent	Absent	Absent	Absent	Absent	Absent	Absent	Absent	APHA(22 nd Edi)9 221-D
20.3	Ecoli	/ml	Absent	Absent	Absent	Absent	Absent	Absent	Absent	Absent	Absent	Absent	Absent	Absent	IS:1622:1981Edi .2.4(2003-05)
20.4	Enterococcus	/ml	Absent	Absent	Absent	Absent	Absent	Absent	Absent	Absent	Absent	Absent	Absent	Absent	IS: 15186 :2002
20.5	Salmonella	/ml	Absent	Absent	Absent	Absent	Absent	Absent	Absent	Absent	Absent	Absent	Absent	Absent	IS: 5887 (P-3)
20.6	Shigella	/ml	Absent	Absent	Absent	Absent	Absent	Absent	Absent	Absent	Absent	Absent	Absent	Absent	IS: 1887 (P-7)
20.7	Vibrio	/ml	Absent	Absent	Absent	Absent	Absent	Absent	Absent	Absent	Absent	Absent	Absent	Absent	IS: 5887 (P-5)



H. T. Shah Lab Manager





Dr. ArunBajpai Lab Manager (Q)



Cleaner Production / Waste Minimization Facilitator

Recognised by MoEF. New Delhi Under Sec. 12 of Environmental (Protection) Act-1986

RESULTS OF SEDIMENT ANALYSIS [M4 JUNA BANDAR N 22°47'577" E 069°43'620"]

SR.	TEST PARAMETERS	UNIT	OCTOBER 2016	NOVEMBER 2016	DECEMBER 2016	JANUARY 2017	FEBRUARY 2017	MARCH 2017	TEST METHOD
NO.		0	SEDIMENT	SEDIMENT	SEDIMENT	SEDIMENT	SEDIMENT	SEDIMENT	120111211102
1	Organic Matter	%	0.482	0.422	0.552	0.511	0.484	0.495	FCO:2007
2	Phosphorus as P	mg/kg	180	191	195	186	161	172	APHA(22 nd Edi) 4500 C
3	Texture		Sandy Loam	Sandy Loam	Sandy Loam	Sandy Loam	Sandy Loam	Sandy Loam	
4	Petroleum Hydrocarbon	mg/kg	BDL*	BDL*	BDL*	BDL*	BDL*	BDL*	PLPL-TPH
5	Heavy Metals								
5.1	Aluminum as Al	%	5.05	5.35	5.18	5.32	5.08	5.21	AAS APHA 3111 B
5.2	Total Chromium as Cr ⁺³	mg/kg	157	122	165	136	159	127	AAS 3111B
5.3	Manganese as Mn	mg/kg	881	811	791	827	884	896	AAS APHA 3111 B
5.4	Iron as Fe	%	2.73	2.23	2.03	2.05	2.76	2.33	AAS APHA(22 nd Edi)3111 B
5.5	Nickel as Ni	mg/kg	50.07	40.98	56.85	54.61	50.08	49.9	AAS APHA(22 nd Edi)3111 B
5.6	Copper as Cu	mg/kg	44.27	71.28	45.21	46.36	44.28	45.9	AAS APHA(22 nd Edi)3111 B
5.7	Zinc as Zn	mg/kg	170	191	175	173	168	179	AAS APHA(22 nd Edi)3111 B
5.8	Lead as Pb	mg/kg	1.23	1.19	1.91	1	1.26	1.94	AAS APHA(22 nd Edi)3111 B
5.9	Mercury as Hg	mg/kg	BDL*	BDL*	BDL*	BDL*	BDL*	BDL*	AAS APHA- 3112 B
6	Benthic Organisms								
6.1	Macrobenthos		Bivalves Echinoderms Krill Anthozoans	Polychaete worms 	Bivalves Isopods	Mysids Polychaete worms Decapods	Polychaete worms 	Polychaete worms Echinoderms Anthozoans	АРНА (22 nd Edi) 10500-С
6.2	MeioBenthos		Copepods Bryozoans 	Foraminiforans Gastrotriches Copepods	Loepods 	Copopods 	Copepods Ostracodes	Nemotodes Foraminiferans Hydrozoa	АРНА (22 nd Edi) 10500-С
2	Population	no/m²	308	171	240	314	198	440	APHA (22 nd Edi) 10500-C



H. T. Shah **Lab Manager**





Recognised by MoEF. New Delhi Under Sec. 12 of Environmental (Protection) Act-1986

RESULTS OF MARINE WATER [M5 TOWARDS WESTERN SIDE OF EAST PORT - N 22°46'041" E 069°47'296"]

SR.	TEST PARAMETERS	UNIT	ОСТОВЕ	R 2016	NOVEMB	ER 2016	DECEMB	ER 2016	JANUAF	RY 2017	FEBRUA	RY 2017	MARCI	1 2017	TEST
NO.	ILSI PARAPILILAS	ONTI	SURFACE	воттом	SURFACE	воттом	SURFACE	воттом	SURFACE	воттом	SURFACE	воттом	SURFACE	воттом	METHOD
1	pН		7.98	8.10	8.18	8.24	7.81	7.76	7.92	7.87	7.96	8.40	7.87	7.70	IS3025(P11)83Re .02
2	Temperature	°C	30	29	27	28	29	28	30	29	27	30	29	30	IS3025(P9)84Re. 02
3	Total Suspended Solids	mg/L	22	34	19	24	16	26	18	22	20	32	18	24	IS3025(P17)84Re .02
4	BOD (3 Days @ 27 °C)	mg/L	6.0	8.0	6.0	8.0	5.0	6.0	6.0	4.0	8.0	6.0	3.0	4.0	IS 3025 (P44)1993Re.03E dition2.1
5	Dissolved Oxygen	mg/L	5.6	4.4	5.6	4.9	5.4	4.4	5.8	4.4	5.4	4.6	5.60	4.60	IS3025(P38)89Re .99
6	Salinity	ppt	38.4	39.6	39.9	40.4	39.4	40.5	40.2	40.9	38.6	39.8	39.55	40.80	APHA (22 nd Edi) 2550 B
7	Oil & Grease	mg/L	BDL*	BDL*	BDL*	BDL*	BDL*	BDL*	BDL*	BDL*	BDL*	BDL*	0.2	BDL*	APHA(22 nd Edi)55 20D
8	Nitrate as NO₃	mg/L	0.612	0.695	0.35	0.47	0.581	0.626	0.619	0.664	0.613	0.702	0.616	0.677	IS3025(P34)88
9	Nitrite as NO ₂	mg/L	0.046	0.038	0.021	0.032	0.037	0.027	0.043	0.412	0.048	0.036	0.047	0.035	IS3025(P34)88 NEDA
10	Ammonical Nitrogen as NH ₃	mg/L	0.284	0.381	0.56	0.820	0.522	0.284	0.364	0.441	0.293	0.385	0.378	0.443	IS3025(P34)88Cl a.2.3
11	Phosphates as PO ₄	mg/L	0.063	0.081	0.14	0.19	0.72	1.34	0.093	0.112	0.065	0.084	0.247	0.137	APHA(22 nd Edi) 4500 C
12	Total Nitrogen	mg/L	1.356	1.11	0.931	1.322	1.14	0.937	1.026	1.52	0.954	1.123	1.041	1.155	IS3025(P34)88
13	Petroleum Hydrocarbon	mg/L	11	BDL*	BDL*	BDL*	11.8	BDL*	10.8	BDL*	14	BDL*	0.80	BDL*	PLPL-TPH
14	Total Dissolved Solids	mg/L	47920	48480	46500	46940	45910	47120	38440	39630	47940	48420	36800	37300	IS3025(P16)84Re .02
15	COD	mg/L	17	22	20	28	17	20	22	14	18	24	9	14	APHA(22 nd Edi) 5520-D Open Reflux
16	Oxidisable Particular Organic Carbon	%	0.56	0.44	0.32	0.28	0.36	0.24	0.54	0.4	0.58	0.46	0.560	0.420	SOP - PLPL - 07
Α	Flora and Fauna														
17	Primary productivity	mgC/L /day	1.91	0.72	1.91	0.72	2.7	0.99	2.47	0.765	1.68	0.81	1.688	0.563	APHA (22nd Edi) 10200-J
В	Phytoplankton														
18.1	Chlorophyll	mg/m³	1.89	0.614	1.89	0.614	2.56	0.374	2.56	0.534	1.76	0.374	1.362	0.294	APHA (22 nd Edi) 10200-Ḥ
18.2	Phaeophytin	mg/m³	0.964	1.660	0.964	1.660	1.69	3.88	3.15	4.02	3.95	4.18	0.806	0.959	APHA (22 nd Edi) 10200-H



H. T. Shah Lab Manager



farin



			Y-1					, ,,,,,,,,,,,,,,,,,,,,,,,,,,,,,,,,,,,,,							
				Recognia	sed by MoE	F. New Del	hi Under Se	ec. 12 of Er	nvironment	al (Protecti	on) Act-198	16			
18.3	Cell Count	Unit x 10 ³ /L	188	54	152	18	292	32	222	18	111	9.0	215	40	APHA (22 nd Edi) 10200-H
18.4	Name of Group Number and name of group species of each group		Bacillarioph yceae Skeletone ma sp. Pinnularia sp. Coscinodisc us sp. Melosira sp. Cymbella sp. Navicula sp. Nitzschia sp. Cheatocero us sp. Pleurosigm a sp	Bacillarioph yceae Pleurosigm a sp. Navicula sp. Fragillaria sp. 	Bacillarioph yceae Asterionella sp. Nitzschia sp. Cheatocero us sp. Navicula sp. Thallasiosir a sp. Biddulphia sp. Thallasiosir a sp. Fragillaria sp. Cyclotella sp	Bacillarioph yceae Navicula sp. Nitzschia sp. Fragillaria sp	Asterionella Sketetone ma Cyclotella sp. Pleurosigm a sp. Melosira Biddulphia sp. Naviculla Nituschia Microcystis	Navicula sp. Fragilloria Melosira 	Bacillarioph yceae Nitzschia sp. Melosira sp. Tabellaria sp. Asterionella sp. Pinnularia sp. Coscinodisc us sp. Navicula sp. Skeletone ma sp. Cymbella sp	Bacillarioph yceae Cyclotella sp. Nitzschia sp. Fragillaria sp	Bacillarioph yceae Asterionella sp. Biddulphia sp. Fragillaria sp. Thallasiosir a sp. Cymbella sp. Skeletone ma sp. Navicula sp. Nitzschia sp. Coscinodisc us sp	Bacillarioph yceae Coscinodisc us sp. Navicula sp. Nitzschia sp. 	Bacillarioph yceae Rhizosoleni a sp. Synedra sp. Navicula sp. Coscinodisc us sp. Skeletone ma sp. Green Algae Spirogyra sp. Pediastrum sp. Hydrodicty on sp. Desmids Cosmarium sp.	Bacillarioph yceae Nitzschia sp. Pinnularia sp. Fragillaria sp. Biddulphia sp. Cyanophyc eae Anabaena sp. Nostoc sp.	АРНА (22 nd Edi) 10200-Н
С	Zooplanktons														
19.1	Abundance (Population)	no/m²	230	70	288	75	225	50	288	75	230	60	260	60	APHA (22 nd Edi) 10200-G
19.2	Name of Group Number and name of group species of each group		Foraminifer ans Polychaete worms Ostracods Mysids Copepods Fish eggs	Polychaete s Nematodes Bivalves 	Foraminifer ans Nematodes Polychaete s Bivalves Fish egg Ostracodes	Bivalves Gastropods Mysids 	Decapods Polychaete S Mysids Bivalves Nematodes	Decapods Foraminifer ans 	Polychaete worms Crustacean s Bivalves Decapods Gastropods	Gastropods Polychaete worms 	Bivalves Isopods Decapods Crustacean S Copepods	Decapods Copepods 	Copepods Cyclops Decapods Krill Polychaete worms	Copepods Polychaete worms Ostracods	APHA (22 nd Edi) 10200-G
19.3	Total Biomass	ml/100	193	65.4	171	63	159	6.98	196	5.3	196	5.3	69	11	APHA (22 nd Edi) 10200-G



H. T. Shah Lab Manager



Jesien



Recognized by	MOFF Now	Dolhi IInder Sec	12 of Environmental	(Protection) Act-1986

		m^3													
D	Microbiological Para														
20.1	Total Bacterial Count	CFU/m I	1670	1380	1850	1600	1750	1500	1690	1370	1680	1360	1830	1630	IS 5402:2002
20.2	Total Coliform	/ml	Absent	APHA(22 nd Edi)92 21-D											
20.3	Ecoli	/ml	Absent	IS:1622:1981Edi. 2.4(2003-05)											
20.4	Enterococcus	/ml	Absent	IS: 15186:2002											
20.5	Salmonella	/ml	Absent	IS: 5887 (P-3)											
20.6	Shigella	/ml	Absent	IS: 1887 (P-7)											
20.7	Vibrio	/ml	Absent	IS: 5887 (P-5)											



H. T. Shah Lab Manager



Jesus

Dr. ArunBajpai Lab Manager (Q)



Recognised by MoEF. New Delhi Under Sec. 12 of Environmental (Protection) Act-1986

RESULTS OF SEDIMENT ANALYSIS [M5 TOWARDS WESTERN SIDE OF EAST PORT - N 22°46'041" E 069°47'296"]

SR.	TEST PARAMETERS	HAITT	OCTOBER 2016	NOVEMBER 2016	DECEMBER 2016	JANUARY 2017	FEBRUARY 2017	MARCH 2017	TEST METHOD
NO.	TEST PAKAMETERS	UNIT	SEDIMENT	SEDIMENT	SEDIMENT	SEDIMENT	SEDIMENT	SEDIMENT	TEST METHOD
1	Organic Matter	%	0.704	0.56	0.578	0.629	0.706	0.64	FCO:2007
2	Phosphorus as P	mg/kg	177	182	146	173	178	180	APHA(22 nd Edi) 4500 C
3	Texture		Sandy Loam	Sandy Loam	Sandy Loam	Sandy Loam	Sandy Loam	Sandy Loam	
4	Petroleum Hydrocarbon	mg/kg	BDL*	BDL*	BDL*	BDL*	BDL*	BDL*	PLPL-TPH
5	Heavy Metals								
5.1	Aluminum as Al	%	5.53	5.3	6.12	5.67	5.56	5.79	AAS APHA 3111 B
5.2	Total Chromium as Cr ⁺³	mg/kg	117	98	192	93.96	118	119	AAS 3111B
5.3	Manganese as Mn	mg/kg	754	620	844	695	752	729	AAS APHA 3111 B
5.4	Iron as Fe	%	2.47	2.1	3.12	2.37	2.48	2.41	AAS APHA(22 nd Edi)3111 B
5.5	Nickel as Ni	mg/kg	49.43	51.8	62.77	49.09	49.44	48.21	AAS APHA(22 nd Edi)3111 B
5.6	Copper as Cu	mg/kg	54.35	30.21	46.28	46.25	54.34	54.52	AAS APHA(22 nd Edi)3111 B
5.7	Zinc as Zn	mg/kg	163	181	186	171	166	179	AAS APHA(22 nd Edi)3111 B
5.8	Lead as Pb	mg/kg	2.18	1.38	2.02	2.18	2.16	2.02	AAS APHA(22 nd Edi)3111 B
5.9	Mercury as Hg	mg/kg	BDL*	BDL*	BDL*	BDL*	BDL*	BDL*	AAS APHA- 3112 B
6	Benthic Organisms								
6.1	Macrobenthos		Polychaete worms Echinoderms 	Bivalves Decapods	Polychaete worms Decapods	Echinoderms Decapods Mysids	Polychaete worms Bivalves 	Crabs Mysids Decapods Bivalves	АРНА (22 nd Edi) 10500- С
6.2	MeioBenthos		Nematodes Foraminiferans 	Copepods Nematodes 	Copepods Foraminiferans 	Copepods 	Nematodes Foraminiferans	Gastrotriches Ostracodes	APHA (22 nd Edi) 10500- C
6.3	Population	no/m2	240	440	377	314	278	385	APHA (22 nd Edi) 10500- C



H. T. Shah Lab Manager



Lucian



Recognised by MoEF. New Delhi Under Sec. 12 of Environmental (Protection) Act-1986

RESULTS OF MARINE WATER [M7 EAST PORT N 22°47'120" E 069°47'110"]

SR.	TEST PARAMETERS	UNIT	ОСТОВЕ	R 2016	NOVEMB	ER 2016	DECEMB	ER 2016	JANUAF	RY 2017	FEBRUA	RY 2017	MARCH	l 2017	TEST METHOD
NO.	IESI PAKAMETEKS	ONTI	SURFACE	воттом	SURFACE	воттом	SURFACE	воттом	SURFACE	воттом	SURFACE	воттом	SURFACE	воттом	
1	pН		7.91	8.10	8.15	8.35	7.97	8.18	7.90	7.81	7.92	8.20	8.10	8.18	IS3025(P11)83Re. 02
2	Temperature	°C	30	29	29	28	30	29	30	29	29	30	29	30	IS3025(P9)84Re.0 2
3	Total Suspended Solids	mg/L	16	18	16	24	18	24	18	20	18	20	18	22	IS3025(P17)84Re. 02
4	BOD (3 Days @ 27°C)	mg/L	8.0	6.4	4.0	6.0	BDL*	6.0	6.0	4.0	6.0	6.8	8.0	9.0	IS 3025 (P44)1993Re.03Ed ition2.1
5	Dissolved Oxygen	mg/L	5.6	4.8	5.8	5.2	5.0	4.8	5.2	5.0	5.8	4.6	5.60	4.80	IS3025(P38)89Re. 99
6	Salinity	ppt	39.73	40.63	37.2	37.8	38.9	39.5	38.46	39.44	39.72	40.62	38.10	39.20	APHA (22 nd Edi) 2550 B
7	Oil & Grease	mg/L	BDL*	BDL*	BDL*	BDL*	BDL*	BDL*	BDL*	BDL*	BDL*	BDL*	BDL*	BDL*	APHA(22 nd Edi)552 0D
8	Nitrate as NO ₃	mg/L	0.617	0.845	0.52	0.704	0.536	0.789	0.453	0.755	0.618	0.846	0.681	0.784	IS3025(P34)88
9	Nitrite as NO ₂	mg/L	0.066	0.052	0.047	0.031	0.031	0.025	0.022	0.024	0.066	0.054	0.063	0.050	IS3025(P34)88 NEDA
10	Ammonical Nitrogen as NH ₃	mg/L	0.196	0.337	0.411	0.616	0.393	0.412	0.211	0.364	0.198	0.338	0.295	0.554	IS3025(P34)88Cla .2.3
11	Phosphates as PO ₄	mg/L	0.+606	0.452	0.357	0.42	0.181	0.157	0.168	0.154	0.608	0.454	0.540	0.585	APHA(22 nd Edi) 4500 C
12	Total Nitrogen	mg/L	0.879	1.234	0.978	1.351	0.96	1.226	0.686	1.143	0.878	1.236	1.039	1.189	IS3025(P34)88
13	Petroleum Hydrocarbon	mg/L	10.4	BDL*	14	BDL*	BDL*	BDL*	11.2	BDL*	10.6	BDL*	1.40	BDL*	PLPL-TPH
14	Total Dissolved Solids	mg/L	44130	44720	42190	42640	46690	47650	47100	47830	44120	44710	43186	43828	IS3025(P16)84Re. 02
15	COD	mg/L	12	17	16	24	20	20	18	16	20	18	24	29	APHA(22ndEdi) 5520-D Open Reflux
16	Oxidisable Particular Organic Carbon	%	0.476	0.752	0.58	0.42	0.74	0.5	0.78	0.56	0.478	0.754	0.820	0.580	SOP - PLPL - 07
Α	Flora and Fauna														
17	Primary productivity	mgC/L /day	1.845	0.788	1.84	0.788	1.46	0.788	2.47	0.765	1.23	0.765	1.350	0.450	APHA (22nd Edi) 10200-J
В	Phytoplankton														
18.1	Chlorophyll	mg/m ³	1.97	0.614	1.97	0.614	1.60	0.187	2.563	0.534	1.440	0.427	1.682	0.107	APHA (22 nd Edi) 10200-Ḥ
18.2	Phaeophytin	mg/m³	0.155	2.09	0.155	2.09	0.529	2.52	3.15	4.02	2.82	4.99	0.598	2.02	APHA (22 nd Edi) 10200-H



H. T. Shah Lab Manager



Lucian



18.3 Cell Count Unit x 10³/L 196 52 178 30 132 15 222 18 132 Bacillarioph yceae Achnanthes sp. Bacillarioph yceae Sp. Bacillarioph yceae Nitzschia sp. Fragillaria Sp. Veae Navicula Navicula Melosira Navicula Melosira Navicula Melosira Navicula Sp. Sp. Navicula Sp. Sp. Navicula Sp. Sp. Sp. Navicula Sp. Sp. Sp. Sp. Sp. Navicula Sp.	15	15	227 Bacillarioph	29	APHA (22 nd Edi) 10200-H
yceae Bacillarioph Bacillarioph Bacillarioph Schlarioph Schlarioph Schlarioph Schlarioph Sp. Bacillarioph Sp				1	
Name of Group Number and name of group sp. Sp. Melosira Sp. Nitzschia Sp. Sp.	Bacillarioph yceae Melosira sp. Fragillaria sp	yceae Melosira sp. Fragillaria sp. Nitzschia sp. 	sp. Coscinodisc us sp. Pleurosigm a sp.	Bacillariop hyceae Navicula sp. Fragillaria sp. Tabellaria sp. Cyanophy ceae Oscillatori a sp. Nostoc sp. Green Algae Chlorella sp.	APHA (22 nd Edi) 10200-H
C Zooplanktons 19.1 Abundance no/m² 290 80 225 38 180 30 288 75 180					APHA (22 nd Edi)

no/m²

19.1

(Population)

H. T. Shah **Lab Manager**



Inin

Dr. ArunBajpai Lab Manager (Q) 10200-G



Recognised by MoEF. New Delhi Under Sec. 12 of Environmental (Protection) Act-1986

19.2	Name of Group Number and name of group species of each group		Copepods Gastropods Bivalves Foraminifer ans Amphipods Ostracods	Bivalves Melopods Nematodes 	Polychaete worms Decapods Nematodes Gastropods Isopods	Copepods Nematodes 	Coprpods Gastropods Echinoder ms Bivalves Nematodes	Foraminifer ans Crustacean s 	Copepods Gastropods Polychaete worms Decapods Mysids Foraminifer ans	Copepods Decapods 	Copepods Nematodes Polychaete worms Ostracods Mysids Isopods	Polychaete worms Foraminifer ans 	Copepods Krill Decapods Crustacean S Ostracodes	Copepods Gastropod S	АРНА (22 nd Edi) 10200-G
19.3	Total Biomass	ml/100 m ³	212	92.14	173	32	134	1.85	196	5.3	134	2.54	56	5.0	APHA (22 nd Edi) 10200-G
D	Microbiological Parar	meters													
20.1	Total Bacterial Count	CFU/ml	1860	1690	1790	1650	1780	1550	1870	1660	1880	1680	1760	1580	IS 5402:2002
20.2	Total Coliform	/ml	Absent	Absent	Absent	Absent	Absent	Absent	Absent	Absent	Absent	Absent	Absent	Absent	APHA(22 nd Edi)922 1-D
20.3	Ecoli	/ml	Absent	Absent	Absent	Absent	Absent	Absent	Absent	Absent	Absent	Absent	Absent	Absent	IS:1622:1981Edi.2 .4(2003-05)
20.4	Enterococcus	/ml	Absent	Absent	Absent	Absent	Absent	Absent	Absent	Absent	Absent	Absent	Absent	Absent	IS: 15186:2002
20.5	Salmonella	/ml	Absent	Absent	Absent	Absent	Absent	Absent	Absent	Absent	Absent	Absent	Absent	Absent	IS: 5887 (P-3)
20.6	Shigella	/ml	Absent	Absent	Absent	Absent	Absent	Absent	Absent	Absent	Absent	Absent	Absent	Absent	IS: 1887 (P-7)
20.7	Vibrio	/ml	Absent	Absent	Absent	Absent	Absent	Absent	Absent	Absent	Absent	Absent	Absent	Absent	IS: 5887 (P-5)



H. T. Shah Lab Manager



Amin

Dr. ArunBajpai Lab Manager (Q)



Recognised by MoEF. New Delhi Under Sec. 12 of Environmental (Protection) Act-1986

RESULTS OF MARINE WATER [M8 RIGHT SIDE OF BOCHA CREEK N 22°45'987" E 069°43'119"]

SR.	TEST	UNIT	ОСТОВІ	ER 2016	NOVEMB	ER 2016	DECEMB	ER 2016	JANUAF	RY 2017	FEBRUA	RY 2017	MARCI	1 2017	TEST
NO.	PARAMETERS	ONTI	SURFACE	воттом	SURFACE	воттом	METHOD								
1	pН		8.13	8.19	8.11	8.26	7.77	8.19	7.82	7.89	8.16	8.14	7.77	8.17	IS3025(P11)83Re .02
2	Temperature	°C	29	28	28	28	30	28	29	28	30	29	30	29	IS3025(P9)84Re. 02
3	Total Suspended Solids	mg/L	26	30	21	29	26	28	22	26	24	28	26	28	IS3025(P17)84Re .02
4	BOD (3 Days @ 27 °C)	mg/L	5.1	6.8	4.0	3.0	BDL*	BDL*	6.0	8.0	5.4	6.4	6.0	7.0	IS 3025 (P44)1993Re.03E dition2.1
5	Dissolved Oxygen	mg/L	5.4	4.8	5.8	4.9	5.6	4.8	5.6	4.4	5.8	4.6	5.60	4.40	IS3025(P38)89Re .99
6	Salinity	ppt	39.73	40.63	30.6	37.9	42.89	43.88	42.6	43.2	39.76	40.66	42.89	43.70	APHA (22 nd Edi) 2550 _. B
7	Oil & Grease	mg/L	BDL*	BDL*	APHA(22 nd Edi)552 0D										
8	Nitrate as NO₃	mg/L	0.438	0.503	0.22	0.44	0.410	0.663	0.302	0.422	0.44	0.508	0.391	0.485	IS3025(P34)88
9	Nitrite as NO ₂	mg/L	0.482	0.606	0.063	0.042	0.052	0.035	0.017	0.025	0.48	0.6	0.053	0.067	IS3025(P34)88 NEDA
10	Ammonical Nitrogen as NH ₃	mg/L	0.669	0.738	0.82	0.950	0.862	0.806	0.767	0.844	0.679	0.752	0.859	0.950	IS3025(P34)88Cla .2.3
11	Phosphates as PO ₄	mg/L	0.196	0.258	0.59	0.72	0.074	0.390	0.476	0.752	0.19	0.257	0.067	0.098	APHA(22 nd Edi) 4500 C
12	Total Nitrogen	mg/L	1.589	1.847	1.103	1.432	1.324	1.504	1.086	1.291	1.599	1.860	1.303	1.411	IS3025(P34)88
13	Petroleum Hydrocarbon	mg/L	10.6	BDL*	18	BDL*	10.2	BDL*	10.6	BDL*	10.8	BDL*	0.20	BDL*	PLPL-TPH
14	Total Dissolved Solids	mg/L	44550	45130	42980	43640	53820	48320	50480	51370	44520	45140	538320	54740	IS3025(P16)84Re .02
15	COD	mg/L	20	30	16	12	20	18	24	26	24	26	20	22	APHA(22 nd Edi) 5520-D Open Reflux
16	Oxidisable Particular Organic Carbon	%	0.36	0.22	0.4	0.52	0.73	0.6	0.26	0.32	0.38	0.26	0.700	0.430	SOP - PLPL - 07
Α	Flora and Fauna														
17	Primary productivity	mgC/L /day	1.08	0.563	1.08	0.563	1.32	0.698	1.12	0.675	1.08	0.81	1.463	0.113	APHA (22nd Edi) 10200-J
В	Phytoplankton	, ,													
18.1	Chlorophyll	mg/m ³	1.7	0.561	1.7	0.561	1.46	0.294	2.93	0.587	1.65	0.267	1.922	0.427	APHA (22 nd Edi) 10200-Ḥ
18.2	Phaeophytin	mg/m³	0.422	1.77	0.422	1.77	0.662	2.04	1.32	4.08	2.60	4.40	0.021	1.479	APHA (22 nd Edi) 10200-H



H. T. Shah Lab Manager



farin



Recognised by MoEF. New Delhi Under Sec. 12 of Environmental (Protection) Act-1986	
	_

18.3	Cell Count	Unit x 10³/L	183	36	170	24	136	12	272	24	136	12	202	33	APHA (22 nd Edi) 10200-H
18.4	Name of Group Number and name of group species of each group		Bacillarioph yceae Pinnularia sp. Cymbella sp. Gyrosigma sp. Fragillaria sp. Cheatocero us sp. Skeletonem a sp. Pleurosigm a sp. Melosira sp	Bacillarioph yceae Fragillaria sp. Nitzschia sp. Pinnularia sp	Bacillarioph yceae Navicula sp. Synedra sp. Coscinodisc us sp. Cyclotella sp. Gyrosigma sp. Pleurosigm a sp. Nitzschia sp. Surirella sp. Skeletonem a sp	Bacillarioph yceae Turbellaria Fragillaria sp. Navicula sp. 	Amphipods Navicula sp. Nitzschia sp. Coscinodisc us sp. Fragillaria sp. Pleurosigm a sp. Synedra Melosira	Fragillaria sp. Synedra Nitzschia sp. 	Bacillarioph yceae Biddulphia sp. Navicula sp. Nitzschia sp. Skeletonem a sp. Rhizosoleni a sp. Surirella sp. Gyrosigma sp	Bacillarioph yceae Fragillaria sp. Melosira sp. Nitzschia sp. 	Bacillarioph yceae Pinnularia sp. Cymbella sp. Gyrosigma sp. Fragillaria sp. Cheatocero us sp. Skeletonem a sp. Pleurosigm a sp. Melosira sp	Bacillarioph yceae Fragillaria sp. Nitzschia sp. Pinnularia sp. 	Bacillarioph yceae Asterionella sp. Fragillaria sp. Navicula sp. Synedra sp. Coscinodisc us sp. Oscillatoria sp. Nostoc sp. Green Algae Chlorella sp. Pediastrum sp.	Bacillarioph yceae Fragillaria sp. Navicula sp. Nitzschia sp. Gyrosigma sp. Oscillatoria sp. Desmids Closterium sp.	АРНА (22 nd Edi) 10200-Н
С	Zooplanktons														
19.1	Abundance (Population)	no/m²	240	20	300	25	240	20	300	25	240	20	240	80	APHA (22 nd Edi) 10200-G
19.2	Name of Group Number and name of group species of each group		Chaetognat hs Aerophores Nematodes Decopodes Isopods Crustacean S	Isopodes Foraminifer ans Bivalves 	Polychaete worms Nematodes Crystaleans Crastropod s Mysids	Glastropod S 	Nematodes Echinoder ms Coprpods Gastropods Mollusca	Coprpods Gastropods 	Polychaete worms Decapods Nematodes Isopods 	Gastropods	Chaetognat hes Aerophores Nematodes Decapods Isopods Crustacean S	Isopods Foraminifer ans Bivalves 	Nematodes Copepods Copepods	Polychaete worms Isopods	APHA (22 nd Edi) 10200-G
19.3	Total Biomass	ml/100	153	1.4	182	4.5	119	3.2	235	4.1	235	4.1	61.0	9.0	APHA (22 nd Edi) 10200-G

0-0

H. T. Shah Lab Manager



Persian



Recognized by Mol	F New Delhi Under Sec	12 of Environmental	(Protection) Act-1086

		m^3													
D	Microbiological Para	meters													
20.1	Total Bacterial Count	CFU/ml	1550	1230	1650	1560	1680	1460	1730	1360	1580	1280	1470	1110	IS 5402:2002
20.2	Total Coliform	/ml	Absent	APHA(22 nd Edi)922 1-D											
20.3	Ecoli	/ml	Absent	IS:1622:1981Edi. 2.4(2003-05)											
20.4	Enterococcus	/ml	Absent	IS: 15186:2002											
20.5	Salmonella	/ml	Absent	IS: 5887 (P-3)											
20.6	Shigella	/ml	Absent	IS: 1887 (P-7)											
20.7	Vibrio	/ml	Absent	IS: 5887 (P-5)											



H. T. Shah Lab Manager





Recognised by MoEF. New Delhi Under Sec. 12 of Environmental (Protection) Act-1986

RESULTS OF SEDIMENT ANALYSIS [M8 RIGHT SIDE OF BOCHA CREEK - N 22°45'987" E 069°43'119"]

SR.	TECT DADAMETERS		OCTOBER 2016	NOVEMBER 2016	DECEMBER 2016	JANUARY 2017	FEBRUARY 2017	MARCH 2017	TECT METHOD
NO.	TEST PARAMETERS	UNIT	SEDIMENT	SEDIMENT	SEDIMENT	SEDIMENT	SEDIMENT	SEDIMENT	TEST METHOD
1	Organic Matter	%	0.582	0.540	0.557	0.482	0.586	0.502	FCO:2007
2	Phosphorus as P	mg/kg	166	162	189	197	164	190	APHA(22 nd Edi) 4500 C
3	Texture		Sandy Loam	Sandy Loam	Sandy Loam	Sandy Loam	Sandy Loam	Sandy Loam	
4	Petroleum Hydrocarbon	mg/kg	BDL*	BDL*	BDL*	BDL*	BDL*	BDL*	PLPL-TPH
5	Heavy Metals								
5.1	Aluminum as Al	%	5.27	5.62	5.17	5.15	5.24	5.18	AAS APHA 3111 B
5.2	Total Chromium as Cr ⁺³	mg/kg	88.22	84.6	151	151	88.34	152	AAS 3111B
5.3	Manganese as Mn	mg/kg	729	712	820	801	724	821	AAS APHA 3111 B
5.4	Iron as Fe	%	2.17	2.28	2.42	3.13	2.18	2.43	AAS APHA(22 nd Edi)3111 B
5.5	Nickel as Ni	mg/kg	39.38	41.9	56.59	53.96	39.39	56.62	AAS APHA(22 nd Edi)3111 B
5.6	Copper as Cu	mg/kg	45.25	39.4	49.27	50.01	45.29	49.38	AAS APHA(22 nd Edi)3111 B
5.7	Zinc as Zn	mg/kg	159	198	193	185	158	194	AAS APHA(22 nd Edi)3111 B
5.8	Lead as Pb	mg/kg	1.97	1.27	1.79	1.75	1.98	1.79	AAS APHA(22 nd Edi)3111 B
5.9	Mercury as Hg	mg/kg	BDL*	BDL*	BDL*	BDL*	BDL*	BDL*	AAS APHA- 3112 B
6	Benthic Organisms								
6.1	Macrobenthos		Bivalves Decapods Mysids	Decapods 	Polychaete worms 	Decapods 	Bivalves Decapods 	Polychaete worms Isopods Decapods Prawns	АРНА (22 nd Edi) 10500- С
6.2	MeioBenthos		Gastrotriches Bryozoans 	Gastrotriches Bryozoans 	Ciliates Nematodes 	Nematodes 	Foraminiferans 	Nematodes Foraminiferans	АРНА (22 nd Edi) 10500- С
6.3	Population	no/m²	274	189	144	189	119	433	APHA (22 nd Edi) 10500- C



H. T. Shah Lab Manager



Jerrien



Recognised by MoEF. New Delhi Under Sec. 12 of Environmental (Protection) Act-1986

RESULTS OF MARINE WATER [M11 MPT T1 JETTY N 22°42'278" E 069°43'450"]

SR.	TEST PARAMETERS	UNIT	ОСТОВІ	ER 2016	NOVEMB	ER 2016	DECEMB	ER 2016	JANUAF	RY 2017	FEBRUA	RY 2017	MARCI	H 2017	TEST
NO.	ILSI FARAMLILKS	ONTI	SURFACE	воттом	SURFACE	воттом	METHOD								
1	pН		7.9	8.17	8.28	8.38	7.72	7.82	7.87	7.63	7.1	8.16	7.62	7.20	IS3025(P11)83Re .02
2	Temperature	°C	30	29	29	28	29	28	30	29	30	29	28	29	IS3025(P9)84Re. 02
3	Total Suspended Solids	mg/L	14	18	21	26	20	24	20	18	15	18	20	24	IS3025(P17)84Re .02
4	BOD (3 Days @ 27 °C)	mg/L	3.2	4.8	4.0	8.0	6.0	8.0	8.0	4.0	3.4	4.6	6.0	7.0	IS 3025 (P44)1993Re.03E dition2.1
5	Dissolved Oxygen	mg/L	5.6	4.6	5.6	4.8	4.8	4.6	5.4	4.6	6.6	5.8	5.60	4.80	IS3025(P38)89Re .99
6	Salinity	ppt	38.9	39.76	40.2	41.6	41.8	42.09	40.6	41.4	37.9	38.76	42.10	42.93	APHA (22 nd Edi) 2550 B
7	Oil & Grease	mg/L	BDL*	0.5	BDL*	APHA(22 nd Edi)552 0D									
8	Nitrate as NO ₃	mg/L	0.358	0.410	0.612	0.566	0.821	0.915	0.483	0.619	0.358	0.418	0.689	0.903	IS3025(P34)88
9	Nitrite as NO ₂	mg/L	0.023	0.014	0.054	0.061	0.073	0.82	0.043	0.055	0.023	0.037	0.080	0.085	IS3025(P34)88 NEDA
10	Ammonical Nitrogen as NH ₃	mg/L	0.224	0.364	0.317	0.504	0.412	0.562	0.959	1.09	0.22	0.367	0.489	0.605	IS3025(P34)88Cla .2.3
11	Phosphates as PO ₄	mg/L	0.503	0.618	0.56	0.718	0.78	0.873	0.757	1.16	0.501	0.619	0.083	0.144	APHA(22 nd Edi) 4500 C
12	Total Nitrogen	mg/L	0.605	0.79	0.983	1.13	1.306	1.559	1.465	1.764	0.601	0.78	1.256	1.593	IS3025(P34)88
13	Petroleum Hydrocarbon	mg/L	BDL*	BDL*	13	BDL*	BDL*	BDL*	10.6	BDL*	BDL*	BDL*	1.70	BDL*	PLPL-TPH
14	Total Dissolved Solids	mg/L	41790	42280	47900	48800	48360	49870	49120	50440	41788	42283	34120	35330	IS3025(P16)84Re .02
15	COD	mg/L	10	14	24	32	24	28	20	26	14	10	18	20	APHA(22 nd Edi) 5520-D Open Reflux
16	Oxidisable Particular Organic Carbon	%	0.50	0.40	0.71	0.52	0.86	0.34	0.74	0.52	0.40	0.60	0.88	0.40	SOP - PLPL - 07
Α	Flora and Fauna														
17	Primary productivity	mgC/L /day	1.75	0.563	1.755	0.563	1.73	0.315	2.02	0.698	1.62	0.81	2.172	0.666	APHA (22nd Edi) 10200-J
В	Phytoplankton														
18.1	Chlorophyll	mg/m³	1.89	0.748	1.89	0.748	1.81	0.427	3.63	0.854	1.65	0.69	2.584	0.489	APHA (22 nd Edi) 10200-H



H. T. Shah Lab Manager



Jarian



			X-9	Recogni	sed bv MoE	EF. New Del	hi Under S	ec. 12 of E	nvironment	al (Protecti	on) Act-198	36			
18.2	Phaeophytin	mg/m³	0.235	1.27	0.235	1.27	0.315	1.591	0.63	3.18	2.6	3.34	0.120	0.998	APHA (22 nd Edi) 10200-H
18.3	Cell Count	Unit x 10 ³ /L	205	65	164	26	151	13	302	26	151	13	246	72	APHA (22 nd Edi) 10200-H
18.4	Name of Group Number and name of group species of each group		Bacillarioph yceae Cymbella sp. Thallasiosir a sp. Skeletone ma sp. Fragillaria sp. Navicula sp. Gyrosigma sp. Nitzschia sp. Pleurosigm a sp. Cyanophyc eae Microcystis sp. Dianoflagll ates Ceratium sp	Bacillarioph yceae Nitzschia sp. Fragillaria sp. Melosira sp. Navicula sp	Bacillarioph yceae Navicula sp. Nitzschia sp. Synedra sp. Coscinodisc us sp. Thallasiosir a sp. Turbellaria Cyclotella sp. Melosira sp. Surirella sp	Bacillarioph yceae Melosira sp. Fragillaria sp. Nitzschia sp. 	Synedra sp. Navicula Coscinodisc us sp. Melosira Fragilaria Pleurosigm a Skeletane ma Amphprora Ulotrix	Surirela Naviculla Fragillaria 	Bacillarioph yceae Asterionella sp. Biddulphia sp. Coscinodisc us sp. Fragillaria sp. Thallasiosir a sp. Nitzschia sp. Navicula sp. Pleurosigm a sp. Dianflagell ates Peridinizem Ceratizem	Bacillarioph yceae Rhizosoleni a sp. Skeletone ma sp. Synedra sp. Melosira sp. 	Bacillarioph yceae Cymbella sp. Thallasiosir a sp. Skeletone ma sp. Fragillaria sp. Navicula sp. Gyrosigma sp. Nitzschia sp. Pleurosigm a sp. Cyanophyc eae Microcystis sp. Dianoflagll ates Ceratium sp	Bacillarioph yceae Nitzschia sp. Fragillaria sp. Melosira sp. Navicula sp	Bacillarioph yceae Skeletone ma sp. Synedra sp. Navicula sp. Riizosoleni a sp. Coscinodisc us sp. Gomphone ma sp. Green Algae Spirulina sp. Hydrodicty on sp. Scenedesm us sp. Desmids Cosmarium sp.	Bacillarioph yceae Biddulphia sp. Pinnularia sp. Pleurosigm a sp. Green Algae Pandorina sp. Pediastrum sp. Cyanophyc eae Lyngbya sp. Microcystis sp.	АРНА (22 nd Edi) 10200-Н
С	Zooplanktons														
19.1	Abundance (Population)	no/m²	250	13	200	10	140	30	175	38	140	30	208	80	APHA (22 nd Edi) 10200-G

- O-D

H. T. Shah Lab Manager



Jestian

Dr. ArunBajpai Lab Manager (Q)



Recognised by MoEF. New Delhi Under Sec. 12 of Environmental (Protection) Act-1986

19.2	Name of Group Number and name of group species of each group	-	Fish egg Copepods Polychaete worms Crustacean S Bivalves	Gastropods	Gastropods Nematodes Polychaete worms Mysids Isopods	Gastropods	Ostracods Nematods Bivaves Delapods 	Glastropod s Mysids 	Copepods Nematodes Mysids Bivalves Foraminifer ans	Gastropods Polychaete worms 	Fish egg Copepods Polychaete worms Crustacean S Bivalves	Gastropods	Copepodes Gastropode S Crustacean S Cyclops Polychaete S	Decopodes Ostracods	APHA (22 nd Edi) 10200-G
19.3	Total Biomass	ml/100 m ³	162	3.25	170	1.10	148	2.60	163	26.98	163	26.98	89	26	APHA (22 nd Edi) 10200-G
D	Microbiological Para	meters													
20.1	Total Bacterial Count	CFU/m I	1700	1280	1810	1560	1530	1400	1540	1410	1701	1281	1900	1580	IS 5402:2002
20.2	Total Coliform	/ml	Absent	Absent	Absent	Absent	Absent	Absent	Absent	Absent	Absent	Absent	Absent	Absent	APHA(22 nd Edi)922 1-D
20.3	Ecoli	/ml	Absent	Absent	Absent	Absent	Absent	Absent	Absent	Absent	Absent	Absent	Absent	Absent	IS:1622:1981Edi. 2.4(2003-05)
20.4	Enterococcus	/ml	Absent	Absent	Absent	Absent	Absent	Absent	Absent	Absent	Absent	Absent	Absent	Absent	IS: 15186:2002
20.5	Salmonella	/ml	Absent	Absent	Absent	Absent	Absent	Absent	Absent	Absent	Absent	Absent	Absent	Absent	IS: 5887 (P-3)
20.6	Shigella	/ml	Absent	Absent	Absent	Absent	Absent	Absent	Absent	Absent	Absent	Absent	Absent	Absent	IS: 1887 (P-7)
20.7	Vibrio	/ml	Absent	Absent	Absent	Absent	Absent	Absent	Absent	Absent	Absent	Absent	Absent	Absent	IS: 5887 (P-5)



H. T. Shah Lab Manager



Amin

Dr. ArunBajpai Lab Manager (Q)



Recognised by MoEF. New Delhi Under Sec. 12 of Environmental (Protection) Act-1986

RESULTS OF MARINE WATER [M12 SPM N 22°40'938" E 069°39'191"]

SR.	TEST PARAMETERS	UNI	ОСТОВІ	ER 2016	NOVEMB	ER 2016	DECEMB	ER 2016	JANUAF	RY 2017	FEBRUA	RY 2017	MARCI	1 2017	TEST
NO.		Т	SURFACE	воттом	SURFACE	воттом	METHOD								
1	pН		7.84	8.01	8.02	8.32	7.23	8.01	7.79	8	7.88	8.02	7.74	7.82	IS3025(P11)83Re. 02
2	Temperature	°C	30	29	28	27	29	28	28	27	29	30	28	29	IS3025(P9)84Re.0 2
3	Total Suspended Solids	mg/L	18	20	17	24	24	28	16	22	16	24	20	24	IS3025(P17)84Re. 02
4	BOD (3 Days @ 27°C)	mg/L	5.4	7.6	3	6	7	6	4	8	5.6	7.8	6.0	8.0	IS 3025 (P44)1993Re.03E dition2.1
5	Dissolved Oxygen	mg/L	5.4	4.4	5.2	5.0	5.6	5.2	5.4	5.2	5.8	4.6	5.20	4.80	IS3025(P38)89Re. 99
6	Salinity	ppt	40.36	41.22	42.8	43.4	39.6	40.8	42.6	43.2	41.38	40.24	41.60	42.20	APHA (22 nd Edi) 2550 B
7	Oil & Grease	mg/L	BDL*	BDL*	APHA(22 nd Edi)552 0D										
8	Nitrate as NO ₃	mg/L	0.464	0.876	0.413	0.566	0.457	0.568	0.412	0.563	0.463	0.882	0.503	0.625	IS3025(P34)88
9	Nitrite as NO ₂	mg/L	0.036	0.06	0.031	0.027	0.052	0.088	0.034	0.026	0.038	0.079	0.072	0.097	IS3025(P34)88 NEDA
10	Ammonical Nitrogen as NH ₃	mg/L	0.804	0.99	0.672	0.766	0.206	0.712	0.676	0.766	0.807	0.11	0.814	0.889	IS3025(P34)88Cla .2.3
11	Phosphates as PO ₄	mg/L	0.076	0.084	0.479	0.560	0.222	0.283	0.476	0.554	0.079	0.084	0.150	0.186	APHA(22 nd Edi) 4500 C
12	Total Nitrogen	mg/L	1.304	1.926	1.116	1.359	0.715	1.368	1.122	1.355	1.308	1.071	1.389	1.610	IS3025(P34)88
13	Petroleum Hydrocarbon	mg/L	BDL*	BDL*	14	BDL*	10.4	BDL*	11.2	BDL*	BDL*	BDL*	1.70	BDL*	PLPL-TPH
14	Total Dissolved Solids	mg/L	47880	48520	39810	40180	48630	49210	39970	40230	47820	48580	45980	46720	IS3025(P16)84Re. 02
15	COD	mg/L	16	24	24	28	20	12	16	24	18	28	19	24	APHA(22 nd Edi) 5520-D Open Reflux
16	Oxidisable Particular Organic Carbon	%	0.60	0.34	0.48	0.29	0.46	0.76	0.58	0.32	0.8	0.36	0.71	0.39	SOP – PLPL - 07
Α	Flora and Fauna														
17	Primary productivity	mgC/L /day	2.25	0.45	2.25	0.45	1.48	0.698	1.74	0.564	1.77	0.81	2.47	0.90	APHA (22nd Edi) 10200-J
В	Phytoplankton														(cond=
18.1	Chlorophyll	mg/m ³	1.709	0.507	1.70	0.507	1.28	0.187	1.88	0.746	1.70	0.32	2.510	0.481	APHA (22 nd Edi) 10200-H



H. T. Shah Lab Manager



Lucian



			Recogn	ised by Mo	EF. New De	elhi Under S	Sec. 12 of E	nvironment	tal (Protecti	ion) Act-198	36			
18.2 Phaeophytin	mg/m ³	0.422	1.623	0.422	1.620	0.849	1.944	0.234	1.26	2.55	3.94	0.219	1.830	APHA (22 nd Edi) 10200-H
18.3 Cell Count	Unit x 10 ³ /L	210	56	172	34	146	16	208	66	146	16	286.0	38.0	APHA (22 nd Edi) 10200-H

Name of Group Number 18.4 and name of group species of each group	Bacillarioph yceae Asterionella sp. Navicula sp. Nitzschia sp. Fragillaria sp. Melosira sp. Cyclotella sp. Pinnularia sp. Coscinodisc us sp	Bacillarioph yceae Melosira sp. Coscinodisc us sp. Navicula sp	Bacillarioph yceae Asterionella Biddulphia sp. Synedra sp. Nitzschia sp. Navicula sp. Pinnularia 	Bacillarioph yceae Pinnularia Fragillaria sp. Navicula sp. 	Naviculla Melosira Biddulp-hia Asterionella Coscinodisc us Sketetone ma Cyclotetl Microcysris	Naviculla Synedra Fugillaria 	Bacillarioph yceae Biddulphia sp. Nitzschia sp. Pinnularia sp. Asterionella sp	Bacillarioph yceae Navicula sp. Fragillaria sp	Bacillarioph yceae Asterionella sp. Navicula sp. Nitzschia sp. Fragillaria sp. Melosira sp. Cyclotella sp. Pinnularia sp. Coscinodisc us sp	Bacillarioph yceae Melosira sp. Coscinodisc us sp. Navicula sp	Navicula sp. Synedra sp. Pleurosigm a sp. Skeletonem a sp. Fragillaria sp. Cheatocero us sp. Biddulphia sp. Rhizosoleni a sp. Cyanophyc eae Spirulina sp. Oscillatoria	yceae Synedra sp. Nitzschia sp. Coscinodisc us sp. Fragillaria sp. Tabellaria sp. Cyanophyc eae Oscillatoria sp. Green Algae Chlorella sp. Pediastrum sp.	АРНА (22 nd Edi) 10200-Н
---	---	--	---	--	--	--	--	--	---	--	--	---	--

- O-D

H. T. Shah Lab Manager



ferin

Bacillarioph



Recognised by MoEF. New Delhi Under Sec. 12 of Environmental (Protection) Act-1986

С	Zooplanktons														
19.1	Abundance (Population)	no/m²	275	63	220	50	180	40	249	14	180	40	275	100	APHA (22 nd Edi) 10200-G
19.2	Name of Group Number and name of group species of each group		Copepods Polychaete worms Crustacean s Mysids Nematodes	Crustacean s Bivalves 	Nematodes Polychaete worms Gastropods Crystaleans Isopods	Decapods Isopods Nematodes 	Coprpods Mysids Fish eggs Constceneo us Bivalves	Polychaete s Gastropods 	Gastropods Isopods Crustacean S	Isopods Nematodes 	Copepods Polychaete worms Crustacean s Mysids Nematodes	Crustacean s Bivalves 	Mysids Polychaete worms Gastrotrich es Nauplius larvae Decapods	Nematodes Gastropode S	АРНА (22 nd Edi) 10200-G
19.3	Total Biomass	ml/100 m ³	172	36.90	142	48.8	119	2.70	164	3.24	159	6.98	97	17	APHA (22 nd Edi) 10200-G
D	Microbiological Par	rameters													
20.1	Total Bacterial Count	CFU/m I	1490	1220	1770	1460	1310	1560	1790	1450	1492	1224	1490	1030	IS 5402:2002
20.2	Total Coliform	/ml	Absent	Absent	Absent	Absent	Absent	Absent	Absent	Absent	Absent	Absent	Absent	Absent	APHA(22 nd Edi)922 1-D
20.3	Ecoli	/ml	Absent	Absent	Absent	Absent	Absent	Absent	Absent	Absent	Absent	Absent	Absent	Absent	IS:1622:1981Edi. 2.4(2003-05)
20.4	Enterococcus	/ml	Absent	Absent	Absent	Absent	Absent	Absent	Absent	Absent	Absent	Absent	Absent	Absent	IS: 15186:2002
20.5	Salmonella	/ml	Absent	Absent	Absent	Absent	Absent	Absent	Absent	Absent	Absent	Absent	Absent	Absent	IS: 5887 (P-3)
20.6	Shigella	/ml	Absent	Absent	Absent	Absent	Absent	Absent	Absent	Absent	Absent	Absent	Absent	Absent	IS: 1887 (P-7)
20.7	Vibrio	/ml	Absent	Absent	Absent	Absent	Absent	Absent	Absent	Absent	Absent	Absent	Absent	Absent	IS: 5887 (P-5)



H. T. Shah Lab Manager



forción

Dr. ArunBajpai Lab Manager (Q)



Recognised by MoEF. New Delhi Under Sec. 12 of Environmental (Protection) Act-1986

RESULTS OF ETP WATER OUTLET

SR.					TEST METHOD				
NO.	PARAMETERS	UNIT	04/10/2016	08/11/2016	06/12/2016	04/01/2017	07/02/2017	07/03/2017	
1	Colour	Co-pt	20	25	30	40	30	30	IS3025(P4)83Re.02
2	pН		7.28	6.95	7.33	7.5	6.69	7.02	IS3025(P11)83Re.02
3	Temperature	°C	29	28	29	30	29	30	IS3025(P9)84Re.02
4	Total Suspended Solids	mg/L	28	32	32	48	24	26	IS3025(P17)84Re.02
5	Total Dissolved Solids	mg/L	709	1070	1206	1380	1124	955	IS3025(P16)84Re.02
6	COD	mg/L	84	72	126	104	76	142	APHA(22 nd Edi) 5520-D Open Reflux
7	BOD (3 Days @ 27 °C)	mg/L	23	20	25	28	22	36	IS 3025 (P44)1993Re.03Edition2.1
8	Chloride as Cl	mg/L	28.99	35.98	459	419	479	459	IS3025(P32)88Re.99
9	Oil & Grease	mg/L	BDL*	BDL*	1.1	0.8	1.0	1.1	APHA(22 nd Edi)5520D
10	Sulphate as SO ₄	mg/L	246	231	74.2	88	94	92	APHA(22 nd Edi)4500 SO ₄ E
11	Ammonical Nitrogen as NH ₃	mg/L	1.96	2.05	3.66	1.8	2.05	2.85	IS3025(P34)88Cla.2.3
12	% Sodium as Na	%	41.12	44.48	46.67	44	41.15	49.94	AAS APHA(22 nd Edi) 3500 NA B/ Flame Photometer
13	Nickel as Ni	mg/L	0.019	0.025	0.019	0.012	0.022	0.020	AAS APHA(22 nd Edi)3111 B
14	Phenolic Compound	mg/L	BDL*	BDL*	BDL*	BDL*	BDL*	BDL*	IS3025(P43)92Re.03
15	SAR		2.2	4.44	2.22	2.4	2.46	2.56	By Calculation
16	Total Chromium as Cr ⁺³	mg/L	BDL*	BDL*	BDL*	BDL*	BDL*	BDL*	AAS 3111B
17	Hexavalent Chromium as Cr ⁺⁶	mg/L	BDL*	BDL*	BDL*	BDL*	BDL*	BDL*	APHA(22 nd Edi)3500Cr B Colorimetric method
18	Copper as Cu	mg/L	0.013	0.016	0.015	0.022	0.014	0.013	AAS APHA(22 nd Edi)3111 B
19	Lead as Pb	mg/L	BDL*	BDL*	BDL*	BDL*	BDL*	BDL*	AAS APHA(22 nd Edi)3111 B
20	Sulphide as S	mg/L	BDL*	BDL*	BDL*	BDL*	BDL*	BDL*	APHA(22 nd Edi) 4500-S
21	Mercury as Hg	mg/L	BDL*	BDL*	BDL*	BDL*	BDL*	BDL*	AAS APHA- 3112 B
22	Zinc as Zn	mg/L	0.026	0.038	0.071	0.12	0.031	0.041	AAS APHA(22 nd Edi)3111 B
23	Cadmium as Cd	mg/L	BDL*	BDL*	BDL*	BDL*	BDL*	BDL*	AAS APHA(22 nd Edi)3111 B
24	Cyanide as CN	mg/L	BDL*	BDL*	BDL*	BDL*	BDL*	BDL*	APHA(22 nd Edi)4500CN E
25	Arsenic as As	mg/L	BDL*	BDL*	BDL*	BDL*	BDL*	BDL*	AAS APHA 3114 B
26	Fluoride as F	mg/L	BDL*	BDL*	0.53	0.7	BDL*	BDL*	APHA(22 nd Edi) 4500 F D SPANDS
27	Insecticides/Pesticides	mg/L	BDL*	BDL*	BDL*	BDL*	BDL*	BDL*	GC MS

*Below detection limit

- O-D

H. T. Shah Lab Manager



farin



Recognised by MoEF. New Delhi Under Sec. 12 of Environmental (Protection) Act-1986

RESULT OF AMBIENT AIR QUALITY MONITORING

			ADANI PORT	– T1 TERMINAL	NR.MARINE BU	ILDING		
Sr. No	Date of Sampling	Particulate Matter (PM10) µg/m³	Particulate Matter (PM 2.5) µg/m³	Sulphur Dioxide (SO2) µg/m³	Oxides of Nitrogen (NO2) µg/m³	Carbon Monoxide as CO mg/m³	Hydrocarbon as CH ₄ mg/m ³	Benzene as C ₆ H ₆ μg/m³
1	04/10/2016	82.62	46.56	17.56	27.15	0.38	BDL*	BDL*
2	07/10/2016	73.20	38.66	9.91	15.45	0.40	BDL*	BDL*
3	11/10/2016	64.64	30.35	10.57	30.43	0.64	BDL*	BDL*
4	14/10/2016	79.39	44.52	15.26	34.36	0.55	BDL*	BDL*
5	18/10/2016	57.19	25.36	12.05	21.07	0.33	BDL*	BDL*
6	21/10/2016	70.31	29.52	7.98	26.55	0.18	BDL*	BDL*
7	25/10/2016	67.60	37.41	13.88	31.02	0.15	BDL*	BDL*
8	28/10/2016	58.67	27.44	8.04	28.09	0.49	BDL*	BDL*
9	31/10/2016	78.37	32.43	11.90	17.79	0.21	BDL*	BDL*
10	01/11/2016	70.43	31.59	13.36	29.36	0.66	BDL*	BDL*
11	04/11/2016	66.68	38.66	8.84	15.38	0.46	BDL*	BDL*
12	08/11/2016	76.71	44.48	15.23	23.91	0.39	BDL*	BDL*
13	11/11/2016	60.40	32.43	10.49	19.71	0.80	BDL*	BDL*
14	15/11/2016	54.61	25.77	6.25	26.42	0.60	BDL*	BDL*
15	18/11/2016	63.60	29.52	16.94	32.50	0.18	BDL*	BDL*
16	22/11/2016	58.49	37.41	14.33	16.38	0.37	BDL*	BDL*
17	25/11/2016	80.59	42.40	9.83	20.10	0.16	BDL*	BDL*
18	29/11/2016	62.67	23.70	12.86	28.10	0.53	BDL*	BDL*
19	02/12/2016	70.80	28.68	19.90	38.98	0.17	BDL*	BDL*
20	06/12/2016	66.31	35.75	14.15	33.41	0.46	BDL*	BDL*
21	09/12/2016	81.58	38.66	11.98	21.30	0.21	BDL*	BDL*
22	13/12/2016	77.82	21.62	15.14	35.50	0.40	BDL*	BDL*
23	16/12/2016	62.43	26.61	18.43	25.90	0.45	BDL*	BDL*
24	20/12/2016	54.18	23.70	13.49	27.57	0.57	BDL*	BDL*
25	23/12/2016	72.52	37.41	10.38	22.62	0.49	BDL*	BDL*
26	27/12/2016	59.29	30.76	21.44	39.16	0.33	BDL*	BDL*
27	30/12/2016	68.40	29.52	16.66	20.36	0.56	BDL*	BDL*
28	03/01/2017	44.88	25.36	6.07	26.15	0.27	BDL*	BDL*
29	06/01/2017	51.35	22.45	15.44	21.51	0.40	BDL*	BDL*
30	10/01/2017	63.91	27.44	13.90	31.63	0.32	BDL*	BDL*

Continue ...

- D-

H. T. Shah Lab Manager





Recognised by MoEF. New Delhi Under Sec. 12 of Environmental (Protection) Act-1986

RESULT OF AMBIENT AIR QUALITY MONITORING

	ADANI PORT – T1 TERMINAL NR. (MARINE BUILDING)											
Sr.N o.	Date of Sampling	Particulate Matter (PM10) µg/m³	Particulate Matter (PM 2.5) µg/m³	Sulphur Dioxide (SO2) µg/m³	Oxides of Nitrogen (NO2) µg/m³	Carbon Monoxide as CO mg/m³	Hydrocarbon as CH ₄ mg/m ³	Benzene as C ₆ H ₆ μg/m ³				
31	13/01/2017	55.22	30.35	10.12	28.26	0.50	BDL*	BDL*				
32	17/01/2017	87.31	48.68	12.50	30.59	0.57	BDL*	2.72				
33	20/01/2017	52.58	24.53	14.67	36.55	0.54	BDL*	BDL*				
34	24/01/2017	62.67	28.68	8.87	19.51	0.42	BDL*	BDL*				
35	27/01/2017	72.40	37.41	11.73	39.54	0.13	BDL*	BDL*				
36	31/01/2017	81.21	46.56	16.35	23.72	0.60	BDL*	BDL*				
37	03/02/2017	67.78	37.41	10.49	23.49	0.49	BDL*	BDL*				
38	07/02/2017	87.30	46.56	18.16	27.27	0.73	BDL*	BDL*				
39	10/02/2017	49.62	22.45	7.27	31.70	0.26	BDL*	BDL*				
40	14/02/2017	56.70	32.43	17.70	35.66	0.63	BDL*	BDL*				
41	17/02/2017	64.27	40.74	11.58	20.98	0.45	BDL*	BDL*				
42	21/02/2017	79.42	44.48	13.41	33.09	0.23	BDL*	BDL*				
43	24/02/2017	69.32	31.59	22.60	38.02	0.37	BDL*	BDL*				
44	28/02/2017	70.37	38.66	16.14	36.51	0.34	BDL*	BDL*				
45	03/03/2017	71.60	32.43	9.61	16.95	0.30	BDL*	BDL*				
46	07/03/2017	60.58	28.68	14.38	28.08	0.48	BDL*	BDL*				
47	10/03/2017	79.30	35.75	13.02	24.49	0.24	BDL*	BDL*				
48	14/03/2017	52.27	25.36	7.33	19.60	0.36	BDL*	BDL*				
49	17/03/2017	66.31	37.41	10.72	22.61	0.42	BDL*	BDL*				
50	21/03/2017	58.43	24.53	5.09	15.37	0.19	BDL*	BDL*				
51	24/03/2017	90.38	54.46	15.38	36.56	0.52	BDL*	BDL*				
52	28/03/2017	78.31	27.44	19.42	30.91	0.27	BDL*	BDL*				
53	31/03/2017	86.32	39.49	18.08	25.96	0.22	BDL*	BDL*				
	TEST METHOD	IS:5182(Part 23):Gravimetric CPCB - Method (Vol.I,May-2011)	Gravimetric- CPCB - Method (Vol.I,May-2011)	IS:5182(Part II):Improved West and Gaeke	IS:5182(Part VI):Modified Jacob & Hochheiser (NaOH-NaAsO2)	NDIR Digital Gas Analyzer	SOP: HC: GC/GCMS/Gas analyzer	IS 5182 (Part XI):2006/CPCB Method				

^{*}Below detection limit

H. T. Shah **Lab Manager**





Recognised by MoEF. New Delhi Under Sec. 12 of Environmental (Protection) Act-1986

RESULT OF AMBIENT AIR QUALITY MONITORING

				NEAR FIRE ST	TATION			
Sr. No.	Date of Sampling	Particulate Matter (PM10) µg/m³	Particulate Matter (PM 2.5) µg/m³	Sulphur Dioxide (SO2) µg/m³	Oxides of Nitrogen (NO2) µg/m³	Carbon Monoxide as CO mg/m³	Hydrocarbon as CH ₄ mg/m ³	Benzene as C ₆ H ₆ µg/m³
1	04/10/2016	87.47	50.40	9.96	34.76	0.22	BDL*	BDL*
2	07/10/2016	79.59	41.65	11.51	37.53	0.54	BDL*	BDL*
3	11/10/2016	91.29	45.40	13.63	33.18	0.48	BDL*	BDL*
4	14/10/2016	56.39	24.57	21.58	40.11	0.77	BDL*	2.62
5	18/10/2016	85.71	39.57	16.73	29.50	0.26	BDL*	BDL*
6	21/10/2016	95.72	43.74	12.43	35.11	0.14	BDL*	2.28
7	25/10/2016	78.68	47.49	15.04	26.53	0.66	BDL*	BDL*
8	28/10/2016	86.20	42.49	18.47	22.63	0.63	BDL*	BDL*
9	31/10/2016	72.62	29.57	17.04	38.63	0.30	BDL*	BDL*
10	01/11/2016	82.68	36.66	19.19	35.88	0.96	BDL*	BDL*
11	04/11/2016	92.38	50.40	10.63	31.46	0.64	BDL*	BDL*
12	08/11/2016	70.32	39.57	8.86	26.21	0.33	BDL*	BDL*
13	11/11/2016	69.53	27.49	18.72	38.83	0.58	BDL*	BDL*
14	15/11/2016	80.38	42.49	15.94	29.71	0.76	BDL*	BDL*
15	18/11/2016	93.60	53.73	11.16	41.42	0.31	BDL*	BDL*
16	22/11/2016	76.80	47.49	20.44	32.15	0.27	BDL*	BDL*
17	25/11/2016	97.29	56.65	17.71	28.66	0.13	BDL*	BDL*
18	29/11/2016	84.62	38.74	14.31	37.75	0.82	BDL*	BDL*
19	02/12/2016	76.93	30.41	12.32	34.34	0.34	BDL*	BDL*
20	06/12/2016	95.41	53.32	16.83	30.28	0.62	BDL*	2.26
21	09/12/2016	72.38	34.57	19.13	27.15	0.11	BDL*	BDL*
22	13/12/2016	90.32	50.40	22.14	42.64	0.55	BDL*	BDL*
23	16/12/2016	84.20	31.66	25.73	33.28	0.81	BDL*	BDL*
24	20/12/2016	78.38	42.49	9.53	19.14	0.42	BDL*	BDL*
25	23/12/2016	94.63	54.57	18.05	35.58	0.63	BDL*	BDL*
26	27/12/2016	88.20	46.65	24.72	43.31	0.24	BDL*	BDL*
27	30/12/2016	75.47	39.57	22.00	38.67	0.71	BDL*	BDL*
28	03/01/2017	82.62	45.40	13.13	23.72	0.21	BDL*	BDL*
29	06/01/2017	70.38	36.66	22.77	27.94	0.73	BDL*	BDL*
30	10/01/2017	86.81	39.57	19.58	38.38	0.48	BDL*	BDL*

Continue ...

H. T. Shah **Lab Manager**





Recognised by MoEF. New Delhi Under Sec. 12 of Environmental (Protection) Act-1986

RESULT OF AMBIENT AIR QUALITY MONITORING

				NEAR FIRE ST	TATION			
Sr.N o.	Date of Sampling	Particulate Matter (PM10) µg/m³	Particulate Matter (PM 2.5) µg/m³	Sulphur Dioxide (SO2) µg/m³	Oxides of Nitrogen (NO2) µg/m³	Carbon Monoxide as CO mg/m³	Hydrocarbon as CH ₄ mg/m ³	Benzene as C ₆ H ₆ μg/m³
31	13/01/2017	92.32	47.49	14.46	24.99	0.55	BDL*	BDL*
32	17/01/2017	72.58	35.39	16.89	35.50	0.82	BDL*	BDL*
33	20/01/2017	58.50	32.49	20.33	40.42	0.80	BDL*	BDL*
34	24/01/2017	87.78	50.82	18.70	30.75	0.56	BDL*	BDL*
35	27/01/2017	74.62	48.74	23.50	21.97	0.18	BDL*	BDL*
36	31/01/2017	68.62	30.41	8.16	15.62	0.39	BDL*	BDL*
37	03/02/2017	92.93	52.48	18.92	37.76	0.64	BDL*	BDL*
38	07/02/2017	72.80	40.40	9.91	18.35	0.44	BDL*	BDL*
39	10/02/2017	87.59	35.41	14.10	28.84	0.17	BDL*	BDL*
40	14/02/2017	63.77	38.74	19.69	31.08	0.50	BDL*	BDL*
41	17/02/2017	76.93	43.74	23.44	34.96	0.78	BDL*	BDL*
42	21/02/2017	68.62	25.41	11.24	26.22	0.14	BDL*	BDL*
43	24/02/2017	54.68	29.57	13.34	33.56	0.27	BDL*	BDL*
44	28/02/2017	90.50	55.40	21.61	42.73	0.56	BDL*	BDL*
45	03/03/2017	85.71	39.57	21.67	39.21	0.56	BDL*	BDL*
46	07/03/2017	71.23	33.74	17.10	25.96	0.37	BDL*	BDL*
47	10/03/2017	92.63	46.65	19.05	35.50	0.41	BDL*	BDL*
48	14/03/2017	68.62	36.66	15.24	30.61	0.49	BDL*	BDL*
49	17/03/2017	95.60	52.48	23.26	24.50	0.46	BDL*	BDL*
50	21/03/2017	87.59	48.74	12.15	32.45	0.13	BDL*	BDL*
51	24/03/2017	74.62	32.49	8.07	21.19	0.32	BDL*	BDL*
52	28/03/2017	89.29	42.49	11.14	27.37	0.21	BDL*	BDL*
53	31/03/2017	96.32	55.40	9.05	23.55	0.11	BDL*	BDL*
	TEST METHOD	IS:5182(Part 23):Gravimetric CPCB - Method (Vol.I,May-2011)	Gravimetric- CPCB - Method (Vol.I,May-2011)	IS:5182(Part II):Improved West and Gaeke	IS:5182(Part VI):Modified Jacob & Hochheiser (NaOH-NaASO2)	NDIR Digital Gas Analyzer	SOP: HC: GC/GCMS/Gas analyzer	IS 5182 (Part XI):2006/CPCB Method

*Below detection limit



H. T. Shah **Lab Manager**





Recognised by MoEF. New Delhi Under Sec. 12 of Environmental (Protection) Act-1986

RESULT OF AMBIENT AIR QUALITY MONITORING

				PUB/ADANI	HOUSE			
Sr. No	Date of Sampling	Particulate Matter (PM10) µg/m³	Particulate Matter (PM 2.5) µg/m³	Sulphur Dioxide (SO2) µg/m³	Oxides of Nitrogen (NO2) µg/m³	Carbon Monoxide as CO mg/m³	Hydrocarbon as CH ₄ mg/m ³	Benzene as C ₆ H ₆ µg/m³
1	04/10/2016	77.30	42.47	14.95	32.26	0.46	BDL*	BDL*
2	07/10/2016	64.53	36.64	19.74	23.70	0.62	BDL*	BDL*
3	11/10/2016	82.69	52.47	15.85	27.15	0.73	BDL*	BDL*
4	14/10/2016	72.52	41.57	10.48	34.68	0.66	BDL*	BDL*
5	18/10/2016	93.42	45.39	7.92	18.73	0.53	BDL*	BDL*
6	21/10/2016	58.58	23.74	9.97	22.24	0.24	BDL*	BDL*
7	25/10/2016	61.18	34.56	16.89	36.34	0.55	BDL*	BDL*
8	28/10/2016	90.63	54.55	12.92	31.60	0.52	BDL*	BDL*
9	31/10/2016	56.72	22.49	8.74	20.23	0.41	BDL*	BDL*
10	01/11/2016	66.02	20.40	9.54	25.63	0.81	BDL*	BDL*
11	04/11/2016	57.59	32.48	16.76	35.82	0.74	BDL*	BDL*
12	08/11/2016	61.68	34.56	12.81	29.36	0.54	BDL*	BDL*
13	11/11/2016	52.63	22.49	8.78	23.07	0.90	BDL*	BDL*
14	15/11/2016	74.70	33.73	11.21	21.63	0.69	BDL*	BDL*
15	18/11/2016	82.51	45.39	6.21	36.70	0.45	BDL*	BDL*
16	22/11/2016	50.27	28.73	17.50	39.00	0.57	BDL*	BDL*
17	25/11/2016	84.99	48.72	13.26	24.90	0.24	BDL*	BDL*
18	29/11/2016	76.31	42.47	7.93	18.45	0.65	BDL*	BDL*
19	02/12/2016	91.18	52.47	7.18	31.32	0.52	BDL*	BDL*
20	06/12/2016	84.61	47.47	11.89	20.88	0.44	BDL*	BDL*
21	09/12/2016	96.33	44.56	15.75	24.60	0.25	BDL*	BDL*
22	13/12/2016	72.59	36.64	18.62	38.63	0.58	BDL*	BDL*
23	16/12/2016	55.73	23.74	20.61	30.02	0.72	BDL*	BDL*
24	20/12/2016	62.17	26.65	16.68	35.50	0.50	BDL*	BDL*
25	23/12/2016	80.27	38.73	19.69	40.10	0.94	BDL*	BDL*
26	27/12/2016	75.32	35.40	13.78	33.65	0.66	BDL*	BDL*
27	30/12/2016	59.38	22.49	10.37	26.63	0.82	BDL*	BDL*
28	03/01/2017	56.78	30.40	15.27	21.67	0.57	BDL*	BDL*
29	06/01/2017	82.38	50.39	18.87	24.21	0.87	BDL*	BDL*
30	10/01/2017	69.61	32.48	17.01	34.68	0.64	BDL*	BDL*

Continue ...

H. T. Shah **Lab Manager**





RESULT OF AMBIENT AIR QUALITY MONITORING

				PUB/ADANI	HOUSE			
Sr. No.	Date of Sampling	Particulate Matter (PM10) µg/m³	Particulate Matter (PM 2.5) µg/m³	Sulphur Dioxide (SO2) µg/m³	Oxides of Nitrogen (NO2) µg/m³	Carbon Monoxide as CO mg/m³	Hydrocarbon as CH ₄ mg/m ³	Benzene as C ₆ H ₆ µg/m³
31	13/01/2017	73.39	41.64	12.17	38.49	0.38	BDL*	BDL*
32	17/01/2017	81.33	45.73	6.45	27.63	0.73	BDL*	BDL*
33	20/01/2017	49.71	28.73	9.92	22.41	0.70	BDL*	BDL*
34	24/01/2017	68.19	31.65	13.18	33.74	0.82	BDL*	BDL*
35	27/01/2017	83.37	42.47	19.27	35.15	0.23	BDL*	BDL*
36	31/01/2017	52.63	23.32	14.41	30.58	0.49	BDL*	BDL*
37	03/02/2017	73.58	40.39	15.12	26.22	0.84	BDL*	BDL*
38	07/02/2017	55.73	31.65	12.06	36.71	0.58	BDL*	BDL*
39	10/02/2017	62.67	27.48	16.97	41.53	0.46	BDL*	BDL*
40	14/02/2017	51.20	22.49	10.65	27.79	0.80	BDL*	BDL*
41	17/02/2017	88.27	52.47	18.90	31.46	0.36	BDL*	BDL*
42	21/02/2017	71.29	44.56	21.36	39.62	0.21	BDL*	BDL*
43	24/02/2017	82.51	38.73	8.78	29.37	0.62	BDL*	BDL*
44	28/02/2017	77.80	34.56	19.36	25.05	0.79	BDL*	BDL*
45	03/03/2017	76.49	27.48	17.73	26.49	0.25	BDL*	BDL*
46	07/03/2017	57.59	24.57	9.85	21.98	0.58	BDL*	BDL*
47	10/03/2017	86.47	31.65	15.11	38.15	0.53	BDL*	BDL*
48	14/03/2017	60.31	33.73	14.01	23.84	0.62	BDL*	BDL*
49	17/03/2017	74.32	46.64	8.98	29.44	0.31	BDL*	BDL*
50	21/03/2017	63.60	29.57	19.94	42.39	0.34	BDL*	BDL*
51	24/03/2017	58.89	22.49	10.60	33.38	0.45	BDL*	BDL*
52	28/03/2017	70.42	34.56	7.25	18.84	0.47	BDL*	BDL*
53	31/03/2017	81.20	30.40	16.90	32.64	0.15	BDL*	BDL*
	TEST METHOD	IS:5182(Part 23):Gravimetric CPCB - Method (Vol.I,May-2011)	Gravimetric- CPCB - Method (Vol.I,May-2011)	IS:5182(Part II):Improved West and Gaeke	IS:5182(Part VI):Modified Jacob & Hochheiser (NaOH-NaAsO2)	NDIR Digital Gas Analyzer	SOP: HC: GC/GCMS/Gas analyzer	IS 5182 (Part XI):2006/CPCB Method

^{*}Below detection limit

H. T. Shah **Lab Manager**



Tele-Fax: (0261)2455751, 2601106, 2601224. E-Mail: pollucon@gmail.com. Website: www.pollucon.com



RESULT OF AMBIENT AIR QUALITY MONITORING

				AIR STR	IP			
Sr. No.	Date of Sampling	Particulate Matter (PM10) µg/m³	Particulate Matter (PM 2.5) µg/m³	Sulphur Dioxide (SO2) µg/m³	Oxides of Nitrogen (NO2) µg/m³	Carbon Monoxide as CO mg/m³	Hydrocarbon as CH ₄ mg/m ³	Benzene as C ₆ H ₆ μg/m³
1	01/10/2016	63.59	30.41	11.83	22.67	0.31	BDL*	BDL*
2	05/10/2016	79.41	42.49	7.15	19.28	0.16	BDL*	BDL*
3	08/10/2016	67.59	37.49	12.62	25.43	0.48	BDL*	2.26
4	12/10/2016	56.80	29.57	5.54	15.68	0.15	BDL*	BDL*
5	15/10/2016	45.62	26.72	13.71	23.57	0.44	BDL*	BDL*
6	19/10/2016	68.32	32.49	10.32	26.28	0.60	BDL*	BDL*
7	22/10/2016	52.80	27.49	6.20	18.37	0.34	BDL*	BDL*
8	26/10/2016	84.20	50.40	15.78	35.60	0.18	BDL*	BDL*
9	28/10/2016	58.19	23.74	9.56	21.43	0.40	BDL*	2.06
10	02/11/2016	85.71	32.49	9.68	17.51	0.13	BDL*	BDL*
11	05/11/2016	69.29	39.57	13.33	21.51	0.25	BDL*	BDL*
12	09/11/2016	50.80	22.49	11.51	25.31	0.37	BDL*	BDL*
13	12/11/2016	65.77	37.49	8.00	35.62	0.32	BDL*	BDL*
14	16/11/2016	80.38	43.74	17.71	30.47	0.15	BDL*	BDL*
15	19/11/2016	57.53	24.58	14.30	33.51	0.39	BDL*	BDL*
16	23/11/2016	62.38	35.41	6.20	16.87	0.23	BDL*	BDL*
17	26/11/2016	77.47	41.65	10.33	22.50	0.11	BDL*	BDL*
18	30/11/2016	53.71	27.49	15.89	32.11	0.48	BDL*	BDL*
19	03/12/2016	52.80	24.58	15.78	36.34	0.52	BDL*	BDL*
20	07/12/2016	45.71	20.41	20.52	38.23	0.22	BDL*	BDL*
21	10/12/2016	62.50	35.41	7.89	24.79	0.33	BDL*	BDL*
22	14/12/2016	76.80	37.49	14.12	20.37	0.16	BDL*	BDL*
23	17/12/2016	55.53	30.41	11.92	30.25	0.41	BDL*	BDL*
24	21/12/2016	70.32	34.57	7.04	18.69	0.23	BDL*	BDL*
25	24/12/2016	65.29	23.74	18.27	23.34	0.19	BDL*	BDL*
26	28/12/2016	84.62	46.65	16.83	28.47	0.36	BDL*	BDL*
27	31/12/2016	58.68	26.66	10.59	15.54	0.27	BDL*	BDL*
28	04/01/2017	46.19	25.41	13.64	31.58	0.54	BDL*	BDL*
29	07/01/2017	62.62	29.57	8.92	17.61	0.30	BDL*	BDL*
30	11/01/2017	82.38	36.66	16.83	26.30	0.21	BDL*	BDL*

Continue ...

H. T. Shah **Lab Manager**





RESULT OF AMBIENT AIR QUALITY MONITORING

				AIR STR	IP			
Sr. No	Date of Sampling	Particulate Matter (PM10) µg/m³	Particulate Matter (PM 2.5) μg/m³	Sulphur Dioxide (SO2) µg/m³	Oxides of Nitrogen (NO2) µg/m³	Carbon Monoxide as CO mg/m³	Hydrocarbon as CH ₄ mg/m ³	Benzene as C ₆ H ₆ µg/m³
31	14/01/2017	51.40	21.66	17.83	34.36	0.69	BDL*	BDL*
32	18/01/2017	74.62	42.58	8.90	30.61	0.33	BDL*	BDL*
33	21/01/2017	65.53	27.49	10.43	24.98	0.45	BDL*	BDL*
34	25/01/2017	58.32	20.41	14.40	21.21	0.37	BDL*	BDL*
35	28/01/2017	77.59	40.40	18.52	29.70	0.48	BDL*	BDL*
36	01/02/2017	59.29	28.74	15.12	24.61	0.18	BDL*	BDL*
37	04/02/2017	48.49	18.74	9.78	18.57	0.39	BDL*	BDL*
38	08/02/2017	72.80	32.49	11.44	21.52	0.15	BDL*	BDL*
39	11/02/2017	52.62	24.58	13.56	32.58	0.48	BDL*	BDL*
40	15/02/2017	65.71	30.41	5.56	16.25	0.25	BDL*	BDL*
41	18/02/2017	56.31	27.49	7.92	19.20	0.30	BDL*	BDL*
42	22/02/2017	41.58	17.49	17.49	28.27	0.41	BDL*	BDL*
43	25/02/2017	54.31	31.66	6.34	20.86	0.31	BDL*	BDL*
44	01/03/2017	50.62	28.74	10.59	28.66	0.60	BDL*	BDL*
45	04/03/2017	42.80	18.74	17.59	32.40	0.31	BDL*	BDL*
46	08/03/2017	56.80	23.74	13.19	21.10	0.74	BDL*	BDL*
47	11/03/2017	61.29	31.66	6.42	25.58	0.33	BDL*	BDL*
48	15/03/2017	70.38	26.66	15.88	29.63	0.29	BDL*	BDL*
49	18/03/2017	64.20	33.74	11.51	33.47	0.24	BDL*	BDL*
50	22/03/2017	77.41	43.74	9.59	20.68	0.52	BDL*	BDL*
51	25/03/2017	67.41	25.41	5.58	16.82	0.48	BDL*	BDL*
52	29/03/2017	73.77	38.74	12.79	26.53	0.63	BDL*	BDL*
	TEST METHOD	IS:5182(Part 23):Gravimetric CPCB - Method (Vol.I,May-2011)	Gravimetric- CPCB - Method (Vol.I,May-2011)	IS:5182(Part II):Improved West and Gaeke	IS:5182(Part VI):Modified Jacob & Hochheiser (NaOH-NaAsO2)	NDIR Digital Gas Analyzer	SOP: HC: GC/GCMS/Gas analyzer	IS 5182 (Part XI):2006/CPCB Method

*Below detection limit

H. T. Shah **Lab Manager**





RESULT OF AMBIENT AIR QUALITY MONITORING

			NEAR SHANTIVAN COLONY'S	SSTP	
Sr. No.	Date of Sampling	Particulate Matter (PM10) µg/m³	Particulate Matter (PM 2.5) μg/m³	Sulphur Dioxide (SO2) µg/m³	Oxides of Nitrogen (NO2) µg/m³
1	03/10/2016	69.57	37.41	9.76	42.70
2	06/10/2016	50.61	20.37	18.42	30.44
3	10/10/2016	79.30	42.40	13.62	29.49
4	13/10/2016	68.58	38.66	10.75	24.54
5	17/10/2016	72.59	18.71	23.53	31.61
6	20/10/2016	67.29	39.49	27.95	38.46
7	24/10/2016	52.27	26.61	6.19	18.64
8	27/10/2016	81.58	44.48	14.32	21.45
9	30/10/2016	71.17	33.67	19.39	28.31
10	03/11/2016	64.52	29.52	12.38	18.39
11	07/11/2016	75.60	40.74	8.09	32.64
12	10/11/2016	56.70	30.76	5.40	19.49
13	14/11/2016	78.31	37.41	19.65	26.21
14	17/11/2016	50.11	23.70	15.19	29.38
15	21/11/2016	72.40	34.50	14.20	33.35
16	24/11/2016	86.07	39.49	24.12	23.46
17	28/11/2016	69.32	27.44	17.20	34.52
18	01/12/2016	70.49	37.41	10.45	27.15
19	05/12/2016	62.80	33.67	8.82	15.79
20	08/12/2016	52.58	21.62	12.69	21.26
21	12/12/2016	69.57	30.76	15.92	34.14
22	15/12/2016	88.72	51.55	21.51	39.29
23	19/12/2016	77.51	43.65	18.70	31.57
24	22/12/2016	50.30	29.52	6.19	25.49
25	26/12/2016	80.28	46.56	20.75	38.10
26	29/12/2016	65.63	23.70	13.49	29.47
27	02/01/2017	56.89	25.36	11.37	25.51
28	05/01/2017	69.32	42.40	7.17	14.24
29	09/01/2017	49.31	22.45	5.68	17.24
30	12/01/2017	53.56	27.44	10.90	28.27

Continue ...



H. T. Shah **Lab Manager**





RESULT OF AMBIENT AIR QUALITY MONITORING

			NEAR SHANTIVAN COLONY	'S STP	
Sr.N o.	Date of Sampling	Particulate Matter (PM10) μg/m³	Particulate Matter (PM 2.5) µg/m³	Sulphur Dioxide (SO2) µg/m³	Oxides of Nitrogen (NO2) µg/m³
31	16/01/2017	42.60	20.37	8.90	19.60
32	19/01/2017	60.40	30.35	14.57	21.25
33	23/01/2017	71.17	41.57	16.29	26.14
34	26/01/2017	66.55	28.68	6.50	30.18
35	30/01/2017	52.58	19.54	9.74	18.49
36	02/02/2017	60.27	28.68	16.14	24.90
37	06/02/2017	46.48	20.37	12.83	31.48
38	09/02/2017	56.58	25.36	19.44	28.19
39	13/02/2017	68.58	32.43	7.31	33.19
40	16/02/2017	73.39	39.49	17.58	22.32
41	20/02/2017	50.30	22.45	14.35	25.84
42	23/02/2017	65.69	37.41	11.23	35.30
43	27/02/2017	58.30	19.54	9.80	21.56
44	02/03/2017	67.41	29.52	15.32	30.33
45	06/03/2017	50.30	21.62	13.66	21.60
46	09/03/2017	75.60	37.41	17.92	19.70
47	13/03/2017	68.58	33.67	11.33	24.35
48	16/03/2017	86.38	26.61	14.42	22.31
49	20/03/2017	56.83	23.70	7.14	25.39
50	23/03/2017	82.31	40.74	12.50	17.09
51	27/03/2017	53.62	16.63	9.92	27.98
52	30/03/2017	44.57	15.38	5.41	12.82
	TEST METHOD	IS:5182(Part 23):Gravimetric CPCB - Method (Vol.I,May-2011)	Gravimetric- CPCB - Method (Vol.I,May-2011)	IS:5182(Part II):Improved West and Gaeke	IS:5182(Part VI):Modified Jacob & Hochheiser (NaOH-NaAsO2)

*Below detection limit







Dr. ArunBajpai



RESULTS OF NOISE LEVEL MONITORING

Result of Noise level monitoring [Day Time]

	Name of Landian		TI	L TERMINAL NR.I	MARINE BUILDIN	IG	
SR. NO.	Name of Location			Result [L	eq dB(A)]		
1101	Sampling Date & Time	07/10/2016	08/11/2016	06/12/2016	20/01/2017	17/02/2017	17/03/2017
1	6:00-7:00	58.4	61.9	58.1	59.2	64.2	68.3
2	7:00-8:00	62.4	62	65.1	62.4	67.1	64.4
3	8:00-9:00	65.4	60.7	68.4	62.8	67.8	62.4
4	9:00-10:00	62.5	63.5	61.4	68.4	66.3	68.4
5	10:00-11:00	69.8	69.8	63.4	68.1	70.3	64.4
6	11:00-12:00	72.8	72.5	66.4	63.4	68.3	64.2
7	12:00-13:00	71.6	71.5	62.1	69.8	63.5	68.5
8	13:00-14:00	69.4	65.3	70.4	72.4	67.3	68.4
9	14:00-15:00	70.4	64.8	68.1	74.8	63.6	68.9
10	15:00-16:00	65.1	64.5	65.4	69.8	65.2	72.5
11	16:00-17:00	63.4	68.8	63.4	67.1	68.4	65.3
12	17:00-18:00	62.8	63.4	66.8	62.4	64.2	63.9
13	18:00-19:00	69.4	67.9	62.8	60.4	67.3	66.8
14	19:00-20:00	67.1	71.2	69.1	63.1	70.2	65.4
15	20:00-21:00	65.1	70.8	66.4	61.7	65.2	68.3
16	21:00-22:00	63.2	61.9	62.8	65.4	64.5	64.4
	Day Time Limit*			75 Lec	q dB(A)		_

Result of Noise level monitoring [Night Time]

SR.	Name of Location		T1 TERMINAL NR.MARINE BUILDING							
NO.	Name of Location		Result [Leq dB(A)]							
1	Sampling Date & Time	07/10/2016	08/11/2016	06/12/2016	20/01/2017	17/02/2017	17/03/2017			
2	22:00-23:00	65.1	62.9	67.1	63.4	67.3	67.4			
3	23:00-00:00	68.1	66.1	65.4	61.7	64.2	65.7			
4	00:00-01:00	62.4	63.4	60.4	66.4	65.3	62.5			
5	01:00-02:00	59.4	60.8	65.8	59.4	62.1	60.5			
6	02:00-03:00	62.1	61.4	64.1	62.1	67.3	64.2			
7	03:00-04:00	63.1	63.5	63.8	65.1	66.3	62.7			
8	04:00-05:00	62.4	65.8	59.4	62.8	63.9	65.7			
9	05:00-06:00	61.7	63.8	60.4	61.8	61.5	63.5			
	Night Time Limit*			70 Lec	dB(A)					



H. T. Shah **Lab Manager**



Dr. ArunBajpai



RESULTS OF NOISE LEVEL MONITORING

Result of Noise level monitoring [Day Time]

	Name of Location			NEAR FIRE	E STATION				
SR. NO.	Name of Location	Result [Leq dB(A)]							
1101	Sampling Date & Time	14/10/2016	11/11/2016	23/12/2016	10/01/2017	14/02/2017	14/03/2017		
1	6:00-7:00	66.4	66.9	68.4	68.4	68.4	65.4		
2	7:00-8:00	61.4	68.7	65.4	70.4	65	66.3		
3	8:00-9:00	68.4	65.4	62.4	65.4	67.3	66.9		
4	9:00-10:00	70.4	70	68.1	65.1	63.5	67.4		
5	10:00-11:00	69.4	71.4	61.5	69.8	74.2	63.2		
6	11:00-12:00	65.4	70.9	73.4	65.2	71.3	62.4		
7	12:00-13:00	65.8	67.4	70.4	68.4	69.3	67.4		
8	13:00-14:00	62.4	64.5	68.1	71.8	67.1	65.3		
9	14:00-15:00	61.7	72.4	66.4	71.4	70.3	62.5		
10	15:00-16:00	67.8	71.9	67.4	69.1	65.2	68.4		
11	16:00-17:00	62.8	70.6	62.4	63.4	61.3	68.3		
12	17:00-18:00	69.4	65.3	63.8	62.8	63.2	68.7		
13	18:00-19:00	65.1	64.8	68.4	68.1	65.3	64.3		
14	19:00-20:00	66.8	70.2	66.4	62.8	68.2	62.7		
15	20:00-21:00	63.7	62.9	62.8	65.1	60.1	65.8		
16	21:00-22:00	67.4	66.9	65.1	66.9	65.2	63.6		
	Day Time Limit*			75 Lec	dB(A)		_		

Result of Noise level monitoring [Night Time]

	W. I.D. 570 P. 671 570 I									
SR.	Name of Location		NEAR FIRE STATION							
NO.	Name of Location		Result [Leq dB(A)]							
1	Sampling Date & Time	14/10/2016	11/11/2016	23/12/2016	10/01/2017	14/02/2017	14/03/2017			
2	22:00-23:00	62.1	67.9	68.4	67.2	63.2	63.2			
3	23:00-00:00	60.4	63.4	65.1	65.1	65.3	59.4			
4	00:00-01:00	58.1	60.9	65.8	62.1	69.3	60.3			
5	01:00-02:00	56.4	64.3	65.3	65.8	69.4	60.3			
6	02:00-03:00	62.1	62.7	60.4	61.7	67.3	65.3			
7	03:00-04:00	61.2	68.8	63.4	61.4	67.3	62.3			
8	04:00-05:00	63.4	63.2	68.4	61.4	69.3	60.2			
9	05:00-06:00	64.1	61.3	62.4	62.8	65.4	62.4			
	Night Time Limit*			70 Lec	q dB(A)					



H. T. Shah **Lab Manager**



Dr. ArunBajpai



RESULTS OF NOISE LEVEL MONITORING

Result of Noise level monitoring [Day Time]

	Name of Location	PUB/ADANI HOUSE								
SR. NO.	Name of Location	Result [Leq dB(A)]								
110.	Sampling Date & Time	04/10/2016	01/11/2016	20/12/2016	03/01/2017	10/02/2017	21/03/2017			
1	6:00-7:00	62.4	62.8	62.5	63.4	65.3	60.3			
2	7:00-8:00	65.1	63.5	66.4	60.4	67.8	63.4			
3	8:00-9:00	62.4	68.4	69.4	68.4	67.3	62.3			
4	9:00-10:00	65.7	64.9	62.4	65.1	70.2	67.4			
5	10:00-11:00	67.1	71.2	72.1	72.4	72.3	65.6			
6	11:00-12:00	62.8	73.1	70.8	70.5	66.4	68.4			
7	12:00-13:00	68.1	67.4	65.4	65.8	66.9	70.4			
8	13:00-14:00	63.1	68.6	62.4	63.4	69.3	65.3			
9	14:00-15:00	65.1	62.9	68.4	61.5	65.3	69.4			
10	15:00-16:00	72.4	66.8	66.4	68.4	63	69.7			
11	16:00-17:00	69.4	68.9	63.4	70.4	64.1	67.3			
12	17:00-18:00	68.1	65.8	65.1	67.1	62.3	65.3			
13	18:00-19:00	65.4	66.1	61.7	67.8	62.4	63.8			
14	19:00-20:00	66.1	67.5	68.4	65.1	60.2	64.3			
15	20:00-21:00	68.1	67.3	66.7	61.4	64.2	67.4			
16	21:00-22:00	62.8	62.8	62.4	62.8	65.1	63.8			
	Day Time Limit*			75 Le	q dB(A)		_			

Result of Noise level monitoring [Night Time]

SR.	Name of Location		PUB/ADANI HOUSE								
NO.	Name of Location	Result [Leq dB(A)]									
1	Sampling Date & Time	04/10/2016	01/11/2016	20/12/2016	03/01/2017	10/02/2017	21/03/2017				
2	22:00-23:00	62.1	64.8	65.4	65.1	67.3	67.4				
3	23:00-00:00	66.4	65.3	63.4	61.5	67.1	68.3				
4	00:00-01:00	62.4	61.4	63.8	63.4	64.2	63.2				
5	01:00-02:00	58.7	60.9	68.4	59.5	65.3	60.1				
6	02:00-03:00	54.1	62.7	61.4	60.4	68.2	60.4				
7	03:00-04:00	59.2	61.7	63.7	60.8	67.2	62.4				
8	04:00-05:00	60.4	62	60.4	65.4	62.8	65.3				
9	05:00-06:00	61.7	64.8	62.4	64.2	65.4	63.6				
	Night Time Limit*			70 Lec	q dB(A)						

- O-D

H. T. Shah Lab Manager





RESULTS OF NOISE LEVEL MONITORING

Result of Noise level monitoring [Day Time]

	Name of Location			AIRS	TRIP					
SR. NO.	Name of Location	Result [Leq dB(A)]								
1101	Sampling Date & Time	26/10/2016	16/11/2016	21/12/2016	05/01/2017	21/02/2017	15/03/2017			
1	6:00-7:00	50.4	54	52.4	52.1	52.4	54.3			
2	7:00-8:00	52.4	65.5	56.1	55.1	55.6	51.3			
3	8:00-9:00	61.4	61.3	56.4	59.1	61.3	58.4			
4	9:00-10:00	59.8	58.9	62.1	62.4	59.5	60.3			
5	10:00-11:00	63.4	62.3	59.4	60.4	62.3	62.4			
6	11:00-12:00	65.1	54.8	63.4	65.4	55.3	65.3			
7	12:00-13:00	62.4	62.8	62.4	62.4	59.5	63.2			
8	13:00-14:00	61.8	68.4	62.9	63.8	60.3	68.3			
9	14:00-15:00	64.7	57.8	66.4	65.8	60.8	68.3			
10	15:00-16:00	68.1	59.3	65.4	68.4	61.4	65.3			
11	16:00-17:00	66.4	60	62.7	62.4	58.3	64.2			
12	17:00-18:00	67.1	59.6	59.4	61.7	57.3	65.2			
13	18:00-19:00	62.4	64.8	59.1	61.5	57.2	61.3			
14	19:00-20:00	65.4	61.6	63.4	64.8	57.3	64.2			
15	20:00-21:00	63.8	62	61.4	68.4	62.4	63.2			
16	21:00-22:00	61.8	65.7	61.7	62.4	60.1	65.3			
	Day Time Limit*			75 Le	q dB(A)					

Result of Noise level monitoring [Night Time]

SR.	Name of Location		AIRSTRIP								
NO.	Name of Location	Result [Leq dB(A)]									
1	Sampling Date & Time	26/10/2016	16/11/2016	21/12/2016	05/01/2017	21/02/2017	15/03/2017				
2	22:00-23:00	58.1	52.1	56.1	56.4	56.4	59.4				
3	23:00-00:00	56.4	51.9	58.4	50.7	52.4	54.4				
4	00:00-01:00	54.1	50	51.4	57.1	46.6	54.8				
5	01:00-02:00	50.4	54.8	51.8	48.7	48.4	58.3				
6	02:00-03:00	58.1	54.2	46.5	52.1	48.4	50.3				
7	03:00-04:00	52.4	55.7	47.1	52.9	53.4	50.2				
8	04:00-05:00	57.1	52.9	50.4	58.1	55.6	51.4				
9	05:00-06:00	55.8	55.1	51.8	61.7	58.8	56.4				
	Night Time Limit*			70 Lec	dB(A)						



H. T. Shah **Lab Manager**



Dr. ArunBajpai



RESULTS OF NOISE LEVEL MONITORING

Result of Noise level monitoring [Day Time]

	Name of Location	NEAR SHANTIVAN STP								
SR. NO.	Name of Location	Result [Leq dB(A)]								
NO.	Sampling Date & Time	20/10/2016	21/11/2016	16/12/2016	23/01/2017	23/02/2017	27/03/2017			
1	6:00-7:00	56.1	58.9	56.1	59.4	58.3	58.3			
2	7:00-8:00	62.4	59.6	59.7	62.4	60.1	56.5			
3	8:00-9:00	59.4	65.4	62.4	63.8	60.4	63.5			
4	9:00-10:00	60.8	68.6	62.5	69.8	64.2	68.4			
5	10:00-11:00	68.4	64.3	69.5	74.1	67.2	65.2			
6	11:00-12:00	65.4	67.5	65.4	70.4	65.2	61.3			
7	12:00-13:00	68.1	68.3	62.4	62.5	68.2	67.4			
8	13:00-14:00	65.2	68.9	70.4	68.7	67.2	68.3			
9	14:00-15:00	65.1	70.1	63.4	68.1	68.7	65.2			
10	15:00-16:00	62.8	71.6	68.1	65.2	66.2	64.2			
11	16:00-17:00	68.1	70.8	66.4	62.5	62.1	68.9			
12	17:00-18:00	62.4	68.4	62.8	65.1	67.2	65.3			
13	18:00-19:00	69.4	65.3	59.8	61.4	65.3	66.7			
14	19:00-20:00	65.8	69	62.4	63.8	65.1	69.3			
15	20:00-21:00	64.2	68.4	58.1	65.4	63.1	62.4			
16	21:00-22:00	62.7	67.6	56.8	64.8	64.2	65.7			
	Day Time Limit*			75 Lec	dB(A)		_			

Result of Noise level monitoring [Night Time]

SR.	Name of Location			NEAR SHAN	NTIVAN STP				
NO.	Name of Location	Result [Leq dB(A)]							
1	Sampling Date & Time	20/10/2016	21/11/2016	16/12/2016	23/01/2017	23/02/2017	27/03/2017		
2	22:00-23:00	63.4	60.1	62.4	65.4	61.2	64.3		
3	23:00-00:00	61.2	61.2	55.4	62.1	65.3	62.4		
4	00:00-01:00	59.4	58.4	58.1	58.4	65.8	60.5		
5	01:00-02:00	57.1	57.3	57.1	58.1	66.4	62.6		
6	02:00-03:00	60.4	63.8	57.9	58.6	62.3	58.3		
7	03:00-04:00	63.1	68.9	60.4	60.4	65.1	61.7		
8	04:00-05:00	58.1	62.4	61.4	63.7	61.3	63.5		
9	05:00-06:00	62.1							
	Night Time Limit*			70 Lec	q dB(A)				



H. T. Shah **Lab Manager**



Dr. ArunBajpai



Recognised by MoEF. New Delhi Under Sec. 12 of Environmental (Protection) Act-1986

RESULT OF STACK MONITORING

SR. NO.	TEST PARAMETERS	UNIT	STD. LIMIT	THERMIC FLUID HEATER (BITUMEN)	HOT WATER SYSTEM-1	HOT WATER SYSTEM-2	TEST METHOD
					OCTOBER 16		
1	Particulate Matter	mg/Nm ³	150	14.63	25.82	21.57	IS:11255 (Part-I):1985
2	Sulfur dioxide	ppm	100	5.99	9.59	7.62	IS:11255 (Part-II):1985
3	Oxides of Nitrogen	ppm	50	32.40	33.31	35.47	IS:11255 (Part-VII):2005
					NOVEMBER 16		
1	Particulate Matter	mg/Nm³	150	22.83	32.75	27.63	IS:11255 (Part-I):1985
2	Sulfur dioxide	ppm	100	4.02	7.51	8.61	IS:11255 (Part-II):1985
3	Oxides of Nitrogen	ppm	50	31.27	39.76	33.52	IS:11255 (Part-VII):2005
					DECEMBER 16		
1	Particulate Matter	mg/Nm ³	150	15.80	28.60		IS:11255 (Part-I):1985
2	Sulfur dioxide	ppm	100	3.20	5.65		IS:11255 (Part-II):1985
3	Oxides of Nitrogen	ppm	50	27.94	34.43		IS:11255 (Part-VII):2005
					JANUARY 17		
1	Particulate Matter	mg/Nm ³	150	11.72			IS:11255 (Part-I):1985
2	Sulfur dioxide	ppm	100	4.80			IS:11255 (Part-II):1985
3	Oxides of Nitrogen	ppm	50	35.83			IS:11255 (Part-VII):2005
					FEBRUARY 17		
1	Particulate Matter	mg/Nm ³	150				IS:11255 (Part-I):1985
2	Sulfur dioxide	ppm	100				IS:11255 (Part-II):1985
3	Oxides of Nitrogen	ppm	50				IS:11255 (Part-VII):2005
					MARCH 17		
1	Particulate Matter	mg/Nm ³	150	18.62	34.34	29.34	IS:11255 (Part-I):1985
2	Sulfur dioxide	ppm	100	5.75	6.57	8.54	IS:11255 (Part-II):1985
3	Oxides of Nitrogen	ppm	50	31.56	39.60	34.50	IS:11255 (Part-VII):2005

*Below detection limit Results on 11 % O2 Correction when Oxygen is greater than 11 %.



H. T. Shah **Lab Manager**



Dr. ArunBajpai



MINIMUM DETECTION LIMIT [MDL]

Water par	Water parameter(mg/L)								
Sr. No.	Test parameter	MDL							
1	Total Suspended Solids	1							
2	Oil & Grease	1							
3	BOD	3							
4	COD	5							
5	Total Dissolved Solids	3							
6	Sulphate	0.3							
7	Ammonical Nitrogen	0.05							
8	Nickel	0.01							
9	Phenolic Compound	0.001							
10	Fluoride	0.01							
11	Copper	0.013							
12	Sulphide	0.01							
13	Cyanide	0.0001							
14	Residual Chlorine	0.1							
15	Boron	0.02							
16	Insecticides/Pesticides	0.01							
17	Nitrate Nitrogen	0.15							
18	Phosphorous	0.15							
19	Petroleum Hydrocarbon	0.01							
20	Lead	0.005							
21	Mercury	0.0005							
. 22	Zinc	0.022							
23	Cadmium	0.001							
. 24	Arsenic	0.00015							
Sediment p	parameter(mg/kg)								
1	Petroleum Hydrocarbon	0.2							

Stack parameter							
Sr. No.	Test parameter	MDL					
1	Particulate Matter (mg/Nm3) 10						
2	Sulphur Dioxide(ppm)	1.52					
3	Oxides of Nitrogen (ppm)	2.65					

	Ambient Air Parameter							
1	Particulate Matter (PM10)	10						
2	Particulate Matter (PM 2.5)	10						
3	Sulphur Dioxide (SO2) (µg/m3)	5						
4	Oxides of Nitrogen (NO2) (µg/m3)	5						
5	Benzene as C6H6 (µg/m3)	2						
6	Carbon Monoxide as CO (mg/m3)	0.1						
7	Hydrocarbon as CH4 (mg/m3)	0.15						
8	Hydrogen Sulphide (H2S) (µg/m3)	6						









Dr. ArunBajpai Lab Manager (Q)



RESULTS OF BORE HOLE WATER

					RESULTS			
SR. NO	TEST PARAMETERS	UNIT	OPP. DRUB RAI	OPP. DRUB RAILWAY STATION NEAR PUB BUILDING		BUILDING	SEZ MAIN GATE NEAR FLYOVER BRIDGE	
	GPS Location		N 22° 43.073′	S 069° 39.861′	N 22° 46.761′	S 069° 40.999′	N 22° 48.446′ S 069° 42.238′	TEST METHOD
	Sampling Date		18/10/2016	18/01/2017	18/10/2016	18/01/2017	18/10/2016	TEST WIETTIOD
	Sampling Time		10:45	11:25	10:25	11:50	9:50	
	Chatus of Tido		L-09:17 & 1.51 m	H-10:48 & 4.91 m	L-09:17 & 1.51 m	H-10:48 & 4.91 m	L-09:17 & 1.51 m	
	Status of Tide		L-21:27 & 0.67 m	L-16:52 & 2.17 m	L-21:27 & 0.67 m	L-16:52 & 2.17 m	L-21:27 & 0.67 m	
1	pН		7.57	7.92	7.95	8.11	7.48	IS3025(P11)83Re.02
2	Salinity	mg/L	15.24	22.20	4.58	5.37	0.194	APHA 2520B
3	Oil & Grease	mg/L	BDL*	BDL*	BDL*	BDL*	BDL*	APHA(22 nd Edi)5520D
4	Hydrocarbon	mg/L	BDL*	BDL*	BDL*	BDL*	BDL*	GC/GC-MS
5	Lead as Pb	mg/L	0.011	0.012	BDL*	BDL*	BDL*	AAS APHA(22 nd Edi)3111 B
6	Arsenic as As	mg/L	BDL*	BDL*	BDL*	BDL*	BDL*	AAS APHA 3114 B
7	Nickel as Ni	mg/L	BDL*	BDL*	BDL*	BDL*	BDL*	AAS APHA(22 nd Edi)3111 B
8	Total Chromium as Cr	mg/L	0.02	0.019	0.022	0.018	BDL*	AAS 3111B
9	Cadmium as Cd	mg/L	BDL*	BDL*	BDL*	BDL*	BDL*	AAS APHA(22 nd Edi)3111 B
10	Mercury as Hg	mg/L	BDL*	BDL*	BDL*	BDL*	BDL*	AAS APHA- 3112 B
11	Zinc as Zn	mg/L	0.104	0.93	0.056	0.047	BDL*	AAS APHA(22 nd Edi)3111 B
12	Copper as Cu	mg/L	BDL*	BDL*	BDL*	BDL*	BDL*	AAS APHA(22 nd Edi)3111 B
13	Iron as Fe	mg/L	0.098	0.083	0.48	0.37	0.024	AAS APHA(22 nd Edi)3111 B
14	Insecticides/Pesticides	mg/L	BDL*	BDL*	BDL*	BDL*	BDL*	GC/GC-MS
15	Depth of Water Level from Ground Level	meter	1.75	1.90	2.20	1.82	2.40	



H. T. Shah Lab Manager



Annexure - 5

Cost of Environmental Protection Measures

Sr.	Activity			Budgeted Cost (INR in Lakh)	
IVO.		2014 - 15	2015 - 16	2016 - 17	2016 - 17
1.	Environmental Study / Audit and	29.87	45.45	36.78	49.98
	Consultancy				
2.	Legal & Statutory Expenses	11.26	3.30	4.76	7.88
3.	Environmental Monitoring	23.76	26.80	27.95	32.82
	Services				
4.	Hazardous Waste Management &	9.56	34.56	12.52	12.75
	Disposal				
5.	Environment Day Celebration	7.01	7.18	6.71	12.00
6.	Treatment and Disposal of Bio-	1.00	1.22	1.27	1.44
	Medical Waste				
7.	Mangrove Plantation	127.97	53.28	46.18	30.00
8.	Mangrove Monitoring &	36.75	20.36	26.20	40.00
	Conservation				
9.	Horticulture Expenses	380.27	434.72	555.00	516.00
10.	O&M of Sewage Treatment Plant	30.78	18.18	61.50	98.85
	and Effluent Treatment Plant				
	(including STP, ETP of Port & SEZ &				
	Common Effluent Treatment Plant)				
11.	Expenditure of Environment	184.91	135.90	131.83	130.32
	Dept. (Apart from above head)				
	Total	843.14	837.73	910.70	932.04

Annexure - 6





APSEZL/EnvCell/2016-16/055

Date: 17.02.2017

To.

Regional Officer

Regional Office, Gujarat Pollution Control Board (East - Kutch), Sector No. 8, Gandhidham, Kutch - 370201.

Subject: Submission of compliance to observation/suggestion/instruction made by GPCB officials during inspection.

Reference: GPCB Inspection letter dated 09.02.2017, PCB ID: 17739 (Annexure - 1)

Dear Sir.

With reference to the above mentioned subject, APSEZL is submitting the compliance details of your observations as below:

✓ Our Reply against your Observation: APSEZL will obtain CC&A-Amendment for new Edible Oil storage tanks after getting CTE-Amendment.

APSEZL is submitting the compliances regularly and hope the above mentioned submission is in line with requirement.

Thanking you,

For, Adani Ports and Special Economic Zone Ltd.

Authorised Signatory

Copy to: Head Office, Gujarat Pollution Control Board, Gandhinagar - 382010.

Gyland Pallation Control Romo Sector No. 10 A Oheren er vor a den jade

PCB ID: 17739

APSEZL/EnvCell/2016-16/055

Date: 17.02.2017

To,,

Regional Officer

Regional Office, Gujarat Pollution Control Board (East - Kutch), Sector No. 8, Gandhidham. Kutch - 370201.

Subject: Submission of compliance to observation/suggestion/instruction made by GPCB officials during inspection.

Reference: GPCB Inspection letter dated 09.02.2017, PCB ID: 17739 (Annexure - 1)

Dear Sir.

With reference to the above mentioned subject, APSEZL is submitting the compliance details of your observations as below:

✓ Our Reply against your Observation: APSEZL will obtain CC&A-Amendment for new Edible Oil storage tanks after getting CTE-Amendment.

APSEZL is submitting the compliances regularly and hope the above mentioned submission is in line with requirement.

Thanking you,

For, Adani Ports and Special Economic Zone Ltd.

Authorised Signatory

Copy to: Head Office, Gujarat Pollution Control Board, Gandhinagar - 382010.

Regional Office Gujarat Pollution Control Board

Kutch (East)



गुलरात अह्मण नियंभण जोर्

आहेशिङ ङ्गेरी : इस्छ (पूर्व)

કંડલા પોર્ટ ટ્રસ્ટનું વહીવટી ગકાન રૂમ નં. ૨૧૫, ૨૧૬, ૨૧૧ માળ, રોકટર નં. ૮, ગાંધીધામ-૩૭૦૨૦૧, કચ્છ

तपास माटे हाणव धवानी सूराना (नोटीस)

પાણી અધિનિયમ ૧૯૭૪ ની કલમ - ૨૩, હવા અધિનિયમ ૧૯૮૧ ની કલમ - ૨૪ અને પર્યાવરણ (સુરક્ષા) અધિનિયમ - ૧૯૮૬ની કલમ-૧૦ હેઠળ બાયો મેડીકલ વેસ્ટ નિયમ-૨૦૦૮ હેઠળ અમોને મળેલ સંતાની રૂએ અમો નીચે સહી કરનાર અમોને જરૂરી લાગે તેની સહાય લઈને તમામ સમયે નીચેના હેતુઓ માટે આપની જગ્યામાં દાખલ થવાનો અને તપાસ કરવાનો અધિકાર ધરાવીએ છીએ.

- (૧) અમોને સોંપેલા રાજ્ય બોર્ડ/કેન્દ્ર સરકારના કાર્ચ બજાવવાના હેતુ ગાટે
- (૨) આવા કોઈ કાર્યો બજાવવાના છે કે કેમ અને તેમ હોય તો કઈ રીતે બજાવવાના છે અથવા આ અધિનિયમ અથવા તે હેઠળ કરેલા નિયમોની અથવા આ અધિનિયમ હેઠળ બજાવેલી કોઈ નોટીસની, કરેલા કોઈ હુકમની, આદેશની અથવા આપેલા કોઈ અધિકાર પત્રની કોઈ જોગવાઈનું પાલન કરવામાં આવી રહ્યું છે કે પાલન કરવામાં આવ્યું છે કે કેમ તે નક્કી કરવાના હેતુ માટે.
- (3) કોઈ સાધન સામગ્રી, એોદ્યોગિક પ્લાન્ટ રેકર્ડ, રજસ્ટર, દસ્તાવેજ અથવા અન્થ કોઈ મહત્વની વસ્તુની તપાસ કરવા અને તેનો કસોટી કરવાના હેતુ માટે અથવા જે જગ્યામાં તેને એમ માનવાને કારણ હોય કે આ કાયદા કે તે હેઠ ળ કરેલા નિયમો મુજબ કોઈ ગુનો કરવામાં આવ્યો છે, અથવા થવાની તૈયારીમાં છે, તેવી કોઈ જગ્યાની ઝડતી લેવા માટે અને તેને એમ માનવાને કારણ હોય કે આ કાયદા કે તે હેઠળ કરેલ નિયમો હેઠળ કરેલ શિક્ષાપાત્ર કોઈ ગુનો કર્યાનો પુરાવો, તેવા સાધન સામગ્રી ઓદ્યોગિક પ્લાન્ટ, રેકર્ડ, રજસ્ટર, દસ્તાવેજ અથવા અન્ય મહત્વની વસ્તુ કબજે લેવા માટે અમે નીચે જણાવેલ સમચે દાખલ થઈએ છીએ.

ઉદ્યોગ/માં દાખલ થવાનો સમય : સવારના / ર ર. પારી સાથે સહાય માટે નીચેની વ્યક્તિઓ પણ છે. ૧. R.R. Virda (ASS)	2 phisirat grag:
e.	(1) CTE amendment nor GIE CCA amendment shay.
अति, Adami Jorts & Special Economic Zone Utd. (tig shrape Termine) at Navinal Island only) अधिकारी अधिकारी अधिकारी आ सुरावा (जोटीस) गेजवनारनी सही	સહી: <u>Ruhn</u> પુંગામ: <u>R.H. Jivani</u> હોદ્દો: <u>S.O.</u>

Annexure - 7

adani

Annexure – 7
Organogram of Environment Management Cell, APSEZ, Mundra

