

#### APSEZL/EnvCell/2025-26/015

Date: 24.05.2025

Τo,

#### The Inspector General of Forest / Scientist C,

Integrated Regional Office (IRO), Ministry of Environment, Forest and Climate Change, Karmayogi Bhawan, Block-3, F-2 Wing, 5<sup>th</sup> Floor, Near CH-3 Circle, Sector – 10A Gandhinagar – 382010. E-mail: <u>eccompliance-guj@gov.in</u>, <u>iro.gandhingr-mefcc@gov.in</u>

- Sub : Half yearly Compliance report of Environment Clearance for the project namely "Development of Multipurpose berth (Terminal- 2) at Mundra Port, Dist. Kutch"
- **Ref** : Environment clearance under CRZ notification granted to M/s Adani Ports & SEZ Limited vide letter dated 5<sup>th</sup> February 2007 bearing no. 11-84/2006- IA.III

#### Dear Sir,

Please refer to the above cited reference for the said subject matter. In connection to the same, it is to state that copy of the compliance report for the Environmental and CRZ Clearance for the period of October 2024 to March 2025 is being duly uploaded on the Parivesh Portal.

Additionally, a soft copy of the same is being submitted through soft copy (e-mail communication).

Kindly consider the above submission and acknowledge.

Thank you, Yours Faithfully, For, **M/s Adani Ports and Special Economic Zone Limited** 

Bhagwat Swaroop Sharma Head – Environment Mundra & Tuna Port

#### Encl: As above

#### Copy to:

- 1) The Director (IA Division), Ministry of Environment, Forests & Climate Change, Indira Paryavaran Bhawan, Jor Bagh Road, New Delhi-110003.
- The Zonal Officer, Regional Office, CPCB Western Region, Parivesh Bhawan, Opp. VMC Ward Office No. 10, Subhanpura, Vadodara – 390023.
- 3) The Member Secretary, GPCB Head Office, Paryavaran Bhavan, Sector 10 A, Gandhi Nagar 382010.
- The Director, Forests & Environment Department, Block 14, 8<sup>th</sup> floor, Sachivalaya, Gandhi Nagar 382010.
- 5) The Regional Officer, Regional Office GPCB (Kutch-East), Gandhidham 370201.

Adani Ports and Special Economic Zone Ltd Adani House, PO Box No. 1 Mundra, Kutch 370 421 Gujarat, India CIN: L63090GJ1998PLC034182 Tel +91 2838 25 5000 Fax +91 2838 25 51110 info@adani.com www.adani.com

Registered Office: Adani Corporate House, Shantigram, Nr. Vaishno Devi Circle, S.G. Highway, Khodiyar, Ahmedabad – 382421, Gujarat, India



# Environmental Clearance Compliance Report of



# Multipurpose Berth (Terminal -2) at Mundra Port, Dist. Kutch, Gujarat

## of

## Adani Ports and SEZ Limited

Period: October – 2024 to March – 2025



## <u>Index</u>

Sr. No.		Page Nos.	
1	Environment an	d CRZ Compliance Report	1 - 47
	Annexures		
	Annexure – A	Compliance report of CRZ recommendations	49 - 64
	Annexure – 1	CC&A-Amendment Order- MPT	66 - 68
	Annexure – 3	Details on Mangroves afforestation & Green belt development	70 - 71
	Annexure – 3	Adani Foundation – CSR Report for the FY 2024-25	73 - 132
	Annexure – 4	Report of Algae Removal at Mangroves	134 - 134
	Annexure – 5	Half Yearly Environment Monitoring Summary Report	136 - 216
2	Annexure – 6	Acknowledgement Copy GPCB Inspection Reply and Latest GPCB Lab Test Report-MPT	218 - 220
	Annexure – 7	Renewed Copy of ZWL Certificate-APSEZ, Mundra	222 - 222
	Annexure – 8	Budget spent for environmental protection expenditure	224 - 224
	Annexure – 9	Compliance Report of CIA EMP	226 - 324
	Annexure – 10	Report of Regional Level Pollution Response exercise	326 - 330
	Annexure – 11	Photographs of Installed RECD on DG Sets	332 - 334
	Annexure – 12	Copy of CC&A Amendment Order-West Port	336 - 337
	Annexure – 13	Copy of CTE-Fresh for Desal Plant-MPL	339 - 342
	Annexure – 14 Details of Fisherfolk Expenditure		



• Chronology of company name change from **M/s. Gujarat Adani Port Limited** to **M/s. Adani Ports and Special Economic Zone Ltd.** was submitted along with half yearly EC Compliance report for the period Apr'21 to Sep'21.



Half yearly Compliance report of Environment and CRZ Clearance for the project namely "Development of Multipurpose berth (Terminal – 2) at Mundra Port, Dist. Kutch" issued vide MoEF letter no. 11-84/2006-IA.III dated 5<sup>th</sup> February 2007.

Sr. No.	Conditions as per clearance letter		C	Compliance SI 31-03-2		
A. Sp	pecific Condition	•				
(i)	All the conditions stipulated by Forests Environment Department, Government of Gujarat vide their letter no. ENV-10-2005-222-P dated 12/10/2006 should be strictly implemented.	Poin issue	ed vide le	•	of CRZ recom NV-10-2005-22 <b>exure – A.</b>	
(ii)	No Objection Certificate from Gujarat State Pollution	Com	plied.			
	Control Board should be obtained before initiating the project.			•	ction Certificate 11944 dated 27 <sup>tr</sup>	
		vide 2026 were for th Cons are c to ti	consent no. 5. The copy submitted a he period Oct sent to Estab obtained from me as per th	AWH-11704 of renewed ( long with pre 21 to Mar'22 lish (CtE) and GPCB and re ne progress (	s been renewed 5 valid till 20 <sup>th</sup> Consent to open vious EC Compli d Consent to Op enewed/amende of the project a mentioned belov	November rate (CC&A) iance report perate (CtO) d from time activity. The
		Sr. No.	Permission	Project	Ref. No. / Order No.	Valid till
		1	CtO – Renewal	Mundra Port Terminal	AWH-117045	20.11.2026
		2	CtE – Amendment	WFDP	17739 / 15618	18.05.2027
		3	CC&A Correction	Mundra Port Terminal	PC/CCA-KUTCH- 39(8)/GPCB ID 17739/748148	20.11.2026
		4	CC&A – Amendment	Mundra Port Terminal	Consent No. WH- 141598	20.11.2026
		earlie Cons	er compliance ent to operat	e report subm e (CC&A) (Sr.	2) was submitter ission. The copy No. 1) were subr report for the p	of renewed



Sr.	Conditions as per clearance	Compliance Status as on
No.	letter	<b>31-03-2025</b>
		to Mar'22. A copy of CCA correction letter was submitted along with half yearly compliance report for the period of Apr'23 to Sept'23.
		The permission mentioned above (Sr. No. 4) CC&A- Amendment for Mundra Port Terminal for increase in Cargo Handling Capacity i.e. Liquid Cargo & Container Cargo by developing new berths along with its supporting infrastructure facilities/ utilities and regularizing General / Dry Cargo handling capacity in line with existing port capacity.
		A copy of CC&A Amendment permission mentioned above (Sr. No. 4) is attached as <b>Annexure – 1</b> .
(iii)	The proposed project should not handle any hazardous	Complied.
	goods and cargo.	Only containers and dry cargo is being handled on Multi- Purpose Berth (Terminal – 2).
		During the compliance period, no hazardous cargo / goods are handled at the Multi-Purpose Berth (Terminal – 2).
(iv)	Quarantine condition should	Complied.
	be provided for keeping the hazardous containers if they are accidentally received.	Only containers and dry cargo is being handled on Multi- Purpose Berth (Terminal – 2).
		During the compliance period, no hazardous cargo / goods are handled at the Multi-Purpose Berth (Terminal – 2).
(v)	Green belt area should be	Complied.
	developed along the project and budget earmarked.	Green belt was developed 72.67 ha. Total 149959 trees were planted with the density of 2063 Nos. per hectare within the port area. So, far APSEZ has developed 458 ha. area as greenbelt with plantation of more than 9.06 Lacs Lacs saplings within the APSEZ area.
		To enhance the marine biodiversity, till Mar'25 APSEZ has carried out mangrove afforestation in 4140 ha. area across the coast of Gujarat. Total expenditure for the same till date is INR 1592.8 lakh.



Sr. No.	Conditions as per clearance letter	Compliance Status as on 31-03-2025
		Details on Mangroves afforestation & Green belt development carried out by APSEZ till date is annexed as <b>Annexure – 2</b> .
		Other than this Adani Foundation – CSR Arm of Adani Group at Mundra-Kutch has initiated multi-species plantation of mangroves in Luni village in association with GUIDE, Gujarat. During 2018-2019 (Phase-I) multi-species mangrove plantation was carried out in 10 ha, during Phase-II (2019-2020) it was 02 ha and during Phase III (2020-2021) it is 01 ha. During FY 2021-22, 03 ha area coastal stretches have been planted with species. During current FY 2022-23, 04 Hector plantation has been planted with various species. Total 20 Ha. Multi-species mangrove plantation has been carried out till March-23 association with M/s. GUIDE, Gujarat.
		These plantations are diligently maintained and continually monitored. Notably, these forests have evolved into a thriving habitat for various marine and migratory bird species, enriching the local ecosystem.
		Please refer attached <b>Annexure – 3</b> for CSR activity report carried out by Adani Foundation.
(vi)	A disaster management plan covering emergency evacuation mechanism etc.	Complied. Disaster Management plan is in place and implemented to
	to deal with natural disaster event should be prepared and furnished to the ministry.	deal with natural disasters such as cyclone, earthquake, flood/heavy rain and tsunami. Updated DMP was submitted to the MoEF & CC along with half yearly compliance report for the period from Apr – 2016 to Sep – 2016 and there is no further change in that.
		On Site Emergency Response Plan and Crisis Management Plan is in place and implemented. The updated (Aug'23) Onsite emergency plan was submitted during the compliance period Apr'23 to Sep'23.
(vii)	The company must take up and earmark adequate funds	Complied.
	for the socio-economic development and for welfare	RO Plants are provided at Samaghogha, Siracha village & Vallabh Vidyalaya at Mundra village. To reduce water born



Sr. No.	Conditions as per clearance letter	Compliance Status as on 31-03-2025
140.	measures in the area including drinking water supply, vocational training, fishery related development	disease and women drudgery to get water, Potable water is provided to the fishermen communities at different vasahat through water tanker since 10 years.
	programmes (like cold storages)	APSEZ is actively working with local community around the project area and provides required support for their livelihood and other concerns through the CSR arm – Adani Foundation. Adani Foundation is working in main five persuasions as below.
		<ul> <li>Education</li> <li>Community Health</li> <li>Rural Infrastructure</li> <li>Sustainability Livelihood</li> <li>Skill Development</li> </ul>
		Brief information about activities in the main five persuasions is mentioned below. Activities carried out for the same are summarized as below.
		Area Activity
		<ul> <li>Community Health</li> <li>Mobile Heath Care Units and Rural Clinics</li> <li>7 Rural Clinics</li> <li>7 Rural Clinics</li> <li>5 villages of Mundra &amp; 2 village Mandvi block has benefited by rural clinic service.</li> <li>Total 23799 Patients Benefitted in FY 24- 25 (direct &amp; indirect) by Mobile van and rural clinic.</li> <li>Provided 52,063 medical health services.</li> <li>45602 nos. patients have been supported for operations, OPD, IPD, Medicines and lab-test at Adani Hospital Mundra Pvt. Ltd.</li> </ul>
		<ul> <li>Financial Assistance for Critical Illness</li> <li>Understanding the burden of life- threatening diseases on economically weaker families, the Foundation provides financial support for patients suffering from heart, liver, kidney diseases, and</li> </ul>



No.	letter	31-03-2025 cancer. In the current year alone, 45,602
		patients from Mundra, Mandvi, and Anjar Blocks have received critical medical assistance at Adani Hospital, Mundra, in collaboration with Adani GK General Hospital, Bhuj.
		<ul> <li>General_Health Camp</li> <li>It aims to make quality healthcare accessible to underserved communities by providing free consultations and basic medical services.</li> <li>Doctors conducted health check-ups, including blood pressure monitoring, respiratory assessments, and screening for seasonal illnesses. Patients were also provided with necessary medicines on the spot, ensuring timely treatment and care. Such camps play a vital role in promoting health awareness and addressing common health issues in rural areas where access to healthcare is limited. In the current year 1922 patients benefited though General Health Camp</li> </ul>
		<ul> <li>Specialty Health Camp</li> <li>It organizes to support focused medical care to rural communities through consultations from specialists such as gynecologists, pediatricians, orthopedists, ophthalmologists, and physicians. The primary objective is to address critical health issues among women and children, particularly during pregnancy, to prevent maternal and infant mortality. Additionally, Specialty Health Camps are organized promptly in response to disease outbreaks in villages, ensuring quick medical support and controlling the spread of illnesses. In the current year 3217 patients benefited through Specialty Health Camp.</li> <li>Eye Vision Care Initiative</li> </ul>



From : Oct'24 To : Mar'25

Sr.	Conditions as per clearance	Compliance Status as on
No.	letter	31-03-2025
		<ul> <li>This year, Adani Foundation, in collaboration with Vision Spring, has launched a comprehensive Eye Vision Care program to address uncorrected refractive errors and improve eye health in the community. The initiative focuses on students ("See to Learn"), SHG women ("See to Earn"), and APSEZ drivers ("See to Be Safe"), ensuring better education, livelihood, and road safety. It also promotes "Vision for All" across the community. It is a holistic eye care campaign starting from the process of registration to eyeglass dispensing, and cataract surgery support. In the current year 10,000 patients benefited though Eye Vision Care program.</li> </ul>
		<ul> <li>Cataract-Free Mundra Initiative</li> <li>To combat vision loss among the elderly, the Cataract-Free Mundra campaign has screened 567 individuals at the village level.</li> <li>Patients identified with cataracts are referred to GK General Hospital, Bhuj, for surgery, followed by post- operative care and follow-ups. This initiative has restored vision for many senior citizens, helping them regain independence and quality of life. In the current year 68 successful cataract operations through Cataract-Free Mundra campaign.</li> </ul>
		<ul> <li>Menstrual Hygiene Awareness Camps</li> <li>Promoting health and dignity among adolescent girls and women, menstrual hygiene awareness camps are regularly organized in schools and community centers. These sessions focus on educating participants about menstrual health, hygiene practices, and breaking cultural taboos. Sanitary pads are also distributed to encourage proper menstrual care and improve overall health outcomes for women and girls.</li> </ul>



From : Oct'24 To : Mar'25

Sr.	Conditions as per clearance	Compliance Status as on
No.	letter	31-03-2025
		<ul> <li>Medical Services Data from April 2024 to March - 2025:</li> <li>Mobile Van - 11066 beneficiaries</li> <li>Rural Clinic - 2500 beneficiary</li> <li>Medical Support &amp; Dialysis - 2733 beneficiary</li> <li>General Health Camp - 1922 beneficiary</li> <li>Specialty Health Camp - 3217 beneficiaries</li> <li>Blood Donation Camp - 2902 beneficiary</li> <li>Cataract Camp - 567 beneficiaries</li> <li>Eye Vision Care - 10000 beneficiaries</li> <li>Driver Health Check Up - 7156 beneficiaries</li> </ul>
		<ul> <li>Animal Husbandry:         <ul> <li>Fodder support to 24 Villages, benefiting 36808 cattle, Dry Fodder Support - 15,74,250 Kg &amp; Green Fodder Support - 51,66,805 Kg</li> <li>Under the Preventive Health Care program, the Foundation, in partnership with the Animal Husbandry Department, organizes regular cattle health camps across 24 villages. These camps provide veterinary check-ups, vaccinations, and treatments for common diseases. Lifesaving vaccines, such as those for Footand-Mouth Disease (FMD) and Clostridial infections, help ensure long-term immunity and healthier livestock. Additionally, medicines and vaccines are supplied by the Foundation.</li> <li>Cattle vaccinated -14,056</li> <li>Deworming tablet distributed – 1460</li> <li>Cattle benefited – 15000+</li> </ul> </li> <li>Sustainable Livelihood – Fisher folk, Agriculture &amp; Women</li> <li>88 Self Help Groups</li> <li>88 Self Help Groups in coordination with National Rural Livelihood Mission.</li> <li>920+ Members</li> <li>Over Rs.39 Lacs Saving Amount Corpus</li> </ul>



Sr. No.	Conditions as per clearance letter	Compliance Status as on 31-03-2025
		<ul> <li>Job Sourcing - Govt</li> <li>11 Women supported for application and process of Gram Rakshak Dal, Bank Sakhi, Bima Sakhi and Professional Resource Person.</li> <li>Average income Rs.7500 Per Month</li> <li>Making SHG Self Reliant</li> <li>16 SHG are making strides towards self-reliance. Various handicrafts, dry and fresh food making, stitching, tie and die etc.</li> <li>175+ women - Monthly average income @ Rs.7000 of each member/Month</li> <li>Social Empowerment</li> <li>4 Livelihood Enhancement Training through RSETI</li> <li>Financial support for business set up</li> <li>Legal rights and domestic violence workshops</li> <li>Family counselling for Job Sourcing</li> <li>Job Sourcing - Private</li> <li>Coordination for Job by Unnati Portal with Adani Group company companies, Britania, B Medical and Emphazer company</li> <li>758 Women supported till date for job sourcing.</li> <li>Average income Rs.10,800 Per Month</li> <li>Chettana" - INITIATIVE WITH GENDER DIVERSITY</li> <li>Adani Foundation, in collaboration with Unnati Portal and Adani Solar, launched an initiative to provide equal opportunities for employment and self-development to women from Kutch.</li> <li>Till Now 614 women from Kutch are successfully employed at Adani Solar, marking a significant step towards their economic empowerment and fostering gender diversity in the workforce.</li> </ul>
		Highlights of the Work done by our SHG!



From : Oct'24 To : Mar'25

Sr.	Conditions as per clearance	Compliance Status as on
No.	letter	31-03-2025
		<ul> <li>Sathwaro'24 - Powering Art, Empowering Artisans: 3 women SHGs from Adani Foundation Mundra participated in the prestigious Sathwaro Mela at the Belvedere Club, Ahmedabad, showcasing Mud Art, Bead Art, and Soof Art, along with two artisans specializing in Rabari and Doori work, achieving an impressive turnover of Rs.1,30,000/</li> <li>New Stitching Centre - Livelihood opportunities for local women: In Vandh Village, by providing advanced stitching and embroidery training, the new stitching center empowers women with skills and employment. Equipped with 11 modern machines, women are producing 5,000 bags, gaining financial independence and professional confidence.</li> <li>Women empowerment initiative: Adani Foundation is empowering rural women through skill training, exposure visits, and SHG formation, enabling them to achieve financial independence and entrepreneurship.</li> <li>Skill Training: Stone Dust Art Training Mud Art Training Beauty &amp; wellness Training. 100+ Local women empowered</li> <li>Exposure Visit: Visit to Welspun Stitching centre for women to learn about stitching enterprises</li> <li>New SHG Formation: 0 Madhav Saheli" a Food service SHG "Suidhaga" a Tailoring SHG</li> <li>"Suidhaga" a Tailoring SHG</li> <li>"CELEBRATED INTERNATIONAL WOMEN'S DAY WITH 1,000 LAKHPATI DIDIS:</li> <li>On 5th March, Adani Foundation celebrated the strength and resilience of women by marking International Women's Day with 1,000 Lakhpati Didis. The event</li> </ul>
		Day with 1,000 Lakhpati Didis. The event
		highlighted the Foundation's ongoing



From : Oct'24 To : Mar'25

Sr.	Conditions as per clearance	Compliance Status as on
No.	letter	31-03-2025
		<ul> <li>efforts to empower rural women through meaningful livelihood opportunities.</li> <li>Over 614 women have been connected with job opportunities at Adani Solar, while 850+ women entrepreneurs received support to grow their businesses.</li> </ul>
		<ul> <li>MENSTRUAL HYGIENE AWARENESS:</li> <li>Adani Foundation is dedicated to educating and empowering rural girls and women from marginalized communities about menstrual health.</li> <li>We aim to break negative social stigmas around menstruation and improve their overall well-being.</li> <li>61 Villages covered</li> <li>8300+ School girls &amp; women participated till now</li> </ul>
		THROUGH EDUCATION:
		<ul> <li>PERSISTENT EFFORTS FOR FISHERMAN DEVELOPMENT:</li> <li>Educational Kit Support – 686 beneficiaries</li> <li>Fisherman Shelter Support – 273 beneficiaries</li> <li>Vehicle transportation Support – 1368 beneficiaries</li> <li>Cycle Support to high school going students – 111 beneficiaries</li> <li>Scholarship Support – 648 beneficiaries</li> <li>Youth Employment – 494 beneficiaries</li> <li>Linkage with Fisheries Scheme – 195 beneficiaries</li> <li>Ramatotasav Community Engagement – 3534 beneficiaries</li> <li>Man-Days mangrove plantation - 56,523 beneficiaries</li> </ul>
		Scholarship Support:



From : Oct'24 To : Mar'25

Sr.	Conditions as per clearance	Compliance Status as on
No.	letter	31-03-2025
		<ul> <li>To uplift financially challenged communities, we extended scholarships support of Rs. 3,58,765 to 35 students, enabling them to pursue higher secondary and technical education. This support is helping break the cycle of poverty and create a brighter future for these students and their families.</li> <li>Vehicle Transportation Facilities:</li> <li>Ensure seamless access to education for 121 school-going children from Modhva, Tragadi, and Zarpara Bandar Fisherfolk Students in reaching the nearest School, eliminating barriers to regular attendance. Additionally, personal cycle support to 5 fisherfolk students.</li> <li>Job opportunity</li> <li>Acting as a bridge between industries and fisherfolk youth, the Adani Foundation facilitated job placements for 30 fisherfolk as RTG operators, in the HR department, and as supervisors in APSEZ companies.</li> <li>In the APSEZ area and colony, 45 fisherfolk youth have been offered professional painting roles. To ensure they are skilled for the role, they underwent comprehensive training in partnership with Asian Paints.</li> <li>This initiative has enhanced their livelihoods and provided sustainable employment opportunities.</li> <li>A wareness camp on Menstrual health:</li> <li>A menstrual health awareness camp was organized for 200+ women from the fishing communities of Modhva and Tragadi villages. The program focused on educating them about menstrual hygiene, PCOD, and menopause management. It promoted healthy practices, offered guidance on managing related health issues, and distributed sanitary products to support their overall well-being.</li> </ul>



From : Oct'24 To : Mar'25

Sr. No.	Conditions as per clearance letter	Compliance Status as on 31-03-2025
		<ul> <li>Providing access of potable Drinking water Facilities to Nine fisherfolk vasahat on Daily bases, either By Water tanker or Linkage with Nearest Gram panchayat.</li> <li>5000+ Fisherfolk Population are getting benefit</li> <li>SUSTAINABLE LIVELIHOOD -</li> </ul>
		AGRICULTURE: BIOGAS PROJECT
		<ul> <li>In our ongoing efforts to promote sustainable and eco-friendly farming practices, we have successfully registered 863 farmers from five different talukas in the Kutch district. Each registered farmer will receive financial support of ₹9,000 for the installation of biogas plants on their farms. This initiative aims to provide farmers with a renewable source of energy, reduce dependency on conventional fuels, and improve overall agricultural productivity.</li> </ul>
		<ul> <li>Benefits of Biogas:         <ul> <li>Renewable Energy Source: Biogas is a sustainable and renewable energy source that reduces dependence on fossil fuels.</li> <li>Cost Savings: Farmers save on fuel expenses as biogas can be used for</li> </ul> </li> </ul>
		<ul> <li>cooking, heating, and electricity generation.</li> <li>Waste Management: Biogas plants efficiently manage agricultural waste by converting it into useful energy.</li> </ul>
		<ul> <li>Environmental Impact: Biogas reduces greenhouse gas emissions, contributing to climate change mitigation.</li> <li>Soil Health: The by-product, known as digestate, is a nutrient-rich organic fortilizer that aphagoes call fortility.</li> </ul>
		<ul> <li>fertilizer that enhances soil fertility.</li> <li>Improved Livelihoods: Biogas provides farmers with additional income and energy security, improving their overall quality of life.</li> </ul>



From : Oct'24 To : Mar'25

Sr. No.	Conditions as per clearance letter	Compliance Status as on 31-03-2025
		•
		<ul> <li>cattle welfare scheme</li> <li>Green Carnival</li> <li>Organized an annual Green Carnival, providing farmers with a dedicated</li> </ul>



From : Oct'24 To : Mar'25

Sr. No.	Conditions as per clearance letter	Compliance Status as on 31-03-2025
		<ul> <li>marketplace to sell their organic produce directly to consumers. This event is hosted by our employee company and attracts many buyers interested in organic products.</li> <li>Sales Achievements</li> </ul>
		<ul> <li>This year, the Green Carnival was a resounding success, with farmers selling a total of 16,241 kg of organically grown vegetables and fruits at the event. Achieved Rs. 6,49,640+ Total revenue.</li> </ul>
		<ul> <li>Education</li> <li>Enriched reading corners to develop reading habits</li> <li>Library books were issued twice a month, and a dedicated reading corner was established in each school to enhance accessibility. Additionally, over 1,000 books and various magazines were provided</li> <li>2,09,640 Books issued between students</li> <li>Progressive Students: Strengthening foundational literacy, numeracy and skills</li> <li>A total of 6,540 students from Class 3 to 7 were assessed in reading, writing, and math skills, with 2399 students identified as needing additional support.</li> <li>Targeted interventions helped 1,520 students successfully integrate into regular academic programs</li> </ul>
		<ul> <li>Utthan's Impact: A Data-Driven Overview of Utthan Initiatives</li> <li>Distribution of sports kits, music kits, TLM kits, and stationery kits. to 12K+ Students</li> <li>Value education is imparted through films that teach important life lessons and moral values to 1K+ Students</li> <li>Provide students to engage in fun and educational activities, fostering their</li> </ul>
		<ul> <li>holistic development. 8K+ students.</li> <li>Children toy foundation kit to 5k+ Students</li> </ul>



From : Oct'24 To : Mar'25

Sr.	Conditions as per clearance	Compliance Status as on
No.	letter	31-03-2025
		<ul> <li>Building as Learning Aid (7K+ Students): BALA transforming school spaces into vibrant learning environments through creative artwork.</li> <li>Environmental Education Project: 80 Schools, 12000+ Students</li> <li>Adani Competitive Coaching Center: 27 School, 5000+ Students</li> <li>Oasis Reading workshop: 700+ Workshop. 20000+ Students</li> <li>Capacity building of teachers: 150</li> <li>Teachers, 16000+ Hours</li> <li>Key finding of third-party assessment:</li> <li>The Utthan program assessment: employed a quasi-experimental, mixed- methods design with pre- post comparisons and stratified random and purposive sampling to evaluate student outcomes, program impact, and sustainability.</li> <li>The sample included 288 intervention students, 96 non- intervention students, 53 Sahayak, 30 head teachers, 30 SMC members, 30 parents, and community members, 30 parents, and community members, 30 parents, and community members, 30 parents, and community members, 06 non- intervention students, 53 Sahayak, 30 head teachers, 30 SMC</li> <li>More than 90% of the student have achieved proficiency in reading, writing and numeracy skills in Utthan Schools.</li> <li>Utthan sahayak as catalyst: The introduction of Saha yaks (teacher assistants) ensures personalized student support and bridges gaps between schools and families, fostering greater parental involvement.</li> <li>Sahayak have mentioned improvements in their classroom management practices, strong parent and community</li> </ul>



From : Oct'24 To : Mar'25

Sr.	Conditions as per clearance	Compliance Status as on
No.	letter	31-03-2025
		<ul> <li>management and understanding of student child development</li> <li>97% of students reported improved confidence in leadership and communication and 97% of students in Utthan schools have mentioned interest in attending school.</li> <li>Teachers' capacity building: Comprehensive teacher training programs enhance instructional quality, equipping educators with tools to deliver FLN-focused curriculum effectively.</li> <li>Community engagement through home visits and mothers' meetings, the project strengthens parental accountability and participation, directly influencing students' motivation and performance.</li> <li>Holistic Development &amp; Achievements</li> </ul>
		<ul> <li>Academic and Institutional Developments: Board exam results showcased excellent student performance, with targeted remedial sessions introduced for continuous improvement.</li> <li>The Housekeeping Training Program (May 28) emphasized cleanliness and hygiene</li> </ul>
		<ul> <li>maintenance among staff.</li> <li>Teacher Development and Training: Teacher Capacity Building Program (June 6) enhanced instructional strategies and curriculum planning.</li> <li>NABET Accreditation Training (June 12) ensured compliance with national educational standards.</li> </ul>
		<ul> <li>Technological Advancements: Inauguration of a New Computer Lab (Sept 27) enhanced digital learning opportunities.</li> <li>Al and Google Gemini Training (Nov 16) prepared educators for modern teaching methodologies.</li> <li>Cultural and Co- Curricular Activities: World Book Day (April 23) promoted</li> </ul>



From : Oct'24 To : Mar'25

Sr.	Conditions as per clearance		Compliance Status as on
No.	letter		31-03-2025
		Rural Infrastructure & Environmental Sustainability	<ul> <li>reading culture through storytelling and book exhibitions.</li> <li>International Yoga Day (June 21) emphasized mindfulness and physical wellness.</li> <li>Student Achievements: SVS Science Exhibition (Oct 4): AVMB students won first place for their research on screen time and its impact.</li> <li>District-Level Science Fair (Dec 9-10): Students represented Mundra Taluka with innovative projects.</li> <li>Health and Safety Initiatives: Menstrual Hygiene Awareness Program (June 22) educated girls on personal health and wellness.</li> <li>School-Wide Health Check-Up (July 8) ensured early detection of health concerns.</li> <li>Project Udaan - Inspiring Minds</li> <li>About Project: Under this project, exposure tours are organized wherein school, college students, faculties, employees from corporates are given a chance to visit the Adani Group facilities.</li> <li>Total 408 no. of Schools/Colleges/ Institutes participated.</li> <li>COMMUNITY INFRASTRUCTURE</li> </ul>



From : Oct'24 To : Mar'25

Sr.	Conditions as per clearance	Compliance Status as on
No.	letter	31-03-2025
		<ul> <li>Canal Cleaning &amp; Chamber Renovation, Bhadreswar Village – 120 beneficiaries</li> <li>Renovation of Approach Road, Shekadiya and Luni – 1200 beneficiaries</li> <li>R.O. Plant Installation, ITI Mundra &amp; Sanjivni School – 800 beneficiaries</li> <li>Paver Block Floor Work, Wandi Village – 2000 beneficiaries</li> </ul>
		COMMUNITY INFRASTRUCTURE DEVELOPMENT KEY COMMUNITY INFRASTRUCTURE DEVELOPMENTS:
		<ul> <li>Educational Facility Renovations</li> <li>High School, Zarapra: 550 students benefited.</li> <li>Aanganwadi, Goyarsama: 40 students</li> </ul>
		<ul> <li>benefited.</li> <li>High School, Desalpar: 550 students benefited.</li> <li>Kasturba Girls Hostel, Desalpar: 150 girls</li> </ul>
		<ul> <li>Infrastructure Improvements:</li> </ul>
		<ul> <li>Pipe Culvert, Old Bandar: 1200 people benefited.</li> </ul>
		<ul> <li>Box Culvert &amp; CC Road, Zarpara: 12000 people benefited.</li> </ul>
		<ul> <li>Approach Road, Shekadiya &amp; Luni: 1200 people benefited.</li> </ul>
		<ul> <li>Approach Road, Vadi Vistar: 800 farmers benefited.</li> </ul>
		<ul> <li>Water Management Projects:</li> <li>Percolation Well, Mota Bhadiya: 80 farmers benefited.</li> </ul>
		<ul> <li>Percolation Bore Cleaning, GPVC Villages: 3150 farmers benefited.</li> </ul>
		<ul> <li>Pond Deepening &amp; Road Cleaning, GPVC Villages: 6KM cleaned.</li> </ul>
		<ul> <li>Sanitation and Health Initiatives:</li> </ul>
		<ul> <li>R.O. Plant, ITI Mundra &amp; Sanjivni School: 800 students benefited.</li> </ul>
		<ul> <li>Toilet Block for Disabled, GPVC Villages: 5 families benefited.</li> </ul>
		<ul> <li>Painting &amp; Office Work, CHC Mundra: 14600 people benefited.</li> </ul>



From : Oct'24 To : Mar'25

Sr. No.	Conditions as per clearance letter	Compliance Status as on 31-03-2025
Sr. No.	Conditions as per clearance letter	> COMMUNITY RESOURCE CENTRE            The Community Resource Centre (CRC), located at the Adani Field Office in Baroi, serves as a vital bridge between government schemes and the beneficiaries who need them most. Functioning as a single-window solution, the CRC provides support for online applications and documentation, ensuring that eligible individuals can access various welfare schemes with ease.          Through the facilitation efforts of the Adani Foundation, a total of 2,334 beneficiaries are currently receiving aid under multiple government programs, including Widow Pension, Senior Citizen and Divyang Pension, and the Palak Mata Pita Scheme. This support results in a combined aid of Rs. 3.37 crore monthly.         > SWAVLAMBAN - "A STEP TOWARDS INCLUSIVITY"          Under this initiative, the Adani foundation has pledged annual financial assistance of ₹10 lakh to 500 married female divyangs.
		INCLUSIVITY" Under this initiative, the Adani foundation has pledged annual financial assistance of ₹10 lakh to 500 married female
		<ul> <li>upliftment through impactful support.</li> <li>INNOVATIVE ENVIRONMENTAL SOLUTIONS FOR SUSTAINABLE FUTURE:</li> <li>TERRESTRIAL BIODIVERSITY</li> <li>Project Adani Van: "Harit Paryavaran ki Ek Pahel" focuses on afforestation and community involvement, transforming barren lands into thriving forests with 88,303 plants, enhancing local biodiversity.</li> </ul>



Sr.	Conditions as per clearance	Compliance Status as on
NO.	letter	
Sr. No.	Conditions as per clearance letter	<ul> <li>31-03-2025</li> <li>COASTAL BIODIVERSITY         <ul> <li>The mangrove plantation project at the Luni coastal belt has created 162 hectaress of dense mangrove forests, providing a new habitat for various species and showcasing the area's ecological richness.</li> <li>PLASTIC FREE ENVIRONMENT                 <ul></ul></li></ul></li></ul>



From : Oct'24 To : Mar'25

Sr.	Conditions as per clearance	Compliance Status as on
No.	letter	31-03-2025
		<ul> <li>Biodiversity Knowledge 2 Interpretation Center</li> <li>Biodiversity 2 Interpretation Center: The center is dedicated to educating, inspiring, and engaging the community in conserving Gujarat's rich biodiverse.</li> <li>Nursery Development: A nursery of 10,000 mangrove seeds was established at the Luni site with the active participation of local fishermen.</li> <li>Training Sessions: 30+ Employee Training on Biodiversity Conservation at Mundra Petrochem LTD.</li> <li>Awareness Sessions: An awareness lecture was held at Adani Vidya Mandir, Bhadreshwar, with 50+ students participating.</li> <li>Workshop on Coastal Conservation: One- day workshop was held with participation of 200+ students of University.</li> <li>Nurturing A Plastic-free Generation</li> <li>Plastic Free Villages:</li> <li>2 villages 8 8500 individuals targeted</li> <li>50+ local vendors, 70+ women in SHGs 325+ students were aware by sessions</li> <li>Green School Project:</li> <li>Covering 75+ Schools</li> <li>12000+ Students</li> <li>32000+ Kg Single used plastic recycle at Zero Cost</li> <li>Costal Cleanup Day:</li> <li>2004 students and 80 Uthhan Sahayaks led to the successful cleanup of a 1 km stretch of Kashivishvnath Beach, Mandvi.</li> <li>WATER CONSERVATION "SWAJAL PROJECT" ENHANCING RURAL WATER RESOURCES</li> <li>Adani Foundation has undertaken significant water conservation initiatives to address water scarcity and improve water availability in rural areas.</li> <li>Through the creation of 737 various water structures, the project has increased</li> </ul>



From : Oct'24 To : Mar'25

Sr.	Conditions as per clearance	Compliance Status as on
No.	letter	31-03-2025
		water capacity by 5,400,735 cubic meters (CUM) and benefited 64,515 people.
		<ul> <li>Check Dam New/Renovation:</li> <li>Structures: 29</li> <li>Water Capacity Increase: 1,072,332 CUM</li> <li>Beneficiaries: 30,870</li> </ul>
		<ul> <li>Impact: Enhances water storage and irrigation.</li> </ul>
		<ul> <li>Rainwater Harvesting Structures (RRWHS):</li> </ul>
		<ul> <li>Structures: 330</li> </ul>
		<ul> <li>Water Capacity Increase: 3,300,000 CUM</li> </ul>
		<ul> <li>Beneficiaries: 1,650</li> </ul>
		<ul> <li>Impact: Maximizes rainwater capture</li> <li>and upped Pa 10050 yearshy</li> </ul>
		and usage. Rs. 10950 yearly saved/house
		Pond Deepening:
		<ul> <li>Structures: 135</li> </ul>
		<ul> <li>Water Capacity Increase: 1,028,403 CUM</li> </ul>
		<ul> <li>Beneficiaries: 18,350</li> </ul>
		<ul> <li>Impact: Improves water retention and availability.</li> </ul>
		Construction of Percolation Wells
		<ul> <li>Structures: 26</li> </ul>
		<ul> <li>Ground Water Recharge: Significant</li> </ul>
		<ul> <li>Beneficiaries: 3,000</li> <li>Impact: Boosts groundwater levels and</li> </ul>
		availability.
		<ul> <li>Bore/Well Recharge</li> <li>Structures: 209</li> </ul>
		<ul> <li>Ground Water Recharge: Significant</li> </ul>
		<ul> <li>Beneficiaries: 1,045</li> </ul>
		<ul> <li>Impact: Enhances groundwater</li> </ul>
		recharge and sustainability.
		Construction of New Wells
		<ul> <li>Structures: 8</li> <li>Diverses: Drieties Water</li> </ul>
		<ul> <li>Purpose: Drinking Water</li> <li>Beneficiaries: 9,600</li> </ul>
		<ul> <li>Impact: Provides reliable drinking water</li> </ul>
		sources
		SURYA GHAR PROJECT - 100% SOLAR
		VILLAGE



From : Oct'24 To : Mar'25

<ul> <li>Adani Foundation, through its CS initiative, has launched the Surya Gha Project to transform 2 villages into 100 solar-powered communities.</li> <li>This project aims to provide sustainable energy solutions, enhance energy access reduce reliance on conventional power sources, and promote environments sustainability while significantly lowering electricity costs for villagers.</li> <li>The project benefits 4,500+ people.</li> <li>Environmental Benefits</li> <li>Significant reduction in carbo footprint.</li> <li>Promotes clean, renewable energy.</li> <li>Serves as a replicable model for other</li> </ul>	Sr. No.	Conditions as per clearance letter	Compliance Status as on 31-03-2025
<ul> <li>initiative, has launched the Surya Gha Project to transform 2 villages into 100 solar-powered communities.</li> <li>This project aims to provide sustainable energy solutions, enhance energy access reduce reliance on conventional power sources, and promote environments sustainability while significantly lowerin electricity costs for villagers.</li> <li>The project benefits 4,500+ people.</li> <li>Environmental Benefits</li> <li>Significant reduction in carbo footprint.</li> <li>Promotes clean, renewable energy.</li> <li>Serves as a replicable model for other</li> </ul>	110.	iettei	
Skill       > ADANI SKILL DEVELOPMENT CENTER (ASDC)         • The Adani Skill Development Center (ASDC) in Bhuj and Mundra is dedicate to creating a future fueled by a skilled an empowered Indian workforce, drivin economic growth. Focused on bridgin the gap between industry demands an workforce capabilities, ASDC offers high quality vocational training, foster innovation, and promote entrepreneurship.         • The center's impact is significant, witt 887 students in Bhuj & Mundra, when 70% of participants are female, and 25 technical trainees already placed i diverse roles such as General Dut Assistant and Domestic Data Entr Operator etc. Six placement drives and 2 guest lectures have further supporte career opportunities. In Mundra, course like RTG Crane Operator, Tally with GS			<ul> <li>Adani Foundation, through its CSR initiative, has launched the Surya Ghar Project to transform 2 villages into 100% solar-powered communities.</li> <li>This project aims to provide sustainable energy solutions, enhance energy access, reduce reliance on conventional power sources, and promote environmental sustainability while significantly lowering electricity costs for villagers.</li> <li>The project benefits 4,500+ people.</li> <li>Environmental Benefits</li> <li>Significant reduction in carbon footprint.</li> <li>Promotes clean, renewable energy.</li> <li>Serves as a replicable model for other rural communities</li> <li>Skill</li> <li>Madani Skill Development Center (ASDC) in Bhuj and Mundra is dedicated to creating a future fueled by a skilled and empowered Indian workforce, driving economic growth. Focused on bridging the gap between industry demands and workforce capabilities, ASDC offers high-quality vocational training, fosters innovation, and promotes entrepreneurship.</li> <li>The center's impact is significant, with 887 students in Bhuj &amp; Mundra, where 70% of participants are female, and 258 technical trainees already placed in diverse roles such as General Duty</li> </ul>



Sr. No.	Conditions as per clearance letter	Compliance Status as on 31-03-2025					
		<ul> <li>women, resulting in 135 placements in beauty therapy alone.</li> <li>By equipping youth with relevant skills, facilitating job opportunities, and empowering women, ASDC plays a vital role in driving inclusive growth, promoting gender equality, and contributing to the region's economic progress.</li> <li>ASDC - MUNDRA</li> </ul>					
		JOC (RTG Crane 00 140 <b>140</b> Operator)					
		DDEO 30 14 <b>44</b>					
		· · · · · · · · · · · · · · · · · · ·					
		Beauty Therapist13400134Painting/Drawing060915Training060915					
		German Language 02 00 <b>02</b>					
		Advance Excel 01 10 <b>11</b>					
		Mud Work 40 00 <b>40</b>					
		Dori Work 40 00 <b>40</b>					
		Total 254 173 427					
		ASDC - BHUJ					
		GDA 140 20 <b>140</b>					
		DL 07 00 <b>07</b>					
		EDP – Tie up with 40 05 <b>45</b> CED					
		Skill Up gradation 90 60 <b>150</b>					
		Domestic Data610162Entry Operator					
		First Aid 31 05 <b>36</b>					
		Total 369 91 460					
		<ul> <li>EMPOWERING SKILLS FOR A BRIGHTER FUTURE</li> <li>RTG Crane Operation: Essential for port operations, ensuring safe and efficient cargo handling.</li> </ul>					



From : Oct'24 To : Mar'25

Sr.	Conditions as per clearance	Compliance Status as on
No.	letter	<ul> <li>31-03-2025</li> <li>Data &amp; Financial Management: Includes DDEO &amp; Tally with GST, critical for accurate data management and financial compliance.</li> <li>Skill Enhancement Programs: Encompasses all the above programs, ensuring a well-rounded skill set for various industries.</li> <li>Personal Care and Safety: Covers Beauty Therapist and First Aid, important for personal care industry and essential safety knowledge.</li> <li>Artistic and Craftsmanship Development: Includes Painting / Drawing Training, Mud Work, and Dori Work, enhancing creativity and traditional crafts.</li> <li>Language and Software Proficiency: Covers German Language, Advance Excel, and EDP – Tie up with CED, boosting communication and technical skills.</li> </ul>
(viii)	The fishing activities by the fishermen living in the settlement along the creek should not be hindered and a mechanism may be evolved for the movement of fishing boats vis-a-vis shipping activities.	<ul> <li>Please refer Annexure - 3 for full details of CSR activities carried out by Adani Foundation in the Mundra region.</li> <li>"The budget allocated for CSR activities for the financial year 2024-25 was INR 1,564.72 lakh and fully spent during FY 2024-25.</li> <li>Till Mar'25, Adani Foundation has done total expenditure of INR 188.41 Cr. for CSR activities in Kutch region since its inception</li> <li>Complied.</li> <li>No commercial fisheries are prevailing in this area except Pagadia and fishermen with small boats. Unhindered access is provided to the fishing boats.</li> <li>During project proposal, APSEZ proposed to provide four (4) dedicated accesses at Juna Bandar, Luni, Bavdi Bandar and Zarpara for the fishermen to approach the sea for</li> </ul>



Sr. No.	Conditions as per clearance letter	Compliance Status as on 31-03-2025
		operation, through fishermen consultative process, APSEZ has provided seven (7) access roads. Total length of all the approach roads is approx. 23 Kms and expenditure involved is Rs. 637 Lacs. There is no hindrance to the movement of fisherman boats. Details of the same were submitted along with EC Compliance report for the period Apr'18 to Sep'18. Communication mechanisms have been developed for the smooth movement of fishing boats vis-à-vis shipping activities. Please refer point no. vii above for further details regarding CSR activities being carried out by Adani Foundation.
(ix)	The relocation of the	Complied.
	fishermen and local community if any, in the area should be done strictly in accordance with the norms	The project was conceptualized in such a way that there are no fishermen or local community settlements in the project proposal.
	prescribed by the State Government. The relocated communities should be provided with all facilities including health care,	APSEZ performs a large-scale socio-economic upliftment program in consultation with FOKIA (Federation of Kutch Industries Association) chaired by District Collector quarterly.
	education, sanitation and livelihood.	APSEZL have provided necessary facilities including health care, education, sanitation, livelihood, drinking water & other infrastructural support to fisher folk community in the region. Please refer point no. vii above for further details regarding CSR activities being carried out by Adani Foundation.
(x)	The project proponent	Complied.
	should not undertake any destruction of mangroves during construction and operation of the project.	Construction phase is already completed and the project is in operation phase. All developments are carried out as per permissions granted.
		As a part of mangrove conservation plan, APSEZ has done following activities.
		<ul> <li>a. Monitoring of mangrove distribution in creeks in and around APSEZ and shoreline changes in Bocha island through NCSCM, Chennai. The cost of the said study was INR 23.56 Lacs incurred by APSEZ.</li> <li>b. Tidal observation in creeks in and around APSEZ – The</li> </ul>



Sr. No.	Conditions as per clearance letter	Compliance Status as on 31-03-2025						
		<ul> <li>cost of the said activity was INR 1.0 Lacs incurred by APSEZ.</li> <li>c. Algal &amp; Prosopis removal from Mangrove area - The cost of the said activity was Rs. 150000 during FY 2024-25. The algal removal report is attached as Annexure - 4.</li> <li>d. Awareness of mangroves importance in surrounding communities &amp; Fodder support - The expenditure for fodder supporting activities was approx. 410.48 Lacs during FY 2024-25 which was incurred by APSEZ. This is activity is being done on continuous basis as a part of CSR activity.</li> </ul>						
			ngrove apping	Monitoring	Mangrove cover total	-	ve cover area creased	]
			Year	Agency	Area (Ha.)	Hac.	%	
			2011		2094	-	-	
						246	11.75%	
		2017 to 2596 256 10.9 2019 till <b>NCSCM</b> March					10.94%	
		20	2019 to         2723         127         4.89           2021 till         GUIDE         March         4.89				4.89%	
			Fotal		2723	629		]
		system (2723 H As a	in and Ha) <b>is 6</b> part c ove cor ng acti	around APS 29 Ha (30%) of GCZMA aservation ad	recommenda ction plan, AF	1 (2094 ations	4 Ha) to 20 and NCS( s undertak	021 CM



From : Oct'24 To : Mar'25



From : Oct'24 To : Mar'25

Sr.	Conditions as per clearance		· · · · · · · · · · · · · · · · · · ·	nce Statu			
No.	letter	31-03-2025					
				to Ma increa compa the mangu was increa year 2 • Hence mangu syster from (2723 • The c	rch 2021 se of 5 ared to t year 20 rove cov 2670 h sed to 27 021. e, overa rove cove n in and 2011 (20 Ha) is 62 ost of the 23.60 La 2. of Mangre	, with a 2.79 h he cov 19. T er duri a wh 23 ha c er area aroun 94 Ha) 9 Ha (3 e said s cs inc ove map	luring the rease in in creek d APSEZ to 2021 0%). study was urred by
				Mangrov e mapping	Mangrov Mangro e ve		ove cover acreased
				Year	cover total Area (Ha.)	Нас.	%
				2011	2094	-	-
				2011 to 2016-17	2340	246	11.75%
				2017 to 2019 till March	2596	256	10.94%
				2019 to 2021 till March	2723	127	4.89
				Total	2723	629	
		2.	Tidal observation in creeks in and around APSEZ Removal of Algal	observ simila Barad Khari guidar The indica experi adequ mangr The co INR 1.	vations r to 2 imata, Na creeks nce of NC observed te that ence nor ate for roves. pst of the 0 Lacs.	at 017 i vinal, E SCM. tidal the mal tid the g said ac	ranges creeks al ranges, rowth of tivity was
		٦.	and Prosopis				growth e in and



From : Oct'24 To : Mar'25

Sr. No.	Conditions as per clearance letter	Compliance Status as on 31-03-2025					
		4	growth from mangrove areas	<ul> <li>around mangrove area and algal encrustation was found in some of the mangrove areas, which has been removed manually.</li> <li>The cost of the said activity was Rs. 150000 during FY 2024-25. The algal removal report is attached as <b>Annexure - 4</b>.</li> </ul>			
		4.	Awareness of mangroves importance in surrounding communities	<ul> <li>Adani Foundation - CSR Arm of Adani group has done awareness camps/activities created in the community regarding importance of mangroves. Adani Foundation provides Good Quality dry and green fodder to 24 Villages. Project is covering total 15005 Cattels and hence enhancing cattle productivity. Dry Fodder 15,74,250 Kg Green - 51,66,805 Kg.</li> <li>Awareness of mangroves importance in surrounding communities &amp; Fodder support - The expenditure for fodder supporting activities was approx. 410.48 Lacs during FY 2024-25, which was incurred by APSEZ.</li> <li>Grass Land development: 213 acres of gauchar land has been cleaned and allocated for Grass land development with strong Community Contribution and Mobilization.</li> <li>Other than this dedicated security guard with gate system deployed by APSEZ across the coastal area and no any unauthorized persons allowed within coastal as well as mangrove areas.</li> <li>APSEZ has celebrated the International Day for the Conservation of the Mangrove Ecosystem with coordination of Adani Foundation from 24th to 26th July 2024 to raise awareness of the importance of mangrove ecosystems as "a unique, special and vulnerable</li> </ul>			



Sr. No.	Conditions as per clearance letter	Compliance Status as on 31-03-2025						
					•	ecosystem" same was s compliance for the peri Refer CSR <b>Annexure –</b>	ubmitted of report si od Apr'24 t report att	during the ubmission to Sep'24.
		To comply with the GCZMA recommendations regarding mangrove monitoring at every 2 years, presently APSEZ has awarded the work order to NCSCM, Chennai vide order no. 4802055905, dated 24/09/2024 with cost 45.87 Lacs for mangrove mapping in and around APSEZ March 2021 to March 2023.						
		for mang	grove ma	ppin	ng & stu		as been	APSEZ area completed. NCSCM.
(xi)	Sewage arising in the port	Complie			<u>g</u> . ep .			
	area should be disposed off through septic tank – soak pit system or should be treated along with the							
	industrial effluent to conform to the standards stipulated by Gujarat Pollution Control Board and	Location	Сарас	ity	۱ Avg. f)	y of Treate Vater rom Oct'24 Mar'25)	Тур	e of ETP / STP
	should be utilized / recycled for gardening, plantation and irrigation.	LT	265 K	LD	54.	60 KLD		ctivated Sludge
		compliar	nce perio	od as	mentio	vater ana ned below in a mont	lysis res 1.	ults during
		Paramo			Min	Мах	Average	Perm. Limit <sup>\$</sup>
		рH			7.14	7.64	7.34	6.5 - 8.5
		SS	mg	/L	18.0	54.0	32.33	100
		TDS			580.0	648.0	622.0	2100
			¥		78.4	92.20	84.77	100
		BOI Ammor		/L	23.0	27.0	25.17	30
		Nitroge NH₃-	n as 🛛 mg	/L	12.1	22.4	18.45	50
						<sup>\$</sup> as	per CC&A g	ranted by GPCB



Sr. No.	Conditions as per clearance letter	Compliance Status as on 31-03-2025
		The quality of marine water, treated effluents, air emissions and noise levels are being regularly analyzed by NABL accredited and MoEF&CC approved agency.
		Monitoring and analysis of ETP treated waste is also carried out regularly through in-house laboratory for the parameters such as pH, TDS, TSS, COD, Chlorides, and residual chlorine.
		Please refer <b>Annexure – 5</b> for detailed analysis reports. Approx. INR 17.27 Lakh is spent for all environmental monitoring activities during the FY 2024-25 for overall APSEZ.
		It is also noted that GPCB is doing regular site inspection along with wastewater sampling and analysis. Last visit of Regional Office, GPCB was done on 31.01.2025 for Main port and APSEZL has submitted the reply report vide letter dated 04.02.2025. Acknowledgement copy and GPCB Lab Reports are attached as <b>Annexure – 6</b> . GPCB lab report shows all the parameters are well within the permissible limit.
(xii)	Project proponent should	Complied.
	prepare and regularly update the disaster management plan from time to time.	Disaster Management plan to deal with natural disasters such as cyclone, earthquake, flood/heavy rain and tsunami is in place and implemented. Copy of the same was submitted to MoEF & CC along with half yearly compliance report for the period from Apr – 2016 to Sep – 2016.
(xiii)	There should be no	Complied.
	withdrawal of ground water in CRZ area, for this project. The proponent should ensure that as a result of the proposed constructions, ingress of saline water into	There is no withdrawal of ground water in CRZ area as well as Non-CRZ area for this project. Entire water requirement is sourced from GWIL and desalination plant of APSEZ. Average water consumption for entire APSEZ area is 5.40 MLD during compliance period i.e. Oct'24 to Mar'25.
	ground water does not take place. Piezometers should be installed for regular monitoring for this purpose at appropriate locations on the project site.	To monitor the ground water quality, bore wells are provided at various location in the port and SEZ areas. Third party analysis of the ground water is being carried out twice a year by NABL and MoEF&CC accredited agency namely M/s. Unistar Environment and Research Labs Pvt.



Sr. No.	Conditions as per clearance letter	Compliance Status as on 31-03-2025						
		Ltd., Vapi. Summary of the same for duration from Oct'24						
		to Mar'25 is me	•					
		attached as Anne						
					ome.			
		Number of Samp	ling Lo	cations: 5				
		Parameters						
		рН @ 25 ° С		7.16	8.24	7.85		
		Salinity	ppt	1.00	3.40	1.60		
		Oil & Grease	mg/L	*BDL	*BDL	*BDL		
				(MDL:5.0)	(MDL:5.0)	(MDL:5.0)		
		Hydrocarbon	mg/L	ND*	ND*	ND*		
		Lead as Pb	mg/L	*BDL (MDL:0.01)	*BDL (MDL:0.01)	*BDL (MDL:0.01)		
		Arsenic as As	mg/L	*BDL	*BDL	*BDL		
				(MDL:0.01)	(MDL:0.01)	(MDL:0.01)		
		Nickel as Ni	mg/L	0.07	0.09	0.08		
		Total Chromium as	mg/L	*BDL	*BDL	*BDL		
		Cr	_	(MDL:0.05)	(MDL:0.05)	(MDL:0.05)		
		Cadmium as Cd	mg/L	0.03	0.04	0.03		
		Mercury as Hg	mg/L	*BDL	*BDL	*BDL		
		(MDL:0.001) (MDL:0.00				(MDL:0.001)		
		Zinc as Zn	mg/L	*BDL	*BDL	*BDL		
		Copper as Cu	mg/L	(MDL:0.05) 0.06	(MDL:0.05) 0.11	(MDL:0.05) 0.08		
		Iron as Fe	mg/L	0.14	0.59	0.34		
		Insecticides/Pestici	µg/L	ND*	ND*	ND*		
		des	P 9' -					
		Depth of Water Level from Ground Level	meter	1.90	2.20	2.08		
			I	*	*BDL – Belov	= Not Detectable w Detection Limit n Detection Limit		
		Please refer <b>Ann</b>				• •		
		Approx. INR 17.2	27 Lak	h is spent	for all er	nvironmental		
		monitoring activ	ities d	uring the <sub>l</sub>	period FY	2024-25 for		
		overall APSEZ, M	undra.					
(xiv)	The project should not be	Complied.	- /					
	commissioned till the							
		0		alaaa duu a		d blas a ! - ! !		
	requisite water supply and							
	electricity to the project are	are $\mid$ is in operation phase. Necessary agreement for su				for supply of		
	provided by PWD/ Electricity	electricity is dor	ne thro	ough MPSE	Z Utilities	Ltd. (MUL).		
	Department.	Copies of agreem		-				
		with half yearly c				-		
			•	ince report	ior the per	юй пош Арг		
		– 2016 to Sep – 2	016.					
(xv)	Specific arrangements for	Complied.						
	rainwater harvesting should							



Sr. No.	Conditions as per clearance letter	Compliance Status as on 31-03-2025
	be made in the project design and the rain water so harvested should be optimally utilized. Details in this regard should be	Groundwater recharge cannot be done at the project site since the entire project is in the intertidal / sub tidal areas. Rainwater within project area is managed through storm water drainage.
	furnished to this Ministry's Regional Office at Bhopal within 3 months.	We have installed Rainwater recharge bore well (4 Nos.) within our township to recharge ground water. Details of the same were submitted along with half yearly EC compliance report for the period Apr'19 to Sep'19. During FY 2024-25 Approx. 7.40 ML of rainwater has been recharged to increase the ground water table.
		We have also connected roof top rainwater duct of operational building (Tug berth building within MPT) with u/g water tank for utilization of collected rain water for gardening / horticulture purpose. Details of the same were submitted along with EC Compliance report for the period Oct'18 to Mar'19.
		However, Adani Foundation – CSR arm of Adani Group has carried out rainwater harvesting activities in the nearby villages for benefit of the locals.
		Water conservation Projects i.e. Roof Top Rain Water Harvesting, Desilting of Check dams, Bore Well Recharge and Pond deepening were taken up in past years, review and monitoring of all water harvesting structures had been taken up.
		To make connections between human actions and the level of biological diversity found within a habitat and/or ecosystem, this year Adani Foundation launch project "Sanrakshan" in coordination with GUIDE and Sahjeevan.
		Since 10 years considerable Water Conservation Work carried out in Mundra Taluka. Due to satisfactory rain in current year 1.11 mtr ground water table increased as per increased in coastal belt of Mundra as per Government Figures.
		Our water conservation work is as below. Water Conservation Projects –



Sr. No.	Conditions as per clearance letter	Compliance Status as on 31-03-2025					
		The Water Conservation Projects completed during the FY 2024-25:					
		WATER CONSERVATION "SWAJAL PROJECT" ENHANCING RURAL WATER RESOURCES					
		<ul> <li>Adani Foundation has undertaken significant water conservation initiatives to address water scarcity and improve water availability in rural areas.</li> <li>Through the creation of 737 various water structures, the project has increased water capacity by 5,400,735 cubic meters (CUM) and benefited 64,515 people.</li> </ul>					
		<ul> <li>Check Dam New/Renovation:         <ul> <li>Structures: 29</li> <li>Water Capacity Increase: 1,072,332 CUM</li> <li>Beneficiaries: 30,870</li> <li>Impact: Enhances water storage and irrigation.</li> </ul> </li> </ul>					
		<ul> <li>Rainwater Harvesting Structures (RRWHS):         <ul> <li>Structures: 330</li> <li>Water Capacity Increase: 3,300,000 CUM</li> <li>Beneficiaries: 1,650</li> <li>Impact: Maximizes rainwater capture and usage. Rs. 10950 yearly saved/house</li> </ul> </li> </ul>					
		<ul> <li>Pond Deepening:         <ul> <li>Structures: 135</li> <li>Water Capacity Increase: 1,028,403 CUM</li> <li>Beneficiaries: 18,350</li> <li>Impact: Improves water retention and availability.</li> </ul> </li> <li>Construction of Percolation Wells:         <ul> <li>Structures: 26</li> </ul> </li> </ul>					
		<ul> <li>Ground Water Recharge: Significant</li> <li>Beneficiaries: 3,000</li> <li>Impact: Boosts groundwater levels and availability.</li> <li>Bore/Well Recharge:         <ul> <li>Structures: 209</li> <li>Ground Water Recharge: Significant</li> <li>Beneficiaries: 1,045</li> <li>Impact: Enhances groundwater recharge and sustainability.</li> </ul> </li> </ul>					



From : Oct'24 To : Mar'25

Sr. No.	Conditions as per clearance letter	Compliance Status as on 31-03-2025		
		<ul> <li>Construction of New Wells:         <ul> <li>Structures: 8</li> <li>Purpose: Drinking Water</li> <li>Beneficiaries: 9,600</li> <li>Impact: Provides reliable drinking water sources</li> </ul> </li> </ul>		
		<ul> <li>WATER MANAGEMENT PROJECTS:         <ul> <li>Percolation Well, Mota Bhadiya: 80 farmers benefited.</li> <li>Percolation Bore Cleaning, GPVC Villages: 3150 farmers benefited.</li> <li>Pond Deepening &amp; Road Cleaning, GPVC Villages: 6KM cleaned.</li> </ul> </li> </ul>		
		<ul> <li>DRIP IRRIGATION - ENHANCING LIVELIHOODS IN KUTCH:         <ul> <li>The Drip Irrigation Initiative by Adani Foundation promotes efficient water use in farming by providing financial support to farmers for installing drip systems. It helps conserve water, improve crop yield, and encourage sustainable agriculture in Kutch.</li> <li>In 2024-25, Adani Foundation supported sustainable water management in Kutch by Promoting drip irrigation across 490 villages in Abdasa, Lakhpat, Mandvi, Mundra, and Nakhtrana talukas. Covering a total area of 2,074.53 hectares, the initiative benefited 1,041 farmers. This effort enhanced irrigation efficiency, boosted agricultural productivity, and contributed to water conservation and eco-friendly farming practices in the region.</li> </ul> </li> </ul>		
		<ul> <li>Earlier Completed Activities/Projects:</li> <li>Large number of water harvesting structure (18 Nos. of check dams in coordination with salinity department) and Augmentation of 3 check dams.</li> <li>Ground recharge activities (pond deepening work for 61 ponds) individually and 26 ponds under Sujlam Suflam Jal Abhiyan were built leading to a significant increase in water table and higher returns to the farmers.</li> </ul>		



Sr.	Conditions as per clearance	Compliance Status as on
No.	letter	31-03-2025
		<ul> <li>New Pond Deepening Under Ajadi ka Amrut Mahotsav done in Goyarsama village Approx Deepening Capacity is 12000 Cum.</li> <li>Roof Top Rainwater Harvesting 145 Nos. (40 Nos. current FY 2022-23) which is having 10,000 litre storage which is sufficient for one year drinking water purpose for 5 people family.</li> <li>Recharge Borewell 208 Nos (19 Nos. current FY 2022-23) which is best ever option to direct recharge the soil.</li> <li>Drip Irrigation approx. 1505 Farmers benefitted in coordination with Gujrat Green Revolution Company till date.</li> <li>Bund construction on way of Nagmati River could save more than 575 MCFT water quantity which recharged in ground due to which borewell depth decreased by 50-100 Ft in Zarpara, Bhujpur and Navinal Vadi Vistar.</li> <li>Pond Pipeline work at Prasla Vistar Zarpara which increase recharge capacity more than 25% in 100 hector area.</li> <li>Check dam gate valve construction at Bhujpur which controlled more than 350 MCFT water to go into sea and get recharged current year.</li> <li>With the objective of to preserve the rainwater to reduce the impact of salinity and recharge the ground water (the main source of water) to facilitate the Agricultural activities as well as for drinking water.</li> </ul>
		2024–25 was INR 1,564.72 lakh and fully spent during FY 2024-25.
(xvi)	The facilities to be constructed in the CRZ area as part of this project should be strictly in conformity with the provisions of the CRZ Notification, 1991 as amended subsequently.	Complied. Construction activities are completed in accordance with the prevailing laws.
(xvii)	No product other than those permissible in the coastal Regulation Zone Notification, 1991 should be stored in the Coastal	Complied. APSEZ store only those product / cargo within CRZ area, which are permissible as per Coastal Regulation Zone Notification, 1991 & its amendments.



From : Oct'24 To : Mar'25

Sr. No.	Conditions as per clearance letter	Compliance Status as on 31-03-2025
	Regulation Zone area.	
	eneral Condition	
(i)	Construction of the proposed structures should be undertaken meticulously	Complied. All construction activities are carried out confirming to the
	confirming to the existing Central / local rules and regulations including Coastal	existing rules and regulation and as per the CRZ notification.
	Regulation Zone Notification 1991 and its amendments. All the construction designs / drawings relating to the proposed construction activities must have approvals of the concerned State Government Department / Agencies.	Required details on No Objection Certificate from Gujarat State Pollution Control Board and applicable consent are as provided in Specific Condition No. 2 above.
(ii)	Adequate provisions for infrastructure facilities such	Complied.
	as water supply, fuel, sanitation, etc. should be ensured for construction	Construction activity is completed and the project is in operation phase.
	workers during the construction phase of the project so as to avoid felling of trees / mangroves and pollution of water and the surroundings.	No construction camps were located in CRZ area. Most workers came from nearby villages however, for others; construction camps were located outside CRZ area. All necessary infrastructure and facilities like mobile toilets, safe drinking water, medical health care etc. were provided.



From : Oct'24 To : Mar'25

Sr. No.	Conditions as per clearance letter	Compliance Status as on 31-03-2025
(iii)	The project authorities must	Complied.
	make necessary	Liquid Effluent & Source, It is being treated at ETD/STD
	arrangements for disposal of solid wastes and for the	<b>Liquid Effluent &amp; Sewage</b> - It is being treated at ETP/STP plants outside the CRZ area, treated water from ETP/STP is
	treatment of effluents by	being used for horticultural purposes. Please refer point no
	providing a proper waste	xi of the specific conditions above for further details.
	water treatment plant	
	outside the CRZ area. The	All attributes of environment viz. air; water; soil and noise
	quality of treated effluents,	are being regularly analyzed by NABL and MoEF&CC
	solid wastes and noise levels etc. must conform to the	accredited agency M/s. Unistar Environment and Research
	standards laid down by the	Labs Pvt. Ltd., Vapi. Please refer <b>Annexure – 5</b> for detailed analysis report.
	competent authorities	
	including the Central / State	Waste Management – APSEZ has adopted 5R concept for
	Pollution Control Board and	environmentally sound management of different types of
	the Union Ministry of	solid & liquid wastes. Please refer below details about
	Environment and Forest under The Environment	management of each type of waste.
	Protection Act, 1986,	Non-Hazardous Solid Waste: A well-established system for
	whichever are more	segregation of dry & wet waste is in place. All wet waste
	stringent.	(Organic waste) is being segregated & utilized for compost
		manufacturing and/or biogas generation for cooking
		purpose. The compost is further used by in house horticulture team for greenbelt development. Whereas dry
		recyclable waste is being sorted in various categories.
		Presently manual sorting is being done for sorting of
		different types of solid waste. Segregated recyclable
(iv)	The proponents should	materials such as Paper, Plastic, Cardboard, PET Bottles,
	provide for a regular	and Glasses, etc. are then sent to respective recycling
	monitoring mechanism so as to ensure that the treated	units, whereas remaining non-recyclable waste is bailed and sent to cement plant (M/s. Ambuja Cement Ltd.,
	effluents conform to the	Kodinar) for Co-processing as RDF (Refused Derived Fuel).
	prescribed standards. The	
	records of analysis reports	APSEZ, Mundra is certified for Zero Waste to Landfill
	must be properly maintained	management system (Certificate No.: CII/ZWL/2025/001)
	and made available for inspection to the concerned	by Confederation of Indian Industry (CII). (valid up to
	state /central officials during	22.12.2027). The copy of certified for Zero Waste to Landfill management system is attached as <b>Annexure - 7</b> .
	their visits.	
		Hazardous & Other Waste:
		• Bio medical waste generated from OHCs and Adani
		Hospital is being disposed at Common Bio Medical



No.	letter	<ul> <li>31-03-2025</li> <li>Waste Treatment Facility namely M/s. Distromed Kutch Services Pvt. Ltd., Bhuj.</li> <li>E – Waste is being sold to GPCB registered recyclers namely M/s. Galaxy Recycling, Rajkot.</li> <li>Used Batteries are being sold to GPCB registered</li> </ul>
		<ul> <li>Services Pvt. Ltd., Bhuj.</li> <li>E – Waste is being sold to GPCB registered recyclers namely M/s. Galaxy Recycling, Rajkot.</li> </ul>
		<ul> <li>recyclers namely Sabnam Enterprise, Kutch and S K Metal Industries, Rajkot. However, during the compliance period i.e. Oct'24 to Mar'25 no used Batteries waste disposed.</li> <li>Solid Hazardous Waste is being disposed through co- processing / incineration through common facility i.e. M/s. Saurashtra Enviro Projects Pvt. Ltd., Bhachau, Safe Enviro Private Limited, Bharuch and/or cement industries of Ambuja Cement Ltd., Kodinar. The Used/Waste Oil is being sold to GPCB authorized recyclers / re-processors namely M/s. Western India Petro Chem Ind - Bhavnagar, K Kasha Enterprises - Ahmedabad, Shana Oil Process - Ahmedabad. It is also being reused within organization for lubrication purpose.</li> <li>ETP Sludge, Oily Cotton Waste, Pig Waste are being disposed through co-processing in cement industries of Ambuja Cement Ltd., Kodinar.</li> <li>Discarded drums / barrels were being sold to authorized decontamination facility i.e. M/s. Jawrawala Petroleum, Ahmedabad. It is also being reused within organization for filling hazardous waste.</li> <li>Solid hazardous waste i.e. Tank bottom sludge was being sold to authorized recycler namely M/s. Mundra Oil Pvt. Ltd., Mundra for recycling.</li> </ul>
		<ul> <li>being reused within organization for lubrication purpose.</li> <li>ETP Sludge, Oily Cotton Waste, Pig Waste are being disposed through co-processing in cement industries of Ambuja Cement Ltd., Kodinar.</li> <li>Discarded drums / barrels were being sold to authorized decontamination facility i.e. <i>M</i>/s. Jawrawala Petroleum, Ahmedabad. It is also being reused within organization for filling hazardous waste.</li> </ul>
		being sold to authorized recycler namely M/s. Mundra



Sr.	Conditions as per clearance	Compliance Status as on					
No.	letter			3-2025			
		<ul> <li>India Petro Chem Ind - Bhavnagar, Aviation Corporation - Kutch &amp; Aroma Petrochem - Bhavnagar and water is sent to ETP for further treatment.</li> <li>However, during the compliance period i.e. Oct'24 to Mar'25 there was no generation and disposal of used battery waste, Sludge &amp; Filters contaminated with oil, Tank Bottom sludge, Asbestoses Waste, Glass wool Waste (Thermal Insulation Material), Downgrade Chemicals, Waste Oil and Expired Paint Material.</li> <li>Horticulture waste is collected from various green belt areas and it is using for making of manure and manure is being utilizing in horticulture purpose within plant premises.</li> <li>Details of permissions / agreements of hazardous waste authorized vendors were submitted along with pervious half yearly EC Compliance Reports. And there is no further change.</li> <li>The following table summarizes the waste management practice (from Oct'24 to Mar'25) for different types of wastes at APSEZ:</li> </ul>					
		Tupo of	Macto	Quaatity	Disposal Mathad		
		Type of Waste	Waste Description	Quantity (MT)	Disposal Method		
		Hazardous Waste	ETP/CETP Sludge	22.10	Co-processing at cement industries		
			Oily Cotton Waste	41.43	Co-processing at cement industries		
			Pig Waste	9.95	Co-processing at cement industries		
			Used / Spent / Waste Oil	188.34	Sell to registered recycler		
			Total	261.82			
		Non- Hazardous Waste     Glass Waste     13.64     After recover for recycl Reuse premises					
			Horticulture Waste	325.47	Used for making of manure and utilize for horticulture purpose		
			Metal Scrap	1095.45	After recovery sent for recycling / Reuse within premises		



Sr. No.	Conditions as per clearance letter	Compliance Status as on 31-03-2025					
			Orgar Food		563.17	Converted to Manure for Horticulture use / Biogas for cooking purpose	
			Paper	Waste	19.91	After recovery sent for recycling / Reuse within premises	
			Plasti Waste	2	86.46	After recovery sent for recycling / Reuse within premises	
			RDF ( Recyc Waste	lable	191.42	Co-processing at cement industries	
			Rubb Waste		339.14	After recovery sent for recycling / Reuse within premises	
			Wood waste		97.44	After recovery sent for recycling / Reuse within premises	
			Total		2732.10		
		Other Wa	<b>iste</b> Bio M Waste	edical e	3.87	To approved CBWTF Site and registered recyclers	
			E-Wa	ste	13.01	Sell to registered recycler	
			Total		16.88		
		Grand To	tal	3	3010.79		
(v)	In order to carry out the environmental monitoring during the operational phase of the project, the project authorities should provide an environmental laboratory well equipped with standard equipment and facilities and qualified manpower to carry out the testing of various environmental parameters.	month) m MoEF&CC Environme of the sa mentionec Total Amb Paramet AAQM	onitoring accredit ent and Re ame for d below. ient Air & er Unit	are being ed ager search La duration <u>Noise Sar</u> <u>Min</u>	g carried ncy nam abs Pvt. L from Oc mpling Lo Max	nd Noise (once in a out by NABL and hely M/s. Unistar Ltd., Vapi. Summary tt'24 to Mar'25 is cations: 5 Nos.	
		PM <sub>10</sub>	µg/m³	56.80	85.91	77.01 100	
		PM <sub>2.5</sub>		22.15	40.91	30.32 60	



From : Oct'24 To : Mar'25

Sr. No.	Conditions as per clearance letter	Compliance Status as on 31-03-2025						
			SO <sub>2</sub>	µg/m³	15.77	34.01	23.75	80
			NO <sub>2</sub>	µg/m³	18.46	38.46	27.93	80
			Noise	Unit	Leq Min	Leq Max	Leq Ave.	Leq Perm. Limit*
			Day Time	dB(A)	57.3	68.9	64.67	75
			Night Time		58.7 'alues recorde		er CC&A gra	70 ndards, 2009 nted by GPCB ed standards.
		Ur an eq ou Ap	ease refer <b>A</b> nistar Enviro environme uipment ar t the testir oprox. INR onitoring a PSEZ.	onment ental la nd facil ng of va 17.27	and Rese boratory v ities and c rious envin Lakh is s	arch Labs vell equipp qualified n ronmental pent for	Pvt. Ltd. ped with nanpowe paramet all envir	, Vapi has standard er to carry ters. ronmental
(vi)	The sand dunes and mangroves, if any, on the site should not be disturbed in any way.	Co Th ar de Plo	ere are no ea. Howev veloped by ease refer rther detail	er, ma NSCSA Condit	ngrove co A and sam	onservation e has beer	n plan h submiti	has been ted.
(vii)	A copy of the clearance letter will be marked to the concerned Panchayat / local NGO, if any, from whom any suggestion / representation has been received while processing the proposal.	No	ot applicabl	e at pre	esent			
(viii)	The Gujarat Pollution Control Board should display a copy of the clearance letter at the Regional Office, District Industries center and Collector's Office / Tehsildar's Office for 30 days.		ot Applicab		not belong	) to projec	t propon	ent.



From : Oct'24 To : Mar'25

Sr. No.	Conditions as per clearance letter	Compliance Status as on 31-03-2025
(ix)	The funds earmarked for environment protection measures should be maintained in a separate account and there should be no diversion of these funds for any other purpose. A year wise expenditure on environmental safeguards should be reported to this Ministry's Regional Office at Bhopal and the State Pollution Control Board.	Complied. Separate budget for the Environment protection measures is earmarked every year. All environment and horticulture activities are considered at corporate level and budget allocation is done accordingly. No separate bank account is maintained for the same however, all the expenses are recorded in advanced accounting system of the organization. Budget for environmental management measures (including horticulture) for the FY 2024-25 is to the tune of INR 1340.21 lakh. Out of which, Approx. INR 1029.51 lakh are spent during the year FY 2024-25. Detailed breakup of the expenditures for the past 3 years is attached as <b>Annexure – 8</b> .
(x)	Full support should be extended to the officers of this Ministry's Regional Office at Bhopal and the officers of the Central and State Pollution Control Board by the project proponents during their inspection for monitoring purposes, by furnishing full details and action plans	Complied. APSEZL is always extending full support to the regulatory authorities during their visit to the project site. Last visit of Regional Office, GPCB was done on 31.01.2025 for Main port and APSEZL has submitted the reply report vide letter dated 04.02.2025. Acknowledgement copy and GPCB Lab Reports are attached as <b>Annexure – 6</b> . GPCB lab report shows all the parameters are well within the permissible limit.
	including the action taken reports in respect of mitigative measures and other environmental protection activities.	Inline to the compliance certification process of Environment Clearance condition of Waterfront Development Plan, RO, MoEF&CC Bhopal had visited the site on 27 <sup>th</sup> & 28 <sup>th</sup> January, 2020 for compliance verification. APSEZ provided all requisite information and documents required by the Regional Officer MoEF&CC). During the said compliance verification visit and as per the compliance certification received, there was no non- compliance observed.
		Inline to the compliance certification process of Consent to Operates of existing facilities developed under Waterfront Development Plan, RO, GPCB, Gandhidham had visited the site on 17 <sup>th</sup> March, 2021 for compliance verification. APSEZ provided all requisite information and



Sr. No.	Conditions as per clearance letter	Compliance Status as on 31-03-2025
		documents required by the Regional Officer GPCB). During the said compliance verification visit and as per the compliance certification received, there was no non- compliance observed.
		Inline to the compliance of MoEF&CC Order dated 18 <sup>th</sup> September, 2015, Joint Review Committee (JRC) comprising officials from various competent authorities visited the APSEZ, Mundra from 1 <sup>st</sup> to 3 <sup>rd</sup> September, 2021 to monitor the progress of implementation of the conditions stipulated in the order. APSEZ provided all requisite information and documents required by the JRC. As per the report received by MoEF&CC vide dated 01.12.2021, there was no non-compliance observed.
		Inline to the compliance certification process for getting Environment Clearance of Waterfront Development Plan, IRO- MoEF&CC Gandhinagar has lastly visited the site on 18 <sup>th</sup> to 20 <sup>th</sup> December, 2023 for compliance verification. APSEZ provided all requisite information and documents required by the Regional Officer MoEF&CC). During the said compliance verification visit and as per the compliance certification received, there was no non-compliance observed. Copy of submitted action taken report were submitted as part of compliance report submission for the duration of Oct'23 to Mar'24.
(xi)	In case of deviation or alteration in the project including the implementing agency, a fresh reference should be made to this Ministry for modification in the clearance conditions or imposition of new one for ensuring environmental protection.	Complied. Construction phase is completed and the project is in operation phase. There is no deviation or alteration in project including implementing agency.
(xii)	This Ministry reserves the right to revoke this clearance, if any of the conditions stipulated are not complied with to the satisfaction of this Ministry.	Point noted.



Sr. No.	Conditions as per clearance letter	Compliance Status as on 31-03-2025
(xiii)	This Ministry or any other competent authority may stipulate any other additional conditions subsequently, if deemed necessary, for environmental protection, which should be complied with.	Point noted.
(xiv)	The project proponent should advertise in at least in two local newspapers widely circulated in the region around the project, one of which should be in the vernacular language of the locality concerned informing that the project has been accorded environmental clearance and copies of clearance letter are available with the State Pollution Control Board and may also be seen at the website of the Ministry of Environment & Forests at http://www.envfor.nic.in. The advertisement should be made within seven days from the date of issue of the clearance letter and a copy of the same should be forwarded to the Regional office of this Ministry at Bhopal.	Complied
(xv)	The projects proponents should inform regional Office at Bhopal as well as the Ministry, the date of financial closure and final approval of the project by the concerned authorities	Complied. The construction phase is completed and the project is in operation phase.



Sr.	Conditions as per clearance	Compliance Status as on
No	letter	31-03-2025
	and the date of start of land development work.	



From : Oct'24 To : Mar'25

**Status of the conditions stipulated in Environment Clearance** 

## <u>ANNEXURE – A</u> Half yearly Compliance report of CRZ recommendation



Half yearly Compliance report of CRZ recommendation for the project namely "Development of Multipurpose berth (Terminal – 2) at Mundra Port, Dist. Kutch" issued by DoEF, GOG vide letter no. ENV-10-2005-222-P dated 12<sup>th</sup> October, 2006.

Sr. No.	Conditions	Compliance Status as on 31-03-2025
Spec	cific Condition	
1	The provision of the CRZ notification of 1991 and subsequent amendments issued from time to time shall be strictly adhered to by the GAPL. No activity in contradiction to the provision of the CRZ Notification shall be carried out by the GAPL.	Complied. Construction activities are completed and the project is in operation phase. All stipulations with respect to the CRZ notification and its subsequent amendments are complied with.
2	All permissions from different Government Departments / agencies shall be obtained by the GAPL before commencing the expansion activities.	Complied. Please refer to specific condition no. 2 of the EC and CRZ clearance above for details upon NOC & CC&A obtained from GPCB. Construction activity is already completed and the project is in operation phase. APSEZ had obtained No Objection Certificate vide GPCB letter No. GPCB/Unit- 1/FT-139/11944 dated 27 <sup>th</sup> April 2005.
3	No Dredging and /or reclamation activity shall be carried out in the CRZ area categorized as CRZ (i) and it shall have to be ensured that the mangrove habitats and other ecologically important and significant areas are not affected due to any of the project activities.	Complied. Capital dredging or reclamation is carried out in CRZ – 1 (A) area during the compliance period Oct'24 to Mar'25. Total 1.55 MCuM Capital dredging has been carried out during the compliance period Oct'24 to Mar'25. Maintenance dredging is being carried out if required, which is being ensured that there no damage of marine ecology. Please refer to specific condition no. x of the EC and CRZ clearance for mangrove conservation.
4	The dredge material shall be disposed of into pre- designated areas duly identified and got approved	Total 1.55 MCuM Capital dredging has been carried out during the compliance period Oct'24 to Mar'25.



Sr. No.	Conditions	Compliance Status as on 31-03-2025
5	through the Gujarat Coastal Zone Management Authority for which the company shall have to make separate application along with proper EIA indicating the exact location of the dredge material disposal area on the CRZ map of the region prepared by the Space Application Center, Ahmedabad, as there exists best mangrove area in and around Bocha and Navinal islands, which requires to be protected. Massive mangrove plantation activity in at least	Maintenance dredging is being carried out if required, which is being ensured that there no damage of marine ecology. Construction activities are completed and the project is in operation phase. Impact assessment was done for the same and EIA report was submitted to GCZMA and MoEF&CC based on which the final Environmental and CRZ clearance was granted. Detail on study for conservation and monitoring for natural mangrove stands at Mundra is as provided in condition no. 3 above.
	1200 ha. Area shall be carried out within a time frame of 5 years commencing from July, 2006 without any delay whatsoever.	It may be noted that to enhance the marine biodiversity, till date APSEZ has carried out mangrove afforestation in 4140 ha. till Mar'25 Area across the coast of Gujarat. Total expenditure for the same till date is INR 1592.8 lakh. Details on mangroves afforestation & Green belt development carried out by APSEZ till date is annexed as <b>Annexure – 2</b> . Please refer condition no. v of specific conditions (EC & CRZ Clearance) for further details.
6	No effluent or sewage shall be discharged into the sea / creek or in the CRZ area and shall be treated to conform the norms prescribed by the Gujarat Pollution Control Board and would be reused/ recycled within the plant premises.	Complied. Entire quantity of sewage generated is being treated in designated ETP/STPs and treated sewage is used for gardening. Please refer to specific condition no. xi of the EC and CRZ clearance above for more details.



From : Oct'24 To : Mar'25

Sr. No.	Conditions	-		
7	All the recommendation and suggestions given by the NIO in its Comprehensive Environment Impact Assessment report for conservation / protection and betterment of environment shall be implemented strictly by the GAPL.	conservation / protection and betterme environment given by the NIO in its comprehens have been implemented. Few examples are p below. Few Marine EIA recommendations: Operational protocols and safety procedure should be printed and freely available to concerned staff. The employees must be adequately trained to inculcate a high level of competence not only in day to day operations but also during emergency situations. Periodic refresher courses must also be organized to maintain the level of their competence. Marne Services conducted & 24 pers have achieved IMO leve personnel have achieve Level 2. Different tr modules as Oil Spill, Oil Management co Notification exercise, Top, Incident are cond at different frequency. Temporary colonies of Construction activity		
		Temporary colonies of workforce should be located sufficiently away from the HTL with proper sanitation. Adequate arrangement of fuel supply to the workers	at different frequency. Construction activity is already completed. Most of the construction labours were residing in the nearby villages where all basic facilities are easily available. However, for those	



Sr. No.	Conditions	•	nce Status as on -03-2025
		should be made to discourage them from using mangroves for firewood. Adequate vigilance is	construction site,
		required to adherence of ships to Marpol protocol and related regulations.	compliances with respect to Air Pollution and Oil are monitored by the Port Authority. The ships are certified with international certification bodies only after complying with the Marpol protocol.
		Manual Listing Procedure for conducting ship movement operations in the port area must be available to the concerned staff.	Berthing Policy & Tariff Structure is made available for conducting ship movement to the concerned staff and made available on web link www.adaniports.com/pdfs/ PIB_06122013.pdf Port Information Booklet is also made available on web link www.adaniports.com/Port_0 perations_Port_Tariffs.aspx
8	The construction and operational activities shall be carried out in such a way that there is no negative impact on mangroves and other coastal / marine habitat. The construction activities and dredging shall be carried out only under the	during the complianc Maintenance dredging i which is being ensured t ecology. Construction activity	I dredging has been carried out e period Oct'24 to Mar'25. s being carried out if required, that there no damage of marine is already completed. All
	constant supervision of the NIO.	that there are no impact	e being carried out in such a way s on the nearby mangroves. Inservation and afforestation are c Condition No. 5 above.



From : Oct'24 To : Mar'25

Sr. No.	Conditions	Compliance Status as on 31-03-2025			
9	The GAPL shall strictly ensure that no creeks are blocked due to any activity at Mundra Port and the mangrove habitats are neither disturbed nor destroyed due to any				
	activity.	All above creeks are in existence allowing free flow of water and there is no filling or reclamation of any cree area. APSEZL has so far constructed 19 culverts havin total length of 54approx. 1100 m with total cost of IN 20 Crores. Three RCC Bridges have been constructed over Kotdi creek with total length of 230 m and cost of INR 10 Crores. Photographs of the same have alread been submitted as part of the compliance for the period of Apr'17 to Sep'17.			
		As per the bathymetry study carried out by NCSCM in 2017-18, it can be concluded that there are sufficient depths at the creek mouths and all creek mouths are open allowing flushing of water.			
10	The GAPL shall contribute financially for any common study or project proposed that may be proposed by this Department for environmental management / conservation / improvement for the Gulf of Kutch.	<ul> <li>Complied</li> <li>As part of the directions given by MoEF&amp;CC vides order dated 18<sup>th</sup> Sep, 2015, following studies were conducted.</li> <li>1. NCSCM study on comprehensive and integrated plan for preservation and conservation of mangroves and associated creeks in and around APSEZ and the same was submitted to the GCZMA on 04.06.2018. Details of the same were submitted along with half yearly EC Compliance report for the period Apr'19 to Sep'19. The cost of said study was 3.15 Cr, which was incurred by APSEZ.</li> <li>The same was further submitted to GCZMA and</li> </ul>			
		MoEF&CC for their examination and recommendation vide (with a copy to MoEF&CC vide letter dated 04.06.2018 & reminder letter vide dated 4 <sup>th</sup> Jan,			



Sr. No.	Conditions	Compliance Status as on 31-03-2025						
		<ul> <li>2019). Presentation on the findings of the report was made to GCZMA committee on 4<sup>th</sup> October 2019 and the recommendation for the same has been received vide email dtd 22<sup>nd</sup> Sept, 2020 with conditions.</li> <li>As a part of GCZMA recommendations and NCSCM mangrove conservation action plan, APSEZ has undertaken following activities with expenditure.</li> </ul>						
		e. Mangrove mapping and monitoring APSEZ – 23.56 Lacs						
		<ul> <li>f. Tidal observation in creeks in and aro Lacs</li> <li>Algal and Brospais growth monitori</li> </ul>						
		<ul> <li>g. Algal and Prosopis growth monitori and around mangrove area and alg was found in some of the mangrove been removed manually. The cost of was Rs. 150000 during FY 2024 removal report is attached as Annexu</li> <li>h. Awareness of mangroves importance communities &amp; Fodder support - The fodder supporting activities was application of mangroves</li> <li>Summary of Conservation of mangroves</li> </ul>	gal encrustation areas, which has the said activity 4-25. The algal <b>ure - 4</b> . e in surrounding e expenditure for rox. 410.48 Lacs red by APSEZ.					
		Mangrove Monitoring Mangrove M mapping Agency cover total	Nangrove cover area Increased					
		Year Area (Ha.)	Hac. %					
		2011         2094           2011 to         NCSCM         2340         2           2016-17         2 </td <td> 246 11.75%</td>	 246 11.75%					
		2019 till NCSCM March	256 10.94%					
		2021 till <b>GUIDE</b> March	127 4.89%					
		Total 2723 (	629					
		Hence, overall increase in mangrove cov system in and around APSEZ from 20 <sup>-</sup> 2021 (2723 Ha) <b>is 629 Ha (30%).</b>						



Sr. No.	Conditions	Compliance Status as on 31-03-2025					
		As a part of GCZMA recommendations and NCSCM mangrove conservation action plan, APSEZ has undertaken following activities.					
		Sr. No	Recommendations	Compliance			
		1.	Mangrove mapping and monitoring in and around APSEZ	<ul> <li>APSEZ entrusted NCSCM, Chennai to carry out Monitoring of mangrove distribution in creeks in and around APSEZ and shoreline changes in Bocha island.</li> <li>As a part of this study, overall growth of mangroves in the creeks in and around APSEZ was assessed comparing Google earth images of 2017 &amp; 2019 and it is observed that there was increase in mangrove cover between March 2017 and September 2019 to the extent of 256 Ha, which is about 10.94%.</li> <li>This suggests that the mangroves and the tidal system in the creeks remain undisturbed over this period. Analysis of data between categories indicated that there was an increase in dense mangroves and also conversion of scattered to sparse which also shows that the growth of mangroves in a progressive direction.</li> <li>Hence, there is an overall growth of mangroves in creeks in and around APSEZ, Mundra is 502 Ha between 2011 and 2019.</li> <li>The cost of the said study was INR 23.56 Lacs incurred by APSEZ.</li> <li>According to GUIDE Mangrove monitoring study report November 2023 (the report was submitted during the last compliance report submission Apr'23 to Sep'23), the distribution of mangroves in</li> </ul>			



From : Oct'24 To : Mar'25

Sr. No.	Conditions	Compliance Status as on 31-03-2025					
				Bocha as in studie image March mangu and a positiv to Ma increa compa the mangu was increa year 2 • Hence mangu syster from (2723 • The c	a and Kha the Bo d using is for the 2019 to rove cove around Al ve trend f irch 2021 ose of 5 ared to to 2670 f 2670 f 270	ri cree cha is LISS IV ne du March r in the PSEZ s rom Ma , with i 2.79 H he cov 19. T er dur 19. T er dur 19. T er dur 19. T er dur 19. A 23 ha c 21 in c er area arour 94 Ha) 9 Ha (3 e said s cs inc	tudy was urred by pping and
				Mangrov e	Mangro ve	-	ove cover ocreased
				mapping Year	cover total Area (Ha.)	Hac.	%
				2011 2011 to	2094 2340	- 246	- 11.75%
				2016-17 2017 to 2019 till March	2596	240	10.94%
				2019 to 2021 till March	2723	127	4.89
		2.	Tidal observation in	Total <ul> <li>APSE2</li> </ul>	2723	629	 the tidal
		ζ.	around APSEZ	obser simila Barad Khari guida	vations r to 2 imata, Na creeks nce of NC observed	at 017 i vinal, E SCM. L tida	locations n Kotdi, ocha and der the ranges



From : Oct'24 To : Mar'25

Sr.	Conditions	Compliance Status as on				
No.				31-03-2025		
				<ul> <li>experience normal tidal ranges, adequate for the growth of mangroves.</li> <li>The cost of the said activity was INR 1.0 Lacs.</li> </ul>		
		3.	Removal of Algal and Prosopis growth from mangrove areas	<ul> <li>Algal and Prosopis growth monitoring was done in and around mangrove area and algal encrustation was found in some of the mangrove areas, which has been removed manually.</li> <li>The cost of the said activity was Rs. 150000 during FY 2024-25. The algal removal report is attached as Annexure - 4.</li> </ul>		
		4.	Awareness of mangroves importance in surrounding communities	<ul> <li>Adani Foundation - CSR Arm of Adani group has done awareness camps/activities created in the community regarding importance of mangroves. Adani Foundation provides Good Quality dry and green fodder to 24 Villages. Project is covering total 15005 Cattels and hence enhancing cattle productivity. Dry Fodder 15,74,250 Kg Green - 51,66,805 Kg.</li> <li>Awareness of mangroves importance in surrounding communities &amp; Fodder support - The expenditure for fodder supporting activities was approx. 410.48 Lacs during FY 2024-25, which was incurred by APSEZ.</li> <li>Grass Land development: 213</li> </ul>		
				<ul> <li>acres of gauchar land has been cleaned and allocated for Grass land development with strong Community Contribution and Mobilization.</li> <li>Other than this dedicated security guard with gate system deployed by APSEZ across the coastal area and no any unauthorized persons allowed within coastal as well as mangrove areas.</li> <li>APSEZ has celebrated the International Day for the</li> </ul>		



Sr. No.	Conditions	Compliance Status as on 31-03-2025			
		Conservation of the Mangrove Ecosystem with coordination of Adani Foundation from 24th to 26th July 2024 to raise awareness of the importance of mangrove ecosystems as "a unique, special and vulnerable ecosystem". The report for the same was submitted during the compliance period Apr'24 to Sep'24. • Refer CSR report attached as Annexure – 3.			
		To comply with the GCZMA recommendations regarding mangrove monitoring at every 2 years, presently APSEZ has awarded the work order to NCSCM, Chennai vide order no. 4802055905, dated 24/09/2024 with cost 45.87 Lacs for mangrove mapping in and around APSEZ March 2021 to March 2023.			
		NCSCM has conducted ground truthing during 5 <sup>th</sup> to 7 <sup>th</sup> Mar'25 & 22 <sup>nd</sup> to 27 <sup>th</sup> Apr'25 in and around our APSEZ area for mangrove mapping & study work has been completed. Final Mangrove mapping report is awaited from NCSCM.			
		Please refer to specific condition no. x of the EC and CRZ clearance for more details w.r.t. Mangrove conservation action plan.			
		<ul> <li>2. A Regional Impact Assessment study to identify impacts of all the existing as well as proposed project activities in Mundra region inline to ToR issued by GCZMA. CIA Report was prepared inline to the ToR by Chola MS and the same was submitted to the GCZMA on 30.04.2018. Details of the same were submitted along with half yearly EC Compliance report for the period Apr'19 to Sep'19. The cost of said study was 1.3 Cr, which was incurred by APSEZ.</li> <li>Presentation on the findings of the report was made to GCZMA committee on 4<sup>th</sup> October 2019 and after detailed discussion, authority has decided to constitute committee to discuss the details of the report further.</li> </ul>			



Sr.	Conditions	Compliance Status as on			
<u>No.</u>	The construction debris and/or any other type of waste shall not be disposed of into the sea, creek or in the CRZ areas. The debris shall be removed from the construction site immediately after the	<ul> <li>31-03-2025</li> <li>Reminder Letter vide dated 07.09.2020 &amp; 10.03.2021 submitted to the GCZMA, Gandhinagar for further directives to present the findings of the CIA report in detail. Details were submitted along with last half yearly compliance report for the period Oct'20 to Mar'21.</li> <li>Presentation done before GCZMA on 31.10.2021 and 16.02.2021 to discuss proposed EMP of CIA study in detail and way forward.</li> <li>GCZMA, Gandhinagar issued a letter to co-ordinate with various departments in the matter of CIA with Gujarat Pollution Control Board as Nodal Agency vide dated 12th July, 2022.</li> <li>APSEZ submitted the letter to GPCB for detailed deliberation and suitable action / way forward vide letter dated 20th July, 2022. Details are -the same were submitted during compliance period Apr'22 to Sep'22.</li> <li>However, APSEZ is already complying with the Environment Management Plan (applicable to APSEZ) suggested in Cumulative Impact Assessment report. The detailed compliance, applicable to APSEZ is attached as Annexure - 9.</li> <li>Complied.</li> </ul>			
12	construction is over. The construction camp shall be located outside the CRZ area and the construction labour shall be provided the necessary amenities, including sanitation, water supply & fuel and it shall be ensured that the environmental conditions	Complied. The construction activity of said project is already completed. Project is in operation phase. No construction camps were located in CRZ area. Most workers came from nearby villages however, for others; construction camps were located outside CRZ area.			



Sr. No.	Conditions	Compliance Status as on 31-03-2025
	are not deterioted by the construction labours.	All necessary infrastructure and facilities like mobile toilets, safe drinking water, medical health care etc. were provided.
13	The GAPL shall prepare and regularly update their local Oil Spill Contingency and Disaster Management Plan in for their all activities in Mundra Port consonance with the National Oil Spill and Disaster Contingency Plan and shall submit the same to this department after having it vetted through Indian Coast Guard.	Complied. Oil spill contingency response plan is being updated on regular basis and the same was last updated on 31.07.2022 is in place and implemented. The Oil spill contingency response plan same were submitted during compliance period Apr'22 to Sep'22. Latest Regional Level Pollution Response exercise "SWACHCHH SAMUDRA-NW 2024" was carried out by Indian Coast Guard on 14 <sup>th</sup> - 15 <sup>th</sup> OCT 2024 at Off Vadinar, Gujarat. All participants from various Oil Handling Agencies and Stakeholders (M/S Adani Port & SEZ, Mundra, Indian Oil Corporation LTD, Jamnagar, M/S Nayara Energy LTD VOTL, Vadinar, M/S Reliance Industries LTD, Sikka Jamnagar, M/S Essar Bulk Terminal, Salaya) were participated in this exercise. Details of the same is attached <b>Annexure – 10</b> . For responding to oil spill, the Indian Coast Guard has developed the National Oil Spill Disaster Contingency Plan NOSDCP which has the approval of the Committee of Secretaries and has been in operation since 1996. Oil Spill Contingency Response Plan (OSCRP) prepared by APSEZ is in accordance with the NOSDCP. Disaster Management Plan is updated regularly and the updated DMP was submitted to the MoEF & CC along with half yearly compliance report Apr – 2016 to Sep – 2016. On Site Emergency Response Plan and Crisis Management Plan is in place and implemented. The updated (Aug'23) Onsite emergency plan was submitted
14	The Gujarat Maritime Board shall expedite for the Vessel Traffic Management System	during the compliance period Apr'23 to Sep'23. Point noted.



Sr.		Compliance Status as on				
No.	Conditions	31-03-2025				
	for the Gulf of Kutch and would work out the modus operandi for cost sharing by the different players in the Gulf indicating the GAPL. The GAPL shall contribute for the same as may be decided by the Gujarat Marine Board or any other competent authority for this purpose.					
15	The GAPL shall bear the cost of the external agency that may be appointed by this Department for supervision / monitoring of proposed activities and the environmental impacts of the proposed activities.	st Complied at is Please refer to condition no. 10 of the CR o/ recommendations above for details upon cost incurre ed for various proposed studies and activities. ne				
Gene	eral Condition					
16	The ground water shall not be tapped by the GAPL to meet with the water requirement in any case.	APSEZ does not draw any ground water for the water requirement. Present source of water for various project activities is desalination plant of APSEZ and/or Gujarat Water Infrastructure Limited (GWIL). Average water consumption for entire APSEZ area is 5.40 MLD during compliance period i.e. Oct'24 to Mar'25.				
17	The GAPL shall take up massive greenbelt development activities in consultation with Forest and Environment Department.	Complied. APSEZ has consulted Gujarat Institute of Desert Ecology (GUIDE) as they are one of the authorized agencies of Dept. of Forest & Env., Govt. of Gujarat for carrying out mangrove afforestation.				



From : Oct'24 To : Mar'25

Sr.	Conditions	Compliance Status as on
No.		<b>31-03-2025</b> Please refer condition no. v of specific conditions (EC &
		CRZ Clearance) for further details.
18	The GAPL shall have to contribute financially for taking up the socio- economic upliftment activities in this region in consultation with the Forests and Environment Department and the District Collector / District Development officer. A separate budget shall be earmarked for the purpose of socio-economic upliftment activities and details thereof shall be furnished to this department as well as the MoEF&CC, GOI from time to	Complied. APSEZ performs a large-scale socio-economic upliftment program and shares with FOKIA (Federation of Kutch Industries Association) chaired by District Collector quarterly. APSEZL have provided necessary facilities including health care, education, sanitation, livelihood, drinking water & other infrastructural support to Local community in the region. For further information related to the CRS activities being carried out by Adani Foundation in Mundra region, please refer to specific condition no. 7 of the EC and CRZ clearance above.
	time. The details with respect to the expenditure from this budget head shall also be furnished on annual basis.	
20	A separate environment management cell with qualified personnel shall be created for environmental monitoring and management during construction and operational phases of the project.	Complied. APSEZL has a well-structured Environment Management Cell, staffed with qualified manpower for implementation of the Environment Management Plan at site. Site environment team direct report to site Chief Executive Officer (CEO) and the CEO directly reports to the top management. The updated Environment Management Cell Organogram was submitted during Apr'24 to Sep'24 compliance period. And there is no further change.
21	Environmental Post Project Monitoring report indicating the changes, if any, with respect to the baseline environmental quality in the coastal and marine environment shall be	Complied. The quality of treated effluent, emission and noise level is being monitored regularly by a MoEF&CC/NABL accredited agency namely M/s. Unistar Environment and Research Labs Pvt. Ltd. Monitoring results are confirming to the applicable norms.



From : Oct'24 To : Mar'25

Sr. No.	Conditions			Compl	iance \$ 31-03-	Status a 2025	as on		
	submitted every year by the GAPL to this department as well as to the MoEF&CC, GOI.	Marine monitoring (Surface, Bottom & Sediment) is being carried out once in a month. Summary of the same for duration from Oct'24 to Mar'25. is mentioned below. <b>Total Sampling Locations &amp; frequency: 09 Nos.</b> (Frequency: Once a month)							
		Paramete			Surface			Bottom	
		r	Unit	Min	Max	Avg.	Min	Max	Avg.
		ρН		7.98	8.34	8.18	7.85	8.12	8.01
		BOD (3 Days @ 27 °C)	mg/ L	2.5	3.4	2.90	BDL (MDL 1.0)	BDL (MDL 1.0)	BDL (MDL 1.0)
		TSS	mg/ L	102	144	124.0 2	80	128	101.24
		DO	mg/ L	6.45	7.04	6.77	6.35	6.84	6.63
		Salinity	ppt	35.12	36.34	35.75	36.12	37.35	36.74
		TDS	mg/ L	3456 0	3664 2	35405	3518 0	3672 0	36109
		Please ret Approx. I monitorin 2024-25 f	NR 17 g acti for ove	.27 La vities d	kh is s luring t	*MDI or deta spent fo he com	- Minim iled an or all ( pliance	um Deteo alysis enviror	nmental
22	The GAPL shall have to contribute financially to support the National Green Corps Scheme being implemented in Gujarat by the GEER foundation, Gandhinagar in consultation with Forests and Environment Department.	Necessary contribution if require will be provided or hearing from GEER foundation to support NGC scheme.							



From : Oct'24 To : Mar'25

Sr. No.	Conditions		Compliance Stat 31-03-202		
23	A six monthly report of compliance of the conditions	Complied.			
	mentioned in this letter shall have to be furnished by the		•	nce compliance report is concerned authorities.	
	GAPL on a regular basis to		• •		
	this department without fail.	Compliance report of EC conditions is uploaded regularly. A soft copy of last compliance report including results of monitoring data for the period of Apr'24 to Sep'24 was submitted through e-mail to Integrated Regional Office (IRO), MoEF&CC @ Gandhinagar, Zonal Office of CPCB @ Baroda, GPCB @ Gandhinagar & Gandhidham and Dept. of Forests & Env., Gandhinagar vide our letter dated			
		28.11.2024	. The copy of the sam	e is also available on our	
			<u>https://www.adanipor</u> also uploaded on MoE	ts.com/ports-downloads F&CC Parivesh Portal	
			er below for the del e submissions.	ails regarding past six	
		Sr. No.	Compliance period	Date of submission	
		1	Oct'21 to Mar'22	30.05.2022	
		2	Apr'22 to Sep'22	30.11.2022	
		3	Oct'22 to Mar'23	30.05.2023	
		4	Apr'23 to Sep'23	29.11.2023	
		5	Oct'23 to Mar'24	29.05.2024	
		6	Apr'24 to Sep'24	29.011.2024	
24	Any other condition that may be stipulated by this department from time to time for environment protection / management purpose shall also have to be complied with by the GAPL.	Any othe	•	ited for environment ose will be complied by	

# Annexure – 1



## **GUJARAT POLLUTION CONTROL BOARD**

PARYAVARAN BHAVAN, SECTOR 10-A, GANDHINAGAR - 382010. (T) 079-23232152

#### CCA-Amendment (WH-141598)

No. PC/CCA-KUTCH- 39(9)/ GPCB ID-17739/

Date: 30/04/2025

To. M/s. Adani Ports & Special Economic Zone Limited, Plot no. 169/P. AT: Navinai Island, Mundra, Tal: Mundra, Dist: Kutch - 370 421.

SUB: Amendment in the consolidated consent & Authorization of the Board.

- REF: 1) CCA issued by this office vide order no- AWH- 117045 dated 14/02/2022 valid up to 20/11/2026.
  - 2) EC to CTE vide order dated 18/06/2021.
  - Your CCA Amendment Application Inward ID No.326438 dated 30/01/2025.

In exercise of the power conferred under section-25 of the Water (Prevention and Control of Pollution) Act-1974, under section-21 of the Air (Prevention and Control of Pollution)-1981 and Authorization under rule 6(2) of the Hazardous And Other Waste (Management and Transboundary) Rules. 2016 & framed under the Environment (Protection) Act-1986, The Board has granted CCA vide order No. AWH- 117045 dated 14/02/2022 vide order no. GPCB/CCA-KUTCH-39(7)/ID-17739/625051 dated 09/03/2022.

The Board has right to review and amend the conditions of the said CCA and its amendment orders. Now, considering your application for CCA amendment inward ID No. 326438 dated 30/01/2025, the said CCA order is amended as below:

- 1. The order shall be read as CCA amendment Order No.: WH- 141598 Date of Issue: 04/04/2025, valid up to 20/11/2026.
- 2. The condition no. 2 of the said CCA is amended as below:
  - 2 The consent shall be valid up to 20/11/2026 for the use of outlet for the discharge of treated effluent and emission due to operation of industrial plant manufacturing following items/ products:

I	Sr. No.	Produ		Existing as per CCA dated 14/02/2022	Total after CCA- Amendment
	1 1 Ha	neral ndling v Cargo Ha	Cargo	112.8 MMTPA	42 MMTPA regularizing in line with existing port capacity
:		uid nemical/ iducts)	🗍 Cargo	5 MMTPA	20 MMTPA
	4. Ha	ntainer ndling Ope	Terminal eration	5.7 Million TEUs/Annum	7.8 Million TEUs/Annum
OUTEWARD				q	Page 1 of



Page 1 of 3

#### SUBJECT TO THE FOLLOWING SPECIFIC CONDITIONS:

- 1. There shall be no change in existing quantity of fuel consumption, flue gas emission & process gas emission stacks, due to CTE-Amendment.
- 2. Industry shall comply with Environment Clearance grated by MoEF vide letter no. 10-47/2008-IA-(I) dated 13/08/2024.
- Industry shall comply with CRZ Clearance grated by MoEF & CC vide letter no. 10-24/2019-IA-III dated 19/01/2019.
- No ground water shall be withdrawal without prior permission from CGWA as per Hon'ble NGT order.
- 5. Unit shall obtain fresh water from valid source have permission of the competent authority.
- 6. Industry shall renew Public Liability Insurance Policy time to time & submit a copy of the same to this office.
- Industry shall manage Solid Wastes generated from industrial activities as per Solid Waste Management Rules-2016 (solid waste as defined in Rule-3(46)).

#### 3. The condition no. 3 of the said CCA is amended as below:

- 3.1 Source of Water: -Sea water through desalination & GWIL.
- 3.2 There shall be no change in existing quantity of industrial water consumption (1254.11 KL/Day), & industrial waste water generation (90.31 KL/Day), due to CCA-Amendment.
- 3.3 There shall be no change in existing quantity of domestic water consumption (375 KL/Day), & industrial waste water generation (265 KL/Day), due to CCA-Amendment.
- 3.4 The quantity of the fresh water consumption for gardening purpose shall not exceed 388 KL/Day, due to CCA- Amendment.
- 3.5 Industry shall operate Effluent Treatment Plant (ETP) adequately so that treated industrial & domestic effluent shall comply with following norms:

	PARAMETERS	PRESCRIBED LIMITS
	рН	6.5 to 8.5
	Temperature	40°C
	Colour (Pt. Co. scale) in units	100 units
	Total Suspended Solids	100 mg/L
	Oil and Grease	10 mg/L
	Ammonical Nitrogen	50 mg/L
	BOD ( 3 days at 27o C)	30 mg/L
	<u>C00</u>	100 mg/L
	(Chlorides	600 mg/L ;
C D	Sulphates	] 1000 mg/L ]
011th 212 10. 260456 30104	Total dissolved solids	2100 mg/L
3	Percent Sodium	60 %
6	Phenolic Compounds	1 mg/L
Ch-	Sulphides	5.0 mg/L
60	Sodium Absorption Ratio	26_
- <b>*</b>		
\$ <sup>0</sup>		
ô		
i Cr	Æ	
X	. S	
0.32		
~		





### **GUJARAT POLLUTION CONTROL BOARD**

PARYAVARAN BHAVAN, SECTOR 10-A.

GANDHINAGAR - 382010,

(T) 079-23232152

- 3.6 Treated effluent confirming to above standards shall be discharged on land for gardening / plantation purpose within premises.
- 3.7 Industry shall provide fixed pipeline network with flow meter for even distribution of treated effluent and maintain its record
- 3.8 Domestic effluent shall be treated into ETP along with industrial effluent.
- 3.9 Disposal system for storm water shall be provided separately. In no circumstances storm water shall be mixed with the industrial effluent.

#### 4. The condition no. 5.1 & 5.2 of the said CCA is amended as below:

- 5.1 Authorization order no. WH-141598 Date of issue: 04/04/2025.
- 5.2 M/s. Adani Port & Special Economic Zone Limited is hereby granted an authorization based on the enclosed signed inspection report for generation, collection. Ireatment, storage, transport of hazardous waste on the premises situated at Plot no. 169/P. At: Navinal Island, Mundra, Tal: Mundra, Dist: Kutch;

Sr. No.	Waste	Existing	Per Annum After CCA- Amendment	8	Facility
1.	Used Oil	360 MT	367 MT	I-5.1	Collection, storage. Transportation, and disposal to registered recycler or reuse within premises as lubricant.
2.	Waste residue containing oil/ oily rags	150 MT	156 MT	-33 2	Collection, storage, transportation and disposal by co- processing at cement industries & / or CHWIF site.
3.	Discarded Drums & Containers	16 MT	26 MT	1-33.3	Collection. storage, transportation and disposal by selling out to authorised decontaminator

5. Rest of conditions of Consolidated Consent & Authorization (CC&A) order No: AWH-117045 issued vide this office letter no. GPCB/CCA-KUTCH-39(7)/ID-17739/625051 J.1202 dated 09/03/2022 shall remain unchanged and industry shall comply with the same

For and on behalf of GUJARAT POLLUTION CONTROL BOARD

(T. C. Patel) Unit Head

Page 3 of 3

# Annexure – 2



### Details of Greenbelt Development at APSEZ, Mundra

	Total Green Zone Detail till Up to March 2025				
LOCATION	Area (In Ha.)	Trees (Nos.)	Palm (Nos.)	Shrubs (SQM)	Lawn (SQM)
SV COLONY	72.29	34920.00	7962.00	69696.00	100646.00
PORT & NON SEZ	81.61	149359.00	19220.00	75061.78	62966.38
SEZ	115.70	226120.00	20489.00	220583.60	28162.03
MITAP	2.47	8113.00	33.00	3340.00	4036.00
WEST PORT	104.29	248074.00	66816.00	24112.00	16369.00
AGRI PARK	8.94	17244.00	1332.00	5400.00	2121.44
SOUTH PORT	14.45	27530.00	3470.00	3882.00	3327.26
Samundra Township	58.26	63722.00	11834.00	23908.89	47520.07
Productive Farming (Vadala Farm)	0.00	0.00	0.00	0.00	0.00
TOTAL (APSEZL)	457.99	775082	131156	425984.27	265148.18
		906238.00			



### Details of Mangrove Afforestation done by APSEZ

SI. no.	Location	District	Area (Ha)	Duration	Species	Implementation agency
1	Mundra Port	Kutch	24	-	Avicennia marina	Dr. Maity, Mangrove consultant of India
2	Mundra Port	Kutch	25	-	Avicennia marina	Dr. Maity, Mangrove consultant of India
3	Luni/Hamirmora (Mundra,)	Kutch	160.8	2007 - 2015	Avicennia marina, Rhizophora mucronata, Ceriops tagal	GUIDE, Bhuj
4	Kukadsar (Mundra)	Kutch	66.5	2012 - 2014	Avicennia marina	GUIDE, Bhuj
5	Forest Area (Mundra)	Kutch	298	2011 - 2013	Avicennia marina	Forest Dept, Bhuj
6	Jangi Village (Bhachau)	Kutch	50	2012 - 2014	Avicennia marina	GUIDE, Bhuj
7	Jakhau Village (Abdasa)	Kutch	310.6	2007-08 & 2011-13	Avicennia marina, Rhizophora mucronata, Ceriops tagal	GUIDE, Bhuj
8	Sat Saida Bet	Kutch	255	2014-15 & 2016-17	Avicennia marina & Biodiversity	GUIDE, Bhuj
9	Dandi Village	Navsari	800	2006 - 2011	Avicennia marina, Rhizophora mucronata, Ceriops tagal	GEC, Gandhinagar
10	Talaja Village	Bhavnagar	50	2011-12	Avicennia marina	Forest Dept, Talaja
11	Narmada Village	Bhavnagar	250	2014 - 2015	Avicennia marina	GEC, Gandhinagar
12	Malpur Village	Bharuch	200	2012-14	Avicennia marina	SAVE, Ahmedabad
13	Kantiyajal Village	Bharuch	50	2014-15	Avicennia marina	SAVE, Ahmedabad
14	Devla Village	Bharuch	150	210-16	Avicennia marina	SAVE, Ahmedabad
15	Village Tala Talav (Khambhat)	Anand	100	2015 - 2016	Avicennia marina	SAVE, Ahmedabad
16	Village Tala Talav (Khambhat)	Anand	38	2015 - 2016	Avicennia marina	GEC, Gandhinagar
17	Aliya Bet, Village Katpor (Hansot)	Bharuch	62	2017-18	Avicennia marina & Rhizophora spp.	GEC, Gandhinagar
18	Kukadsar- (Bhadeswar- Mundra)	Kutch	250	2021-22	Avicennia marina	Shreeji Enterprise, Amreli
19	Kukadsar- (Bhadeswar- Mundra)	Kutch	750	2022-23	Avicennia marina	Shreeji Enterprise, Amreli
20	Kukadsar- (Bhadeswar- Mundra)	Kutch	250	2023-24	Avicennia marina	Shreeji Enterprise, Amreli
	Total					

# Annexure – 3



## Annual Report 2024-25

### CSR Gujarat Kutch - Dahej - Hazira

Adani Foundation Adani House, Port Road, Mundra – Kutch 370 421 [info@adanifoundation.com] [www.adanifoundation.com]



## Our Journey by



Mr. Rakshit Shah, Executive Director APSEZ From Pledge to Progress Further,

"As your deed is so is your destiny. The larger an organization gets, the more power its deeds wield and the more power its deeds wield greater becomes its responsibility towards the larger society"

I am happy to share that Adani Foundation continued to make significant strides to elevate the sustainability of our CSR operations. This year We prioritize Livelihood enhancement to 2200+ women and supporting for Drip Irrigation to 1000+ Farmers. We raised the bar through our environmental initiatives, Water Conservation, Terrestrial and Coastal Biodiversity. We are also spreading awareness for reducing paper usage, Reducing emissions through firewood cooking, diesel free village drive at Surat district and increasing the green cover by planting trees. We enhanced the impact of our social initiatives by empowering women through Enhancing skill and Livelihood, increasing gender diversity and improving inclusivity. We are working for socio economic upliftment marginalized community i.e. Primitive Tribes at Bharuch and Surat district and fisherman at Kutchh district.

Our commitment to sustainable CSR operations has earned the trust of our stakeholders and contributed to our success. It has also helped us build a more resilient, sustainable and profitable business. I thank our Adani Foundation Team for their continued support and dedication to our commitment to sustainable CSR practices, as we remain focused on driving long-term value for our stakeholders, and the communities in which we operate.

With best wishes,

Rakshit Shah



**Environment Sustainability** Education Sustainable Livelihood Development **Community Health** Community Infrastructure Development Community Resource Centre Swavlamban Adani Skill Development Centre Flood relief work Employee volunteering program **AKBPTL Tuna** AGEL Khavda AGEL Dayapar & Mandvi Adani Cement Sanghi Events Awards & recognition Publication Case Study

**Beneficiaries list** 

# TABLE OF

CONTENT

**CSR HAZIRA** 

Environment Sustainability Education Sustainable Livelihood Development Community Health Community Infrastructure Development Events Awards & recognition VVIP & VIP Visits Case Study Beneficiaries list



Education Community Health Sustainable Livelihood Development Community Infrastructure Development Employee volunteering program Climate Action Awards & recognition Case Study Beneficiaries list

## CSR Kutch

## **Demographic** Details

Block	Villages	No. of HHs	Population
Mundra	61 Village	35192	153179
Anjar	6 Villages	5350	28500
Nakhtrana	22 Villages	14093	36373
Lakhpat	20 Villages	8092	18976
Khavda	22 Villages	8450	35200
Rapar	3 Villages	345	12450
Mandvi	8 Villages	2780	14560
Abdasa	12 Villages	2415	9660

- 1. Adani Ports and SEZ Limited
- 2. Adani Power Mundra Limited
- 3. Adani Wilmar Limited
- 4. Adani Wilmar Caster Limited
- 5. Kutchh Copper Limited
- 6. Mundra Solar PV Ltd
- 7. Mundra Petrochem Ltd
- 8. Adani Kandla Bulk Terminal Private Limited
- 9. Adani Solar Limited Bitta, Abdasa
- 10. Adani Green Energy Limited Nakhatrana
- 11. Adani Green Energy Limited Khavda
- 12. Adani Energy Solution Limited Rapar





# adari Clourer i with Silinana

**3** GOOD HEALTH AND WELL-BEING

\_/w/•

## **Environment Sustainability**

"Sustain the earth, sustain life"



13 CLIMATE ACTION

E.y.



78

## CLIMATE ACTION

for Environmental Sustainability

ADANI FOUNDATION'S COMMITMENT TO A GREENER FUTURE



In an era where environmental sustainability is paramount, our commitment to preserving and enhancing the natural world is reflected through our diverse projects. These initiatives not only address critical environmental challenges but also align with the United Nations Sustainable Development Goals (SDGs), ensuring a holistic approach to sustainable development. The Adani Foundation is dedicated to various environmental activities, working on different projects to foster a sustainable future.



## Innovative Environmental Solutions for Sustainable future

Adani Foundation is dedicated to environmental sustainability through impactful initiatives that address critical challenges and align with SDGs. Comprehensive efforts in biodiversity conservation, pollution reduction, water conservation, and renewable energy are crucial for fostering a sustainable and environmentally conscious future.





#### **TERRESTRIAL BIODIVERSITY**

Project Adani Vanl Harit Paryavaran ki Ek Pahel" focuses on afforestation and community involvement, transforming barren lands into thriving forests with 88,303 plants, enhancing local biodiversity.



#### **COASTAL BIODIVERSITY**

The mangrove plantation project at the Luni coastal belt has **manual 162 hectares of dense mangrove forests**, providing a new habitat for various species and showcasing the area's ecological richness.

#### PLASTIC FREE ENVIRONMENT



This initiative educates children about plastic pollution and promotes reducing, reusing, and recycling plastic to foster environmental responsibility.

The SWAJAL project addresses groundwater depletion in Kutch by constructing rooftop rainwater harvesting systems, benefiting 1,660+ individuals and ensuring access to quality drinking water.

WATER CONSERVATION

#### SOLAR PROJECTS



Surya Ghar initiative provides sustainable energy solutions by installing solar panels, significantly reducing electricity costs and promoting environmental sustainability in rural communities.

80

## Terrestrial Biodiversity Conservation

Adani Foundation is dedicated to terrestrial biodiversity conservation through comprehensive environmental initiatives. These efforts aim to enhance green cover, restore ecosystems, and promote community involvement in environmental stewardship. By focusing on large-scale afforestation and community-led green initiatives, the Foundation has significantly contributed to the ecological health and sustainability of various regions.

#### An overview of Adani Van:

Sr. No.	Year	Village	Асге	Total plants
1	2021-22	Nana Kapaya	2.5	5880
2	2022-23	Partappar	6	23388
3	2023-24	Rashapir	3	5350
4	2023-24	Moti Bhujpur	3	8000
5	2023-24	Desalpar	4	10000
6	2024-25	Nani Khakhar	2	800
7	2024-25	Dhrub	3	5150
8	2024-25	Nani Khakhar	2.5	7006
9	2024-25	Pipari	3	10005
10	2024-25	Borana	4	10304
11	2024-25	Khavda	1	1120
12	2024-25	Sanghi	1	1300
		12 Adani Van	35	88303



#### Adani Van -Harit Paryavaran ki Ek Pahel

Massive plantation drives to enhance green cover. Transformed barren lands into thriving forests, promoting sustainability.



#### **Biodiversity Enhancement**

78 bird species, 4 mammal species, 12 species of insects and reptiles. Significantly enhanced local biodiversity and ecological health.



#### Prakruti Rath: Community-Led Green Initiatives

**Distributed 53,886 saplings**, enhancing green cover. Strengthened community connection to nature and empowered environmental stewardship.



#### **Plantation Achievements**

**Total Plants:** 

88,303 across 35 acres

Native Species:

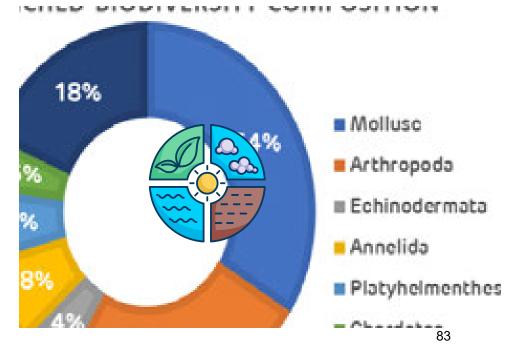
70+ species planted



HABITAT CREATION	BIODIVERSITY DOCUMENTATION	MANGROVE PLANTATION	ENHANCED BIODIVERSITY	COASTAL PROTECTION	CARBON SEQUESTRATION
Mangrove plantation has successfully established a new habitat and ecosystem for numerous organisms.	PhD students from various institutions have <b>documented</b> <b>over 65 species</b> from different phyla, showcasing the site's ecological richness.	A total of 8,22,000 mangroves have been planted, contributing significantly to coastal protection and biodiversity.	The project has increased the variety of species in the area, supporting a diverse range of flora and fauna.	Mangroves act as natural barriers against coastal erosion and storm surges, protecting the shoreline and nearby communities.	Mangroves play a crucial role in carbon sequestration, helping mitigate climate change by absorbing carbon dioxide from the atmosphere.

## COASTAL BIODIVERSITY CONSERVATION

Since 2010, the Adani Foundation has been dedicated to enhancing coastal biodiversity through a mangrove plantation project at the Luni coastal belt. This initiative has resulted in the creation of **162 hectares of dense mangrove forests**, aimed at promoting ecological sustainability and creating new habitats.



### **Biodiversity Knowledge & Interpretation Center**



#### Biodiversity & Interpretation Center

The center is dedicated to educating, inspiring, and engaging the community in conserving Gujarat's rich biodiverse.





#### **Awareness Sessions**

An awareness lecture was held at Adani Vidya Mandir, Bhadreshwar, with 50+ students participating.





#### Nursery Development

A nursery of **10,000 mangrove seeds** was established at the Luni site with the active participation of local fishermen.

### Workshop on Coastal Conservation

One-day workshop was held with participation of 200+ students of University.





#### **Training Sessions**

30+ Employee Training on Biodiversity Conservation at Mundra Petrochem LTD.





## Nurturing A Plastic-free Generation

Adani Foundation is committed to creating a cleaner, plastic-free future through its "Plastic Free Environment" initiative. By focusing on the principles of reduce, reuse, and recycle, the foundation aims to educate children about the harmful effects of plastic pollution on ecosystems. This initiative empowers the younger generation to take proactive steps towards environmental stewardship, through community engagement and educational programs, the Adani Foundation is making significant strides in reducing plastic waste and promoting a healthier planet.



#### **Plastic Free Villages**

- > 2 villages & 8500 individuals targeted
- > 50+ local vendors, 70+ women in SHGs 325+ students were aware by sessions

# 02

#### Green School Project

- Covering 75+ Schools
- > 12000+ Students
- > 32000+ Kg Single used plastic recycle at Zero Cost



#### **Coastal Cleanup Day**

03

200+ students and 80 Uthhan Sahayaks led to the successful cleanup of a 1 km stretch of Kashivishvnath Beach, Mandvi.

## Water Conservation "Swajal Project" Enhancing Rural Water Resources

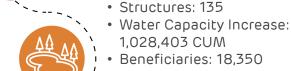
Adani Foundation has undertaken significant water conservation initiatives to address water scarcity and improve water availability in rural areas. Through the creation of 737 various water structures, the project has increased water capacity by 5,400,735 cubic meters (CUM) and benefited 64,515 people. These efforts are

crucial for sustainable water management, agricultural productivity, and community well-being.

#### Check Dam New/Renovation

- Structures: 29
- Water Capacity Increase: 1.072.332 CUM
- Beneficiaries: 30,870
- Impact: Enhances water storage and irrigation.

#### Pond Deepening



- 1.028.403 CUM Beneficiaries: 18.350 • Impact: Improves water
- retention and availability.

- Water Capacity Increase: • Beneficiaries: 1.650
- Impact: Maximizes rainwater capture and usage. Rs. 10950 yearly saved/house

Rainwater Harvesting

Structures (RRWHS)

Structures: 330

3,300,000 CUM

### Structures: 26 • Ground Water Recharge:

Beneficiaries: 3,000

Construction of

Significant

Percolation Wells

• Impact: Boosts groundwater levels and availability.

### **Bore/Well Recharge**

- Structures: 209 • Ground Water
- Recharge: Significant • Beneficiaries: 1,045
- Impact: Enhances groundwater recharge

and sustainability.



#### **Construction of New Wells**

- Structures: 8
- Purpose: Drinking Water
- Beneficiaries: 9,600
- Impact: Provides reliable drinking water sources.

#### 86



## Surya Ghar Project 100% Solar Village

#### Adani Foundation, through its CSR initiative, has launched the Surya Ghar Project to transform 2 villages into 100% solar-powered

**communities**. This project aims to provide sustainable energy solutions, enhance energy access, reduce reliance on conventional power sources, and promote environmental sustainability while significantly lowering electricity costs for villagers. **The project benefits 4,500+ people.** 

#### Vision & Objectives



- Provide sustainable energy solutions for rural communities.
- Enhance energy access and reduce dependency on conventional power sources.
- Promote environmental sustainability and lower electricity costs.

#### Implementation & Impact

- Solar panels installed in 2 villages, ensuring 100% solar energy under PM Surya Ghar
- Transformed villages into models of sustainable living.

## Financial Impact:



adani

सोलर ऊर्जा से

संवरता भारत

An initial and the American

- Electricity bill reduced to Rs. 0 per household.
- Annual savings of Rs. 12,000 per household.
- Total annual savings of Rs. 90 lakhs for 750 households.

#### Environmental Benefits

- Significant reduction in carbon footprint.
- Promotes clean, renewable energy.
- Serves as a replicable model for other rural communities.

## Education

"Empowering minds today for a brighter Tomorrow" Duck as

wins.

Engu Engu

1 NO POVERTY

**Ň**ŧ**Ť**ŧŤ

SDG

4 QUALITY EDUCATION

**5** Gender Equality

Ø

## Educational Excellence: Aligned with Adani Foundation's Vision

**Project Utthan,** an initiative by the Adani Foundation, is dedicated to transforming the educational landscape at the grassroots level. Aligned with the Adani Foundation's vision of fostering sustainable and integrated development, Utthan aims to enhance the learning abilities and outcomes of students in government primary and high schools. By adopting a holistic approach, the project addresses various aspects of education, including foundational literacy and numeracy, capacity building for teachers, and active parental engagement.

In line with the National Education Policy (NEP) 2020, Utthan emphasizes the development of cognitive skills, critical thinking, and problem-solving abilities among students. This year, the project has introduced several innovative programs to further its mission. These include Vedica Maths and Abacus for improving mathematical literacy and logical thinking, School Cinema for value-based education, and the Children's Toy Foundation Kit to greate a joyful learning environment. Additionally, collaborations with Secure Nature and Oasis have been established to promote environmental education and foster a love for reading among students.

Through interactive teaching methods, activity-based learning, and digital resources, Utthan continues to make significant strides in improving educational standards and nurturing the holistic development of students. This commitment aligns with the NEP's vision of providing high-quality education to all, thereby contributing to character building and national development.





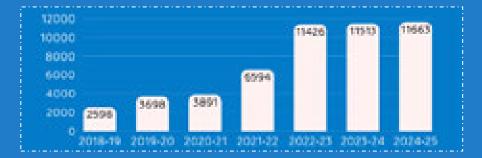


student's life positively impacted

## Utthan's Vision for the Future: Aligning with NEP, SDGs, & Impact Overview

Utthan is revolutionizing government primary education by transforming schools into vibrant centers of learning and development. Through innovative initiatives, Utthan introduces modern teaching methods, state-of-the-art facilities, and engaging co-curricular activities. By actively involving parents, especially mothers, as catalysts in this transformation, Utthan strengthens community bonds and enhances educational outcomes. These efforts align with the National Education Policy (NEP) 2020 by promoting inclusive, equitable, and quality education, and support the Sustainable Development Goals (SDGs) by fostering lifelong learning opportunities and community engagement.

#### Utthan Year wise students' strength



## Objectives:



Mainstreaming progressive learners



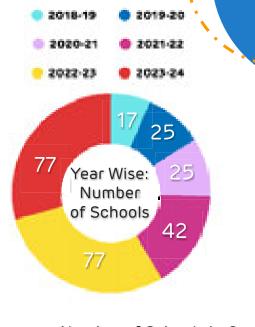
Character building by Co-curriculum activity

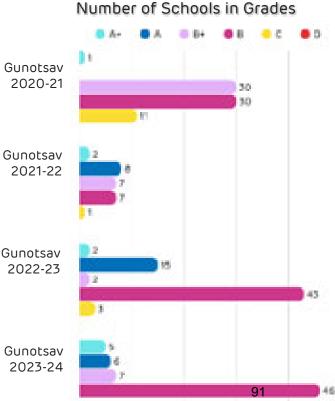


Creating joyful learning spaces



Mothers as catalyst in transformation





#### **Progressive learner**



Teaching progressive learners involves using innovative approaches and activity-based learning to mainstream all students, focusing on foundational literacy and numeracy (FLN).

#### Library Activity



Conduct library activities on the first and third Saturdays of each month. To increase reading habits, we also planed reading workshops that foster a love for reading among students.

#### **Competitive exam preparation**



Prepare students for various competitive exams such as JNV, NMMS, PSE, CET, and Gyan Sadhana. Our efforts include raising awareness about these exams among the community and parents, ensuring students are well-prepared and supported.

#### IT on Wheels

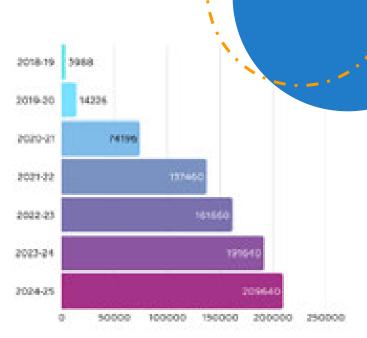


To enhance digital literacy, we introduce "IT On Wheels," a program designed to equip students with essential digital skills crucial for the 21st century. This initiative ensures that students are proficient in using technology, preparing them for future challenges.

## Enriched reading corners to develop reading habits

Library books were issued twice a month, and a dedicated reading corner was established in each school to enhance accessibility. Additionally, over 1,000 books and various magazines were provided, and library activities and Oasis Book Reading Workshops were conducted regularly, enriching the reading experience and fostering a love for reading among students.

> 2,09,640 Books issued between students



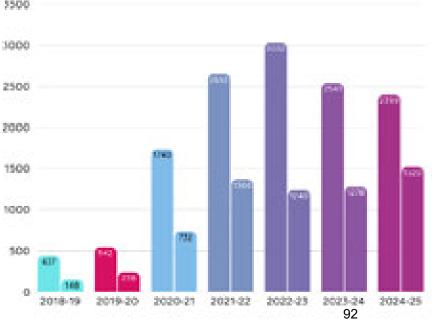
Progressive Students 3500 Strengthening foundational literacy, 3000 numeracy and skills

A total of **6,540** students from Class 3 to 7 were assessed in reading, writing, and math skills, with **2399** students identified

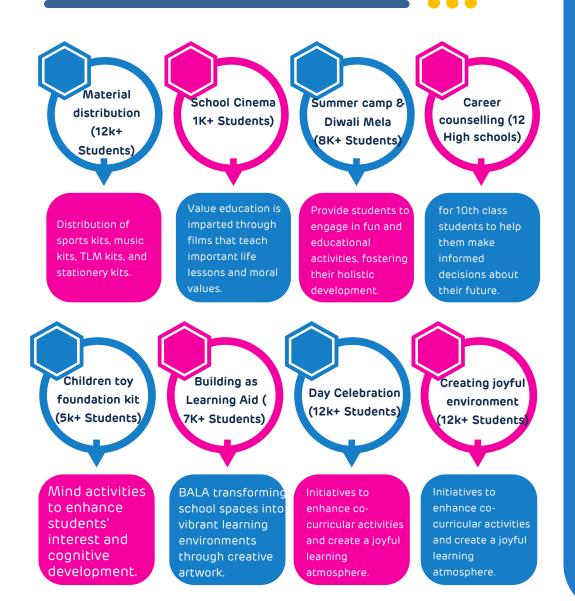
as needing additional support. Targeted interventions helped

1,520

students successfully integrate into regular academic programs



## Utthan's Impact: A Data-Driven Overview of Utthan Initiatives



#### Environment Education Project

In collaboration with Secure Nature & Green School Competition to educate students about environmental conservation through hands-on activities and projects.

80 Schools 12000+ Students

#### Monthly Mother Meetings

Participation of over 18,750 mothers across 750+ meetings. held in the second week of every month, focus on sharing students' progress, engaging mothers through competitions, and providing support through home visits.

80 Schools 15000+ Students

#### Adani Competitive Coaching Center

Coaching for various competitive exams, helping students prepare effectively. This includes providing study materials, practice tests, and expert guidance.

Utthan sahayak get training

& conduct Oasis Reading

Workshops to enhance

These workshops are

700+

Workshop

20000 +

Students

students' reading habits.

designed to foster a love for

reading through engaging

activities and discussions.

27 Schools 5000+ Students English as Third language

Promote English proficiency as a third language, equipping students with essential communication skills that are crucial for their future academic and professional success.

69 Schools 10000+ Students

#### Oasis Reading Capacity building workshop of teachers

Throughout the year, we plan various training sessions, including special sahayak programs to enhance Vedic Math's and Abacus skills. We also encourage government teachers to participate in these programs

> 150 Teachers 16000+ Hours

93

## **High School Result Comparison**

Utthan is dedicated to enhancing board results in high schools by implementing a comprehensive approach that includes both scholastic and co-scholastic activities. These initiatives focus on the holistic development of students, fostering self-growth and significantly improving academic performance.

#### Yearly Comparison of 10th Board result in 8 High School (HS)

Sr. No.	High School	2021-22	2022-23	2023-24
1	Navinal HS	58%	100%	100%
2	Deshalpar HS	60%	70%	100%
3	M. Khakhar HS	71%	72%	100%
4	Dhrab HS	47%	85%	100%
5	Kandaghra HS	27%	50%	92%
6	Zarpara HS	86%	80%	99%
7	Bhujpur HS	56%	64%	86%
8	N. Khakhar HS	33%	69%	86%



Year Wise Average %

### 54.7% 2021-22 73.5% 2022-23 95.4% 2023-24

#### Enhancing Skills: Vedic Maths & Abacus Programs for Students

#### Implementation

- Abacus program introduced in 58 primary schools.
- Vedic Mathematics program introduced in 8 high schools for class 9 students.
- Fostered critical thinking and logical reasoning.

#### Assessment & Certification

- All students completed Level 1 and received a certificate.
- Students who completed Level 2 were also recognized.

#### **Student Participation**

- 1,607 students from classes 5-7 participated in the Abacus program.
- 1,302 students from classes 8-9 participated in the Vedic Mathematics program.

#### **Program Impact**

- Enhanced students' mathematical skills and problem-solving abilities.
- Increased student interest in mathematics.
- Sahayak participants received certificates, boosting their confidence and motivation.



## Key finding of third-party assessment

The Utthan program assessment employed a quasi-experimental, mixed-methods design with prepost comparisons and stratified random and purposive sampling to evaluate student outcomes, program impact, and sustainability. **The sample included 288 intervention students, 96 nonintervention students, 53 Sahayak, 30 head teachers, 30 SMC members, 30 parents, and community members, with data collected through FGDs, SSIs, and KIIs.** Univariate and bivariate analyses were conducted, and field notes were transcribed to identify themes. These themes were aligned with objectives and compared to past data to uncover discrepancies and analyze their causes.



**1**7

More than 90% of the students have achieved proficiency in reading, writing and numeracy skills in Utthan Schools.

**Utthan sahayak as catalyst:** The introduction of Saha yaks (teacher assistants) ensures personalized student support and bridges gaps between schools and families, fostering greater parental involvement.



Sahayak have mentioned improvements in their classroom management practices, strong and parent and community management and understanding of student child development



97% of students reported improved confidence in leadership and communication and 97% of students in Utthan schools have mentioned interest in attending school.



Teachers' capacity building : Comprehensive teacher training programs enhance instructional quality, equipping educators with tools to deliver FLN-focused curriculum effectively.



Community engagement through home visits and mothers' meetings, the project strengthens parental accountability and participation, directly influencing students' motivation and performance.

## Adani Vidya Mandir, Bhadreshwar

#### **Empowering Futures through Holistic Education**

Adani Vidya Mandir, Bhadreshwar (AVMB) stands as a beacon of hope and excellence, dedicated to transforming the lives through free and quality education. Aligned with the principles of the National Education Policy (NEP) and the National Accreditation Board for Education and Training (NABET), AVMB is committed to fostering an inclusive and holistic learning environment. The 2024-25 academic year has been a testament to our unwavering dedication to the Sustainable Development Goals (SDGs), particularly Goal 4: Quality Education. AVMB has successfully integrated innovative programs, dynamic student engagement, and comprehensive support systems to ensure that every child receives the best possible education and opportunities for personal growth. These efforts reflect our mission to provide a nurturing environment where students can thrive academically, socially, and emotionally.

### Holistic Development & Achievements

#### Academic and Institutional Developments

 Board exam results showcased excellent student performance, with targeted remedial sessions introduced for continuous improvement.
 The Housekeeping Training Program (May 28) emphasized cleanliness and hygiene

#### Teacher Development and Training

maintenance among staff.

Teacher Capacity Building Program (June 6) enhanced instructional strategies and curriculum planning.
NABET Accreditation Training (June 12) ensured compliance with national educational standards.

#### Technological Advancements

 Inauguration of a New Computer Lab (Sept 27) enhanced digital learning opportunities.
 Al and Google Gemini Training (Nov 16) prepared educators for modern teaching methodologies.



#### Cultural and Co-Curricular Activities

- World Book Day (April 23) promoted reading culture through storytelling and book exhibitions.
- International Yoga Day (June 21) emphasized mindfulness and physical wellness.

#### Student Achievements

- SVS Science Exhibition (Oct 4): AVMB students won first place for their research on screen time and its impact.
- District-Level Science Fair (Dec 9-10): Students represented Mundra Taluka with innovative projects.

#### Health and Safety Initiatives

- Menstrual Hygiene Awareness Program (June 22) educated girls on personal health and wellness.
- School-Wide Health Check-Up (July 8) ensured early detection of health concerns.

## **Empowering Minds & Building Futures at AVMB**

#### **Environmental and Community Initiatives**

- World Mangrove Day (July 25) raised awareness about ecological conservation.
- Fortnight-Long Swachhagrah Drive (Sept 17-30) promoted cleanliness and sustainable habits.



- Educational Trips (Dec 3, Feb 18-19) provided realworld learning experiences.
- First Alumni Meet SANGATH (Oct 26) strengthened ties with former students and inspired current learners.



- **Sports and Physical**
- Inter-House Sports Competitions (Jan 3): Events like Kabaddi and Kho-Kho fostered teamwork and discipline.
- Khel Mahakumbh 3.0 (Jan 15): Over 77 students showcased athletic skills in multiple disciplines.



- Best Day-Boarding School Award (NSA 2024) recognized AVMB's commitment to quality education.
- Education Excellence Award (Feb 11) reinforced AVMB's role in empowering underprivileged students.

#### Teacher Development and Training

- Sanskarotsav Teachers' Training (Nov 12-14) focused on self-development and effective teaching strategies.
- Adobe Express Training (Jan 17) introduced teachers to digital learning tools.



- Ashadhi Bij Celebration (July 5) and Guru Purnima (July 19) reinforced cultural values.
- Kala Utsav and Kala Mahakumbh Competitions (Dec 6, 23, 24): Students excelled in music, painting, and performing arts.



AVMB Under-14 and 17 teams both won the Mundra Taluka Level Kho-Kho competitions. 01

03

05

07

02

04

06

A project from AVMB ranked first in the Science Fair at the SVC level and second at the CRC level.

At the BRC level, AVMB students won first place in Singing, Drawing, and the Group Song Competition

#### 1171

students who have embarked on their journeys through AVMB

## AVMB: A Year of Outstanding Achievements

Rathod HardevSinh secured first place in the District Level Athletics Festival at the Taluka level.

At the QDC level, AVMB students achieved first place in Play Music, Singing, and Bal Kavi competitions.

#### 641

Students currently shaping their future through dedicated learning at the schoolents.



# Inspiring Minds



Udaan Progress Report | Apr 23 - Feb 24 | Volume 2 | www.projectudaan.in

#### About Project

Udaan is a special project inspired by the life-changing story of Mr. Gautam Adani. As a child, he had visited the Kandla port in Gujarat, and after looking at the expanse of the port, he dreamt of having his own port one day. The rest is history. Under this project, exposure tours are organized wherein school, college students, faculties, employees from corporates are given a chance to visit the Adani Group facilities.Under this project, services are absolutely-free of cost for goverment schools.





To create a pool of inspired young minds . For nation building at a global scale.

#### Mission

To motivate young students to dream big by exposing them to world-class industrial facilities.





## Sustainable Livelihood Projects

STATES SHOT PARTY.

"Empowering hands, transforming lives"



2 ZERO HUNGER

1 NO POVERTY

**Ň**¥**ŤŤ**ŧŤ



101

12 RESPONSIBLE CONSUMPTION AND PRODUCTION

## SLD - Animal Husbandry

With decreasing rainfall and rising groundwater salinity, traditional farming faces serious challenges. To support farmers and livestock owners, the Adani Foundation has taken proactive steps to strengthen agriculture and animal husbandry in nearby villages.

#### PASHUDHAN INITATIVE

This initiative focuses on two key areas:

- 1. Preventive Health Care
- 2. Fodder Support



## PREVENTIVE HEALTH CARE

Under the Preventive Health Care program, the Foundation, in partnership with the Animal Husbandry Department, organizes regular cattle health camps across 24 villages. These camps provide veterinary check-ups, vaccinations, and treatments for common diseases. Life-saving vaccines, such as those for Foot-and-Mouth Disease (FMD) and Clostridial infections, help ensure long-term immunity and healthier livestock. Additionally, medicines and vaccines are supplied by the Foundation.

These efforts are helping protect livestock health, improve farmers' livelihoods, and build resilience in the community.





14,056 Cattle vaccinated

1460 Deworming tablet distributed

15,000+ Cattle benefited

> 959 Cattle owner benefited

## FODDER SUPPORT

The Adani Foundation's Fodder Support Program plays a crucial role in supporting nearby villages during harsh summers, droughts, and crop failures. To ensure livestock health and community well-being, we provide high-quality dry and green fodder to 24 villages.

Adani Foundation provides good quality dry and green fodder to 24 villages in our vicinity, covering 15,005 cattle of 1500+ Cattel owners.

#### Grass Land development:

AF converted 5 acres of desolated village common pastureland (Gauchar) into fertile and productive grassland in Zarpara village to transform into Fodder Sustain village with Community participation and responsibility for maintain and Monitoring.

Among that 5 acre of Gauchar land is fenced and sowed with Multispecies Green Fodder with Having Good nutritive value. More than 1500 Cattle will sustain with Improving quality and quantity of milk.

Green Fodder



15,74,250kg Dry Fodder 51,66,805kg



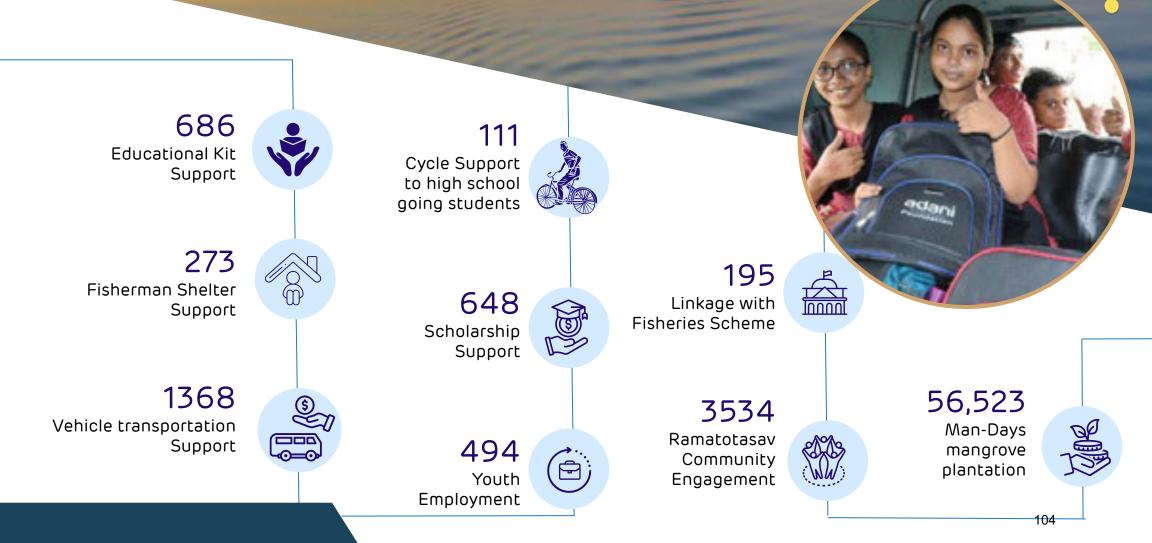
15,005 Cattle benefited

1500+

Cattle owner benefited

## SLD - Fisherfolk Community

### Persistent efforts • for Fisherman development



## **Fisherfolk Community**

holds great importance in Mundra, as they are an integral part of the coastal ecosystem and economy. Recognized as a marginalized group, we are committed to their holistic upliftment through various sustainable livelihood initiatives. Our interventions focus on enhancing their education, improving shelter and transportation facilities, supporting youth employment, and connecting them with government fisheries schemes. Through these continuous efforts, we aim to empower the fisherfolk community and ensure their socio-economic development.

### Empowering Fisherfolk Communities through Education



રાષ્ટ્રીય આદેશમિક શિક્ષા અભિયાન શ્રો ગુંદેરાળે સરકારી મધ્યપ્રિક અંદિયતા અધિમિક જ



### Scholarship Support:

To uplift financially challenged communities, we extended scholarships support of **Rs. 3,58,765 to 35 students,** enabling them to pursue higher secondary and technical education. This support is helping break the cycle of poverty and create a brighter future for these students and their families.

## Vehicle Transportation Facilities:

Ensure seamless access to education for 121 school-going children from Modhva, Tragadi, and Zarpara Bandar Fisherfolk Students in reaching the nearest School, eliminating barriers to regular attendance. Additionally, personal cycle support to 5 fisherfolk students.



## Education Kits Support:

Equipping **88 fisherfolk students** in HSC and Graduation with essential tools for academic success, including notebooks, guides, stationeries and study bags, we empower them to pursue their education with no financial barriers. 105

## Job opportunity

Acting as a bridge between industries and fisherfolk youth, the Adani Foundation facilitated job placements for 30 fisherfolk as RTG operators, in the HR department, and as supervisors in APSEZ companies.

In the APSEZ area and colony, 45 fisherfolk youth have been offered professional painting roles. To ensure they are skilled for the role, they underwent comprehensive training in partnership with Asian Paints.

This initiative has enhanced their livelihoods and provided sustainable employment opportunities.



### Awareness camp on Menstrual health:

A menstrual health awareness camp was organized for 200+ women from the fishing communities of Modhva and Tragadi villages. The program focused on educating them about menstrual hygiene, PCOD, and menopause management. It promoted healthy practices, offered guidance on managing related health issues, and distributed sanitary products to support their overall well-being.



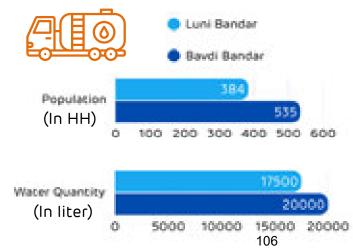
## Potable water Distribution:

Providing access of potable Drinking water Facilities to Nine fisherfolk vasahat on Daily bases, either By Water tanker or Linkage with Nearest Gram panchayat.



**5000+ Fisherfolk Population** are getting benefit which impact on their health and well-being

### Daily Water Tanker Support:



## SLD - Agriculture

### **BIOGAS PROJECT**

In our ongoing efforts to promote sustainable and eco-friendly farming practices, we have successfully registered 863 farmers from five different talukas in the Kutch district. Each registered farmer will receive financial support of ₹9,000 for the installation of biogas plants on their farms. This initiative aims to provide farmers with a renewable source of energy, reduce dependency on conventional fuels, and improve overall agricultural productivity.

#### **Benefits of Biogas:**

#### **Renewable Energy Source**

Biogas is a sustainable and renewable energy source that reduces dependence on fossil fuels.

#### **Cost Savings**

Farmers save on fuel expenses as biogas can be used for cooking, heating, and electricity generation.

#### Waste Management

Biogas plants efficiently manage agricultural waste by converting it into useful energy.

#### **Environmental Impact**

Biogas reduces greenhouse gas emissions, contributing to climate change mitigation.

#### Soil Health

The by-product, known as digestate, is a nutrient-rich organic fertilizer that enhances soil fertility.

#### Improved Livelihoods

Biogas provides farmers with additional income and energy security, improving their overall quality of life.

## Key Highlights

863 Farmers

Total Farmer Registered Rs. 9000

Financial

Support to each

farmer

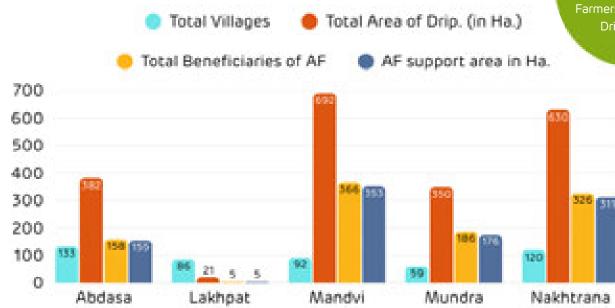
## 6 Talukas

Geographical coverage in Kutch

### DRIP IRRIGATION: ENHANCING LIVELIHOODS IN KUTCH

The Drip Irrigation Initiative by Adani Foundation promotes efficient water use in farming by providing financial support to farmers for installing drip systems. It helps conserve water, improve crop yield, and encourage sustainable agriculture in Kutch.

### Adani Foundation's Drip Support in FY - 2024-25



**1041** Farmers connect with Drip Support

> In 2024-25, Adani Foundation supported sustainable water management in Kutch by **Promoting drip irrigation across 490 villages in Abdasa, Lakhpat, Mandvi, Mundra, and Nakhtrana talukas. Covering a total area of 2,074.53 hectares, the initiative benefited 1,041 farmers.** This effort enhanced irrigation efficiency, boosted agricultural productivity, and contributed to water conservation and eco-friendly farming practices in the region.

### **Natural Farming**

As part of our commitment to sustainable agriculture, we have focused on promoting natural farming practices to conserve soil health and enhance environmental sustainability.

### Till Date

2,275

Farmers trained in Natural Farming 226 Farmers successfully transformed to 100% Natural Farming

## 857

Farmers linked with GOG to support cattle welfare scheme

#### **Green Carnival**

Organized an annual Green Carnival, providing farmers with a dedicated marketplace to sell their organic produce directly to consumers. This event is hosted by our employee company and attracts many buyers interested in organic products.

#### **Sales Achievements**

This year, the Green Carnival was a resounding success, with farmers selling a total of **16,241 kg** of organically grown vegetables and fruits at the event.

Rs. 6,49,640+ Total revenue

## SLD - Women Empowerment

The Adani Foundation places women's empowerment at the heart of its initiatives, focusing on skill development, entrepreneurship, and self-reliance. By providing training, essential materials, and market linkages, it creates opportunities for women to enhance their livelihoods. In collaboration with government programs, the foundation strengthens Self-Help Groups (SHGs), promoting savings and sustainable businesses. It also prioritizes women's health and hygiene through targeted awareness initiatives. This holistic approach fosters economic independence, social inclusion, and overall well-being among Women in its project areas.





#### Self Help Groups

- 88 Self Help Groups in coordination
- with National Rural Livlihood Mission.
- 920+ Members
- Over Rs.39 Lacs Saving Amount Corpus

#### Job Sourcing - Govt

 11 Women supported for application and process of Gram Rakshak Dal, Bank Sakhi, Bima Sakhi and Professional Resource Person



#### Sakhi, Bima Sakhi and Professional Resource Person. • Average income Rs.7500 Per Month

#### Making SHG Self Reliant



- 16 SHG are making strides towards self-reliance. Various handicraft, dry and fresh food making, stitching, tie and die etc.
- 175+ women Monthly average income @ Rs.7000 of each member/Month

#### Social Empowerment

- 4 Livelihood Enhancement Training through RSETI
- Financial support for business set up
- Legal rights and domestic violence workshops
- Family counselling for Job sourcing

#### Job Sourcing - Private

- Coordination for Job by Unnati Portal with Adani Group company companies, Britania, B Medical and Emphazer company
- 758 Women supported till date for job sourcing.
- Average income Rs.10,800 Per Month



#### Revenue of each SHG in FY 2024-25

Name of IG activity of SHON/JLG/FIPC's	Income 2023- 24 (INR)	Cumulative Income (INR)
Sonal Saheli	\$38700	3378700
Sanitary Pad Saheli	25.600	282,266
Tejasvi Saheli	149200	4,454,250
Umang Sahali	54300	291100
Madhay Saheli	39600	\$49200
Soof Sahati	92000	153000
Meghadhanivah Sahati	458000	495090
Sahali Swa sahay Juth	105425	902850
Radhe Saheli	44500	924918
Shriddha Sahali	2600000	5179000
Chamunda Saheli	26900	1755700
Food Sister Sablei	1755700	2640200
Jyot Saheli	44199	89199
Pantjanpir gay Saheli	467050	1658000
Total	6201124	110-443475

## "CHETNA"

Initiative with gender diversity

The Adani Foundation, in partnership with Unnati Portal and Adani Solar, launched the "CHETNA" initiative, aimed at promoting gender diversity by creating equal opportunities for women from Kutch to pursue employment and personal development.

Understanding the cultural and social barriers faced by women in the region, the Foundation took proactive steps to mobilize and counsel potential women candidates. Special efforts were made to engage with their parents, addressing concerns and building trust to encourage families to support women's participation in interviews and formal employment. To ensure smooth onboarding, the Foundation also provided travel assistance and interview support. As a result of these focused efforts, today 614 women from Kutch are successfully employed at Adani Solar, marking a significant step towards their economic empowerment and fostering gender diversity in the workforce.

₹ 1.8 Lakhs/annum 12th pass candidates

₹ 2.16 Lakhs/annum Graduate candidates

Technical Associates

614 Local female employees in Adani Solar from Kutch

## Highlights of the Work done by our SHG!

Sathwaro'24 Powering Art, Empowering Artisans

3 women SHGs from Adani Foundation Mundra participated in the prestigious Sathwaro Mela at the Belvedere Club. Ahmedabad, showcasing Mud Art, Bead Art, and Soof Art, along with two artisans specializing in Rabari and Doori work, achieving an impressive turnover of Rs.1,30,000/-





### New Stitching Centre

Livelihood opportunities for local women

In Vandh Village, by providing advanced stitching and embroidery training, the new stitching center empowers women with skills and employment. Equipped with 11 modern machines, women are producing 5,000 bags, gaining financial independence and professional confidence.

### Women empowerment initiative

Adani Foundation is empowering rural women through skill training, exposure visits, and SHG formation, enabling them to achieve financial independence and entrepreneurship.



#### **Skill Training**

Stone Dust Art Training Mud Art Training Beauty & wellness Training

@ 100+ Local women empowered



Visit to Welspun Stitching Centre for women to learn about stitching enterprises



#### **New SHG Formation**

"Madhay Saheli" a Food service SHG "Gopinath Saheli" a Tailoring SHG "Suidhaga" a Tailoring SHG





### CELEBRATED INTERNATIONAL WOMEN'S DAY WITH 1,000 LAKHPATI DIDIS

On 5th March, Adani Foundation celebrated the strength and resilience of women by marking International Women's Day with 1,000 Lakhpati Didis. The event highlighted the Foundation's ongoing efforts to empower rural women through meaningful livelihood opportunities. Over 614 women have been connected with job opportunities at Adani Solar, while 850+ women entrepreneurs received support to grow their businesses. Women from across Kutch shared their inspiring journeys of transformation, made possible by the Foundation's initiatives.

The celebration was graced by 9 international ambassadors who applauded the impact of these programs. Chief Guest Manisha Chandra - IAS (Principal secretary, Rural Development) had given motivation speech. Ms. Ami Shah (Director, Adani Public school) had appreciated efforts of Adani foundation and Adani solar for supporting Rural women and opportunities to grow as a technical associates in Adani Solar Mundra.

## MENSTRUAL HYGIENE AWARENESS

Adani Foundation is dedicated to educating and empowering rural girls and women from marginalized communities about menstrual health.

We aim to break negative social stigmas around menstruation and improve their overall well-being.

> 61 Villages covered

8300+ School girls & women participated till now





## **Community Health**

वटनीय केलील प्रतीरण

अहाणी बीन केन्छ थी.

પાંખરોગ

Pipe Bolds

ાંગ તથા સ્ત્રીરોગ

"A healthy community is a strong community"



**5** GENDER EQUALITY

Q

**3** GOOD HEALTH AND WELL-BEING

 $-\sqrt{2}$ 



## **Community Health**

adan

HIP3 Edin

Good health is the foundation of a progressing community. In Kutch, the Adani Foundation is committed to improving healthcare access through partnerships with Adani G.K. General Hospital in Bhuj and Adani Hospital in Mundra.

For over a decade, we have supported communities with Mobile Health Care Units, Rural Clinics, and Ayushman Card linkages.

In response to rising cases of viral, kidney, and orthopedic diseases caused by salinity ingress, we have organized specialized health camps to provide treatment and raise awareness about prevention. By focusing on both preventive and curative healthcare, we strive to ensure long-term well-being and economic stability for the communities we serve.







## Mobile Health Care Unit

## **Our Service**

Mobile Van **Rural Clinic** Medical Support & Dialysis General Health Camp Specialty Health Camp Blood Donation Camp Cataract Camp 557 Eye Vision Care Driver Health Check Up









#### Adani Hospital Mundra Pvt. Ltd.

OPD	IPD	TOTAL	
43183	2419	45602	



To enhance healthcare accessibility in rural areas, Rural Clinics have been set up in 5 villages of Mundra and 2 villages of Mandvi Block. These clinics offer regular medical consultations, basic treatments, and preventive care services. They play a crucial role in bringing consistent healthcare support to communities that otherwise have limited access to medical facilities.

11.066

12,733 patients benefited

#### **Mobile Health Care Unit**

The Adani Foundation operates Mobile Health Care Units that provide essential healthcare services to 29 villages and 7 fishermen settlements in Kutch. These units are equipped with diagnostic tools for blood pressure, sugar testing, and ECG, along with 90+ lifesaving medicines. By offering affordable healthcare at just ₹20 per visit, the MHUs ensure that primary healthcare reaches even the most remote communities.

patients benefited



#### Financial Assistance for Critical Illness

Understanding the burden of lifethreatening diseases on economically weaker families, the Foundation provides financial support for patients suffering from heart, liver, kidney diseases, and cancer. In the current year alone, 45,602 patients from Mundra, Mandvi, and Anjar Blocks have received critical medical assistance at Adani Hospital, Mundra, in collaboration with Adani GK General Hospital, Bhuj.

## 45,602 patients benefited

#### **General Health Camp**

It aims to make quality healthcare accessible to underserved communities by providing free consultations and basic medical services. Doctors conducted health check-ups, including blood pressure monitoring, respiratory assessments, and screening for seasonal illnesses. Patients were also provided with necessary medicines on the spot, ensuring timely treatment and care. Such camps play a vital role in promoting health awareness and addressing common health issues in rural areas where access to healthcare is limited.

1922 patients benefited



#### **Specialty Health Camp**

It organizes to support focused medical care to rural communities through consultations from specialists such as gynecologists, pediatricians, orthopedists, ophthalmologists, and physicians. The primary objective is to address critical health issues among women and children, particularly during pregnancy, to prevent maternal and infant mortality. Additionally, Specialty Health Camps are organized promptly in response to disease outbreaks in villages, ensuring quick medical support and controlling the spread of illnesses.

#### 3217 patients benefited





## 顯

#### Eye Vision Care Initiative

This year, Adani Foundation, in collaboration with Vision Spring, has launched a comprehensive Eye Vision Care program to address uncorrected refractive errors and improve eye health in the community. The initiative focuses on students ("See to Learn"), SHG women ("See to Earn"), and APSEZ drivers ("See to Be Safe"), ensuring better education, livelihood, and road safety. It also promotes "Vision for All" across the community. It is a holistic eye care campaign starting from the process of registration to eyeglass dispensing, and cataract surgery support.

10,000 patients benefited



#### Menstrual Hygiene Awareness Camps

Promoting health and dignity among adolescent girls and women, menstrual hygiene awareness camps are regularly organized in schools and community centers. These sessions focus on educating participants about menstrual health, hygiene practices, and breaking cultural taboos. Sanitary pads are also distributed to encourage proper menstrual care and improve overall health outcomes for women and girls.



#### Cataract-Free Mundra Initiative

To combat vision loss among the elderly, the Cataract-Free Mundra campaign has screened 567 individuals at the village level. Patients identified with cataracts are referred to GK General Hospital, Bhuj, for surgery, followed by postoperative care and follow-ups. This initiative has restored vision for many senior citizens, helping them regain independence and quality of life.

68 SUCCESSFUl cataract operations









# સ્પષ્ટ દૃષ્ટિ ઉજ્જવળ ભવિષ્ય

મફત આંખોનું સ્ક્રીનિંગ અને ગુણવત્તાશીલ યશ્મા

કી હેલ્પલાઈન 1800-1033-55 ર થી શનિવાર સવારે 9:00 થી સાંજે 6:00 ને તમારો સરકારી ઓળખ પુરાવો સાથે

## Facility Highlights of Burn Care Center

- 26 General Beds + 4 ICU Beds.
- Major & Minor OT (Operation Theatres).
- Dressing Room for burn wound management.
- 24×7 Emergency Services.
- Built as per Government District Hospital Standards.



### Burn & Intensive Care Unit – Adani GK General Hospital, Bhuj

The Adani Foundation, with funding support from Mundra Petrochem Limited (MPL) and Kutch Copper Limited (KCL), has established Kutch's **first-ever Burn & Intensive Care Unit** at Adani GK General Hospital, Bhuj. This state-of-the-art facility addresses a critical healthcare gap in India's largest district, where no specialized burn care previously existed. The center offers immediate and affordable treatment for burn injuries and plastic surgeries, reducing the risk of infections and saving lives by eliminating the need for patients to travel long distances to cities like Ahmedabad or Mumbai.

It is a significant step toward strengthening healthcare infrastructure, benefiting over 22 lakh people in Kutch by providing timely, quality care and easing financial burdens on affected families.

22 LAKH PEOPLE WILL BE BENEFITED

INCREASE THE SURVIVAL RATES

## Community Infrastructure Development

"Infrastructure that connects, empowers, and sustains"





6 CLEAN WATER AND SANITATION

-----







## Community Infrastructure Development



The Adani Foundation has been actively engaged in enhancing community infrastructure through various civil development projects, significantly improving the quality of life for residents. Key initiatives include the renovation of educational facilities, the construction of community gathering spaces, and strategic water management solutions. Upgraded schools now provide better learning environments, while newly built community halls and open sheds serve as essential spaces for social and cultural gatherings. Water infrastructure improvements, such as pipe culverts, have mitigated flooding risks and enhanced accessibility. Additionally, the installation of R.O. plants in educational institutions ensures access to clean drinking water. These initiatives align with global sustainability goals, fostering long-term community resilience and inclusive development.

### CID projects & its beneficiary's tree



## CID - Key Community Infrastructure Developments





#### Educational Facility Renovations

- High School, Zarapra: 550 students benefited.
- Aanganwadi, Goyarsama: 40 students benefited.
- High School, Desalpar: 550 students benefited.
- Kasturba Girls Hostel, Desalpar: 150 girls benefited.





#### Community Gathering Spaces

- Open Shed & Hall, Sukhpurvah Mundra: 1200 people benefited.
- Gathering Place, Wandi: 2000 people benefited.
- Open Shed, Mokha Parking: 2000 people benefited.
  Open Shed, Tuna: 600

5800

people benefited.



#### Infrastructure Improvements

- Pipe Culvert, Old Bandar: 1200 people benefited.
- Box Culvert & CC Road, Zarpara: 12000 people benefited.
- Approach Road, Shekadiya
   & Luni: 1200 people
   benefited.
- Approach Road, Vadi Vistar: 800 farmers benefited.



#### Water Management Projects

- Percolation Well, Mota Bhadiya: 80 farmers benefited.
- Percolation Bore Cleaning, GPVC Villages: 3150 farmers benefited.
- Pond Deepening & Road Cleaning, GPVC Villages: 6KM cleaned.





#### Sanitation and Health Initiatives

- R.O. Plant, ITI Mundra & Sanjivni School: 800 students benefited. Toilet Block for Disabled, GPVC Villages: 5 families benefited
- Painting & Office Work, CHC Mundra: 14600 people benefited.

15430

## Community Resource Centre

The Community Resource Centre (CRC), located at the Adani Field Office in Baroi, serves as a vital bridge between government schemes and the beneficiaries who need them most. Functioning as a single-window solution, the CRC provides support for online applications and documentation, ensuring that eligible individuals can access various welfare schemes with ease.

Through the facilitation efforts of the Adani Foundation, a total of 2,334 beneficiaries are currently receiving aid under multiple government programs, including Widow Pension, Senior Citizen and Divyang Pension, and the Palak Mata Pita Scheme. This support results in a combined aid of Rs. 3.37 crore monthly.

> Rs. 3.37 crore monthly aid to 2,334 beneficiaries







	Government Scheme Facilitation												
Sr. No	Scheme Detail	Gov. Support Rs/Month.	Total Beneficiaries	Total Amount per Month (INR)									
1	Widow Pension	1250	762	24785100									
2	Bal seva Ayog	2000	49	3430000									
3	Divyang pension	1000	35	670000									
5	Niradhar Pension	1000	160	4163000									
6	Palak Mata Pita	3000	5	696000									
7	Bus pas	Free ST	481										
8.	Divyang Govt sadhan sahay	-	175	-									
9	Divyang certificate	-	667	-									
	Total		2334	32444100									

## Swavlamban

"A step towards inclusivity"

## 'Mangal Seva' for **Divyang Women**

#### What is 'Mangal Seva' initiative?

On the auspicious occasion of Jeet Adani Sir's wedding, Adani Foundation launched Mangal Seva, a meaningful initiative aimed at empowering differently-abled married women. This transformative program is a reflection of the Foundation's commitment to inclusive and sustainable development.





Under this initiative. the Adani foundation has pledged annual financial assistance of ₹10 lakh to 500 married female divyangs.



## ₹10 lakh support to 500 female divyangs



## Impact

- Ensuring a future of dignity, security, and stability for beneficiaries.
- Strengthening inclusivity and social upliftment through impactful support.

## Advancing Sustainable Mobility: Electric Vehicle Initiative

Adani Foundation has introduced a highly advanced electric vehicle (New Motion Company) support program, a significant step towards sustainable and inclusive mobility.

48 Divyangs

Advance Electric vehicle support to



## Livelihood tools support to divyangs

Independence, dignity, and sustainable income opportunities to 50 Divyangs

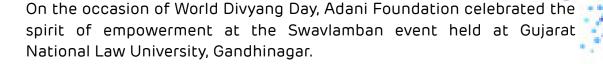
### Till date endeavor

AF livelihood support to 1140+ Divyangs

2104 divyangs in availing 3144 Government services

Through community outreach, 50 beneficiaries were identified and supported through electric tricycles, wheelchairs, and manual tricycles to enhance mobility, along with other livelihood support such as sewing machines, electrician kits, and handcarts to promote selfemployment. Customized support ensured tools matched individual needs.

Supported



The Adani Foundation announced the **support of 1,152 technical kits to divyang students across all ITIs in Gujarat** and showcased its decadelong journey of supporting divyang individuals, particularly in Kutch. As part of this significant event, we also launched the book Swavalamban, which captures the entire journey of the Adani Foundation's initiatives for people with disabilities. The book also features the inspiring case studies of individuals who, with our support, have achieved financial self-sustainability.

Chief guest Bhanuben Babariya (Cabinet minister, Social Justice & Empowerment, Gujarat), along with other dignitaries, praised the Foundation's efforts.

Mr. Jeet Adani sir, Director of Adani Group, emphasized the group's unwavering dedication to empowering divyang persons through sustainable initiatives in areas like education, skill development, and livelihood opportunities.

## World Divyang Day Celebration - 2024

## ADANI SKILL DEVELOPMENT CENTER

The Adani Skill Development Center (ASDC) in Bhuj and Mundra is dedicated to creating a future fueled by a skilled and empowered Indian workforce, driving economic growth. Focused on bridging the gap between industry demands and workforce capabilities, ASDC offers high-quality vocational training, fosters innovation, and promotes entrepreneurship. The center's impact is significant, with 887 students in Bhuj & Mundra, where 70% of participants are female, and 258 technical trainees already placed in diverse roles such as General Duty Assistant and Domestic Data Entry Operator etc. Six placement drives and 24 guest lectures have further supported career opportunities. In Mundra, courses like RTG Crane Operator, Tally with GST, and Beauty Therapist training have drawn strong participation, especially among women, resulting in 135 placements in beauty therapy alone. By equipping youth with relevant skills, facilitating job opportunities, and empowering women, ASDC plays a vital role in driving inclusive growth, promoting gender equality, and contributing to the region's economic progress.

## Catalysts of Change: Empowering Lives, Creating Opportunities



ASDC aims to empower youth with essential skills, fostering economic growth and enhancing employability through strategic training programs. Educating youth on the importance of skill development through workshops, seminars, and community engagement initiatives. Offering a variety of skill enhancement programs tailored to industry needs, ensuring participants gain relevant and

Utilizing a professional framework to design and deliver training, ensuring quality and consistency across all programs Facilitating job placements for trained individuals, measuring the impact on local employment rates and economic development.



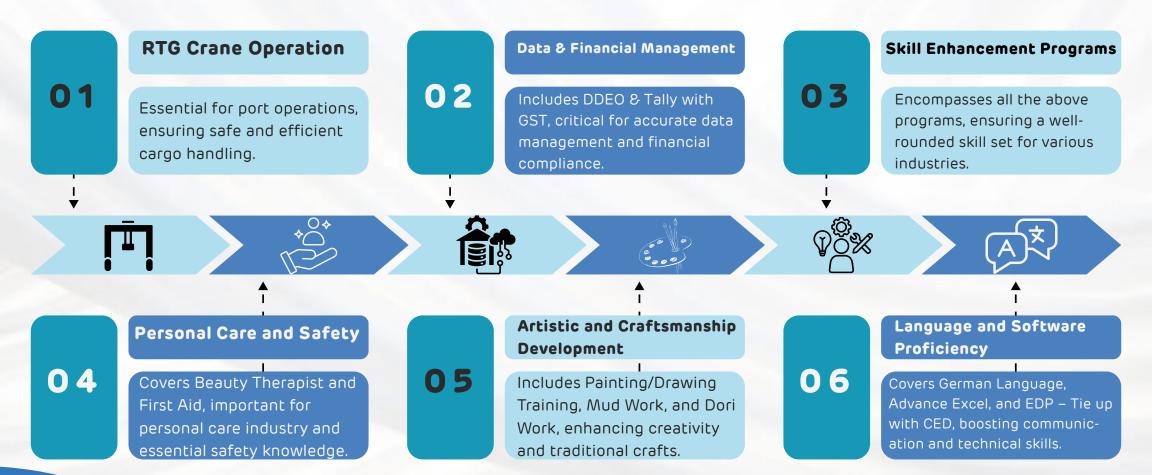
## ASDC - MUNDRA

Course Name	Female	Male	Total
JOC (RTG Crane Operator)	00	140	140
DDEO	30	14	44
Tally with GST	01	00	01
Beauty Therapist	134	00	134
Painting/Drawing Training	06	09	15
German Language	02	00	02
Advance Excel	01	10	11
Mud Work	40	00	40
Dori Work	40	00	40
Total	254	173	427

## ASDC - BHUJ

Course Name	Female	Male	Total
GDA	140	20	140
DL	07	00	07
EDP – Tie up with CED	40	05	45
Skill Up gradation	90	60	150
Domestic Data Entry Operator	61	01	62
First Aid	31	05	36
Total	369	91	460
		129	

## Empowering Skills for a Brighter Future



## Adani Foundation's Flood Relief Efforts in Mundra Taluka

In late August 2024, Gujarat faced severe flooding caused by a deep depression that intensified into Cyclonic Storm Asna. The Mundra region of Kutch was severely affected by this natural disaster. In response to the critical situation, the Adani Foundation initiated an extensive relief operation to support the communities in Mundra Taluka.



### Emergency Food Aid



- 1,000 food packets distributed to stranded truck drivers in the APSEZ area.
- 500 food packets provided to 6 labor colonies, supporting workers and their families.
- 1,000 food packets delivered to the Sub-District Magistrate's office for the local population.
- 1,200 ration kits supplied to the Municipality of Mundra.

#### Health Care Support

- Medical camps organized to address flood-related health issues.
- 157 patients treated for skin diseases, fever, and cold in labor colonies and affected areas.
- Health awareness sessions conducted to prevent the spread of diseases.

#### Civil Work & infrastructure Recovery

- Machinery and logistical support provided to the Municipality and Farmer groups.
- Assistance accelerated debris clearance and infrastructure restoration efforts.

The Adani Foundation's quick response and comprehensive relief efforts provided much-needed support to the people of Mundra Taluka, helping them recover from the devastation caused by the floods. Through food distribution, health care, and civil work, the foundation played a vital role in rebuilding the community.

## Employee Volunteer Program

## **Caring for Thalassemia Children**

On the occasion of the Adani Foundation's 28th anniversary, employees came together in a heartfelt gesture to support children battling thalassemia. As part of the Employee Volunteer Program, nutritional kits were distributed to **153 thalassemia patients** on August 11, 2024, bringing comfort and hope to these young fighters. This initiative highlights the power of collective compassion, with employees extending their care beyond the workplace to make a meaningful difference in the lives of vulnerable children.

The event was graced by Mr. Dipeshbhai Shroff (President, Kutch Navnirman Abhiyan) and Mr. Dilipbhai Deshmukh (Social Leader and Organ Donor), who applauded the spirit of volunteerism and community service demonstrated by Adani employees.



# Annexure – 4

#### ALGAL REMOVAL WORK FROM MANGROVE AREAS

Creek area is regularly observed for checking algal encrustations. On the mangrove recruits & where the algal encrustation is found to be substantial, it is removed manually by deployment of required manpower. This operation is performed during the low tide conditions. The main object is to provide better growing condition for the growth of mangroves. Periodically, spread of Prosopis sp towards the mangrove areas is also observed as this species will compete with mangrove plants for growth.

#### Photographs of removal of algal encrustations:





# Annexure – 5



Plot No.342 Wilcard Basimos Park. NPI NO.48. GLDC., Vep1-316 295 Dist-Maliael Hisganat), Invalia Phone + 91 260 2483966/2425610 Email: response@uerLin Website : www.uerLin

Multifield, Recog, Environmental Laboratory under The EPA, 1986 (03.04.3021 to 29.03.2028)

NAM UNDARC ETRES 20125 According Tealing Laboratory (TC-L1.M1) (33.01.3031 to 33.09.2024)

CET-MART ACCORDED DA & DW Consultant Organisation

UPCB Recognized

INCOMESTICATION INCOMESTICATION Environmental Auditor (Ich-II) Certified Company CHE Management System

MARINE WATER MONITORING SUMMARY REPORT
RESULTS OF MARINE WATER [M1 LEFT SIDE OF BOCHA CREEK - N 22°45'183" E 069°43'241"]

SR.	TEST	UNIT	Oct	-24	Nov-2	24	Dec-2	.4	Jan-25	5	Feb-25		Mar-2	25	TEST METHOD
NO.	PARAMETERS		SURFACE	BOTTOM											
1.	рН		2.7	BDL(MDL	2.8	BDL(MDL	2.5	BDL(MDL	2.7	BDL(MDL	2.8	BDL(MDL	3.1	BDL(MDL	IS 3025(Part 11)
				:1.0)		:1.0)		:1.0)		:1.0)		:1.0)		:1.0)	:2022
2.	Temperature	°C	7.04	6.73	6.9	6.8	6.82	6.72	6.75	6.65	6.81	6.71	6.66	6.57	IS 3025
															(Part 9):2023
3.	Total Suspended Solids	mg/L	35.65	36.71	35.74	36.51	36.02	36.74	36.12	36.81	36.18	36.88	36.22	36.94	APHA 24th Ed., 2023,2540- D
4.	BOD	mg/L	BDL(MDL	BDL(MDL	IS 3025										
	(3 Days @ 27°C)		:2.0)	:2.0)	:2.0)	:2.0)	:2.0)	:2.0)	:2.0)	:2.0)	:2.0)	:2.0)	:2.0)	:2.0)	(Part 44):2023
5.	Dissolved Oxygen	mg/L	2.42	2.1	2.32	2.93	2.74	2.58	2.9	2.74	2.74	2.58	2.58	2.26	APHA 24th Ed.2023,4500-O, B
6.	Salinity	ppt	0.391	0.348	0.379	0.31	0.413	0.391	0.348	0.304	0.326	0.304	0.304	0.283	By Calculation
7.	Oil & Grease	mg/L	3.39	3.32	2.59	2.32	3.39	3.26	3.9	3.8	3.59	3.48	3.64	3.53	IS 3025 (Part 39) :2021
8.	Nitrate as NO <sub>3</sub>	µmol/L	1.37	1.26	1.16	1.05	1.37	1.26	1.05	BDL(MDL :0.4)	1.37	1.16	1.16	1.05	APHA 24th Ed. 2023,4500 NO3-B
9.	Nitrite as NO <sub>2</sub>	µmol/L	6.201	5.768	5.289	5.56	6.543	6.231	7.148	6.844	6.656	6.364	6.524	6.073	APHA 24th Ed.2023,4500NO <sub>2</sub> B
10.	Ammonical Nitrogen as NH₃	µmol/L	ND	ND	APHA 24th Ed. 2023,4500- NH3 B										
11.	Phosphates as PO₄	µmol/L	34820	35760	34620	35420	34840	35510	35130	35720	35140	35746	35160	35780	APHA 24th Ed.2023,4500-P, D
12.	Total Nitrogen	µmol/L	28.3	16.2	20.2	8.1	24	8	20.1	16.1	32	20	28.6	16.3	APHA 24th Ed. 2023,4500 NH3 - B
13.	Petroleum Hydrocarbon	μg/L	2.7	BDL(MDL :1.0)	2.8	BDL(MDL :1.0)	2.5	BDL(MDL :1.0)	2.7	BDL(MDL :1.0)	2.8	BDL(MDL :1.0)	3.1	BDL(MDL :1.0)	APHA 24th ED.2023,5520 F
14.	Total Dissolved Solids	mg/L	7.04	6.73	6.9	6.8	6.82	6.72	6.75	6.65	6.81	6.71	6.66	6.57	IS 3025(Part 16):2023
15.	COD	mg/L	35.65	36.71	35.74	36.51	36.02	36.74	36.12	36.81	36.18	36.88	36.22	36.94	IS 3025(Part 58):2023

Continue...



Plus No.54, Vilicant Basimos Park, NET NO.48. GLDC., Vept-356395 Dist-Maliael Hisganat), Invalia Phone + 91 260 2483966/2425610 Email: response@uerLin Website : www.uerLin

Multility herog formanental Laboratory couler The EPA, 1948. (02.04.3023 to 29.03.2028) NAM UNDARC ETRES 20125 According Teniting Laboratory (TC-12.345) (33.05.2023 to 23.09.2024)

CET-MARET ACCORDING DA & DW Consultant Organisation

UPCB Recognized

INCOMESTICATION INCOMESTICATION Environmental Author (July II) Certified Company CHIL Management System

#### RESULTS OF MARINE WATER [M1 LEFT SIDE OF BOCHA CREEK - N 22°45'183" E 069°43'241"]

SR. NO	TEST PARAMETER	UNIT	Oct	-24	Nov	-24	Dec-	24	Jan-2	25	Feb-2	25	Mar	-25	TEST METHOD
•	S		SURFAC	BOTTO	SURFAC	BOTTO	SURFAC	BOTTO	SURFAC	BOTTO	SURFAC	BOTTO	SURFAC	BOTTO	
			E	м	E	м	E	м	E	м	E	м	E	м	
Α	Phytoplankton														
1.	Chlorophyll	mg/m <sup>3</sup>	3.06	3.26	3.07	3.24	3.06	3.28	3.07	3.27	3.06	3.26	3.07	3.27	APHA (24th Ed. 2023)10200A-G
2.	Phaeophytin	mg/m³	7	1.55	8	1.59	9	1.57	8	1.55	7	1.54	6	1.55	APHA (24th Ed. 2023)10200A-G
3.	Cell Count	No. x 10³/L	114	91	112	92	113	91	112	91	114	92	112	91	APHA (24th Ed. 2023)10200A-G
4	Name of Group		Coscinodi scus	Odentell a	Nitzschia	Biddulphi a	Nitzschia	Biddulphi a	Thalassio thrix	Dinophys is	Thalassio thrix	Dinophys is	Thalassio thrix	Dinophys is	APHA (24th Ed. 2023)10200A-G
	Number and name of		Diploneis	Rhizosole nia	Diploneis	Rhizosole nia	Pinnulari a	Rhizosole nia	Surirella	Pinnulari a	Surirella	Pinnulari a	Biddulphi a	Pinnulari a	,
	group		Rhizosole nia	Coscinodi scus	Rhizosole nia	Coscinodi scus	Rhizosole nia	Coscinodi scus	Navicula	Thalassio thrix	Navicula	Thalassio thrix	Navicula	Thalassio thrix	
	species of each group		Dinophys is	Gramma tophora	Dinophys is	Gramma tophora	Dinophys is	Gramma tophora	Thallassi osira	Gramma tophora	Nitzschia	Gramma tophora	Nitzschia	Grammat ophora	
			Thalassio nema	Thallassi osira	Biddulphi a	Navicula	Biddulphi a	Navicula	Skeleton ema	Ceratium	Skeleton ema	Ceratium	Skeleton ema	Ceratium	

В					Zoop	lankton			
1	Abudance(P opulation)	noX103/ 100 m3	65	66	67	65	66	64	APHA (24rd Ed. 2023)10200 G
2	Name of Group		Crustacean Larvae	Oikoplura	Oikoplura	Egg(Fish and Shrimps)	Egg(Fish and Shrimps)	Egg(Fish and Shrimps)	
	Number and name of		Egg(Fish and Shrimps)	Pinnularia	Pinnularia	Oikoplura	Oikoplura	Oikoplura	
	group		Copepods	Copepods	Copepods	Copepods nauplii	Copepods nauplii	Copepods nauplii	
	species of		Crustacean	Copepods nauplii	Copepods nauplii	Crustacean	Crustacean	Crustacean	
	each group		Bivalve Larvae	Thalassionema	Thalassionema	Bivalve Larvae	Bivalve Larvae	Bivalve Larvae	
3	Total Biomass	ml/100 m <sup>3</sup>	13.66	13.65	13.66	13.67	13.68	13.67	

Continue...



Plus No.54, Vilicant Basimos Park, NPI NO.48. GLDC., Vep1-316 295 Dist-Maliael Hisganat), Invalia Phone + 91 260 2483966/2425610 Email: response@uerLin Website : www.uerLin

Multility former formation Laboratory couler The EPA, 1948. (02.04.3023 to 29.03.2028) NAM UNIVER AVERSI JOINT ACCORDING Tenitry Laboratory CTC-12.0453 133.01. JOJT IN J.J. 09.20243

CET-MART ACCORDED DA & DW Consultant Organisation

UPCB Recognized

INCOMESTICATION INCOMESTICATION Environmental Auditor (Ich-II) Certified Company CHE Management System

#### RESULTS OF MARINE WATER [M1 LEFT SIDE OF BOCHA CREEK - N 22°45'183" E 069°43'241"]

SR.	TEST	UNIT	Oct-2	24	Nov-2	lov-24 Dec-24 Jan-25 Feb-25		25	Mar	-25							
NO	PARAME		SURFAC	BOTTO	SURFAC	BOTTO	SURFAC	BOTTO	SURFAC	BOTTO	SURFAC	BOTTO	SURFAC	BOTTO	TEST METHOD		
•	TERS		E	М	E	M	E	М	E	М	E	M	E	М			
С							I	Microbiolo	gical								
1	Total	CFU/ml													APHA 24 <sup>th</sup>		
	Bacterial		11	L <b>2</b>	1:	14	11	L <b>2</b>	11	1	1:	12	11	4	Ed.2023,9215-		
	Count														С		
2	Total	/100ml													APHA		
	Coliform		1	4	1	.3	1	2	1	3	12		1	3	24thEd.2023,9		
															222-В		
3	Ecoli	/100ml	9	)	1	B	9		8		8	7	88		IS :15185:2016		
4	Enteroco	/100ml	Abs	ent	Absent		Abs	Absent		ent	Abs	ent	Abs	ent	IS:15186:2002		
5	ccus Colve on o	/1001															IS:15187:2016
5	Salmone	/100ml	Abs	ent	Abs	ent	Absent		Absent		Absent		Absent		15:15187:2016		
	lla																
6	Shigella	/100ml													APHA		
			Abs	Absent A		sent	Abs	ent	Abs	ent	Abs	ent	Abs	ent	24thEd.2023,9		
															260-Е		
7	Vibrio	/100ml	Δhs	ent	Absent		Absent		Absent		Absent		Absent		IS: 5887 (Part		
															V):1976		

Rever

Mr. Nilesh Patel Sr. Chemist



Mr. Nitin Tandel **Technical Manager** 



Plot No.342 Wilcard Basimos Park. NPI NO.48. GLDC., Vep1-316 295 Dist-Maliael Hisganat), Invalia Phone + 91 260 2483966/2425610 Email: response@uerLin Website : www.uerLin

Multility former formerselation Laboratory couler The EPA, 1948. (02.04.3023 to 29.03.2028) NAM UNDARC ETRES 20125 According Teniting Laboratory (TC-12.345) (33.05.2023 to 23.09.2024)

CET-MART ACCORDED DA & DW Consultant Organisation

UPCB Recognized

INCOMENTATION INCOMENTATION IN CONTINUES. Environmental Author (Sch-II) Certified Company CHI, Management System

#### RESULTS OF SEDIMENT ANALYSIS [M1 LEFT SIDE OF BOCHA CREEK - N 22°45'183" E 069°43'241"]

SR.	TEST PARAMETERS	UNIT	Oct-24	Nov-24	Dec-24	Jan-25	Feb-25	Mar-25	TEST METHOD
NO.			SEDIMENT	SEDIMENT	SEDIMENT	SEDIMENT	SEDIMENT	SEDIMENT	
1.	Organic Matter	%	0.48	0.44	0.48	0.46	0.49	0.44	IS: 2720 (Part 22):1972
2.	Phosphorus as P	µg/g	532.5	542.3	535.3	540.6	562.1	542.5	IS: 10158 :1982, Method B
3.	Texture		Sandy	Sandy	Sandy	Sandy	Sandy	Sandy	Lab SOP No. UERL/CHM/LTM/108
4.	Petroleum Hydrocarbon	µg/g	N.D.	N.D.	N.D.	N.D.	N.D.	N.D.	APHA 24th Ed.2023,5520 F
5.0	Heavy Metals								
5.1	Aluminum as Al	%	3.91	3.88	3.92	3.96	3.95	3.98	IS3025(Part 55):2003
5.2	Total Chromium as Cr+3	µg/g	135.2	142.3	146.2	142.4	148.6	152.5	EPA 3050B/7000B (Extraction &Analytical Method):2007
5.3	Manganese as Mn	µg/g	684.2	702.5	686	702.2	690.8	650.8	EPA 3050B/7000B (Extraction &Analytical Method):2007
5.4	Iron as Fe	%	4.12	3.94	3.95	3.98	3.91	3.88	EPA 3050B/7000B (Extraction &Analytical Method):2007
5.5	Nickel as Ni	µg/g	48.62	44.25	42.3	44.5	46.2	42.6	EPA 3050B/7000B (Extraction &Analytical Method):2007
5.6	Copper as Cu	µg/g	52.21	46.35	44.6	48.6	52.1	54.2	EPA 3050B/7000B (Extraction &Analytical Method):2007
5.7	Zinc as Zn	µg/g	111.4	102.5	110.5	114.5	120.5	106.2	EPA 3050B/7000B (Extraction &Analytical Method):2007
5.8	Lead as Pb	µg/g	2.41	2.24	2.22	2.29	2.11	1.86	EPA 3050B/7000B (Extraction &Analytical Method):2007
5.9	Mercury as Hg	µg/g	BDL(MDL:0.05)	BDL(MDL:0.05)	BDL(MDL:0.05)	BDL(MDL:0.05)	BDL(MDL:0.05)	BDL(MDL:0.05)	EPA 7471B (Extraction & Analytical Method) :2007

Continue...



Plot No.342 Wilcard Basimos Park. NPI NO.48. GLDC., Vep1-316 295 Dist-Maliael Hisganat), Invalia Phone + 91 260 2483966/2425610 Email: response@uerLin Website : www.uerLin

Multility former formation Laboratory couler The EPA, 1948. (02.04.3023 to 29.03.2028)

Tealing Laboratory (TC-L1.M1) (33.01.3031 to 33.09.2024)

CET-MART ACCORDED DA & DW Consultant Organisation

UPCB Recognized

INCOMENTATION INCOMENTATION IN CONTINUES. Environmental Auditor (Sch-II) Certified Company CHIL Management System

#### RESULTS OF SEDIMENT ANALYSIS [M1 LEFT SIDE OF BOCHA CREEK - N 22°45'183" E 069°43'241"]

SR.	TEST	UNIT	Oct-24	Nov-24	Dec-24	Jan-25	Feb-25	Mar-25	TEST METHOD					
NO.	PARAMETERS		SEDIMENT	SEDIMENT	SEDIMENT	SEDIMENT	SEDIMENT	SEDIMENT						
D		Benthic Organisms												
1	Macrobenthos		Isopods	Isopods	Isopods	Foraminiferan	Foraminiferan	Foraminiferan	APHA (24th Ed.					
			Polychates	Polychates	Polychates	Decapods Larvae	Decapods Larvae	Decapods Larvae	2023)10500					
			Sipunculids	Sipunculids	Sipunculids	Amphipods	Gastropods	Gastropods						
			Amphipods	Foraminiferan	Foraminiferan	Polychates	Polychates	Polychates						
2	MeioBenthos		Herpectacoids	Gastropods	Herpectacoids	Turbellarians	Turbellarians	Turbellarians						
			Decapods Larvae	Decapods Larvae	Decapods Larvae	Foraminiferan	Foraminiferan	Foraminiferan						
3	Population	no/m²	366	367	368	367	368	367						

Perel

Mr. Nilesh Patel Sr. Chemist



Mr. Nitin Tandel **Technical Manager** 



Multility former formerselation Laboratory souther The EPA, 1968. [03.04.30371 to 29.03.2038]

Teniting Latentatory (TC-12.345) (33.05.2023 to 23.09.2024)

CET-MART ACCORDED DA & DW Consultant Organisation

UPCB Recognized

INCOMESTICATION INCOMESTICATION Environmental Author (Sch-II) Certified Company CHI, Management System

## RESULTS OF MARINE WATER [M2 MOUTH OF BOCHA & NAVINAL CREEK - N 22°44'239" E 069°43'757"]

SR.	TEST	UNIT	Oct	t-24	No	/-24	Dec	c-24	Jan	-25	Feb	o-25	Ma	r-25	TEST METHOD
NO.	PARAMETERS		SURFACE	BOTTOM	Í										
1.	рН		8.11	8.01	8.09	7.94	8.15	7.99	8.17	8.03	8.15	8.04	8.18	8.08	IS 3025(Part 11):2022
2.	Temperature	°C	29.9	29.8	29.8	29.7	29.7	29.6	29.6	29.5	29.7	29.6	29.8	29.7	IS 3025(Part 9):2023
3.	Total Suspended Solids	mg/L	128	102	142	114	132	102	142	114	130	116	124	106	APHA 24th Ed.,2023,2540- D
4.	BOD (3 Days @ 27°C)	mg/L	2.6	BDL(MDL :1.0)	2.5	BDL(MDL :1.0)	2.9	BDL(MDL :1.0)	2.6	BDL(MDL :1.0)	2.7	BDL(MDL :1.0)	2.9	BDL(MDL :1.0)	IS 3025(Part 44):2023
5.	Dissolved Oxygen	mg/L	6.84	6.53	6.7	6.6	6.62	6.52	6.45	6.35	6.71	6.5	6.57	6.37	APHA 24th Ed.2023,4500-O, B
6.	Salinity	ppt	35.64	36.88	35.28	36.65	35.42	36.72	35.56	36.81	35.67	36.84	35.72	36.89	By Calculation
7.	Oil & Grease	mg/L	BDL(MDL :2.0)	IS 3025(Part 39):2021											
8.	Nitrate as NO <sub>3</sub>	µmol/L	2.26	1.94	2.76	2.59	3.23	3.06	3.39	3.06	3.23	3.06	3.06	2.9	APHA 24th Ed.2023,4500 NO3-B
9.	Nitrite as NO <sub>2</sub>	µmol/L	0.261	0.239	0.379	0.276	0.37	0.348	0.413	0.391	0.456	0.413	0.413	0.391	APHA 24th Ed.2023,4500NO <sub>2</sub> B
10.	Ammonical Nitrogen as NH <sub>3</sub>	µmol/L	3.42	3.32	2.32	1.56	3.42	3.39	4.01	3.9	3.74	3.64	3.64	3.59	APHA 24th Ed.2023,4500- NH3 B
11.	Phosphates as PO <sub>4</sub>	µmol/L	1.26	1.16	1.37	1.26	1.58	1.47	1.16	BDL(MDL :0.4)	1.05	BDL(MDL :0.4)	1.16	BDL(MDL :0.4)	APHA 24th Ed.2023,4500-P, D
12.	Total Nitrogen	µmol/L	5.941	5.499	5.459	4.426	7.02	6.798	7.813	7.351	7.426	7.113	7.113	6.881	APHA 24th Ed.2023,4500 NH3 - B
13.	Petroleum Hydrocarbon	μg/L	ND	APHA 24th ED.2023,5520 F											
14.	Total Dissolved Solids	mg/L	35810	36550	35640	36120	35550	36080	35840	36240	35910	36264	36010	36310	IS 3025(Part 16):2023
15.	COD	mg/L	32.4	20.2	24.2	12.1	27.9	12	32.1	20.1	36	24	32.7	20.4	IS 3025(Part 58):2023



Multility former frommental Laboratory souther The EPA, 1968. [03.04.30371 to 29.03.2038] NAM PROVIDE AVERSIDED Accordinal Ten/Drg Laboratory (TC-13.945) (33.01.3033 to 23.00.2024)

CET-MART ACCORDED DA & DW Consultant Organisation

UPCB Recognized

INCOMESTICATION INCOMESTICATION Environmental Author (Sch-II) Certified Company CHI, Management System

#### RESULTS OF MARINE WATER [M2 MOUTH OF BOCHA & NAVINAL CREEK - N 22°44'239" E 069°43'757"]

SR.	TEST	UNIT	Oct	-24	No	/-24	Dec	:-24	Jan	-25	Feb	-25	Ma	r-25	TEST METHOD
NO.	PARAMET		SURFA	BOTTO	SURFA	BOTTO	SURFA	BOTTO	SURFA	BOTTO	SURFA	BOTTO	SURFA	BOTTO	
	ERS		CE	М	CE	м	CE	м	CE	м	CE	М	CE	м	
Α								Phyto	plankton						
1.	Chloroph yll	mg/m <sup>3</sup>	2.97	2.67	2.98	2.68	2.97	2.69	2.98	2.68	2.97	2.67	2.96	2.66	APHA (24th Ed. 2023)10200A-G
2.	Phaeophy tin	mg/m³	2.05	2.03	2.06	2.03	2.07	2.04	2.06	2.03	2.07	2.02	2.06	2.01	APHA (24th Ed. 2023)10200A-G
3.	Cell Count	No. x 10³/L	93	148	92	147	91	148	92	147	91	145	92	144	APHA (24th Ed. 2023)10200A-G
4	Name of		Thalass	Pinnula	Thalass	Pinnula	Dinoph	Pinnula	Navicul	Thalass	Surirell	Thalass	Surirell	Thalass	APHA (24th Ed.
	Group		iothrix	ria	iothrix	ria	ysis	ria	а	iothrix	а	iothrix	а	iothrix	2023)10200A-G
	Number		Surirell	Biddulp	Surirell	Biddulp	Surirell	Biddulp	Skeleto	Surirell	Pinnula	Surirell	Pinnula	Surirell	
	and name		а	hia	а	hia	а	hia	пета	a	ria	а	ria	a	
	of group		Navicul	Navicul	Navicul	Navicul	Nitzschi	Navicul	Rhizoso	Navicul	Rhizoso	Navicul	Melosir	Navicul	
	species of		а	а	а	а	а	а	lenia	а	lenia	а	а	a	
	each		Thallas	Rhizoso	Cyclotel	Rhizoso	Cyclotel	Rhizoso	Dinoph	Thallas	Dinoph	Thallas	Dinoph	Thallas	
	group		siosira	lenia	la	lenia	la	lenia	ysis	siosira	ysis	siosira	ysis	siosira	
			Skeleto	Skeleto	Skeleto	Thallas	Skeleto	Thallas	Thalass	Skeleto	Thalass	Skeleto	Thalass	Skeleto	
			пета	пета	пета	siosira	пета	siosira	ionema	пета	ionema	пета	ionema	nema	

В					Zooj	plankton			
1	Abudance (Populati on)	noX10 3/ 100 m3	44	43	44	43	42	41	APHA (24rd Ed. 2023)10200 G
2	Name of Group		Egg(Fish and Shrimps)	Egg(Fish and Shrimps)	Egg(Fish and Shrimps)	Crustacean Larvae	Crustacean Larvae	Crustacean Larvae	
	Number and name		Copepods	Oikoplura	Nitzschia	Egg(Fish and Shrimps)	Egg(Fish and Shrimps)	Egg(Fish and Shrimps)	
	of group		Copepods nauplii	Copepods nauplii	Copepods nauplii	Copepods	Copepods	Copepods	
	species of		Crustacean	Crustacean	Pinnularia	Crustacean	Crustacean	Copepods nauplii	
	each group		Bivalve Larvae						
3	Total Biomass	ml/10 0 m <sup>3</sup>	15.2	15.1	15.2	15.2	15.1	15.2	



Multifield, Neorog, Environmental Laboratory under The EPA, 1988 (03.04.3021 to 29.03.2028)

NAM COUNTER AND DECK ACCORDING Teniting Latentatory (TC-12.345) (33.05.2023 to 23.09.2024)

CET-MART ACCORDED DA & DW Consultant Organization

UPCB Recognized

INCOMENTATION INCOMENTATION IN CONTRACTOR Environmental Auditor (Sch-II) Certified Company CHIL Management System

## RESULTS OF MARINE WATER [M2 MOUTH OF BOCHA & NAVINAL CREEK - N 22°44'239" E 069°43'757"]

SR. NO	TEST PARAMETER	UNIT	Oct-2	4	Nov-24	C	)ec-24	Jan-2	5	Feb-25	٩	Mar-25	TEST METHOD
•	S		SURFACE	BOTTOM	SURFACE	воттом	SURFACE	BOTTOM	SURFACE	BOTTOM	SURFACE	BOTTOM	
С							Microbiologi	cal					
1	Total	CFU/m											APHA 24 <sup>th</sup>
	Bacterial	I	124		126		128	127		128		130	Ed.2023,9215
	Count												-C
2	Total	/100m											APHA
	Coliform	I	35		36		35	36		37		37	24thEd.2023,
													9222-B
3	E.coli	/100m	13		12		11	10		11		13	IS
		I										-	:15185:2016
4	Enterococcus	/100m I	Abser	nt	Absent	4	bsent	Abser	nt	Absent	1	Absent	IS:15186:200 2
5	Salmonella	/100m	Abser	ht l	Absent	Δ	bsent	Abser	nt	Absent		Absent	IS:15187:201
		I			Absent		ubberne .			Absent		Ab Serie	6
6	Shigella	/100m											APHA
		I	Abser	nt	Absent	A	bsent	Abser	nt	Absent		Absent	24thEd.2023,
													9260-E
7	Vibrio	/100ml	Abser	ht	Absent	Δ	bsent	Abser	nt	Absent		Absent	IS: 5887 (Part
			Absei		Assent			Absei		Assent			V):1976

Repert

Mr. Nilesh Patel Sr. Chemist



Mr. Nitin Tandel **Technical Manager** 



Multility former formerselation Laboratory souther The EPA, 1968. [03.04.30371 to 29.03.2038]

Teniting Latentatory (TC-12.345) (33.05.2023 to 23.09.2024)

CET-MART ACCORDED DA & DW Consultant Organisation

UPCB Recognized

IND BOD'S: 2015 IND 450031 2018 Carl fred Environmental Autitor (Loh-II) Certified Company OHI, Management System

## RESULTS OF SEDIMENT ANALYSIS [M2 MOUTH OF BOCHA & NAVINAL CREEK - N 22°44'239" E 069°43'757"]

SR.	TEST PARAMETERS	UNIT	Oct-24	Nov-24	Dec-24	Jan-25	Feb-25	Mar-25	TEST METHOD
NO.			SEDIMENT	SEDIMENT	SEDIMENT	SEDIMENT	SEDIMENT	SEDIMENT	
1.	Organic Matter	%	0.52	0.48	0.52	0.48	0.41	0.48	IS: 2720 (Part 22):1972
2.	Phosphorus as P	µg/g	602.2	582.4	594.2	602.8	596.2	580.3	IS: 10158 :1982, Method B
3.	Texture		Sandy	Sandy	Sandy	Sandy	Sandy	Sandy	Lab SOP No. UERL/CHM/LTM/108
4.	Petroleum Hydrocarbon	µg/g	N.D.	N.D.	N.D.	N.D.	N.D.	N.D.	APHA 24th Ed.2023,5520 F
5.0	Heavy Metals			·	·	·	·		
5.1	Aluminum as Al	%	3.92	3.84	3.86	3.89	4.04	3.92	IS3025(Part 55):2003
5.2	Total Chromium as Cr+3	µg/g	144.3	135.2	142.3	146.7	138.4	142.5	EPA 3050B/7000B (Extraction &Analytical Method):2007
5.3	Manganese as Mn	µg/g	702.4	672.4	682.6	694.3	702.5	680.3	EPA 3050B/7000B (Extraction &Analytical Method):2007
5.4	Iron as Fe	%	4.11	3.87	4.01	4.06	4.11	4.06	EPA 3050B/7000B (Extraction &Analytical Method):2007
5.5	Nickel as Ni	µg/g	42.25	48.65	49.36	50.34	48.2	44.1	EPA 3050B/7000B (Extraction &Analytical Method):2007
5.6	Copper as Cu	µg/g	42.65	51.35	52.3	48.36	46.9	44.8	EPA 3050B/7000B (Extraction &Analytical Method):2007
5.7	Zinc as Zn	µg/g	122.5	106.5	110.4	113.4	118.4	104.2	EPA 3050B/7000B (Extraction &Analytical Method):2007
5.8	Lead as Pb	µg/g	1.95	2.02	2.12	2.09	2.14	1.96	EPA 3050B/7000B (Extraction &Analytical Method):2007
5.9	Mercury as Hg	µg/g	BDL(MDL:0.05)	BDL(MDL:0.05)	BDL(MDL:0.05)	BDL(MDL:0.05)	BDL(MDL:0.05)	BDL(MDL:0.05)	EPA 7471B (Extraction & Analytical Method) :2007



Multility former formation Laboratory couler The EPA, 1948. (02.04.3023 to 29.03.2028) NAM COUNTER AND DECK ACCORDING Teniting Latentatory (TC-12.345) (33.05.2023 to 23.09.2024)

CET-MART ACCORDED DA & DW Consultant Organisation

UPCB Recognized

INCOMESTICATION INCOMESTICATION Environmental Auditor (Ich-II) Certified Company CHE Management System

## RESULTS OF SEDIMENT ANALYSIS [M2 MOUTH OF BOCHA & NAVINAL CREEK - N 22°44'239" E 069°43'757"]

SR.	TEST	UNIT	Oct-24	Nov-24	Dec-24	Jan-25	Feb-25	Mar-25	TEST METHOD
NO.	PARAMETERS		SEDIMENT	SEDIMENT	SEDIMENT	SEDIMENT	SEDIMENT	SEDIMENT	
D						Benthic Organism	IS		
1	Macrobenthos		Decapods Larvae	Polychates	Polychates	Foraminiferan	Foraminiferan	Foraminiferan	APHA (24th Ed.
			Isopods	Isopods	Isopods	Gastropods	Gastropods	Gastropods	2023)10500
			Amphipods	Amphipods	Gastropods	Isopods	Isopods	Isopods	
			Sipunculids	Sipunculids	Sipunculids	Sipunculids	Amphipods	Amphipods	
2	MeioBenthos		Foraminiferan	Foraminiferan	Decapods Larvae	Herpectacoids	Sipunculids	Sipunculids	
			Herpectacoids	Herpectacoids	Herpectacoids	Polychates	Polychates	Polychates	
3	Population	no/m²	302	303	301	302	301	302	

Rever

Mr. Nilesh Patel Sr. Chemist



Mr. Nitin Tandel **Technical Manager** 



Multility former formerselation Laboratory under The EPA, 1346 [02.04.3023 to 29.03.2028] NAM PROVIDE AVERSIDED Accordinal Teniting Laboratory (TC-LILMEN) (33.03. JOJI In JJ.09.2024)

CET-MART ACCORDED DA & DW Consultant Organisation

UPCB Recognized

INCOMESTICATION INCOMESTICATION

Environmental Author (July II) Certified Company CHIL Management System

# RESULTS OF MARINE WATER [M3 EAST OF BOCHAISLANOT DETECTED - N 22°46'530" E 069°41'690"]

SR.	TEST	UNIT	Oct	:-24	No	/-24	Dec	:-24	Jan	-25	Feb	-25	Ma	r-25	TEST METHOD
NO.	PARAMETERS		SURFACE	BOTTOM	TEST WIETHOD										
1.	рН		8.21	7.98	8.18	8.03	8.27	8.09	8.23	8.04	8.19	8.09	8.22	8.05	IS 3025(Part 11):2022
2.	Temperature	°C	30	29.9	29.9	29.8	29.8	29.7	29.7	29.6	29.8	29.7	29.7	29.6	IS 3025(Part 9):2023
3.	Total Suspended Solids	mg/L	134	106	102	88	110	92	124	88	118	96	126	98	APHA 24th Ed.,2023,2540- D
4.	BOD (3 Days @ 27°C)	mg/L	2.8	BDL(MDL: 1.0)	2.7	BDL(MDL: 1.0)	3.1	BDL(MDL: 1.0)	3.2	BDL(MDL: 1.0)	3.1	BDL(MDL: 1.0)	2.8	BDL(MDL: 1.0)	IS 3025(Part 44):2023
5.	Dissolved Oxygen	mg/L	6.94	6.73	6.8	6.7	6.72	6.62	6.65	6.55	6.71	6.6	6.57	6.47	APHA 24th Ed.2023,4500-O, B
6.	Salinity	ppt	35.29	36.54	35.33	36.12	35.42	36.22	35.62	36.38	35.74	36.52	35.79	36.64	By Calculation
7.	Oil & Grease	mg/L	BDL(MDL: 2.0)	IS 3025(Part 39):2021											
8.	Nitrate as NO <sub>3</sub>	µmol/L	2.58	2.26	2.67	2.41	2.42	2.26	3.23	2.9	3.55	3.23	3.39	3.06	APHA 24th Ed.2023,4500 NO3-B
9.	Nitrite as NO <sub>2</sub>	µmol/L	0.37	0.326	0.475	0.365	0.326	0.304	0.37	0.326	0.435	0.391	0.456	0.435	APHA 24th Ed.2023,4500NO <sub>2</sub> B
10.	Ammonical Nitrogen as NH <sub>3</sub>	µmol/L	3.42	3.26	2.62	2.58	3.59	3.53	3.85	3.8	4.06	3.95	3.8	3.74	APHA 24th Ed.2023,4500- NH3 B
11.	Phosphates as PO <sub>4</sub>	µmol/L	1.16	1.05	1.26	1.16	1.26	1.05	1.37	1.26	1.47	1.26	1.37	1.26	APHA 24th Ed.2023,4500-P, D
12.	Total Nitrogen	µmol/L	6.37	5.846	5.765	5.355	6.336	6.094	7.45	7.026	8.045	7.571	7.646	7.235	APHA 24th Ed.2023,4500 NH3 - B
13.	Petroleum Hydrocarbon	μg/L	ND	APHA 24th ED.2023,5520 F											
14.	Total Dissolved Solids	mg/L	35230	36610	35290	36080	35430	36140	35524	36180	35540	36218	35460	36180	IS 3025(Part 16):2023
15.	COD	mg/L	24.3	12.1	16.1	4	20	8	24.1	12	28	16	24.5	12.3	IS 3025(Part 58):2023



Multility former formerselation Laboratory souther The EPA, 1968. [03.04.30371 to 29.03.2038] NAME (1983)/1012 & PRESS - 2010/05 Accountered Tealong Laboratory CTC-12.0453 133.01. JOJT IN J.J. 09.20243

CET-MARET ACCORDING DA & DW Consultant Organisation

UPCB Recognized

Environmental Author (July II) Certified Company CHIL Management System

INCOMESTICATION INCOMESTICATION

#### RESULTS OF MARINE WATER [M3 EAST OF BOCHAISLANOT DETECTED - N 22°46'530" E 069°41'690"]

SR.	TEST	UNIT	Oct	:-24	No	/-24	Dec	:-24	Jan	-25	Feb	-25	Mai	r-25	TEST METHOD
NO.	PARAMET		SURFAC	BOTTO											
	ERS		E	М	E	М	E	М	E	М	E	М	E	М	
Α									Phytop	ankton					
1.	Chloroph yll	mg/m <sup>3</sup>	2.42	2.45	2.44	2.47	2.43	2.46	2.42	2.47	2.41	2.48	2.42	2.47	APHA (24th Ed. 2023)10200A-G
2.	Phaeophy tin	mg/m <sup>3</sup>	1.66	1.43	1.67	1.42	1.65	1.41	1.66	1.42	1.65	1.41	1.66	1.42	APHA (24th Ed. 2023)10200A-G
3.	Cell Count	No. x 10³/L	156	96	155	97	154	96	155	97	154	98	155	97	APHA (24th Ed. 2023)10200A-G
4	Name of		Pinnula	Coscino	Pinnula	Coscino	Pinnula	Coscino	Melosir	Cyclotel	Melosir	Cyclotel	Melosir	Cyclotel	APHA (24th Ed.
	Group		ria	discus	ria	discus	ria	discus	а	la	а	la	а	la	2023)10200A-G
	Number		Biddulp	Pinnula	Biddulp	Pinnula	Biddulp	Pinnula							
	and name		hia	ria	hia	ria	hia	ria							
	of group		Navicul	Rhizosol	Navicul	Rhizosol	Navicul	Rhizosol	Skeleto	Skeleto	Rhizosol	Skeleto	Rhizosol	Skeleto	
	species of		a	enia	а	enia	а	enia	пета	пета	enia	пета	enia	пета	
	each		Thallass	Dinoph	Thallass	Dinoph	Thallass	Dinoph	Thallass	Thallass	Thallass	Thallass	Thallass	Thallass	
	group		iosira	ysis	iosira	ysis	iosira	ysis	iosira	iosira	iosira	iosira	iosira	iosira	
			Skeleto	Thalassi	Skeleto	Thalassi	Skeleto	Thalassi							
			пета	onema	пета	onema	пета	onema							

В						Zooplankton			
1	Abudance (Populati on)	noX10 3/ 100 m3	43	41	43	41	42	43	APHA (24rd Ed. 2023)10200 G
2	Name of		Copepods	Copepods	Rhizosolenia	Crustacean	Crustacean	Crustacean	
	Group		Copepods nauplii	Copepods nauplii	Crustacean Larvae	Copepods nauplii	Copepods nauplii	Copepods nauplii	
	Number and name		Egg(Fish and Shrimps)	Egg(Fish and Shrimps)	Egg(Fish and Shrimps)	Crustacean Larvae	Crustacean Larvae	Crustacean Larvae	
	of group species of		Crustacean	Pinnularia	Oikoplura	Crustacean	Crustacean	Egg(Fish and Shrimps)	
	each group		Bivalve Larvae	Bivalve Larvae	Thalassionema	Bivalve Larvae	Bivalve Larvae	Bivalve Larvae	
3	Total Biomass	ml/10 0 m³	15.4	15.3	15.1	15.1	15.3	15.4	



Multifield, forcing, Environmental Laboratory under The EPA, 1988 (03.04.3/021 to 29.03.2028)

NAME COLUMN & MILES - 201075 Accordinal Teniting Latentatory (TC-12.345) (33.05.2023 to 23.09.2024)

CET-MART ACCORDED DA & DW Consultant Organization

UPCB Recognized

INCOMENTATION INCOMENTATION IN CONTRACTOR Environmental Auditor (Sch-II) Certified Company CHIL Management System

# RESULTS OF MARINE WATER [M3 EAST OF BOCHAISLANOT DETECTED - N 22°46'530" E 069°41'690"]

SR. NO	TEST PARAMETER	UNIT	Oct	-24	Nov-	24	Dec-2	24	Jan-25		Feb-25	Ma	ar-25	TEST METHOD
•	S		SURFAC E	BOTTO M	SURFAC E	BOTTO M	SURFAC E	BOTTOM	SURFACE	BOTTO M	SURFACE	BOTTO M		
С								N	licrobiological					
1	Total Bacterial Count	CFU/m I	13	4	136	5	137		136		138	1	.40	APHA 24 <sup>th</sup> Ed.2023,9215 -C
2	Total Coliform	/100m l	31		32		33		31		32		33	APHA 24thEd.2023, 9222-B
3	E.coli	/100m I	2	0	21		22		21		20	:	22	IS :15185:2016
4	Enterococcus	/100m I	Abs	ent	Abse	nt	Abse	nt	Absent		Absent	Ab	sent	IS:15186:200 2
5	Salmonella	/100m l	Abs	ent	Abse	nt	Abse	nt	Absent		Absent	Ab	sent	IS:15187:201 6
6	Shigella	/100m I	Abs	ent	Abse	ent	Abse	nt	Absent		Absent	Ab	sent	APHA 24thEd.2023, 9260-E
7	Vibrio	/100m I	Abs	ent	Abse	nt	Abse	nt	Absent		Absent	Ab	sent	IS: 5887 (Part V):1976

Rever

Mr. Nilesh Patel Sr. Chemist



Mr. Nitin Tandel **Technical Manager** 



Multility former formerselation Laboratory couler The EPA, 1948. (02.04.3023 to 29.03.2028) NAM EXCLUSIO 27025-20175 Accordinal Tenlong Laboratory CTC-12:04:51 133.01. JOJT IN J.J. 09.20243

CET-MARET ACCORDING DA & DW Consultant Organisation

UPCB Recognized

INCOMESTICATION INCOMESTICATION Environmental Auditor (Sch-II) Certified Company CHIL Management System

#### RESULTS OF SEDIMENT ANALYSIS [M3 EAST OF BOCHAISLANOT DETECTED - N 22°46'530" E 069°41'690"]

SR.	TEST	UNIT	Oct-24	Nov-24	Dec-24	Jan-25	Feb-25	Mar-25	TEST METHOD
NO.	PARAMETERS		SEDIMENT	SEDIMENT	SEDIMENT	SEDIMENT	SEDIMENT	SEDIMENT	
1.	Organic Matter	%	0.54	0.58	0.62	0.58	0.55	0.58	IS: 2720 (Part 22):1972
2.	Phosphorus as P	µg/g	624.2	610.2	611.4	590.5	608.4	598.5	IS: 10158 :1982, Method B
3.	Texture		Sandy	Sandy	Sandy	Sandy	Sandy	Sandy	Lab SOP No. UERL/CHM/LTM/108
4.	Petroleum Hydrocarbon	µg/g	N.D.	N.D.	N.D.	N.D.	N.D.	N.D.	APHA 24th Ed.2023,5520 F
5.0	Heavy Metals		·	·	·	·	·	·	
5.1	Aluminum as Al	%	3.95	3.82	3.86	3.94	3.97	4.08	IS3025(Part 55):2003
5.2	Total Chromium as Cr+3	µg/g	143.5	132.4	134.2	128.4	113.5	124.5	EPA 3050B/7000B (Extraction &Analytical Method):2007
5.3	Manganese as Mn	µg/g	546.5	542.2	544.3	536.4	498.6	510.6	EPA 3050B/7000B (Extraction &Analytical Method):2007
5.4	Iron as Fe	%	4.05	3.95	3.98	4.08	4.12	3.82	EPA 3050B/7000B (Extraction &Analytical Method):2007
5.5	Nickel as Ni	µg/g	35.94	36.25	37.2	38.4	42.44	40.39	EPA 3050B/7000B (Extraction &Analytical Method):2007
5.6	Copper as Cu	µg/g	38.24	34.22	34.35	35.26	36.28	37.88	EPA 3050B/7000B (Extraction &Analytical Method):2007
5.7	Zinc as Zn	µg/g	124.3	108.5	112.4	118.4	122.2	120.21	EPA 3050B/7000B (Extraction &Analytical Method):2007
5.8	Lead as Pb	µg/g	2.11	1.98	2.03	2.14	2.09	2.14	EPA 3050B/7000B (Extraction &Analytical Method):2007
5.9	Mercury as Hg	µg/g	BDL(MDL:0.05)	BDL(MDL:0.05)	BDL(MDL:0.05)	BDL(MDL:0.05)	BDL(MDL:0.05)	BDL(MDL:0.05)	EPA 7471B (Extraction & Analytic Method) :2007



Multility former formerselation Laboratory under The SPA, 1988. (03.04.30373 to 29.03.2028)

NAM PROVIDE AVERSIDED Accordinal Tealong Laboratory CTC-12.0453 133.01. JOJT IN J.J. 09.20243

CET-MART ACCORDED DA & DW Consultant Organisation

UPCB Recognized

INCOMENTATION INCOMENTATION IN CONTRACTOR Environmental Auditor (Sch-II) Certified Company CHIL Management System

#### RESULTS OF SEDIMENT ANALYSIS [M3 EAST OF BOCHAISLANOT DETECTED - N 22°46'530" E 069°41'690"]

SR.	TEST	UNIT	Oct-24	Nov-24	Dec-24	Jan-25	Feb-25	Mar-25	TEST METHOD
NO.	PARAMETERS		SEDIMENT	SEDIMENT	SEDIMENT	SEDIMENT	SEDIMENT	SEDIMENT	
D					Benthic Or	ganisms			
1	Macrobenthos		Polychates	Polychates	Amphipods	Gastropods	Gastropods	Decapods Larvae	APHA (24th Ed.
			Gastropods	Gastropods	Gastropods	Isopods	Isopods	Isopods	2023)10500
			Isopods	Isopods	Isopods	Amphipods	Amphipods	Amphipods	
			Sipunculids	Sipunculids	Sipunculids	Sipunculids	Sipunculids	Sipunculids	
2	MeioBenthos		Herpectacoids	Herpectacoids	Herpectacoids	Polychates	Polychates	Foraminiferan	
			Polychates	Polychates	Polychates	Herpectacoids	Herpectacoids	Herpectacoids	
3	Population	no/m²	298	296	298	297	295	294	

Perel

Mr. Nilesh Patel Sr. Chemist



Mr. Nitin Tandel **Technical Manager** 



Multifield, forcing, Environmental Laboratory under The EPA, 1988 (03.04.3/021 to 29.03.2028)

NAM UNIVER AVERSI JOINT ACCORDING Tealing Laborstory (TC-L1041) (33.01 JOJI In JJ.09 2024)

CET-MART ACCORDED DA & DW Consultant Organisation

UPCB Recognized

INCOMESTICATION INCOMESTICATION Environmental Author (July II) Certified Company CHIL Management System

## RESULTS OF MARINE WATER [M4 JUNA BANOT DETECTEDAR N 22°47'577" E 069°43'620"]

SR.	TEST	UNIT	Oct	:-24	No	/-24	Dec	:-24	Jan	n-25	Feb	-25	Ma	r-25	TEST METHOD
NO.	PARAMETERS		SURFACE	BOTTOM											
1.	рН		8.22	8.06	8.21	8.02	8.22	8.06	8.16	8	8.21	8.04	8.24	8.09	IS 3025(Part 11):2022
2.	Temperature	°C	30	29.9	29.8	29.7	29.7	29.6	29.6	29.5	29.7	29.6	29.6	29.5	IS 3025(Part 9):2023
3.	Total Suspended Solids	mg/L	122	104	116	94	106	88	128	114	122	108	132	114	APHA 24th Ed.,2023,2540- D
4.	BOD (3 Days @ 27°C)	mg/L	3.1	BDL(MDL: 1.0)	2.8	BDL(MDL: 1.0)	2.7	BDL(MDL: 1.0)	2.8	BDL(MDL: 1.0)	2.9	BDL(MDL: 1.0)	3.2	BDL(MDL: 1.0)	IS 3025(Part 44):2023
5.	Dissolved Oxygen	mg/L	7.04	6.84	6.9	6.8	6.82	6.72	6.75	6.55	6.91	6.71	6.76	6.57	APHA 24th Ed.2023,4500-O, B
6.	Salinity	ppt	35.88	36.74	35.64	36.74	35.71	36.81	35.89	36.98	36.02	37.11	36.12	37.18	By Calculation
7.	Oil & Grease	mg/L	BDL(MDL: 2.0)	IS 3025(Part 39):2021											
8.	Nitrate as NO <sub>3</sub>	µmol/L	2.1	1.77	3.45	2.59	3.39	3.23	3.23	2.9	3.39	3.06	3.23	2.9	APHA 24th Ed.2023,4500 NO3-B
9.	Nitrite as NO <sub>2</sub>	µmol/L	0.196	0.174	0.431	0.328	0.391	0.37	0.435	0.391	0.391	0.37	0.456	0.413	APHA 24th Ed.2023,4500NO <sub>2</sub> B
10.	Ammonical Nitrogen as NH <sub>3</sub>	µmol/L	3.32	3.26	2.84	2.62	3.69	3.64	4.11	4.06	4.22	4.11	3.95	3.9	APHA 24th Ed.2023,4500- NH3 B
11.	Phosphates as PO <sub>4</sub>	µmol/L	1.05	BDL(MDL: 0.4)	1.16	BDL(MDL: 0.4)	1.26	1.16	1.47	1.37	1.05	BDL(MDL: 0.4)	1.05	BDL(MDL: 0.4)	APHA 24th Ed.2023,4500-P, D
12.	Total Nitrogen	µmol/L	5.616	5.204	6.721	5.538	7.471	7.24	7.775	7.351	8.001	7.54	7.636	7.213	APHA 24th Ed.2023,4500 NH3 - B
13.	Petroleum Hydrocarbon	μg/L	ND	APHA 24th ED.2023,5520 F											
14.	Total Dissolved Solids	mg/L	35590	36720	35160	35920	35240	36100	35610	36210	36642	36228	36320	36710	IS 3025(Part 16):2023
15.	COD	mg/L	28.3	16.2	20.2	8.1	24	12	28.1	16.1	32	20	28.6	16.3	IS 3025(Part 58):2023



Multifield, forcing, Environmental Laboratory under The EPA, 1988 (03.04.3/021 to 29.03.2028)

NAMA (1993)/1010 & 701275 - 2010/75 Accountered Tealing Laboratory (TC-12.1651) (32.03.3037 to 33.09.2024)

CET-MARET ACCORDING DA & DW Consultant Organisation

UPCB Recognized

INCOMESTICATION INCOMESTICATION Environmental Autitor (Loh-II) Certified Company OHI, Management System

#### RESULTS OF MARINE WATER [M4 JUNA BANOT DETECTEDAR N 22°47'577" E 069°43'620"]

SR.	TEST	UNIT	Oct	-24	No	/-24	Dec	:-24	Jan	-25	Feb	-25	Ma	r-25	TEST METHOD
NO.	PARAMET		SURFAC	BOTTO											
	ERS		E	М	E	М	E	М	E	М	E	М	E	M	
Α								Phytopl	ankton						
1.	Chloroph yll	mg/m³	2.34	3.1	2.33	3.2	2.36	3.1	2.35	3.2	2.36	3.1	2.37	3.2	APHA (24th Ed. 2023)10200A-G
2.	Phaeophy tin	mg/m <sup>3</sup>	2.4	5	2.3	6	2.2	7	2.1	8	2.2	9	2.1	8	APHA (24th Ed. 2023)10200A-G
3.	Cell Count	No. x 10³/L	157	87	158	88	157	89	156	88	157	87	156	88	APHA (24th Ed. 2023)10200A-G
4	Name of		Coscino	Surirell	Surirell	Surirell	Coscino	Surirell	Thallass	Coscino	Thallass	Coscino	Thallass	Coscino	APHA (24th Ed.
	Group		discus	а	а	а	discus	а	iosira	discus	iosira	discus	iosira	discus	2023)10200A-G
	Number		Diplone	Biddulp	Diplone	Biddulp	Diplone	Biddulp	Melosir	Diplonei	Melosir	Diplonei	Melosir	Diplonei	
	and name		is	hia	is	hia	is	hia	а	s	а	s	a	s	
	of group		Rhizosol	Navicul	Thalassi	Coscino	Skeleto	Coscino	Nitzschi	Rhizosol	Nitzschi	Rhizosol	Nitzschi	Rhizosol	
	species of		enia	а	othrix	discus	nema	discus	а	enia	а	enia	а	enia	
	each		Dinoph	Thallass	Navicul	Thallass	Navicul	Thallass	Rhizosol	Dinoph	Rhizosol	Dinoph	Rhizosol	Dinoph	
	group		ysis	iosira	а	iosira	а	iosira	enia	ysis	enia	ysis	enia	ysis	
			Thalassi	Skeleto	Thalassi	Skeleto	Thalassi	Skeleto	Pleurosi	Thalassi	Pleurosi	Thalassi	Pleurosi	Thalassi	
			onema	пета	onema	пета	onema	пета	gma	onema	gma	onema	gma	onema	

В						Zooplankton			
1	Abudance (Populati on)	noX10 3/ 100 m3	37	38	39	38	37	36	APHA (24rd Ed. 2023)10200 G
2	Name of		Oikoplura	Oikoplura	Copepods nauplii	Copepods nauplii	Copepods nauplii	Copepods nauplii	
	Group Number		Copepods nauplii	Rhizosolenia	Rhizosolenia	Crustacean Larvae	Crustacean Larvae	Egg(Fish and Shrimps)	
	and name of group		Crustacean Larvae	Crustacean Larvae	Egg(Fish and Shrimps)	Oikoplura	Oikoplura	Oikoplura	
	species of		Crustacean	Crustacean	Crustacean	Bivalve Larvae	Bivalve Larvae	Copepods nauplii	
	each group		Bivalve Larvae	Bivalve Larvae	Bivalve Larvae	Oikoplura	Oikoplura	Oikoplura	
3	Total Biomass	ml/10 0 m <sup>3</sup>	14.26	14.27	14.26	14.25	14.26	14.27	



Multifield, forcing, Environmental Laboratory under The EPA, 1988 (03.04.3/021 to 29.03.2028)

NAM UNIVER AVERSI JOINT ACCORDING Tealing Laborstory (TC-L1041) (33.01 JOJI In JJ.09 2024)

CET-MART ACCORDED DA & DW Consultant Organisation

UPCB Recognized

INCOMESTICATION INCOMESTICATION Environmental Author (Sch-II) Certified Company CHI, Management System

#### RESULTS OF MARINE WATER [M4 JUNA BANOT DETECTEDAR N 22°47'577" E 069°43'620"]

SR. NO	TEST PARAMETER	UNIT	Oct-	24	Nov-2	4	Dec-24		Jan-25		Feb-25	Ma	r-25	TEST METHOD
•	S		SURFACE	BOTTOM	SURFACE	BOTTOM	SURFACE	BOTTO	M SURFACE	BOTTOM	SURFACE	BOTTOM		
С								М	icrobiological					
1	Total Bacterial Count	CFU/ml	102	2	103		104		103		102	1	04	APHA 24 <sup>th</sup> Ed.2023,9215 -C
2	Total Coliform	/100ml	42	2	43		44		42		41	4	0	APHA 24thEd.2023, 9222-B
3	E.coli	/100ml	11		12		11		12		11	1	2	IS :15185:2016
4	Enterococcus	/100ml	Abse	ent	Absen	t	Absent		Absent		Absent	Abs	ent	IS:15186:200 2
5	Salmonella	/100ml	Abse	ent	Absen	t	Absent		Absent		Absent	Abs	ent	IS:15187:201 6
6	Shigella	/100ml	Abse	ent	Absent		Absent		Absent		Absent	Abs	sent	APHA 24thEd.2023, 9260-E
7	Vibrio	/100ml	Abse	ent	Absen	t	Absent		Absent		Absent	Abs	ent	IS: 5887 (Part V):1976

Rever

Mr. Nilesh Patel Sr. Chemist



Mr. Nitin Tandel Technical Manager



Multility former formerselation Laboratory scalar The EPA, 1568. 103.04.30371 to 29.03.20281 NAM UNDARC ETRES 201275 According Teniting Latentatory (TC-12.345) (33.05.2023 to 23.09.2024)

CET-MART ACCORDED DA & DW Consultant Organisation

UPCB Recognized

INCOMENTATION INCOMENTATION IN CONTRACTOR Environmental Author (Sch-II) Certified Company CHI, Management System

# RESULTS OF SEDIMENT ANALYSIS [M4 JUNA BANOT DETECTEDAR N 22°47'577" E 069°43'620"]

SR.	TEST	UNIT	Oct-24	Nov-24	Dec-24	Jan-25	Feb-25	Mar-25	TEST METHOD
NO.	PARAMETERS		SEDIMENT	SEDIMENT	SEDIMENT	SEDIMENT	SEDIMENT	SEDIMENT	1
1.	Organic Matter	%	0.46	0.43	0.51	0.48	0.42	0.46	IS: 2720 (Part 22):1972
2.	Phosphorus as P	µg/g	544.6	541.3	562.2	544.6	562.3	550.2	IS: 10158 :1982, Method B
3.	Texture		Sandy	Sandy	Sandy	Sandy	Sandy	Sandy	Lab SOP No. UERL/CHM/LTM/108
4.	Petroleum Hydrocarbon	µg/g	N.D.	N.D.	N.D.	N.D.	N.D.	N.D.	APHA 24th Ed.2023,5520 F
5.0	Heavy Metals			·	·	·	·	·	
5.1	Aluminum as Al	%	4.06	3.99	4.02	4.08	4.01	4.09	IS3025(Part 55):2003
5.2	Total Chromium as Cr+3	µg/g	144.5	151.2	142.3	148.6	139.8	146.5	EPA 3050B/7000B (Extraction & Analytical Method):2007
5.3	Manganese as Mn	µg/g	512.4	524.3	530.4	518.6	512.2	521.3	EPA 3050B/7000B (Extraction &Analytical Method):2007
5.4	Iron as Fe	%	3.91	3.97	4.03	3.92	3.98	4.06	EPA 3050B/7000B (Extraction &Analytical Method):2007
5.5	Nickel as Ni	µg/g	45.6	44.2	45.8	44.2	48.6	44.2	EPA 3050B/7000B (Extraction &Analytical Method):2007
5.6	Copper as Cu	µg/g	42.8	49.8	50.6	46.8	48.2	52.36	EPA 3050B/7000B (Extraction &Analytical Method):2007
5.7	Zinc as Zn	µg/g	152.3	142.6	148.6	438.5	444.2	435.2	EPA 3050B/7000B (Extraction &Analytical Method):2007
5.8	Lead as Pb	µg/g	2.22	2.02	2.11	1.86	1.88	1.96	EPA 3050B/7000B (Extraction &Analytical Method):2007
5.9	Mercury as Hg	µg/g	BDL(MDL:0.05)	BDL(MDL:0.05)	BDL(MDL:0.05)	BDL(MDL:0.05)	BDL(MDL:0.05)	BDL(MDL:0.05)	EPA 7471B (Extraction &Analytical Method) :2007



Multifield, forcing, Environmental Laboratory under The EPA, 1988 (03.04.3/021 to 29.03.2028)

NAM UNIVER AVERSI JOINT ACCORDING Tenlorg Laboratory CTC-123451 133.01. JOJT IN J.J. 09.20243

CET-MART ACCORDED DA & DW Consultant Organisation

UPCB Recognized

INCOMENTATION INCOMENTATION IN CONTRACTOR Environmental Author (Sch-II) Certified Company CHI, Management System

#### RESULTS OF SEDIMENT ANALYSIS [M4 JUNA BANOT DETECTEDAR N 22°47'577" E 069°43'620"]

SR.	TEST	UNIT	Oct-24	Nov-24	Dec-24	Jan-25	Feb-25	Mar-25	TEST METHOD
NO.	PARAMETERS		SEDIMENT	SEDIMENT	SEDIMENT	SEDIMENT	SEDIMENT	SEDIMENT	
D					Benthi	c Organisms			
1	Macrobenthos		Foraminiferan	Amphipods	Amphipods	Sipunculids	Sipunculids	Sipunculids	APHA (24th Ed.
			Gastropods	Gastropods	Gastropods	Decapods Larvae	Decapods Larvae	Decapods Larvae	2023)10500
			Isopods	Isopods	Isopods	Polychates	Polychates	Polychates	-
			Sipunculids	Sipunculids	Turbellarians	Isopods	Isopods	Foraminiferan	
2	MeioBenthos		Herpectacoids	Herpectacoids	Herpectacoids	Turbellarians	Gastropods	Gastropods	
			Polychates	Turbellarians	Decapods Larvae	Herpectacoids	Herpectacoids	Herpectacoids	
3	Population	no/m <sup>2</sup>	307	306	305	304	303	302	

Rever

Mr. Nilesh Patel Sr. Chemist



Mr. Nitin Tandel **Technical Manager** 



Multility former formerselation Laboratory under The SPA, 1988. (03.04.30371 to 29.03.20.28) NAME (1983)/1012 & PRESS - 2010/05 Accountered Teniting Laboratory (TC-LILMEN) (33.03. JOJI In JJ.09.2024)

CET-MARET ACCORDING DA & DW Consultant Organisation

UPCB Recognized

IND BOD'S: 2015 IND 450031 2018 Carl fred Environmental Autitor (Lub-II) Certified Company OHI, Management System

#### RESULTS OF MARINE WATER [M5 TOWARDS WESTERN SIDE OF EAST PORT - N 22°46'041" E 069°47'296"]

SR.	TEST	UNIT	Oct	t-24	Νο	/-24	Dec	:-24	Jan	-25	Feb	-25	Ma	r-25	TEST METHOD
NO.	PARAMETERS		SURFACE	BOTTOM											
1.	рН		8.14	7.98	8.21	8.03	8.14	7.98	8.19	8.01	8.24	8.11	8.19	8.03	IS 3025(Part 11):2022
2.	Temperature	°C	30.1	29.9	29.8	29.7	29.7	29.6	29.6	29.5	29.7	29.6	29.6	29.5	IS 3025(Part 9):2023
3.	Total Suspended Solids	mg/L	132	110	124	104	136	112	126	108	132	112	126	108	APHA 24th Ed.,2023,2540- D
4.	BOD (3 Days @ 27oC)	mg/L	2.9	BDL(MDL: 1.0)	2.5	BDL(MDL: 1.0)	2.8	BDL(MDL: 1.0)	2.6	BDL(MDL: 1.0)	3.2	BDL(MDL: 1.0)	3.1	BDL(MDL: 1.0)	IS 3025(Part 44):2023
5.	Dissolved Oxygen	mg/L	6.84	6.63	6.7	6.6	6.62	6.52	6.65	6.45	6.6	6.5	6.47	6.37	APHA 24th Ed.2023,4500-O, B
6.	Salinity	ppt	35.12	36.33	35.19	36.48	35.28	36.52	35.44	36.66	35.56	36.71	35.42	36.74	By Calculation
7.	Oil & Grease	mg/L	BDL(MDL: 2.0)	IS 3025(Part 39):2021											
8.	Nitrate as NO3	μmol/L	2.74	2.42	2.8	2.37	2.9	2.74	3.23	2.9	3.71	3.39	3.55	3.39	APHA 24th Ed.2023,4500 NO3-B
9.	Nitrite as NO2	μmol/L	0.283	0.239	0.259	0.189	0.304	0.261	0.348	0.326	0.391	0.37	0.37	0.348	APHA 24th Ed.2023,4500NO2 B
10.	Ammonical Nitrogen as NH3	µmol/L	3.74	3.59	4.05	3.83	3.74	3.69	4.11	4.01	3.95	3.85	4.11	4.06	APHA 24th Ed.2023,4500- NH3 B
11.	Phosphates as PO4	µmol/L	1.05	BDL(MDL: 0.4)	1.05	BDL(MDL: 0.4)	1.16	1.05	1.05	BDL(MDL: 0.4)	1.16	1.05	1.37	1.26	APHA 24th Ed.2023,4500-P, D
12.	Total Nitrogen	μmol/L	6.763	6.249	7.109	6.389	6.944	6.691	7.688	7.236	8.051	7.61	8.03	7.798	APHA 24th Ed.2023,4500 NH3 - B
13.	Petroleum Hydrocarbon	μg/L	ND	APHA 24th ED.2023,5520 F											
14.	Total Dissolved Solids	mg/L	34840	35980	34560	35230	34620	35180	34980	35640	35060	35710	35140	35742	IS 3025(Part 16):2023
15.	COD	mg/L	16.2	12.1	8.1	4	12	8	16.1	12	20	16	16.3	12.3	IS 3025(Part 58):2023
														Co	58):202 ontinue



Multility former frommental Laboratory under The SPA, 1988. (03.04.30371 to 29.03.20.28) NAME (1983)/1012 & PRESS - 2010/05 Accountered Ten/Drg Laboratory (TC-13.945) (33.01.3033 to 23.00.2024)

CET-MARET ACCORDING DA & DW Consultant Organisation

UPCB Recognized

Environmental Autitor (Loh-II) Certified Company OHI, Management System

INCOMESTICATION INCOMESTICATION

#### RESULTS OF MARINE WATER [M5 TOWARDS WESTERN SIDE OF EAST PORT - N 22°46'041" E 069°47'296"]

SR.	TEST	UNIT	Oct	-24	Νο	/-24	Dec	:-24	Jan	-25	Feb	-25	Mai	r-25	TEST METHOD
NO.	PARAMET		SURFAC	BOTTO											
	ERS		E	М	E	М	E	М	E	М	E	М	E	М	
Α									Phytopl	ankton					
1.	Chloroph yll	mg/m <sup>3</sup>	3.11	3.16	3.12	3.15	3.13	3.14	3.12	3.13	3.11	3.12	3.12	3.13	APHA (24th Ed. 2023)10200A-G
2.	Phaeophy tin	mg/m <sup>3</sup>	2.2	1.21	2.1	1.21	2.2	1.22	2.1	1.21	2.2	1.22	2.1	1.23	APHA (24th Ed. 2023)10200A-G
3.	Cell Count	No. x 10³/L	124	112	123	113	124	112	123	113	122	112	121	113	APHA (24th Ed. 2023)10200A-G
4	Name of		Diplone	Navicul	Diplone	Navicul	Navicul	Navicul	Navicul	Pinnula	Navicul	Pinnula	Navicul	Pinnula	APHA (24th Ed.
	Group		is	а	is	а	а	а	а	ria	а	ria	а	ria	2023)10200A-G
	Number		Rhizosol	Skeleto	Rhizosol	Skeleto	Biddulp	Skeleto	Biddulp	Biddulp	Biddulp	Biddulp	Biddulp	Rhizosol	
	and name		enia	nema	enia	пета	hia	nema	hia	hia	hia	hia	hia	enia	
	of group		Nitzschi	Rhizosol	Nitzschi	Rhizosol	Nitzschi	Rhizosol	Nitzschi	Navicul	Nitzschi	Navicul	Odentel	Dinoph	
	species of		a	enia	а	enia	а	enia	а	а	а	а	la	ysis	
	each		Cyclotel	Dinoph	Cyclotel	Biddulp	Cyclotel	Biddulp	Cyclotel	Thallass	Cyclotel	Thallass	Cyclotel	Coscino	
	group		la	ysis	la	hia	la	hia	la	iosira	la	iosira	la	discus	
			Pleurosi	Thalassi	Pleurosi	Thalassi	Pleurosi	Thalassi	Pleurosi	Skeleto	Pleurosi	Skeleto	Pleurosi	Skeleto	
			gma	onema	gma	onema	gma	onema	gma	пета	gma	пета	gma	nema	

В						Zooplankton			
1	Abudance (Populati on)	noX10 3/ 100 m3	52	51	52	51	52	51	APHA (24rd Ed. 2023)10200 G
2	Name of		Copepods nauplii	Nitzschia	Nitzschia	Crustacean Larvae	Crustacean Larvae	Crustacean Larvae	
	Group Number		Crustacean Larvae	Crustacean Larvae	Crustacean Larvae	Egg(Fish and Shrimps)	Egg(Fish and Shrimps)	Egg(Fish and Shrimps)	
	and name		Oikoplura	Oikoplura	Oikoplura	Copepods	Copepods	Copepods nauplii	
	of group		Bivalve Larvae	Bivalve Larvae	Bivalve Larvae	Crustacean	Crustacean	Crustacean	
	species of each group		Oikoplura	Oikoplura	Oikoplura	Bivalve Larvae	Bivalve Larvae	Bivalve Larvae	
3	Total Biomass	ml/10 0 m³	14.11	14.12	14.11	14.12	14.11	14.12	



Multility foreign foreinnerstall Laboratory ander The SPA, 1988. (03.04.30373 to 29.03.2028) NAM COUNTER AND DECK ACCORDING Teniting Latentatory (TC-12.345) (33.05.2023 to 23.09.2024)

CET-MART ACCORDED DA & DW Consultant Organisation

UPCB Recognized

INCOMENTATION INCOMENTATION IN CONTRACTOR Environmental Auditor (Sch-II) Certified Company CHIL Management System

## RESULTS OF MARINE WATER [M5 TOWARDS WESTERN SIDE OF EAST PORT - N 22°46'041" E 069°47'296"]

SR. NO	TEST PARAMETER	UNIT	Oct-	24	Nov-24	4	Dec-24		Jan-25		Feb-25	Ma	ar-25	TEST METHOD
	S		SURFACE	BOTTOM	SURFACE	BOTTOM	SURFACE	BOTTON	I SURFACE	BOTTOM	SURFACE	BOTTOM		
С								Mie	crobiological					
1	Total Bacterial	CFU/ml	14;	2	144		144		143		144	1	48	APHA 24 <sup>th</sup> Ed.2023,9215
	Count													-C
2	Total	/100ml												APHA
	Coliform		30		31		32		31		32		31	24thEd.2023, 9222-B
3	E.coli	/100ml	16	;	17		18		17		16		17	IS :15185:2016
4	Enterococcus	/100ml	Abse	ent	Absent	t	Absent		Absent		Absent	At	sent	IS:15186:200 2
5	Salmonella	/100ml	Abse	ent	Absent	t	Absent		Absent		Absent	At	sent	IS:15187:201 6
6	Shigella	/100ml	Abse	ent	Absent	t	Absent		Absent		Absent	At	sent	APHA 24thEd.2023, 9260-E
7	Vibrio	/100ml	Abse	ent	Absent	t	Absent		Absent		Absent	Ab	sent	IS: 5887 (Part V):1976

Perel

Mr. Nilesh Patel Sr. Chemist



Mr. Nitin Tandel **Technical Manager** 



Multility former formerselation Laboratory under The SPA, 1988. (03.04.30371 to 29.03.20.28)

Ten/Drg Laboratory (TC-13.945) (33.01.3033 to 23.00.2024)

CET-MART ACCORDED DA & DW Consultant Organisation

UPCB Recognized

IND BOD'S: 2015 IND 450031 2018 Carl fred Environmental Autitor (Loh-II) Certified Company OHI, Management System

## RESULTS OF SEDIMENT ANALYSIS [M5 TOWARDS WESTERN SIDE OF EAST PORT – N 22°46'041" E 069°47'296"]

SR.	TEST PARAMETERS	UNIT	Oct-24	Nov-24	Dec-24	Jan-25	Feb-25	Mar-25	TEST METHOD
NO.			SEDIMENT	SEDIMENT	SEDIMENT	SEDIMENT	SEDIMENT	SEDIMENT	ĺ
1.	Organic Matter	%	0.42	0.48	0.44	0.48	0.52	0.56	IS: 2720 (Part 22):1972
2.	Phosphorus as P	µg/g	608	612.2	602	586	594.2	612.3	IS: 10158 :1982, Method B
3.	Texture		Sandy	Sandy	Sandy	Sandy	Sandy	Sandy	Lab SOP No. UERL/CHM/LTM/108
4.	Petroleum Hydrocarbon	µg/g	N.D.	N.D.	N.D.	N.D.	N.D.	N.D.	APHA 24th Ed.2023,5520 F
5.0	Heavy Metals								
5.1	Aluminum as Al	%	3.99	4.06	4.02	3.86	4.05	4.11	IS3025(Part 55):2003
5.2	Total Chromium as Cr+3	µg/g	142.6	135.6	144.2	136	142.2	140.6	EPA 3050B/7000B (Extraction &Analytical Method):2007
5.3	Manganese as Mn	µg/g	574.2	602.2	610.8	596.5	614.2	610.5	EPA 3050B/7000B (Extraction &Analytical Method):2007
5.4	Iron as Fe	%	4.16	4.03	4.06	3.74	3.86	4.01	EPA 3050B/7000B (Extraction &Analytical Method):2007
5.5	Nickel as Ni	µg/g	44.82	42.1	48.6	46.2	42.5	44.6	EPA 3050B/7000B (Extraction &Analytical Method):2007
5.6	Copper as Cu	µg/g	42.9	44.8	52.4	54.3	51.2	55.9	EPA 3050B/7000B (Extraction &Analytical Method):2007
5.7	Zinc as Zn	µg/g	124.3	131.2	142.6	140.5	124.6	103.5	EPA 3050B/7000B (Extraction &Analytical Method):2007
5.8	Lead as Pb	µg/g	2.16	2.18	2.09	2.11	2.02	1.75	EPA 3050B/7000B (Extraction &Analytical Method):2007
5.9	Mercury as Hg	µg/g	BDL(MDL:0.05)	BDL(MDL:0.05)	BDL(MDL:0.05)	BDL(MDL:0.05)	BDL(MDL:0.05)	BDL(MDL:0.05)	EPA 7471B (Extraction &Analytical Method) :2007



Multility former formerselation Laboratory under The EPA, 1348-102.04.3023 to 29.03.00281

NAM PROVIDE AVERSIDED Accordinal Tenlong Laboratory CTC-1210455 133.01. JOJT IN J.J. 09.20243

CET-MART ACCORDED DA & DW Consultant Organisation

UPCB Recognized

INCOMESTICATION INCOMESTICATION Environmental Auditor (Ich-II) Certified Company CHE Management System

#### RESULTS OF SEDIMENT ANALYSIS [M5 TOWARDS WESTERN SIDE OF EAST PORT - N 22°46'041" E 069°47'296"]

SR.	TEST	UNIT	Oct-24	Nov-24	Dec-24	Jan-25	Feb-25	Mar-25	TEST METHOD
NO.	PARAMETERS		SEDIMENT	SEDIMENT	SEDIMENT	SEDIMENT	SEDIMENT	SEDIMENT	
D						Benthic Organism	IS		
1	Macrobenthos		Amphipods	Amphipods	Amphipods	Isopods	Isopods	Isopods	APHA (24th Ed.
			Polychates	Sipunculids	Polychates	Polychates	Polychates	Gastropods	2023)10500
			Isopods	Isopods	Isopods	Sipunculids	Sipunculids	Sipunculids	
			Gastropods	Gastropods	Gastropods	Amphipods	Amphipods	Amphipods	
2	MeioBenthos		Decapods Larvae	Decapods Larvae	Foraminiferan	Polychates	Herpectacoids	Herpectacoids	
			Herpectacoids	Gastropods	Herpectacoids	Foraminiferan	Foraminiferan	Polychates	
3	Population	no/m²	306	307	308	307	306	307	

Perel

Mr. Nilesh Patel Sr. Chemist



Mr. Nitin Tandel **Technical Manager** 



Multifield, Recog, Environmental Laboratory under The EPA, 1986 (03.04.3021 to 29.03.2028)

NAM PROVIDE AVERSIDED Accordinal Tealing Laborstory (TC-L1041) (33.01 JOJI In JJ.09 2024)

CET-MART ACCORDED DA & DW Consultant Organisation

UPCB Recognized

IND DOD'S, 2015 IND 45003. 2018 Certified Environmental Author (July II) Certified Company CHIL Management System

# RESULTS OF MARINE WATER [M7 EAST PORT N 22°47'120" E 069°47'110"]

SR.	TEST	UNIT	Oci	t-24	Νον	/-24	Dec	:-24	Jan	n-25	Feb	-25	Ma	r-25	TEST METHOD
NO.	PARAMETERS		SURFACE	BOTTOM											
1.	рН		8.05	7.86	8.17	7.98	7.98	7.86	8.26	8.04	8.18	8.06	8.24	8.11	IS 3025(Part 11):2022
2.	Temperature	°C	29.9	29.8	29.8	29.7	29.7	29.6	29.6	29.5	29.7	29.6	29.6	29.5	IS 3025(Part 9):2023
3.	Total Suspended Solids	mg/L	118	90	108	94	114	98	109	86	120	96	118	99	APHA 24th Ed.,2023,2540- D
4.	BOD (3 Days @ 27°C)	mg/L	2.8	BDL(MDL: 1.0)	2.9	BDL(MDL: 1.0)	3	BDL(MDL: 1.0)	3.2	BDL(MDL: 1.0)	2.8	BDL(MDL: 1.0)	2.8	BDL(MDL: 1.0)	IS 3025(Part 44):2023
5.	Dissolved Oxygen	mg/L	7.04	6.73	6.9	6.8	6.82	6.72	6.65	6.55	6.81	6.71	6.66	6.57	APHA 24th Ed.2023,4500-O, B
6.	Salinity	ppt	35.72	36.47	35.64	36.25	35.76	36.35	35.82	36.44	35.74	36.48	35.65	36.49	By Calculation
7.	Oil & Grease	mg/L	BDL(MDL: 2.0)	IS 3025(Part 39):2021											
8.	Nitrate as NO <sub>3</sub>	µmol/L	3.06	2.74	3.23	2.59	3.06	2.9	2.74	2.42	3.23	3.06	3.55	3.23	APHA 24th Ed.2023,4500 NO3-B
9.	Nitrite as NO <sub>2</sub>	µmol/L	0.348	0.326	0.293	0.259	0.283	0.261	0.326	0.304	0.348	0.326	0.391	0.37	APHA 24th Ed.2023,4500NO <sub>2</sub> B
10.	Ammonical Nitrogen as NH <sub>3</sub>	µmol/L	3.85	3.74	3.97	3.84	3.64	3.59	3.9	3.8	4.16	4.06	3.95	3.9	APHA 24th Ed.2023,4500- NH3 B
11.	Phosphates as PO₄	µmol/L	1.16	BDL(MDL: 0.4)	1.16	1.05	1.16	BDL(MDL: 0.4)	1.05	BDL(MDL: 0.4)	1.16	BDL(MDL: 0.4)	1.05	BDL(MDL: 0.4)	APHA 24th Ed.2023,4500-P, D
12.	Total Nitrogen	µmol/L	7.258	6.806	7.493	6.689	6.983	6.751	6.966	6.524	7.738	7.446	7.891	7.5	APHA 24th Ed.2023,4500 NH3 - B
13.	Petroleum Hydrocarbon	μg/L	ND	APHA 24th ED.2023,5520 F											
14.	Total Dissolved Solids	mg/L	35470	36240	35410	36320	35520	36140	35850	36320	35890	36356	35924	36380	IS 3025(Part 16):2023
15.	COD	mg/L	20.2	16.2	12.1	8.1	16	12	20.1	16.1	24	20	20.4	16.3	IS 3025(Part 58):2023



Multifield, Recog, Environmental Laboratory under The EPA, 1986 (03.04.3021 to 29.03.2028)

NAM UNDARC ETRES 201275 According Tealing Laborstory (TC-L1041) (33.01 JOJI In JJ.09 2024)

CET-MART ACCORDED DA & DW Consultant Organisation

UPCB Recognized

INCOMENTATION INCOMENTATION IN CONTRACTOR Environmental Autitor (Luh-II) Certified Company CHI, Management System

#### RESULTS OF MARINE WATER [M7 EAST PORT N 22°47'120" E 069°47'110"]

SR.	TEST	UNIT	Oct	-24	Νο	/-24	Dec	:-24	Jan	-25	Feb	-25	Mai	r-25	TEST METHOD
NO.	PARAMET		SURFAC	BOTTO											
	ERS		E	М	E	М	E	M	E	М	E	M	E	M	
Α									Phytopl	ankton					
1.	Chloroph yll	mg/m <sup>3</sup>	3.06	2.7	3.07	2.6	3.08	2.7	3.07	2.6	3.06	2.7	3.07	2.6	APHA (24th Ed. 2023)10200A-G
2.	Phaeophy tin	mg/m <sup>3</sup>	2.7	1.77	2.6	1.78	2.7	1.77	2.6	1.78	2.7	1.77	2.6	1.76	APHA (24th Ed. 2023)10200A-G
3.	Cell Count	No. x 10³/L	91	121	92	122	91	121	92	122	91	123	92	122	APHA (24th Ed. 2023)10200A-G
4	Name of		Nitzschi	Thalassi	Nitzschi	Rhizosol	Nitzschi	Rhizosol	Diplone	Coscino	Diplone	Coscino	Diplone	Coscino	APHA (24th Ed.
	Group		а	othrix	а	enia	а	enia	is	discus	is	discus	is	discus	2023)10200A-G
	Number		Pinnula	Surirell	Pinnula	Surirell	Odentel	Surirell	Rhizosol	Diplonei	Rhizosol	Diplonei	Rhizosol	Diplonei	
	and name		ria	а	ria	а	la	а	enia	s	enia	s	enia	s	
	of group		Odontel	Navicul	Dinoph	Navicul	Dinoph	Navicul	Nitzschi	Rhizosol	Nitzschi	Rhizosol	Nitzschi	Rhizosol	
	species of		la	а	ysis	а	ysis	а	а	enia	а	enia	а	enia	
	each		Dinoph	Thallass	Pleurosi	Thalassi	Pleurosi	Thalassi	Thalassi	Dinoph	Thalassi	Dinoph	Thalassi	Dinoph	
	group		ysis	iosira	gma	onema	gma	onema	othrix	ysis	othrix	ysis	othrix	ysis	
			Surirell	Skeleto	Surirell	Skeleto	Cyclotel	Skeleto	Pleurosi	Thalassi	Pleurosi	Thalassi	Cyclotel	Thalassi	
			а	пета	а	пета	la	пета	gma	onema	gma	onema	la	onema	

В					Zoopla	nkton			
1	Abudance (Populati on)	noX10 3/ 100 m3	41	44	43	42	41	42	APHA (24rd Ed. 2023)10200 G
2	Name of Group		Nitzschia	Nitzschia	Egg(Fish and Shrimps)	Egg(Fish and Shrimps)	Egg(Fish and Shrimps)	Egg(Fish and Shrimps)	
	Number		Pinnularia	Pinnularia	Coscinodiscus	Oikoplura	Oikoplura	Oikoplura	
	and name		Odontella	Odontella	Odontella	Copepods nauplii	Copepods nauplii	Copepods nauplii	
	of group		Dinophysis	Dinophysis	Dinophysis	Crustacean	Crustacean	Crustacean	
	species of each group		Surirella	Surirella	Bivalve Larvae	Bivalve Larvae	Bivalve Larvae	Bivalve Larvae	
3	Total Biomass	ml/10 0 m <sup>3</sup>	16.58	16.57	16.58	16.57	16.58	16.59	



MolEPhCC Recog Environmental Laboratory under The EPA, 1348 [03.04.3023 to 29.03.2028]

NAM PROVIDE AVERSIDED Accordinal Tealing Laborstory (TC-L1041) (33.01 JOJI In JJ.09 2024)

CET-MART ACCORDED DA & DW Consultant Organisation

UPCB Recognized

INCOMENTATION INCOMENTATION IN CONTRACTOR Environmental Auditor (Sch-II) Certified Company CHIL Management System

#### RESULTS OF MARINE WATER [M7 EAST PORT N 22°47'120" E 069°47'110"]

SR. NO	TEST PARAMETER	UNIT	Oct-	24	Nov-2	4	Dec-24		Jan-25		Feb-25	M	ar-25	TEST METHOD
•	S		SURFACE	BOTTOM	SURFACE	BOTTOM	SURFACE	BOTTO	M SURFACE	BOTTOM	SURFACE	BOTTOM		
С								М	icrobiological					
1	Total Bacterial Count	CFU/ml	94	Ļ	96		98		99		98		96	APHA 24 <sup>th</sup> Ed.2023,9215 -C
2	Total Coliform	/100ml	24	L	26		27		26		27		26	APHA 24thEd.2023, 9222-B
3	E.coli	/100ml	13	}	11		12		11		12		11	IS :15185:2016
4	Enterococcus	/100ml	Abse	ent	Absen	t	Absent		Absent		Absent	Ał	osent	IS:15186:200 2
5	Salmonella	/100ml	Abse	ent	Absen	t	Absent		Absent		Absent	Ał	osent	IS:15187:201 6
6	Shigella	/100ml	Abse	ent	Absent	t	Absent		Absent		Absent	At	sent	APHA 24thEd.2023, 9260-E
7	Vibrio	/100ml	Abse	ent	Absent	t	Absent		Absent		Absent	At	sent	IS: 5887 (Part V):1976

Perel

Mr. Nilesh Patel Sr. Chemist



Mr. Nitin Tandel Technical Manager



Multility former formerselation Laboratory couler The EPA, 1948. (02.04.3023 to 29.03.2028) NAM PROVIDE AVERSIDED Accordinal Teniting Laboratory (TC-LILMEN) (33.03. JOJI In JJ.09.2024)

CET-MART ACCORDED DA & DW Consultant Organisation

UPCB Recognized

INCOMESTICATION INCOMESTICATION Environmental Author (Luk-II) Certified Company CHIL Management System

# RESULTS OF MARINE WATER [M8 RIGHT SIDE OF BOCHA CREEK N 22°45'987" E 069°43'119"]

SR.	TEST	UNIT	Oct	:-24	No	/-24	Deo	:-24	Jan	-25	Feb	o-25	Ma	r-25	TEST METHOD
NO.	PARAMETERS		SURFACE	BOTTOM											
1.	рН		8.24	8.08	8.18	8.01	8.06	7.85	8.11	7.95	8.17	7.99	8.14	7.96	IS 3025(Part 11):2022
2.	Temperature	°C	30	29.9	29.9	29.8	29.8	29.7	29.7	29.6	29.8	29.7	29.7	29.6	IS 3025(Part 9):2023
3.	Total Suspended Solids	mg/L	128	98	116	84	122	80	128	86	124	104	132	112	APHA 24th Ed.,2023,2540- D
4.	BOD (3 Days @ 27°C)	mg/L	3.4	BDL(MDL: 1.0)	3.1	BDL(MDL: 1.0)	3.2	BDL(MDL: 1.0)	3.1	BDL(MDL: 1.0)	2.9	BDL(MDL: 1.0)	2.6	BDL(MDL: 1.0)	IS 3025(Part 44):2023
5.	Dissolved Oxygen	mg/L	7.04	6.84	6.9	6.8	6.82	6.72	6.85	6.65	6.91	6.71	6.76	6.57	APHA 24th Ed.2023,4500-O, B
6.	Salinity	ppt	35.55	36.62	35.62	36.74	35.74	36.82	35.83	36.94	35.75	36.97	35.78	37.02	By Calculation
7.	Oil & Grease	mg/L	BDL(MDL: 2.0)	IS 3025(Part 39):2021											
8.	Nitrate as NO <sub>3</sub>	µmol/L	3.23	2.9	3.02	2.59	2.74	2.42	3.06	2.9	2.9	2.58	3.23	3.06	APHA 24th Ed.2023,4500 NO3-
9.	Nitrite as NO <sub>2</sub>	µmol/L	0.348	0.326	0.276	0.215	0.304	0.283	0.391	0.37	0.413	0.37	0.391	0.37	APHA 24th Ed.2023,4500NO₂B
10.	Ammonical Nitrogen as NH <sub>3</sub>	µmol/L	3.95	3.8	3.79	3.36	3.8	3.74	3.9	3.74	4.11	4.01	4.16	4.06	APHA 24th Ed.2023,4500- NH3
11.	Phosphates as PO <sub>4</sub>	µmol/L	1.16	BDL(MDL: 0.4)	1.05	BDL(MDL: 0.4)	1.16	BDL(MDL: 0.4)	1.16	1.05	1.37	1.16	1.05	BDL(MDL: 0.4)	APHA 24th Ed.2023,4500-P, D
12.	Total Nitrogen	µmol/L	7.528	7.026	7.086	6.165	6.844	6.443	7.351	7.01	7.423	6.96	7.781	7.49	APHA 24th Ed.2023,4500 NH3 -
13.	Petroleum Hydrocarbon	μg/L	ND	APHA 24th ED.2023,5520 F											
14.	Total Dissolved Solids	mg/L	35120	36250	34830	35640	35090	35840	35420	36204	35440	36340	35390	36388	IS 3025(Part 16):2023
15.	COD	mg/L	20.2	12.1	12.1	4	16	8	20.1	12	24	16	20.4	12.3	IS 3025(Part 58):2023



Multility herog formanental Laboratory couler The EPA, 1948. (02.04.3023 to 29.03.2028) NAM UNDARC ETRES 201275 According Teniting Latentatory (TC-12.345) (33.05.2023 to 23.09.2024)

CET-MARET ACCORDING DA & DW Consultant Organisation

UPCB Recognized

INCOMESTICATION INCOMESTICATION Environmental Autiliar (Luh-II) Certified Company OHI, Management System

## RESULTS OF MARINE WATER [M8 RIGHT SIDE OF BOCHA CREEK N 22°45'987" E 069°43'119"]

SR.	TEST	UNIT	Oct	:-24	No	/-24	Dec	:-24	Jan	-25	Feb	-25	Ma	r-25	TEST METHOD
NO.	PARAMET		SURFAC	BOTTO	SURFAC	BOTTO	SURFAC	BOTTO	SURFAC	BOTTO	SURFAC	BOTTO	SURFAC	BOTTO	
	ERS		E	М	E	М	E	М	E	М	E	М	E	М	
Α									Phytop	ankton					
1.	Chloroph yll	mg/m³	3.3	3.12	3.2	3.14	3.1	3.12	3.2	3.11	3.1	3.12	3.2	3.11	APHA (24th Ed. 2023)10200A-G
2.	Phaeophy tin	mg/m³	1.7	1.6	1.8	1.38	1.7	1.8	1.6	1.7	1.7	1.6	1.6	1.7	APHA (24th Ed. 2023)10200A-G
3.	Cell Count	No. x 10³/L	114	107	113	109	114	107	113	106	112	107	113	106	APHA (24th Ed. 2023)10200A-G
4	Name of Group		Odentel la	Cyclotel la	Odentel la	Cyclotel la	Odentel Ia	Cyclotel la	Nitzschi a	Diplonei s	Nitzschi a	Diplonei s	Nitzschi a	Diplonei s	APHA (24th Ed. 2023)10200A-G
	Number and name of group		Rhizosol enia	Pinnula ria	Rhizosol enia	Pinnula ria	Rhizosol enia	Pinnula ria	Gramm atophor a	Rhizosol enia	Gramm atophor a	Rhizosol enia	Gramm atophor a	Rhizosol enia	
	species of each		Coscino discus	Skeleto nema	Coscino discus	Skeleto nema	Coscino discus	Skeleto nema	Diplone is	Nitzschi a	Diplone is	Nitzschi a	Diplone is	Nitzschi a	
	group		Gramm atophor a	Thallass iosira	Gramm atophor a	Thallass iosira	Gramm atophor a	Thallass iosira	Thalassi othrix	Cyclotel Ia	Thalassi othrix	Cyclotel Ia	Thalassi othrix	Gramm atophor a	
			Thallass iosira	Thalassi onema	Thallass iosira	Thalassi onema	Thallass iosira	Thalassi onema	Pleurosi gma	Pleurosi gma	Pleurosi gma	Pleurosi gma	Pleurosi gma	Pleurosi gma	
В								Zoopla	nkton						
1	Abudance (Populati on)	noX10 3/ 100 m3	3	2	3	1	3	2		1	3	2	3	0	APHA (24rd Ed. 2023)10200 G
2	Name of		Coscin	odiscus	Coscin	odiscus	Odor	ntella	Oiko	plura	Oiko	plura	Oiko	plura	
	Group Number		Diplo	oneis	Egg(Fi Shrii	sh and mps)		sh and mps)	Сорерос	ls nauplii	Сорерос	ls nauplii		sh and mps)	
	and name		Rhizos	olenia	Rhizos	olenia	Rhizos	olenia	Crustace	an Larvae	Crustace	an Larvae	Crustace	an Larvae	
	of group		Dinop	ohysis	Bivalve	Larvae	Bivalve	Larvae	Crust	acean	Crust	acean	Crust	acean	
	species of each group		Thalass	ionema	Thalass	ionema	Thalass	ionema	Bivalve	Larvae	Bivalve	Larvae	Bivalve	Larvae	
3	Total Biomass	ml/10 0 m <sup>3</sup>	14	.77	14	.76	14	.77	14	.76	14	.77	14	.78	



Multifield, forcing, Environmental Laboratory under The EPA, 1988 (03.04.3/021 to 29.03.2028)

NAM COUNTER AND DECK ACCORDING Tealing Laborstory (TC-L1041) (33.01 JOJI In JJ.09 2024)

CET-MART ACCORDED DA & DW Consultant Organisation

UPCB Recognized

INCOMENTATION INCOMENTATION IN CONTRACTOR Environmental Auditor (Sch-II) Certified Company CHIL Management System

## RESULTS OF MARINE WATER [M8 RIGHT SIDE OF BOCHA CREEK N 22°45'987" E 069°43'119"]

SR. NO	TEST PARAMETER	UNIT	Oct-	24	Nov-24	4	Dec-24		Jan-25	1	eb-25	M	ar-25	TEST METHOD
•	S		SURFACE	BOTTOM	SURFACE	BOTTOM	SURFACE	BOTTON	<b>SURFACE</b>	BOTTOM	SURFACE	BOTTOM		
С								Mi	crobiological					
1	Total	CFU/ml												APHA 24 <sup>th</sup>
	Bacterial		92		94		10		11		12		16	Ed.2023,9215
	Count													-C
2	Total	/100ml												APHA
	Coliform		12		13		14		13		12		14	24thEd.2023,
														9222-В
3	E.coli	/100ml	11		12		11		10		11		11	IS
					12				10					:15185:2016
4	Enterococcus	/100ml	6		5		6		5		6		5	IS:15186:200
			0		J		U		5		0		5	2
5	Salmonella	/100ml	Abse	nt	Absen		Absent		Absent		Absent	A	bsent	IS:15187:201
			Abse	int	Absen									6
6	Shigella	/100ml					Absent		Absent		Absent	At	osent	APHA
			Abse	nt	Absent	t 🛛								24thEd.2023,
														9260-E
7	Vibrio	/100ml	Abse	nt	Absent		Absent		Absent		Absent	At	osent	IS: 5887 (Part
			Abse	iii iii	Absent	•								V):1976

Perel

Mr. Nilesh Patel Sr. Chemist



Mr. Nitin Tandel **Technical Manager** 



Multility former formerselation Laboratory couler The EPA, 1948. (02.04.3023 to 29.03.2028)

Tealing Laboratory CTC-13.9451 133.01. JOJT IN J.J. 09.20243

CET-MARET ACCORDING DA & DW Consultant Organisation

UPCB Recognized

Environmental Author (July II) Certified Company CHIL Management System

INCOMESTICATION INCOMESTICATION

## RESULTS OF SEDIMENT ANALYSIS [M8 RIGHT SIDE OF BOCHA CREEK N 22°45'987" E 069°43'119"]

SR.	TEST PARAMETERS	UNIT	Oct-24	Nov-24	Dec-24	Jan-25	Feb-25	Mar-25	TEST METHOD
NO.			SEDIMENT	SEDIMENT	SEDIMENT	SEDIMENT	SEDIMENT	SEDIMENT	ſ I
1.	Organic Matter	%	0.51	0.48	0.52	0.46	0.51	0.56	IS: 2720 (Part 22):1972
2.	Phosphorus as P	µg/g	578.6	602.4	610.8	598.4	618.4	620.3	IS: 10158 :1982, Method B
3.	Texture		Sandy	Sandy	Sandy	Sandy	Sandy	Sandy	Lab SOP No. UERL/CHM/LTM/108
4.	Petroleum Hydrocarbon	µg/g	N.D.	N.D.	N.D.	N.D.	N.D.	N.D.	APHA 24th Ed.2023,5520 F
5.0	Heavy Metals		-	· · · · · · · · · · · · · · · · · · ·		-		-	
5.1	Aluminum as Al	%	4.12	4.15	4.09	4.12	4.1	4.11	IS3025(Part 55):2003
5.2	Total Chromium as Cr+3	µg/g	138.5	132.2	138.4	146.2	134.6	142.3	EPA 3050B/7000B (Extraction &Analytical Method):2007
5.3	Manganese as Mn	µg/g	602.5	594.2	576.2	608.4	588.5	602.8	EPA 3050B/7000B (Extraction &Analytical Method):2007
5.4	Iron as Fe	%	4.11	3.89	3.48	3.69	3.88	4.03	EPA 3050B/7000B (Extraction &Analytical Method):2007
5.5	Nickel as Ni	µg/g	44.6	42.2	38.9	42.2	44.6	45	EPA 3050B/7000B (Extraction &Analytical Method):2007
5.6	Copper as Cu	µg/g	54.2	52.4	49.9	45.8	48.9	48.1	EPA 3050B/7000B (Extraction &Analytical Method):2007
5.7	Zinc as Zn	µg/g	134	124.2	120.3	115.2	124.3	116.3	EPA 3050B/7000B (Extraction &Analytical Method):2007
5.8	Lead as Pb	µg/g	2.38	2.12	2.09	2.14	2.16	1.95	EPA 3050B/7000B (Extraction &Analytical Method):2007
5.9	Mercury as Hg	µg/g	BDL(MDL:0.05)	BDL(MDL:0.05)	BDL(MDL:0.05)	BDL(MDL:0.05)	BDL(MDL:0.05)	BDL(MDL:0.05)	EPA 7471B (Extraction & Analytical Method) :2007



Multility brong Environmental Laboratory couler The EPA, 1948. (02.04.3023 to 29.03.2028) NAM PROVIDE AVERSIDED Accordinal Tenitry Laboratory CTC-12.0453 133.01. JOJT IN J.J. 09.20243

CET-MART ACCORDED DA & DW Consultant Organisation

UPCB Recognized

INCOMENTATION INCOMENTATION IN CONTRACTOR Environmental Author (Sch-II) Certified Company CHI, Management System

#### RESULTS OF SEDIMENT ANALYSIS [M8 RIGHT SIDE OF BOCHA CREEK N 22°45'987" E 069°43'119"]

SR.	TEST	UNIT	Oct-24	Nov-24	Dec-24	Jan-25	Feb-25	Mar-25	TEST METHOD
NO.	PARAMETERS		SEDIMENT	SEDIMENT	SEDIMENT	SEDIMENT	SEDIMENT	SEDIMENT	
D						Benthic Organism	ıs		
1	Macrobenthos		Polychates	Gastropods	Gastropods	Polychates	Polychates	Polychates	APHA (24th Ed.
			Decapods Larvae	Decapods Larvae	Decapods Larvae	Amphipods	Amphipods	Amphipods	2023)10500
			Isopods	Isopods	Isopods	Isopods	Isopods	Sipunculids	-
			Sipunculids	Sipunculids	Sipunculids	Sipunculids	Herpectacoids	Herpectacoids	
2	MeioBenthos		Herpectacoids	Herpectacoids	Herpectacoids	Foraminiferan	Foraminiferan	Foraminiferan	
			Turbellarians	Turbellarians	Turbellarians	Turbellarians	Turbellarians	Turbellarians	
3	Population	no/m <sup>2</sup>	365	364	366	367	368	367	

Perer

Mr. Nilesh Patel Sr. Chemist



Mr. Nitin Tandel **Technical Manager** 



Multifield, Recog, Environmental Laboratory under The EPA, 1986 (03.04.3021 to 29.03.2028)

NAM PROVIDE AVERSIDED Accordinal Tealing Laborstory (TC-L1041) (33.01 JOJI In JJ.09 2024)

CET-MART ACCORDED DA & DW Consultant Organisation

UPCB Recognized

INCOMESTICATION INCOMESTICATION Environmental Autitor (Lub-II) Certified Company OHI, Management System

# RESULTS OF MARINE WATER [M11 MPT T1 JETTY N 22°42'278" E 069°43'450"]

SR.	TEST	UNIT	Oct	:-24	No	/-24	Deo	c-24	Jan	n-25	Feb	-25	Ma	r-25	TEST METHOD
NO.	PARAMETERS		SURFACE	BOTTOM											
1.	рН		8.17	7.99	8.24	8.04	8.33	8.12	8.34	8.06	8.27	8.11	8.21	8.02	IS 3025 (Part 11):2022
2.	Temperature	°C	29.9	29.8	29.8	29.7	29.7	29.6	29.6	29.5	29.7	29.6	29.8	29.7	IS 3025 (Part 9):2023
3.	Total Suspended Solids	mg/L	136	120	132	114	144	128	126	102	122	110	118	104	APHA 24th Ed.,2023,2540- D
4.	BOD (3 Days @ 27°C)	mg/L	2.6	BDL(MDL: 1.0)	2.8	BDL(MDL: 1.0)	3.4	BDL(MDL: 1.0)	3.2	BDL(MDL: 1.0)	3.1	BDL(MDL: 1.0)	3.2	BDL(MDL: 1.0)	IS 3025 (Part 44):2023
5.	Dissolved Oxygen	mg/L	6.94	6.73	6.8	6.7	6.72	6.62	6.55	6.45	6.6	6.5	6.47	6.37	APHA 24th Ed.2023,4500-O, B
6.	Salinity	ppt	35.75	36.81	35.81	36.74	36.08	37.2	36.14	37.35	36.21	37.12	36.34	37.14	By Calculation
7.	Oil & Grease	mg/L	BDL(MDL: 2.0)	IS 3025 (Part 39):2021											
8.	Nitrate as NO <sub>3</sub>	µmol/L	3.39	3.06	3.36	2.8	3.23	3.06	3.71	3.55	3.55	3.23	3.39	3.23	APHA 24th Ed. 2023,4500 NO3-B
9.	Nitrite as NO <sub>2</sub>	µmol/L	0.283	0.261	0.328	0.276	0.326	0.283	0.456	0.435	0.435	0.413	0.413	0.391	APHA 24th Ed.2023,4500NO <sub>2</sub> B
10.	Ammonical Nitrogen as NH <sub>3</sub>	µmol/L	3.8	3.69	3.62	3.32	3.69	3.64	4.01	3.9	4.27	4.16	4.27	4.11	APHA 24th Ed. 2023,4500- NH3 B
11.	Phosphates as PO <sub>4</sub>	µmol/L	BDL(MDL: 0.4)	BDL(MDL: 0.4)	1.26	1.16	1.05	BDL(MDL: 0.4)	1.58	1.37	1.16	BDL(MDL: 0.4)	1.16	1.05	APHA 24th Ed.2023,4500-P, D
12.	Total Nitrogen	µmol/L	7.473	7.011	7.308	6.396	7.246	6.983	8.176	7.885	8.255	7.803	8.073	7.731	APHA 24th Ed. 2023,4500 NH3 - B
13.	Petroleum Hydrocarbon	μg/L	ND	APHA 24th ED.2023,5520 F											
14.	Total Dissolved Solids	mg/L	35460	36710	35190	35960	35210	35850	35490	36310	35410	36280	35480	36310	IS 3025(Part 16):2023
15.	COD	mg/L	20.2	16.2	12.1	8.1	16	12	20.1	16.1	24	20	20.4	16.3	IS 3025(Part 58):2023



Multifield, Recog, Environmental Laboratory under The EPA, 1986 (03.04.3021 to 29.03.2028)

NAM PROVIDE AVERSIDED Accordinal Tealing Laborstory (TC-L1041) (33.01 JOJI In JJ.09 2024)

CET-MART ACCORDED DA & DW Consultant Organisation

UPCB Recognized

INCOMESTICATION INCOMESTICATION Environmental Author (July II) Certified Company CHIL Management System

# RESULTS OF MARINE WATER [M11 MPT T1 JETTY N 22°42'278" E 069°43'450"]

SR.	TEST	UNIT	Oct	-24	Nov	/-24	Dec	:-24	Jan	-25	Feb	-25	Mai	r-25	TEST METHOD
NO.	PARAMET		SURFAC	BOTTO	SURFAC	BOTTO	SURFAC	BOTTO	SURFAC	BOTTO	SURFAC	BOTTO	SURFAC	BOTTO	
	ERS		E	М	E	М	E	М	E	М	E	М	E	М	
Α									Phytopl	ankton					
1.	Chloroph yll	mg/m <sup>3</sup>	2.8	2.7	2.7	2.6	2.6	2.7	2.5	2.6	2.6	2.7	2.7	2.8	APHA (24th Ed. 2023)10200A-G
2.	Phaeophy tin	mg/m <sup>3</sup>	2.6	1.5	2.7	1.6	2.5	1.5	2.4	1.4	2.3	1.3	2.4	1.2	APHA (24th Ed. 2023)10200A-G
3.	Cell Count	No. x 10³/L	131	119	132	120	133	122	132	121	131	122	132	123	APHA (24th Ed. 2023)10200A-G
4	Name of		Dinoph	Navicul	Odentel	Cyclotel	Cyclotel	Surirell	Odentel	Nitzschi	Odentel	Nitzschi	Odentel	Nitzschi	APHA (24th Ed.
	Group		ysis	а	la	la	la	а	la	а	la	а	la	a	2023)10200A-G
	Number		Pinnula	Skeleto	Rhizosol	Pinnula	Pinnula	Skeleto	Rhizosol	Pinnula	Rhizosol	Pinnula	Rhizosol	Pinnula	
	and name		ria	nema	enia	ria	ria	nema	enia	ria	enia	ria	enia	ria	
	of group		Thalassi	Rhizosol	Coscino	Skeleto	Thalassi	Rhizosol	Coscino	Odontel	Coscino	Odontel	Coscino	Odontel	
	species of		othrix	enia	discus	пета	othrix	enia	discus	la	discus	la	discus	la	
	each group		Gramm atophor	Dinoph	Gramm atophor	Thallass	Rhizosol	Cyclotel	Gramm atophor	Dinoph	Gramm atophor	Dinoph	Pleurosi	Dinoph	
			a	ysis	a	iosira	enia	la	a	ysis	a	ysis	gma	ysis	
			Ceratiu	Thalassi	Thallass	Thalassi	Ceratiu	Thalassi	Thallass	Surirell	Thallass	Surirell	Thallass	Surirell	
			m	onema	iosira	onema	m	onema	iosira	а	iosira	а	iosira	а	

В					Zoopla	nkton			
1	Abudance (Populati on)	noX10 3/ 100 m3	35	34	33	32	33	31	APHA (24rd Ed. 2023)10200 G
2	Name of		Diploneis	Diploneis	Diploneis	Decapoda	Decapoda	Decapoda	
	Group		Rhizosolenia	Rhizosolenia	Rhizosolenia	Copepods	Copepods	Oikoplura	
	Number and name of group		Nitzschia	Nitzschia	Nitzschia	Crustacean Larvae	Crustacean Larvae	Crustacean Larvae	
	species of		Thalassiothrix	Coscinodiscus	Coscinodiscus	Crustacean	Crustacean	Bivalve Larvae	
	each group		Pleurosigma	Pleurosigma	Pleurosigma	Oikoplura	Oikoplura	Oikoplura	
3	Total Biomass	ml/10 0 m <sup>3</sup>	15.24	15.23	15.22	15.21	15.22	15.21	



Multifield, forcing, Environmental Laboratory under The EPA, 1988 (03.04.3/021 to 29.03.2028)

NAM COUNTER AND DECK ACCORDING Tealing Laborstory (TC-L1041) (33.01 JOJI In JJ.09 2024)

CET-MART ACCORDED DA & DW Consultant Organisation

UPCB Recognized

INCOMENTATION INCOMENTATION IN CONTRACTOR Environmental Auditor (Sch-II) Certified Company CHIL Management System

## RESULTS OF MARINE WATER [M11 MPT T1 JETTY N 22°42'278" E 069°43'450"]

SR. NO	TEST PARAMETER	UNIT	Oct-	24	Nov-24	4	Dec-24		Jan-25	l	eb-25	М	ar-25	TEST METHOD
•	S		SURFACE	BOTTOM	SURFACE	BOTTOM	SURFACE	BOTTON	1 SURFACE	BOTTOM	SURFACE	BOTTOM		
С								Mi	crobiological					
1	Total	CFU/ml												APHA 24 <sup>th</sup>
	Bacterial		232	2	234		236		235		234		234	Ed.2023,9215
	Count													-C
2	Total	/100ml												APHA
	Coliform		42		41		42		41		42		41	24thEd.2023,
														9222-В
3	E.coli	/100ml	30		33		34		33		32		31	IS
			30		55		34		33		52		51	:15185:2016
4	Enterococcus	/100ml	12		11		12		11		12		11	IS:15186:200
														2
5	Salmonella	/100ml	Abse	nt	Absent	.	Absent		Absent		Absent	A	bsent	IS:15187:201
			Abse		Absen	•								6
6	Shigella	/100ml					Absent		Absent		Absent	Α	bsent	APHA
			Abse	nt	Absent	:								24thEd.2023,
														9260-E
7	Vibrio	/100ml	Abse	nt	Absent		Absent		Absent		Absent	A	bsent	IS: 5887 (Part
			Ause		Ausein									V):1976

Perel

Mr. Nilesh Patel Sr. Chemist



Mr. Nitin Tandel **Technical Manager** 



Multifield, Recog, Environmental Laboratory under The EPA, 1986 (03.04.3021 to 29.03.2028)

NAM PROVIDE AVERSIDED Accordinal Tealing Laboratory (TC-12.1651) (32.03.3037 to 33.09.2024)

CET-MARET ACCORDING DA & DW Consultant Organisation

UPCB Recognized

IND DOD'S, 2015 IND 45003. 2018 Certified Environmental Autitor (Lub-II) Certified Company OHI, Management System

				<u>RE</u>	<u>SULTS OF</u>	MARINE	WATER [I	M12 SPM	N 22°40'9	38" E 069	° <b>39'191</b> "]				
SR.	TEST	UNIT	Oct	t-24	Nov	v-24	Deo	:-24	Jan	-25	Feb	-25	Ma	r-25	TEST METHOD
NO.	PARAMETERS		SURFACE	BOTTOM	SURFACE	BOTTOM	SURFACE	BOTTOM	SURFACE	BOTTOM	SURFACE	BOTTOM	SURFACE	BOTTOM	
1.	рН		8.21	8.03	8.12	7.95	8.26	8.09	8.21	8.05	8.24	8.08	8.19	8.04	IS 3025 (Part 11):2022
2.	Temperature	°C	30	29.9	29.8	29.7	29.7	29.6	29.6	29.5	29.7	29.6	29.8	29.7	IS 3025 (Part 9):2023
3.	Total Suspended Solids	mg/L	122	90	110	88	114	90	138	110	132	118	126	104	APHA 24th Ed.,2023,2540- D
4.	BOD (3 Days @ 27°C)	mg/L	2.7	BDL(MDL :1.0)	3.1	BDL(MDL :1.0)	2.9	BDL(MDL :1.0)	2.8	BDL(MDL :1.0)	2.9	BDL(MDL :1.0)	3.2	BDL(MDL :1.0)	IS 3025 (Part 44):2023
5.	Dissolved Oxygen	mg/L	7.04	6.84	6.9	6.8	6.82	6.72	6.75	6.65	6.81	6.71	6.66	6.57	APHA 24th Ed.2023,4500-O, B
6.	Salinity	ppt	35.72	36.58	35.62	36.54	35.94	36.82	36.08	37.21	36.14	37.02	36.25	37.14	By Calculation
7.	Oil & Grease	mg/L	BDL(MDL :2.0)	BDL(MDL :2.0)	BDL(MDL :2.0)	BDL(MDL :2.0)	IS 3025 (Part 39):2021								
8.	Nitrate as NO <sub>3</sub>	µmol/L	2.74	2.42	3.45	2.8	3.39	3.23	3.55	3.39	3.87	3.71	3.71	3.55	APHA 24th Ed. 2023,4500 NO3-B
9.	Nitrite as NO <sub>2</sub>	µmol/L	0.413	0.37	0.345	0.276	0.348	0.326	0.413	0.37	0.478	0.456	0.37	0.348	APHA 24th Ed.2023,4500NO <sub>2</sub> B
10.	Ammonical Nitrogen as NH <sub>3</sub>	µmol/L	3.9	3.8	3.28	3.1	3.59	3.53	4.06	3.9	4.27	4.16	4.22	4.16	APHA 24th Ed. 2023,4500- NH3 B
11.	Phosphates as PO <sub>4</sub>	µmol/L	1.37	1.16	1.16	1.05	1.26	1.16	1.26	BDL(MDL :0.4)	1.58	1.47	1.47	1.37	APHA 24th Ed.2023,4500-P, D
12.	Total Nitrogen	µmol/L	7.053	6.59	7.075	6.176	7.328	7.086	8.023	7.66	8.618	8.326	8.3	8.058	APHA 24th Ed. 2023,4500 NH3 - B
13.	Petroleum Hydrocarbon	µg/L	ND	ND	ND	ND	APHA 24th ED.2023,5520 F								
14.	Total Dissolved Solids	mg/L	35460	36140	35510	36140	35430	36100	35760	36420	35680	36450	35720	36520	IS 3025(Part 16):2023
15.	COD	mg/L	24.3	20.2	16.1	12.1	20	16	24.1	20.1	28	24	24.5	20.4	IS 3025(Part 58):2023



Multifield, Recog, Environmental Laboratory under The EPA, 1986 (03.04.3021 to 29.03.2028)

NAM UNDARC ETRES 201275 According Tealing Laborstory (TC-L1041) (33.01 JOJI In JJ.09 2024)

CET-MARET ACCORDING DA & DW Consultant Organisation

RESULTS OF MARINE WATER [M12 SPM N 22°40'938" E 069°39'191"]

UPCB Recognized

INCOMENTATION INCOMENTATION IN CONTRACTOR

Environmental Author (July II) Certified Company CHIL Management System

SR.	TEST	UNIT	Oct	:-24	No	/-24	Dec	:-24	Jan	-25	Feb	-25	Mai	r-25	TEST METHOD
NO.	PARAMET		SURFAC	BOTTO	SURFAC	BOTTO	SURFAC	BOTTO	SURFAC	BOTTO	SURFAC	BOTTO	SURFAC	BOTTO	
	ERS		E	М	E	М	E	М	E	М	E	М	E	М	
Α								Phytoplankton							
1.	Chloroph yll	mg/m³	2.2	2.3	2.3	2.2	2.4	2.1	2.3	2.1	2.2	2.2	2.1	2.1	APHA (24th Ed. 2023)10200A-G
2.	Phaeophy tin	mg/m³	1.16	1.48	1.17	1.47	1.18	1.46	1.17	1.47	1.18	1.48	1.19	1.49	APHA (24th Ed. 2023)10200A-G
3.	Cell Count	No. x 10³/L	78	133	77	132	76	131	77	132	78	131	77	132	APHA (24th Ed. 2023)10200A-G
4	Name of Group		Ceratiu m	Melosir a	Ceratiu m	Rhizosol enia	Surirell a	Rhizosol enia	Skeleto nema	Odentel Ia	Skeleto nema	Odentel Ia	Skeleto nema	Odentel Ia	APHA (24th Ed. 2023)10200A-G
	Number and name of group		Pinnula ria	Dinoph ysis	Pinnula ria	Dinoph ysis	Pinnula ria	Dinoph ysis	Gramm atophor a	Rhizosol enia	Gramm atophor a	Rhizosol enia	Gramm atophor a	Rhizosol enia	
	species of each group		Odontel la	Skeleto nema	Odontel la	Skeleto nema	Gramm atophor a	Skeleto nema	Nitzschi a	Coscino discus	Nitzschi a	Coscino discus	Nitzschi a	Coscino discus	
			Thalassi othrix	Thallass iosira	Thalassi othrix	Thallass iosira	Thalassi othrix	Thallass iosira	Thalassi othrix	Gramm atophor a	Thalassi othrix	Gramm atophor a	Coscino discus	Pinnula ria	
			Thallass	Thalassi	Thallass	Melosir	Rhizosol	Melosir	Pleurosi	Thallass	Pleurosi	Thallass	Pleurosi	Thallass	
			iosira	onema	iosira	а	enia	а	gma	iosira	gma	iosira	gma	iosira	
В								Zooplankton							
1	Abudance (Populati on)	noX10 3/ 100 m3	7:	2	7	3	7	2	7	'1	7	2	7	'1	APHA (24rd Ed. 2023)10200 G
2	Name of		Nitzs	chia	Nitzs	chia	Nitzs	schia	Соре	pods	Соре	pods	Соре	epods	
	Group		Gramma	tophora	Gramma	tophora	Gramma	ıtophora	Oiko	plura	Oiko	plura	Oiko	plura	
	Number and name		Diploneis		Diplo	oneis	Egg(Fi Shrii			acean vae	Crust Lar	acean vae		acean vae	
	of group species of		Thalassiothrix		Thalass	iothrix	Thalass	siothrix	Crust	acean	Crust	acean	Crustacean		
	each group	each Pleurosigma		Pleuro	Pleurosigma Pleuros		eurosigma Bivalve Larvae		Larvae	Bivalve Larvae		Egg(Fish and Shrimps)			
3	Total Biomass	ml/10 0 m <sup>3</sup>	14.	56	14.	57	14	.58	14	.57	14	.56	14	.57	



Multility Recog Environmental Laboratory under The EPA, 1988. (03.04.3021 to 29.03.2028)

7

Vibrio

NAME DROUGH & YORK-201075 Accordinate Ten/org Laboratory CTC-12.0403 133.01. JOJT IN J.J. 09.20243

CET-MARET ACCORDING DA & DW

Consultant Organization

**RESULTS OF MARINE WATER [M12 SPM N 22°40'938" E 069°39'191"]** 

UPCB Recognized Revenues and all Associate Clubs in

Absent

CHEE Management System

2545 (906) 31 (80) 5 150 45001 (DDDE Contribution

IS: 5887 (Part

V):1976

SR. NO	TEST PARAMETER	UNIT	Oct-2	24	Nov-24	4	Dec-24		Jan-25	F	eb-25	Ma	ır-25	TEST METHOD
•	S		SURFACE	BOTTOM	SURFACE	BOTTOM	SURFACE	BOTTOM	SURFACE	BOTTOM	SURFACE	BOTTOM		
С								Mic	robiological					
1	Total Bacterial Count	CFU/ml	256		51		260		262		264	2	66	APHA 24 <sup>th</sup> Ed.2023,9215 -C
2	Total Coliform	/100ml	52		43		52		51		50		52	APHA 24thEd.2023, 9222-B
3	E.coli	/100ml	42		33		41		40		41		40	IS :15185:2016
4	Enterococcus	/100ml	32		Absent	:	34		33		34	:	33	IS:15186:200 2
5	Salmonella	/100ml	Abser	nt	Absen	t	Absent		Absent		Absent	Ab	sent	IS:15187:201 6
6	Shigella	/100ml	Abser	nt	Absent	t	Absent		Absent		Absent	Ab	sent	APHA 24thEd.2023, 9260-E

Perer

Absent

Absent

/100ml

Mr. Nilesh Patel Sr. Chemist



Absent

Absent

Mr. Nitin Tandel

**Technical Manager** 

Absent



Multifield: Neorog Environmental Laboratory under The EPA, 1988 (03.04.3021 to 29.03.2028)

NAM EXCLUSIO 27025-20175 Accordinal Tealing Laboratory (TC-12.1651) (32.03.3037 to 33.09.2024)

CET-MARKET AND VANDARIES ENA JR. GOM Consultanti Organization

UPCS Recognized

Environmental Autitor (Lub-II) Certified Company OHI, Management System

INCOMESTICATION INCOMESTICATION

<b>RESULTS</b>	OF ETP	OUTLET	WATER
----------------	--------	--------	-------

					LIQUID T	ERMINAL				
SR.NO.	TEST	UNIT	Oct-24	Nov-24	Dec-24	Jan-25	Feb-25	Mar-25	GPCB	TEST METHOD
	PARAMETERS		24-10-2024	25-11-2024	25-12-2024	24-01-2025	18-02-2025	06-03-2025	Limit	
1.	Colour	Pt. Co. Scale	40	50	40	40	40	40	100	IS 3025(Part 4):2021
2.	pH @ 27 ° C		7.64	7.28	7.14	7.22	7.34	7.42	6.5 to 8.5	IS 3025(Part 11):2022
3.	Temperature	⁰C	30	30	29	29	30	30.5	40	IS 3025(Part 9):2023
4.	Total Suspended Solid	mg/L	54	36	18	26	24	36	100	APHA 24th Ed.2023,2540 –D
5.	Total Dissolved Solids	mg/L	648	622	580	628	610	644	2100	APHA 24th Ed.2023,2540- C
6.	COD	mg/L	92.2	88.5	78.4	82.2	86.1	81.2	100	IS 3025(Part 58):2023
7.	BOD (3 days at 27 ºC)	mg/L	27	26	23	25	26	24	30	IS 3025(Part 44):2023
8.	Chloride (as Cl) <sup>-</sup>	mg/L	242.2	262.2	302	280	294	274.5	600	IS 3025(Part 32):1988
9.	Oil & Grease	mg/L	BDL(MDL:2.0)	BDL(MDL:2.0)	BDL(MDL:4.0)	BDL(MDL:4.0)	BDL(MDL:4.0)	BDL(MDL:4.0)	10	IS 3025(Part 39):2021
10.	Sulphate (as SO <sub>4</sub> )	mg/L	42	48	52	26	32	42	1000	IS 3025(Part 24):2022
11.	Ammonical Nitrogen	mg/L	22.2	15.6	19.8	12.1	18.6	22.4	50	IS 3025(Part 34):1988,
12.	Phenolic Compound	mg/L	BDL(MDL:0.1)	BDL(MDL:0.1)	BDL(MDL:0.1)	BDL(MDL:0.1)	BDL(MDL:0.1)	BDL(MDL:0.1)	1	IS 3025(Part 43):2022
13.	Copper as Cu	mg/L	BDL(MDL:0.05)	BDL(MDL:0.05)	BDL(MDL:0.05)	BDL(MDL:0.05)	BDL(MDL:0.05)	BDL(MDL:0.05)	3	IS 3025(Part 42):1992
14.	Lead as Pb	mg/L	BDL(MDL:0.01)	BDL(MDL:0.01)	BDL(MDL:0.01)	BDL(MDL:0.01)	BDL(MDL:0.01)	BDL(MDL:0.01)	0.1	APHA 24th Ed.2023,3111-B



Multifield, Recog, Environmental Laboratory under The EPA, 1986 (03.04.3021 to 29.03.2028)

NAM PROVIDE AVERSIDED Accordinal Ten/ting Laboratory (TC-13.345) (33.03.30378 to 33.09.2024)

CET-MART ACCORDED DA & DW Consultant Organisation

UPCB Recognized Environmental Autitor (Luh-II) Certified Company CHI, Management System

INCOMENTATION INCOMENTATION IN CONTRACTOR

SR.NO.	TEST PARAMETERS	UNIT	Oct-24	Nov-24	Dec-24	Jan-25	Feb-25	Mar-25	GPCB Limit	TEST METHOD
			24-10-2024	25-11-2024	25-12-2024	24-01-2025	18-02-2025	06-03-2025	LIIIIL	
15.	Sulphide as S	mg/L	BDL(MDL:0.05)	BDL(MDL:0.05)	BDL(MDL:0.05)	BDL(MDL:0.05)	BDL(MDL:0.05)	BDL(MDL:0.05)	2	APHA 24th Ed.2023,4500 S <sup>-2</sup> F
16.	Cadmium as Cd	mg/L	BDL(MDL:0.003)	BDL(MDL:0.003)	BDL(MDL:0.003)	BDL(MDL:0.003)	BDL(MDL:0.003)	BDL(MDL:0.003)	2	APHA 24th Ed.2023,3111-B
17.	Fluoride as F	mg/L	1.91	1.28	0.82	0.45	0.37	0.56	2	APHA 24th Ed.2023,4500 F, D
18.	Residual Chlorine	mg/L	BDL(MDL:0.1)	BDL(MDL:0.1)	BDL(MDL:0.1)	BDL(MDL:0.1)	BDL(MDL:0.1)	BDL(MDL:0.1)	0.5 Min.	APHA 24th Ed.2023,4500-Cl-G
19.	Percent Sodium	%	47.64	47.49	46.15	46.86	46.05	47.13	60	By Calculation
20.	Sodium Absorption ratio		3.20	3.2	3.3	3.4	3.1	2.9	26	By Calculation

Perel

Mr. Nilesh Patel Sr. Chemist



Mr. Nitin Tandel **Technical Manager** 



Multifield, forcing, Environmental Laboratory under The EPA, 1988 (03.04.3/021 to 29.03.2028)

NAME (1997)/101 (1992) - 201075 According Tenlorg Laboratory (TC-13.945) (33.03.3033 to 23.09.2024)

DEP MARET ACCORDING DA & DW Consultant Organisation

ILPC B Recognized

INCOMENTATION INCOMENTATION INCOMENTATION

Environmental Autiliar (Ech-II) Certified Company CHE Management System

	Results of Ambient Air Quality Monitoring											
Name	e of Location	CT3 RMU-2										
	Date of			Ра	rameter with Re	eter with Results						
Sr. No.	Monitoring	ΡΜ <sub>10</sub> μg/m <sup>3</sup>	ΡΜ <sub>2.5</sub> μg/m <sup>3</sup>	SO₂ μg/m³	NO₂ µg/m³	CO mg/m <sup>3</sup>	HC µg/m³	Benzene µg/m <sup>3</sup>				
1.	03-10-2024	73.58	29.12	23.37	26.41	1.06		NOT DETECTED				
2.	07-10-2024	77.65	30.21	24.73	27.14	1.08	4.64	NOT DETECTED				
3.	10-10-2024	80.42	31.46	25.08	29.14	1.05	4.59	NOT DETECTED				
4.	14-10-2024	83.48	34.81	25.79	30.11	1.09	4.68	NOT DETECTED				
5.	17-10-2024	85.13	35.5	26	30.84	1.12	4.74	NOT DETECTED				
6.	21-10-2024	81.32	33.98	25.63	29.37	1.16	4.81	NOT DETECTED				
7.	24-10-2024	76.59	30.43	23.25	27.51	1.13	4.72	NOT DETECTED				
8.	28-10-2024	78.65	31.52	24.36	28.49	1.1	4.86	NOT DETECTED				
9.	31-10-2024	81.26	33.54	25.31	29.16	1.11	4.76	NOT DETECTED				
10.	04-11-2024	80.73	32.15	25.53	29.37	1.08	4.71	NOT DETECTED				
11.	07-11-2024	83.15	34.82	26.48	30.52	1.14	4.86	NOT DETECTED				
12.	11-11-2024	79.74	31.93	24.78	28.64	1.11	4.78	NOT DETECTED				
13.	14-11-2024	82.37	33.25	25.57	29.48	1.13	4.84	NOT DETECTED				
14.	18-11-2024	84.59	36.74	27.15	31.28	1.19	4.91	NOT DETECTED				
15.	21-11-2024	81.36	34.89	26.43	30.86	1.15	4.85	NOT DETECTED				



Multifield, forcing, Environmental Laboratory under The EPA, 1988 (03.04.3/021 to 29.03.2028)

NAMA (1993)/1010 & 7032751 - 2010 /75 Accountment Tenlorg Laboratory (TC-13.945) (33.03.3033 to 23.09.2024)

CET-MARKET ACCOMPANY ELA & GW Consultant Organization

UPCS Recognized

INCOMENTATION INCOMENTATION IN CONTINUES. Environmental Autitor (Loh-II) Certified Company CHIL Management System

Nam	e of Location	CT3 RMU-2						
	Date of			Ра	rameter with Re	esults		
Sr. No.	Monitoring	ΡΜ <sub>10</sub> μg/m <sup>3</sup>	PM <sub>2.5</sub> μg/m <sup>3</sup>	SO₂ µg/m³	NO₂ µg/m³	CO mg/m <sup>3</sup>	HC µg/m³	Benzene µg/m <sup>3</sup>
16.	25-11-2024	83.48	35.71	28.16	32.12	1.17	4.78	NOT DETECTED
17.	28-11-2024	80.94	33.47	25.29	29.64	1.14	4.82	NOT DETECTED
18.	02-12-2024	82.18	35.42	27.37	31.84	1.13	4.85	NOT DETECTED
19.	05-12-2024	79.64	34.12	26.31	29.97	1.10	4.73	NOT DETECTED
20.	09-12-2024	76.38	32.85	23.97	28.53	1.07	4.61	NOT DETECTED
21.	12-12-2024	78.16	35.25	24.37	29.13	1.1	4.7	NOT DETECTED
22.	16-12-2024	81.36	36.61	26.78	31.53	1.12	4.75	NOT DETECTED
23.	19-12-2024	84.63	38.05	29.1	34.09	1.16	4.88	NOT DETECTED
24.	23-12-2024	82.49	35.64	27.48	32.26	1.13	4.82	NOT DETECTED
25.	26-12-2024	77.64	32.36	25.84	30.11	1.11	4.75	NOT DETECTED
26.	30-12-2024	80.83	34.28	28.17	32.74	1.14	4.81	NOT DETECTED
27.	02-01-2025	79.85	34.71	26.69	30.84	1.12		NOT DETECTED
28.	06-01-2025	81.53	35.94	28.63	33.18	1.15	4.92	NOT DETECTED
29.	09-01-2025	84.69	38.47	31.6	36.47	1.18	5.18	NOT DETECTED
30.	13-01-2025	79.53	35.13	28.26	33.52	1.13	4.86	NOT DETECTED
31.	16-01-2025	83.8	40.38	30.79	35.48	1.16	4.98	NOT DETECTED



Multifield, Recog, Environmental Laboratory under The EPA, 1986 (03.04.3021 to 29.03.2028)

NAM UNDARC ETRES 201275 According Tenlorg Laboratory (TC-13.945) (33.03.3033 to 23.09.2024)

DEP MARET ACCORDING DA & DW Consultant Organisation

UPCS Recognized

INCOMENTATION INCOMENTATION IN CONTINUES. Riveronmental Autitor (Lch-II) Certified Company OHI, Management System

Name	of Location	CT3 RMU-2								
	Date of			Ра	rameter with Re	esults				
Sr. No.	Monitoring	ΡΜ <sub>10</sub> μg/m <sup>3</sup>	ΡΜ <sub>2.5</sub> μg/m <sup>3</sup>	SO₂ μg/m³	NO₂ µg/m³	CO mg/m <sup>3</sup>	HC µg/m³	Benzene µg/m <sup>3</sup>		
32.	20-01-2025	78.98	36.62	26.35	31.63	1.15	4.8	NOT DETECTED		
33.	23-01-2025	83.47	39.89	30.27	35.72	1.18	4.85	NOT DETECTED		
34.	27-01-2025	81.53	37.25	27.74	32.35	1.17	4.73	NOT DETECTED		
35.	30-01-2025	84.79	40.91	31.16	36.75	1.21	4.93	NOT DETECTED		
36.	03-02-2025	83.26	38.13	29.57	33.91	1.16	4.84	NOT DETECTED		
37.	06-02-2025	79.75	34.42	26.37	30.46	1.13	4.71	NOT DETECTED		
38.	10-02-2025	81.64	36.19	27.35	32.12	1.14	4.77	NOT DETECTED		
39.	13-02-2025	84.15	38.91	30.15	34.68	1.18	4.89	NOT DETECTED		
40.	17-02-2025	80.81	35.47	26.89	30.52	1.15	4.68	NOT DETECTED		
41.	20-02-2025	82.38	37.25	28.64	31.83	1.17	4.74	NOT DETECTED		
42.	24-02-2025	84.58	39.32	30.74	34.2	1.13	4.93	NOT DETECTED		
43.	27-02-2025	80.42	36.1	27.42	31.64	1.15	4.82	NOT DETECTED		
44.	03-03-2024	81.29	39.12	31.62	35.27	1.15	4.87	NOT DETECTED		
45.	06-03-2024	77.94	36.37	27.98	31.75	1.12	4.75	NOT DETECTED		
46.	10-03-2024	79.42	37.48	28.74	32.36	1.14	4.82	NOT DETECTED		
47.	13-03-2024	82.38	39.71	33.24	37.1	1.17	4.91	NOT DETECTED		



Multifield, forcing, Environmental Laboratory under The EPA, 1988 (03.04.3/021 to 29.03.2028)

NAMA (1993)/1010 & 7032751 - 2010 /75 Accountment Tenlorg Laboratory (TC-13.945) (33.03.3033 to 23.09.2024)

CET-MART ACCORDED DAY & DW Consultant Organization

UPCB Recognized

INCOMENTATION INCOMENTATION IN CONTINUES. Environmental Autiliar (Ich-II) Certified Company CHE Management System

Name	e of Location	CT3 RMU-2							
	Date of	Parameter with Results							
Sr. No.	Monitoring	ΡΜ <sub>10</sub> μg/m <sup>3</sup>	ΡΜ <sub>2.5</sub> μg/m <sup>3</sup>	SO₂ μg/m³	NO₂ µg/m³	CO mg/m <sup>3</sup>	ΗC μg/m <sup>3</sup>	Benzene µg/m <sup>3</sup>	
48.	17-03-2024	76.59	33.94	28.13	33.42	1.15	4.8	NOT DETECTED	
49.	20-03-2024	81.24	35.58	31.79	36.21	1.16	4.86	NOT DETECTED	
50.	24-03-2024	83.49	38.11	33.78	37.01	1.19	4.96	NOT DETECTED	
51.	27-03-2024	78.91	34.78	29.19	33.37	1.15	4.84	NOT DETECTED	
52.	31-03-2024	82.35	36.27	32.46	36.95	1.17	4.88	NOT DETECTED	
	missible Value as per NAAQMS         100.0         60.0         80.0         80.0         2.0		5.0						
Te	st Method	IS - 5182, Part- 23	UERL/AIR/ SOP/11	IS - 5182, Part - 2	IS - 5182, Part - 6	IS - 5182, Part - 10	Gas analyzer	IS – 5182, Part – 11	

R. Q. Gohit

Rajnish D. Gohil (Chemist)



Jaivik S. Tandel (Manager - Operations)



Multifield, forcing, Environmental Laboratory under The EPA, 1988 (03.04.3/021 to 29.03.2028)

NAME (1997)/101 (1992) - 201075 According Tenlorg Laboratory (TC-13.945) (33.03.3033 to 23.09.2024)

CET-MART ACCORDED DA & DW Consultant Organisation

UPCS Recognized Environmental Autitor (Ich-II) Certified Company

250 909 3. 893 5

OFFICE By			

	Results of Ambient Air Quality Monitoring											
Name	of Location	Near Fire Stati	on									
	Date of			Ра	rameter with Re	esults						
Sr. No.	Monitoring	PM <sub>10</sub>	PM <sub>2.5</sub>	SO₂	NO <sub>2</sub>	СО	НС	Benzene				
		μg/m <sup>3</sup>	μg/m³	μg/m³	μg/m³	mg/m <sup>3</sup>	μg/m³	μg/m³				
1.	03-10-2024	65.38	22.47	18.29	22.73	0.58		NOT DETECTED				
2.	07-10-2024	69.46	23.83	19.66	24.15	0.62	2.69	NOT DETECTED				
3.	10-10-2024	67.42	22.31	18.63	22.53	0.59	2.76	NOT DETECTED				
4.	14-10-2024	75.38	24.59	21.37	25.48	0.67	2.83	NOT DETECTED				
5.	17-10-2024	72.39	23.64	19.47	23.26	0.62	2.75	NOT DETECTED				
6.	21-10-2024	77.52	25.47	22.04	26.53	0.7	2.93	NOT DETECTED				
7.	24-10-2024	70.15	23.91	19.11	23.41	0.64	2.78	NOT DETECTED				
8.	28-10-2024	73.27	24.68	20.73	24.6	0.66	2.82	NOT DETECTED				
9.	31-10-2024	76.42	26.53	21.91	25.73	0.69	2.94	NOT DETECTED				
10.	04-11-2024	73.26	24.41	20.15	25.32	0.65	2.87	NOT DETECTED				
11.	07-11-2024	76.13	25.32	21.73	27.49	0.71	2.96	NOT DETECTED				
12.	11-11-2024	74.39	24.68	20.39	25.11	0.67	2.84	NOT DETECTED				
13.	14-11-2024	70.84	23.14	19.83	23.94	0.61	2.76	NOT DETECTED				
14.	18-11-2024	73.46	24.17	21.26	25.74	0.64	2.81	NOT DETECTED				
15.	21-11-2024	76.18	25.74	23.06	27.34	0.73	2.93	NOT DETECTED				



Multifield, forcing, Environmental Laboratory under The EPA, 1988 (03.04.3/021 to 29.03.2028)

NAMA (1993)/1010 & 7032751 - 2010 /75 Accountment Tenlorg Laboratory (TC-13.945) (33.03.3033 to 23.09.2024)

CET-MARKET ACCOMPANY ELA & GW Consultant Organization

UPCB Recognized

INCOMENTATION INCOMENTATION IN CONTINUES. Environmental Autitor (Loh-II) Certified Company CHIL Management System

Name	e of Location	Near Fire Station								
	Date of			Ра	rameter with Re	esults				
Sr. No.	Monitoring	PM <sub>10</sub> μg/m <sup>3</sup>	PM <sub>2.5</sub> μg/m <sup>3</sup>	SO₂ μg/m³	NO₂ µg/m³	CO mg/m <sup>3</sup>	HC µg/m³	Benzene µg/m <sup>3</sup>		
16.	25-11-2024	74.38	24.1	22.75	26.15	0.7	2.86	NOT DETECTED		
17.	28-11-2024	71.64	23.53	21.37	24.83	0.66	2.82	NOT DETECTED		
18.	02-12-2024	75.62	23.47	21.28	25.72	0.7	2.88	NOT DETECTED		
19.	05-12-2024	71.28	22.84	20.18	24.11	0.64	2.8	NOT DETECTED		
20.	09-12-2024	73.49	23.37	20.72	25.05	0.67	2.83	NOT DETECTED		
21.	12-12-2024	78.51	26.36	23.53	27.25	0.72	2.9	NOT DETECTED		
22.	16-12-2024	75.24	25.63	22.81	26.42	0.68	2.96	NOT DETECTED		
23.	19-12-2024	80.13	27.16	24.31	28.47	0.76	2.91	NOT DETECTED		
24.	23-12-2024	77.4	26.08	23.64	27.58	0.71	2.83	NOT DETECTED		
25.	26-12-2024	74.38	24.25	21.92	25.31	0.66	2.78	NOT DETECTED		
26.	30-12-2024	76.91	27.29	23.35	27.44	0.69	2.81	NOT DETECTED		
27.	02-01-2025	79.41	28.32	23.75	26.82	0.72		NOT DETECTED		
28.	06-01-2025	82.38	29.74	25.48	29.79	0.77	2.94	NOT DETECTED		
29.	09-01-2025	84.38	31.05	26.81	30.63	0.7	3.15	NOT DETECTED		
30.	13-01-2025	76.87	27.53	23.14	27.36	0.76	2.87	NOT DETECTED		
31.	16-01-2025	73.29	25.48	22.85	25.98	0.81	2.81	NOT DETECTED		



Plot No.342 Wilcard Basimus Park. NPI NO.48. GLDC., Vep1-316 295 Dist-Maliael Hisganat), Invalia Phone + 91 260 2483966/2425610 Email: response@uerLin Website : www.uerLin

Multifield, Recog, Environmental Laboratory under The EPA, 1986 (03.04.3021 to 29.03.2028)

NAMA (1993)/1010 & 7032751 - 2010 /75 Accountment Tenlorg Laboratory (TC-13.945) (33.03.3033 to 23.09.2024)

DEP MARET ACCORDING DA & DW Consultant Organisation

UPCS Recognized

INCOMENTATION INCOMENTATION IN CONTINUES. Environmental Autiliar (Sch-II) Certified Company CHE Management System

Name	e of Location	Near Fire Station								
	Date of			Ра	rameter with Re	esults				
Sr. No.	Monitoring	ΡΜ <sub>10</sub> μg/m <sup>3</sup>	ΡΜ <sub>2.5</sub> μg/m <sup>3</sup>	SO₂ μg/m³	NO₂ µg/m³	CO mg/m <sup>3</sup>	HC µg/m <sup>3</sup>	Benzene μg/m <sup>3</sup>		
32.	20-01-2025	78.52	28.18	23.79	27.25	0.79	2.92	NOT DETECTED		
33.	23-01-2025	81.36	30.67	26.35	30.52	0.85	3.05	NOT DETECTED		
34.	27-01-2025	76.46	27.53	24.16	28.27	0.82	2.9	NOT DETECTED		
35.	30-01-2025	74.94	25.58	23.47	26.59	0.78	2.83	NOT DETECTED		
36.	03-02-2025	75.18	29.32	24.27	28.46	0.75	2.87	NOT DETECTED		
37.	06-02-2025	78.91	30.75	25.81	29.17	0.81	2.94	NOT DETECTED		
38.	10-02-2025	73.48	26.59	24.75	28.46	0.71	2.81	NOT DETECTED		
39.	13-02-2025	76.64	28.25	25.14	29.15	0.77	2.86	NOT DETECTED		
40.	17-02-2025	82.38	31.72	28.64	32.07	0.83	2.95	NOT DETECTED		
41.	20-02-2025	72.39	26.48	24.56	28.28	0.76	2.84	NOT DETECTED		
42.	24-02-2025	76.81	27.98	27.81	31.19	0.8	2.9	NOT DETECTED		
43.	27-02-2025	81.26	30.86	28.42	32.15	0.85	2.93	NOT DETECTED		
44.	03-03-2024	78.63	27.54	25.13	30.42	0.73	2.83	NOT DETECTED		
45.	06-03-2024	80.13	29.71	28.19	32.62	0.79	2.91	NOT DETECTED		
46.	10-03-2024	82.3	31.54	29.05	33.91	0.85	2.96	NOT DETECTED		
47.	13-03-2024	79.71	28.32	26.83	31.31	0.77	2.81	NOT DETECTED		



Multifield, forcing, Environmental Laboratory under The EPA, 1988 (03.04.3/021 to 29.03.2028)

NAM UNDARC EXCENTION ACCOUNTS Tenlorg Laboratory (TC-13.945) (33.03.3033 to 23.09.2024)

CET-MART ACCORDED DAY & DW Consultant Organization

13/CB Receptored (SO 900.3, 301.5 DOI: 450.03.1 (0.14.50.0

Name	e of Location	Near Fire Stati	Near Fire Station						
	Date of	Parameter with Results							
Sr. No.	Monitoring	PM <sub>10</sub> μg/m <sup>3</sup>	ΡΜ <sub>2.5</sub> μg/m <sup>3</sup>	SO₂ μg/m³	NO₂ µg/m³	CO mg/m <sup>3</sup>	HC µg/m³	Benzene µg/m <sup>3</sup>	
48.	17-03-2024	75.48	27.19	25.61	29.18	0.72	2.85	NOT DETECTED	
49.	20-03-2024	81.32	30.04	27.13	32.42	0.81	2.92	NOT DETECTED	
50.	24-03-2024	74.88	28.64	25.86	30.23	0.78	2.79	NOT DETECTED	
51.	27-03-2024	72.96	27.41	24.99	28.35	0.73	2.76	NOT DETECTED	
52.	31-03-2024	76.59	28.68	26.36	30.21	0.8	2.84	NOT DETECTED	
	ble Value as per AAQMS	100.0	60.0	80.0	80.0	2.0		5.0	
Tes	st Method	IS - 5182, Part- 23	UERL/AIR/ SOP/11	IS - 5182, Part - 2	IS - 5182, Part - 6	IS - 5182, Part - 10	Gas analyzer	IS – 5182, Part – 11	

R. Q. Gohit

Rajnish D. Gohil (Chemist)



Jaivik S. Tandel (Manager - Operations)



Multifield, forcing, Environmental Laboratory under The EPA, 1988 (03.04.3/021 to 29.03.2028)

NAME (1997)/101 (1992) - 201075 According Tenlorg Laboratory (TC-13.945) (33.03.3033 to 23.09.2024)

CET-MART ACCORDED DA & DW Consultant Organisation

UPCS Recognized Eventsenential Auditor (Ech-II) Certified Company CHIE Management System

INCOMENTATION INCOMENTATION IN CONTINUES.

	Results of Ambient Air Quality Monitoring											
Name	e of Location	ADANI PORT -	TUG Berth 600	KL Pupm House								
	Date of		Parameter with Results									
Sr. No.	Monitoring	PM <sub>10</sub>	PM <sub>2.5</sub>	SO <sub>2</sub>	NO <sub>2</sub>	CO	HC	Benzene				
		μg/m <sup>3</sup>	μg/m³	μg/m³	μg/m <sup>3</sup>	mg/m <sup>3</sup>	μg/m³	μg/m³				
1.	03-10-2024	70.81	26.95	21.79	24.69	0.73		NOT DETECTED				
2.	07-10-2024	72.26	27.85	22.13	25.42	0.77	3.71	NOT DETECTED				
3.	10-10-2024	75.14	28.74	23.62	26.47	0.82	3.75	NOT DETECTED				
4.	14-10-2024	81.27	31.73	25.86	28.42	0.85	3.82	NOT DETECTED				
5.	17-10-2024	77.46	29.94	25.39	29.63	0.79	3.74	NOT DETECTED				
6.	21-10-2024	75.81	28.42	23.16	26.42	0.74	3.77	NOT DETECTED				
7.	24-10-2024	79.73	30.58	24.49	27.68	0.81	3.85	NOT DETECTED				
8.	28-10-2024	84.3	32.68	25.96	29.51	0.84	3.88	NOT DETECTED				
9.	31-10-2024	80.53	30.62	24.73	27.32	0.81	3.82	NOT DETECTED				
10.	04-11-2024	78.63	29.54	23.37	27.13	0.83	3.81	NOT DETECTED				
11.	07-11-2024	80.38	30.47	24.84	28.42	0.87	3.93	NOT DETECTED				
12.	11-11-2024	82.16	32.47	26.13	30.64	0.92	3.98	NOT DETECTED				
13.	14-11-2024	78.37	29.18	23.15	27.55	0.81	3.86	NOT DETECTED				
14.	18-11-2024	80.48	30.72	24.95	28.14	0.85	3.92	NOT DETECTED				
15.	21-11-2024	83.26	33.14	26.31	30.18	0.89	4.12	NOT DETECTED				



Multifield, forcing, Environmental Laboratory under The EPA, 1988 (03.04.3/021 to 29.03.2028)

NAMA (1993)/1010 & 7032751 - 2010 /75 Accountment Tenlorg Laboratory (TC-13.945) (33.03.3033 to 23.09.2024)

CET-MARKET ACCOMPANY ELA & GW Consultant Organisation

UPCB Recognized

Environmental Auditor (Sch-II) Certified Company CHI, Management System

INCOMENTATION INCOMENTATION IN CONTINUES.

Name	e of Location	ADANI PORT –	ADANI PORT – TUG Berth 600 KL Pupm House						
	Date of			Ра	rameter with Re	sults			
Sr. No.	Monitoring	PM <sub>10</sub> μg/m <sup>3</sup>	ΡΜ <sub>2.5</sub> μg/m <sup>3</sup>	SO₂ μg/m³	NO₂ μg/m³	CO mg/m <sup>3</sup>	HC µg/m <sup>3</sup>	Benzene µg/m <sup>3</sup>	
16.	25-11-2024	81.64	32.19	24.37	28.53	0.84	4.03	NOT DETECTED	
17.	28-11-2024	79.19	30.63	23.59	27.34	0.82	3.89	NOT DETECTED	
18.	02-12-2024	80.45	32.18	24.52	29.41	0.83	3.96	NOT DETECTED	
19.	05-12-2024	83.47	35.46	26.93	30.79	0.9	3.97	NOT DETECTED	
20.	09-12-2024	81.36	31.93	25.37	30.13	0.85	3.9	NOT DETECTED	
21.	12-12-2024	79.55	30.48	23.73	28.15	0.77	3.86	NOT DETECTED	
22.	16-12-2024	78.38	29.53	22.98	27.46	0.75	3.76	NOT DETECTED	
23.	19-12-2024	83.46	34.8	27.35	32.07	0.86	3.81	NOT DETECTED	
24.	23-12-2024	79.91	31.49	25.35	30.72	0.78	3.74	NOT DETECTED	
25.	26-12-2024	81.81	33.54	26.28	31.17	0.8	3.79	NOT DETECTED	
26.	30-12-2024	83.25	35.74	27.1	32.59	0.87	3.87	NOT DETECTED	
27.	02-01-2025	82.63	36.27	27.84	32.13	0.9		NOT DETECTED	
28.	06-01-2025	76.94	32.15	24.98	29.64	0.81	3.78	NOT DETECTED	
29.	09-01-2025	79.83	34.74	26.39	31.46	0.86	3.83	NOT DETECTED	
30.	13-01-2025	82.62	37.15	29.73	33.28	0.89	3.91	NOT DETECTED	
31.	16-01-2025	84.59	38.35	30.18	34.62	0.93	4.08	NOT DETECTED	



Т

Plot No.342 Wilcard Basimus Park. NPI NO.48. GLDC., Vep1-316 295 Dist-Maliael Hisganat), Invalia Phone + 91 260 2483966/2425610 Email: response@uerLin Website : www.uerLin

Multifield: Neorog Environmental Laboratory under The EPA, 1988 (03.04.3021 to 29.03.2028)

NAMA (1993)/1010 & 7032751 - 2010 /75 Accountment Tenlorg Laboratory (TC-13.945) (33.03.3033 to 23.09.2024)

DEP MARET ACCORDING DA & DW Consultant Organisation

ILPC B Recognized

INCOMENTATION INCOMENTATION IN CONTINUES. Environmental Autiliar (Sch-II) Certified Company CHE Management System

Name	Name of Location         ADANI PORT – TUG Berth 600 KL Pupm House							
	Date of			Pa	rameter with Re	sults		
Sr. No.	Monitoring	PM <sub>10</sub> μg/m <sup>3</sup>	ΡΜ <sub>2.5</sub> μg/m <sup>3</sup>	SO₂ μg/m³	NO₂ µg/m³	CO mg/m <sup>3</sup>	HC µg/m³	Benzene µg/m <sup>3</sup>
32.	20-01-2025	80.83	36.46	28.35	33.14	0.84	3.96	NOT DETECTED
33.	23-01-2025	78.42	33.64	26.42	31.26	0.79	3.82	NOT DETECTED
34.	27-01-2025	76.84	32.69	25.94	30.52	0.77	3.75	NOT DETECTED
35.	30-01-2025	80.73	35.47	28.31	33.53	0.85	3.81	NOT DETECTED
36.	03-02-2025	78.51	34.13	28.63	33.26	0.8	3.71	NOT DETECTED
37.	06-02-2025	82.37	37.74	30.49	35.83	0.84	3.83	NOT DETECTED
38.	10-02-2025	72.82	32.74	26.85	31.56	0.75	3.67	NOT DETECTED
39.	13-02-2025	75.48	34.16	26.98	31.72	0.78	3.73	NOT DETECTED
40.	17-02-2025	81.29	36.93	29.91	34.12	0.83	3.85	NOT DETECTED
41.	20-02-2025	84.13	38.36	31.53	36.42	0.87	3.94	NOT DETECTED
42.	24-02-2025	75.49	34.78	26.64	31.72	0.77	3.78	NOT DETECTED
43.	27-02-2025	79.85	36.62	29.14	34.88	0.82	3.72	NOT DETECTED
44.	03-03-2024	83.16	37.62	30.85	34.17	0.88	3.82	NOT DETECTED
45.	06-03-2024	81.39	36.15	27.53	31.46	0.80	3.77	NOT DETECTED
46.	10-03-2024	75.49	33.96	26.13	30.79	0.76	3.7	NOT DETECTED
47.	13-03-2024	78.41	34.57	27.98	32.13	0.82	3.74	NOT DETECTED



Multifield, forcing, Environmental Laboratory under The EPA, 1988 (03.04.3/021 to 29.03.2028)

NAM UNDARC EXCENTION ACCOUNTS Tenlorg Laboratory (TC-13.945) (33.03.3033 to 23.09.2024)

CET-MART ACCORDED DAY & DW Consultant Organization

INFOR Recognized

INCOMENTATION INCOMENTATION IN CONTINUES. Environmental Autiliar (Ich-II) Certified Company CHE Management System

Name	e of Location	ADANI PORT – TUG Berth 600 KL Pupm House								
	Date of	Parameter with Results								
Sr. No.	Monitoring	ΡΜ <sub>10</sub> μg/m <sup>3</sup>	ΡΜ <sub>2.5</sub> μg/m <sup>3</sup>	SO₂ μg/m³	NO₂ µg/m³	CO mg/m <sup>3</sup>	HC µg/m <sup>3</sup>	Benzene µg/m <sup>3</sup>		
48.	17-03-2024	82.37	35.14	29.75	34.24	0.86	3.8	NOT DETECTED		
49.	20-03-2024	85.36	39.11	31.45	36.27	0.91	3.86	NOT DETECTED		
50.	24-03-2024	80.71	36.54	27.53	32.47	0.84	3.78	NOT DETECTED		
51.	27-03-2024	83.47	37.17	30.35	34.18	0.89	3.83	NOT DETECTED		
52.	31-03-2024	79.91	35.27	28.31	32.54	0.78	3.8	NOT DETECTED		
	Permissible Value as per NAAQMS		60.0	80.0	80.0	2.0		5.0		
Tes	Test Method		UERL/AIR/ SOP/11	IS - 5182, Part - 2	IS - 5182, Part - 6	IS - 5182, Part - 10	Gas analyzer	IS – 5182, Part – 11		

R. Q. Gohit

Rajnish D. Gohil (Chemist)



Jaivik S. Tandel (Manager - Operations)



Multifield, forcing, Environmental Laboratory under The EPA, 1988 (03.04.3/021 to 29.03.2028)

NAM UNDARC & PRES-201275 According Tealing Laborstory (TC-L1041) (33.01 JOJI In JJ.09 2024)

DEP MARET ACCORDING DA & DW Consultant Organization

INFOR Recognized Environmental Autitor (Ich-II) Certified Company

2542 (909) 3. 2015

12003-04	Contraction of the	 C	
Carely	A series and	 a sere	

	Results of Ambient Air Quality Monitoring											
Name	Name of Location PUB / Adani House											
	Date of	Parameter with Results										
Sr. No.	Monitoring	PM <sub>10</sub> μg/m <sup>3</sup>	ΡΜ <sub>2.5</sub> μg/m <sup>3</sup>	SO₂ μg/m³	NO₂ µg/m³	CO mg/m <sup>3</sup>	HC µg/m <sup>3</sup>	Benzene µg/m <sup>3</sup>				
1.	03-10-2024	56.80	22.15	15.77	18.46	0.52		NOT DETECTED				
2.	07-10-2024	58.63	22.72	16.38	19.62	0.56	1.73	NOT DETECTED				
3.	10-10-2024	62.42	23.19	17.42	20.38	0.59	1.77	NOT DETECTED				
4.	14-10-2024	59.74	22.52	16.46	19.31	0.53	1.70	NOT DETECTED				
5.	17-10-2024	63.27	24.36	17.71	20.88	0.55	1.82	NOT DETECTED				
6.	21-10-2024	66.84	26.31	18.25	22.10	0.61	1.88	NOT DETECTED				
7.	24-10-2024	68.61	26.77	18.69	22.36	0.63	1.94	NOT DETECTED				
8.	28-10-2024	63.28	25.11	16.52	19.83	0.57	1.85	NOT DETECTED				
9.	31-10-2024	66.17	26.32	17.39	20.42	0.60	1.97	NOT DETECTED				
10.	04-11-2024	64.18	24.84	15.93	19.31	0.61	1.93	NOT DETECTED				
11.	07-11-2024	67.27	26.18	17.26	20.64	0.64	2.18	NOT DETECTED				
12.	11-11-2024	69.81	28.26	18.15	22.37	0.70	2.31	NOT DETECTED				
13.	14-11-2024	65.48	27.62	17.13	21.53	0.67	2.15	NOT DETECTED				
14.	18-11-2024	63.21	24.92	16.83	20.42	0.64	2.06	NOT DETECTED				
15.	21-11-2024	66.38	25.46	17.53	21.72	0.68	2.14	NOT DETECTED				



Multifield, forcing, Environmental Laboratory under The EPA, 1988 (03.04.3/021 to 29.03.2028)

NAMA (1993)/1010 & 701275 - 2010/75 Accountered Tenlorg Laboratory (TC-13.945) (33.03.3033 to 23.09.2024)

CET-MARKET ACCOMPANY ELA & GW Consultant Organization

UPCB Recognized

INCOMENTATION INCOMENTATION IN CONTINUES. Environmental Autitor (Loh-II) Certified Company CHIL Management System

Name	Name of Location PUB / Adani House									
	Date of	Parameter with Results								
Sr. No.	Monitoring	ΡΜ <sub>10</sub> μg/m <sup>3</sup>	ΡΜ <sub>2.5</sub> μg/m <sup>3</sup>	SO₂ µg/m³	NO₂ µg/m³	CO mg/m <sup>3</sup>	HC µg/m <sup>3</sup>	Benzene µg/m <sup>3</sup>		
16.	25-11-2024	63.40	24.84	16.46	20.34	0.60	2.03	NOT DETECTED		
17.	28-11-2024	65.37	25.19	17.11	20.75	0.66	2.10	NOT DETECTED		
18.	02-12-2024	67.14	26.53	16.32	20.17	0.64	2.06	NOT DETECTED		
19.	05-12-2024	70.37	28.84	17.78	21.43	0.68	2.19	NOT DETECTED		
20.	09-12-2024	72.62	29.91	18.24	22.48	0.71	2.31	NOT DETECTED		
21.	12-12-2024	67.36	26.84	16.60	20.51	0.67	2.27	NOT DETECTED		
22.	16-12-2024	70.41	28.47	17.49	21.37	0.69	2.34	NOT DETECTED		
23.	19-12-2024	73.39	28.72	18.83	22.55	0.73	2.37	NOT DETECTED		
24.	23-12-2024	65.45	25.84	15.91	19.32	0.66	2.26	NOT DETECTED		
25.	26-12-2024	68.42	26.38	17.24	21.84	0.70	2.30	NOT DETECTED		
26.	30-12-2024	66.18	25.97	16.59	20.45	0.67	2.23	NOT DETECTED		
27.	02-01-2025	70.52	25.92	18.13	23.35	0.68		NOT DETECTED		
28.	06-01-2025	66.58	27.51	17.52	21.89	0.65	2.46	NOT DETECTED		
29.	09-01-2025	64.48	24.61	16.94	21.13	0.63	2.31	NOT DETECTED		
30.	13-01-2025	68.26	26.81	17.59	22.64	0.68	2.58	NOT DETECTED		
31.	16-01-2025	71.53	27.14	18.53	23.28	0.72	2.62	NOT DETECTED		



Multifield, Recog, Environmental Laboratory under The EPA, 1986 (03.04.3021 to 29.03.2028)

NAM UNDARC ETRES 20125 According Ten/ting Laboratory (TC-13.345) (33.03.30378 to 33.09.2024)

DEP MARET ACCORDING DA & DW Consultant Organisation

ILPC B Recognized

INCOMENTATION INCOMENTATION IN CONTINUES. Environmental Autitor (Lub-II) Certified Company OHI, Management System

Name	e of Location	PUB / Adani H	ouse							
	Date of	Parameter with Results								
Sr. No.	Monitoring	ΡΜ <sub>10</sub> μg/m <sup>3</sup>	ΡΜ <sub>2.5</sub> μg/m <sup>3</sup>	SO₂ μg/m³	NO₂ µg/m³	CO mg/m <sup>3</sup>	HC µg/m³	Benzene µg/m <sup>3</sup>		
32.	20-01-2025	75.49	29.42	19.39	25.03	0.76	2.68	NOT DETECTED		
33.	23-01-2025	73.49	28.10	18.53	23.74	0.73	2.6	NOT DETECTED		
34.	27-01-2025	68.58	26.35	16.84	21.53	0.68	2.48	NOT DETECTED		
35.	30-01-2025	71.24	27.51	17.46	23.58	0.72	2.54	NOT DETECTED		
36.	03-02-2025	72.71	26.18	17.65	22.11	0.65	2.52	NOT DETECTED		
37.	06-02-2025	76.42	28.53	19.42	24.35	0.68	2.57	NOT DETECTED		
38.	10-02-2025	78.64	29.35	19.97	25.17	0.70	2.64	NOT DETECTED		
39.	13-02-2025	69.53	25.93	17.11	22.64	0.63	2.55	NOT DETECTED		
40.	17-02-2025	66.81	24.76	16.99	22.19	0.62	2.49	NOT DETECTED		
41.	20-02-2025	70.61	26.53	17.84	23.15	0.66	2.57	NOT DETECTED		
42.	24-02-2025	74.58	28.46	19.54	24.63	0.72	2.65	NOT DETECTED		
43.	27-02-2025	68.75	25.11	16.79	21.36	0.68	2.59	NOT DETECTED		
44.	03-03-2024	67.53	23.47	15.93	19.72	0.64	2.46	NOT DETECTED		
45.	06-03-2024	70.23	25.74	18.13	22.45	0.66	2.51	NOT DETECTED		
46.	10-03-2024	73.46	27.91	19.20	23.42	0.71	2.48	NOT DETECTED		
47.	13-03-2024	68.63	23.58	16.24	20.63	0.68	2.55	NOT DETECTED		



Multifield, forcing, Environmental Laboratory under The EPA, 1988 (03.04.3/021 to 29.03.2028)

NAM UNDARC EXCENTION ACCOUNTS Tenlorg Laboratory (TC-13.945) (33.03.3033 to 23.09.2024)

CET-MART ACCORDED DAY & DW Consultant Organization

13/CB Receptored (SO 900.3, 301.5 DOI: 450.03.1 (0.14.50.0

Name	e of Location	PUB / Adani House								
	Date of	Parameter with Results								
Sr. No.	Monitoring	ΡM <sub>10</sub> μg/m <sup>3</sup>	ΡΜ <sub>2.5</sub> μg/m <sup>3</sup>	SO₂ μg/m³	NO₂ µg/m³	CO mg/m <sup>3</sup>	HC µg/m <sup>3</sup>	Benzene µg/m <sup>3</sup>		
48.	17-03-2024	65.48	23.91	15.97	19.63	0.64	2.45	NOT DETECTED		
49.	20-03-2024	70.13	25.85	16.36	20.11	0.72	2.57	NOT DETECTED		
50.	24-03-2024	74.36	27.54	18.69	22.65	0.75	2.6	NOT DETECTED		
51.	27-03-2024	72.91	25.86	17.64	21.91	0.70	2.53	NOT DETECTED		
52.	31-03-2024	76.14	27.88	19.16	23.45	0.74	2.57	NOT DETECTED		
Permissible Value as per NAAQMS		100.0	60.0	80.0	80.0	2.0		5.0		
Tes	st Method	IS - 5182, Part- 23	UERL/AIR/ SOP/11	IS - 5182, Part - 2	IS - 5182, Part - 6	IS - 5182, Part - 10	Gas analyzer	IS – 5182, Part – 11		

R. Q. Gohit

Rajnish D. Gohil (Chemist)



Jaivik S. Tandel (Manager - Operations)



Multifield, forcing, Environmental Laboratory under The EPA, 1988 (03.04.3/021 to 29.03.2028)

NAME (1997)/101 (1992) - 201075 According Tenlorg Laboratory (TC-13.945) (33.03.3033 to 23.09.2024)

DEP MARET ACCORDING DA & DW Consultant Organisation

INFOR Recognized Revenuental Auditor (Ich-II) Certified Company

2542 (909) 31 (80) 5

PARAMETERS AND		

	Results of Ambient Air Quality Monitoring												
Name	e of Location	CT-4 RMU-2											
	Date of	Parameter with Results											
Sr. No.	Monitoring	PM <sub>10</sub>	PM <sub>2.5</sub>	SO <sub>2</sub>	NO <sub>2</sub>	со	НС	Benzene					
		μg/m³	µg/m³	μg/m³	μg/m³	mg/m <sup>3</sup>	μg/m³	μg/m <sup>3</sup>					
1.	03-10-2024	70.41	24.22	17.65	20.97	0.60		NOT DETECTED					
2.	07-10-2024	72.38	24.95	18.06	22.24	0.63	3.68	NOT DETECTED					
3.	10-10-2024	75.48	26.15	19.14	23.51	0.62	3.74	NOT DETECTED					
4.	14-10-2024	78.74	28.45	19.88	23.93	0.67	3.79	NOT DETECTED					
5.	17-10-2024	74.39	26.37	18.54	22.48	0.65	3.72	NOT DETECTED					
6.	21-10-2024	76.59	27.79	19.36	23.41	0.68	3.81	NOT DETECTED					
7.	24-10-2024	81.26	29.19	20.58	24.72	0.72	3.87	NOT DETECTED					
8.	28-10-2024	77.64	28.37	19.93	23.32	0.67	3.80	NOT DETECTED					
9.	31-10-2024	75.24	26.44	18.26	21.57	0.68	3.82	NOT DETECTED					
10.	04-11-2024	76.29	26.83	19.14	23.31	0.69	3.78	NOT DETECTED					
11.	07-11-2024	78.63	27.28	19.93	23.78	0.71	3.83	NOT DETECTED					
12.	11-11-2024	80.64	28.13	20.58	24.63	0.76	3.89	NOT DETECTED					
13.	14-11-2024	84.38	30.62	22.13	26.48	0.82	3.96	NOT DETECTED					
14.	18-11-2024	82.47	29.63	21.15	25.24	0.78	3.91	NOT DETECTED					
15.	21-11-2024	75.47	26.39	19.28	23.74	0.73	3.81	NOT DETECTED					



Т

Plot No.342 Wilcard Basimos Park. NPI NO.48. GLDC., Vep1-316 295 Dist-Maliael Hisganat), Invalia Phone + 91 260 2483966/2425610 Email: response@uerLin Website : www.uerLin

Multifield, forcing, Environmental Laboratory under The EPA, 1988 (03.04.3/021 to 29.03.2028)

NAMA (1993)/1010 & 701275 - 2010/75 Accountered Tenlorg Laboratory (TC-13.945) (33.03.3033 to 23.09.2024)

CET-MARKET ACCOMPANY ELA & GW Consultant Organisation

UPCS Recognized

INCOMENTATION INCOMENTATION IN CONTINUES. Environmental Autiliar (Sch-II) Certified Company CHE Management System

Name	e of Location	CT-4 RMU-2						
	Date of			Ра	rameter with Re	esults		
Sr. No.	Monitoring	PM <sub>10</sub> μg/m <sup>3</sup>	ΡΜ <sub>2.5</sub> μg/m <sup>3</sup>	SO₂ μg/m³	NO₂ µg/m³	CO mg/m <sup>3</sup>	HC µg/m³	Benzene µg/m <sup>3</sup>
16.	25-11-2024	79.75	27.48	20.26	24.35	0.79	3.90	NOT DETECTED
17.	28-11-2024	76.18	26.91	19.74	23.19	0.71	3.84	NOT DETECTED
18.	02-12-2024	78.16	27.53	21.87	25.43	0.74	3.81	NOT DETECTED
19.	05-12-2024	81.35	28.74	22.46	27.11	0.78	3.89	NOT DETECTED
20.	09-12-2024	83.29	30.61	23.75	27.94	0.84	3.97	NOT DETECTED
21.	12-12-2024	77.45	27.49	21.36	25.17	0.75	3.82	NOT DETECTED
22.	16-12-2024	75.47	26.89	20.07	24.58	0.72	3.76	NOT DETECTED
23.	19-12-2024	78.52	28.69	21.40	25.55	0.76	3.80	NOT DETECTED
24.	23-12-2024	81.48	31.34	23.63	27.19	0.81	3.85	NOT DETECTED
25.	26-12-2024	75.37	27.53	19.97	24.48	0.73	3.77	NOT DETECTED
26.	30-12-2024	77.19	28.32	20.41	26.13	0.77	3.82	NOT DETECTED
27.	02-01-2025	80.53	31.48	23.61	27.17	0.85		NOT DETECTED
28.	06-01-2025	76.49	28.53	22.28	25.83	0.77	3.87	NOT DETECTED
29.	09-01-2025	74.92	27.73	21.69	26.14	0.75	3.76	NOT DETECTED
30.	13-01-2025	78.59	29.17	23.42	27.26	0.80	3.92	NOT DETECTED
31.	16-01-2025	81.64	31.75	25.48	29.06	0.84	4.12	NOT DETECTED



Multifield, forcing, Environmental Laboratory under The EPA, 1988 (03.04.3/021 to 29.03.2028)

NAMA (1993)/1010 & 701275 - 2010/75 Accountered Tenling Laboratory (TC-13.945) (22.03.2023 to 23.09.2024)

CET-MARKET ACCOMPANY ELA & GW Consultant Organisation

UPCB Recognized Environmental Autitor (Ich-II) Certified Company

2542 (909) 31 (80) 5

and the second second	a history	 the second	
	4 (Sec. 6)	 -	
10000	Ball and a	and the	
1.000.0			

Name	Name of Location CT-4 RMU-2							
	Date of			Ра	rameter with Re	esults		
Sr. No.	Monitoring	PM <sub>10</sub> μg/m <sup>3</sup>	ΡΜ <sub>2.5</sub> μg/m <sup>3</sup>	SO₂ μg/m³	NO₂ µg/m³	CO mg/m <sup>3</sup>	HC µg/m³	Benzene µg/m <sup>3</sup>
32.	20-01-2025	84.38	33.51	26.30	30.64	0.87	4.18	NOT DETECTED
33.	23-01-2025	79.47	28.64	23.14	27.53	0.78	3.97	NOT DETECTED
34.	27-01-2025	82.37	31.78	24.57	28.49	0.84	4.07	NOT DETECTED
35.	30-01-2025	84.39	32.91	26.37	30.72	0.90	4.16	NOT DETECTED
36.	03-02-2025	83.16	32.75	26.38	31.29	0.91	3.97	NOT DETECTED
37.	06-02-2025	80.73	30.82	23.84	28.61	0.84	3.89	NOT DETECTED
38.	10-02-2025	82.37	31.58	24.14	29.46	0.81	3.84	NOT DETECTED
39.	13-02-2025	77.95	28.64	23.91	27.87	0.79	3.80	NOT DETECTED
40.	17-02-2025	81.38	32.16	25.12	30.45	0.85	3.94	NOT DETECTED
41.	20-02-2025	79.64	30.24	24.86	28.74	0.82	3.84	NOT DETECTED
42.	24-02-2025	84.63	34.85	26.57	31.65	0.90	3.92	NOT DETECTED
43.	27-02-2025	81.05	32.48	25.62	30.18	0.86	3.87	NOT DETECTED
44.	03-03-2024	80.91	30.83	28.13	32.46	0.85	4.13	NOT DETECTED
45.	06-03-2024	84.36	33.57	30.24	34.83	0.94	4.27	NOT DETECTED
46.	10-03-2024	78.37	29.96	28.74	33.15	0.81	4.03	NOT DETECTED
47.	13-03-2024	81.63	30.98	29.64	32.89	0.88	4.15	NOT DETECTED



Multifield, forcing, Environmental Laboratory under The EPA, 1988 (03.04.3/021 to 29.03.2028)

NAM UNDARC EXCENTION ACCOUNTS Tealing Laborstory (TC-L1041) (33.01 JOJI In JJ.09 2024)

CET-MARKET ACCORDING DAY & DW Consultant Organisation

UPCB Recognized

INCOMENTATION INCOMENTATION IN CONTINUES. Environmental Autitor (Loh-II) Certified Company CHILManagement System

Name	e of Location	CT-4 RMU-2							
	Date of	Parameter with Results							
Sr. No.	Monitoring	ΡΜ <sub>10</sub> μg/m <sup>3</sup>	ΡΜ <sub>2.5</sub> μg/m <sup>3</sup>	SO₂ μg/m³	NO₂ µg/m³	CO mg/m <sup>3</sup>	HC µg/m <sup>3</sup>	Benzene µg/m³	
48.	17-03-2024	83.29	34.57	31.51	35.64	0.92	4.23	NOT DETECTED	
49.	20-03-2024	85.91	36.21	34.01	38.46	0.97	4.37	NOT DETECTED	
50.	24-03-2024	81.63	34.79	30.27	34.68	0.84	4.20	NOT DETECTED	
51.	27-03-2024	83.37	36.13	32.41	36.32	0.89	4.12	NOT DETECTED	
52.	31-03-2024	84.89	32.42	33.56	37.54	0.85	4.26	NOT DETECTED	
Permissible Value as per NAAQMS		100.0	60.0	80.0	80.0	2.0		5.0	
Tes	st Method	IS - 5182, Part- 23	UERL/AIR/ SOP/11	IS - 5182, Part - 2	IS - 5182, Part - 6	IS - 5182, Part - 10	Gas analyzer	IS – 5182, Part – 11	

R. Q. Gohit

Rajnish D. Gohil (Chemist)



Jaivik S. Tandel (Manager - Operations)



Multifield, forcing, Environmental Laboratory under The EPA, 1988 (03.04.3/021 to 29.03.2028)

NAMA (1993)/1010 & 701275 - 2010/75 Accountered Ten/trog Lation story (TC-13.345) (33.05.30378 to 33.09.2024)

DEP MARET ACCORDING DA & DW Consultant Organisation

ILPC B Recognized

INCOMENTATION INCOMENTATION IN CONTINUES. Environmental Autiliar (Ech-II) Certified Company CHE Management System

	Results of Noise Level Monitoring									
Lo	cation Name	CT3 RMU-2								
Sr.	Sampling Date			Noise Level Leq. d		1				
No.	and Time	14-10-2024	14-11-2024	12-12-2024	13-01-2025	13-02-2025	13-03-2025			
1	06:00 to 07:00	63.3	63.8	62.5	63.5	61.9	60.8			
2	07:00 to 08:00	65.1	64.3	63.8	62.7	64.7	63.4			
3	08:00 to 09:00	64.3	65.7	65.1	63.7	64.2	65.7			
4	09:00 to 10:00	64.7	65.9	64.3	66.4	64.3	66.3			
5	10:00 to 11:00	65.8	66.7	65.7	67.8	66.7	67.4			
6	11:00 to 12:00	68.5	65.8	67.3	65.6	65.8	66.8			
7	12:00 to 13:00	67.1	68.3	65.4	67.3	67.2	67.3			
8	13:00 to 14:00	68.3	67.5	66.3	65.2	66.4	67.1			
9	14:00 to 15:00	64.2	66.4	64.8	65.8	67.5	66.4			
10	15:00 to 16:00	65.4	64.8	63.6	64.5	66.5	65.7			
11	16:00 to 17:00	68.2	67.5	65.1	64.3	63.4	64.5			
12	17:00 to 18:00	67.4	65.8	64.3	65.8	62.8	65.1			
13	18:00 to 19:00	67.1	66.3	65.4	62.3	64.6	66.3			
14	19:00 to 20:00	65.5	63.2	65.8	63.7	64.1	64.5			
15	20:00 to 21:00	65.4	65.7	63.2	64.1	62.3	63.1			
16	21:00 to 22:00	62.8	63.4	62.4	62.3	61.8	62.3			
	Day Time			<75 df	3 (A)					



MolEPHCC Recog Environmental Laboratory under The EPA, 1386 [03.04.3023 to 29.03.2028]

NAM UNDARC EPRES-201275 Accordinal Tealing Laboratory (TC-L1.M1) (33.01.3031 to 33.09.2024)

CET-MARKET ACCOMPANY ELA & GW Consultant Organisation

UPCB Recognized

INCOMENTATION INCOMENTATION IN CONTINUES. Environmental Autitor (Loh-II) Certified Company CHIL Management System

Lo	cation Name	CT3 RMU-2					
Sr.	Sampling Date			Noise Level Leq. dE	3(A) – Night Time		
No.	and Time	14-10-2024	14-11-2024	12-12-2024	13-01-2025	13-02-2025	13-03-2025
1	22:00 to 23:00	63.5	63.2	61.5	60.8	61.3	60.5
2	23:00 to 24:00	62.4	63.7	62.8	61.4	60.7	62.3
3	24:00 to 01:00	64.5	65.1	64.3	60.7	61.5	62.7
4	01:00 to 02:00	63.4	64.8	65.7	62.4	61.8	61.6
5	02:00 to 03:00	65.4	63.5	64.3	62.8	62.4	63.8
6	03:00 to 04:00	63.2	64.3	62.3	63.7	63.7	61.5
7	04:00 to 05:00	62.9	63.4	64.1	61.4	61.3	62.3
8	05:00 to 06:00	62.5	61.8	62.3	59.8	59.1	59.1
	Night Time <70 dB (A)						

**Test Method** 

IS: 9989 : 1981

Rajnish D. Gohil (Chemist)



Jaivik S. Tandel (Manager - Operations)



Multifield, forcing, Environmental Laboratory under The EPA, 1988 (03.04.3/021 to 29.03.2028)

NAMA (1993)/1010 & 701275 - 2010/75 Accountered Ten/trog Lation story (TC-13.345) (33.05.30378 to 33.09.2024)

CET-MART ACCORDED DA & DW Consultant Organization

UPCB Recognized

Environmental Autiliar (Loh-II) Certified Company CHI, Management System

INCOMENTATION INCOMENTATION IN CONTINUES.

	Results of Noise Level Monitoring									
Lo	ocation Name	Near Fire Station								
Sr.	Sampling Date			Noise Level Leq. d	B(A) - Day Time	1				
No.	and Time	07-10-2024	07-11-2024	05-12-2024	06-01-2025	06-02-2025	06-03-2025			
1	06:00 to 07:00	62.6	63.2	64.5	62.3	60.5	62.2			
2	07:00 to 08:00	65.4	64.7	63.2	62.9	63.1	62.8			
3	08:00 to 09:00	67.4	65.3	66.4	66.1	62.8	64.5			
4	09:00 to 10:00	64.3	66.6	65.3	65.8	64.5	63.6			
5	10:00 to 11:00	66.3	64.3	64.1	63.4	67.1	66.1			
6	11:00 to 12:00	68.3	67.5	66.3	66.8	64.3	65.6			
7	12:00 to 13:00	68.9	68.1	67.4	65.4	64.8	64.2			
8	13:00 to 14:00	66.7	66.4	65.4	65.1	63.2	65.8			
9	14:00 to 15:00	64.8	65.7	64.8	65.5	64.7	66.4			
10	15:00 to 16:00	66.3	64.8	66.5	66.8	66.4	65.9			
11	16:00 to 17:00	66.3	67.2	65.4	66.3	64.3	65.1			
12	17:00 to 18:00	67.1	66.3	64.3	65.2	63.1	64.3			
13	18:00 to 19:00	65.9	64.3	65.1	65.8	64.3	63.8			
14	19:00 to 20:00	62.8	64.3	62.3	64.2	62.9	63.5			
15	20:00 to 21:00	64.2	64.6	60.7	63.5	65.1	64.2			
16	21:00 to 22:00	62.6	61.8	62.1	63.1	61.3	60.4			
Day Time <75 dB (A)										



Tealing Laboratory (TC-L1.M1) (33.01.3031 to 33.09.2024)

Plot No.342 Wilcard Basimos Park. NET NO.48. GLDC., Vept-356395 Dist-Maliael Hisganat), Invalia Phone + 91 260 2483986/2425610 Email: response@uerLin Website : www.uerLin

NAM UNDARC EPRES-201275 Accordinal

CET-MARKET ACCORDING DAY & DW Consultant Organisation

UPCB Recognized

Environmental Autitor (Loh-II) Certified Company CHIL Management System

INCOMENTATION INCOMENTATION IN CONTINUES.

Lc	ocation Name	Near Fire Station					
Sr.	Sampling Date			Noise Level Leq. dl	B(A) - Night Time		
No.	and Time	07-10-2024	07-11-2024	05-12-2024	06-01-2025	06-02-2025	06-03-2025
1	22:00 to 23:00	63.6	62.5	61.5	62.3	63.5	61.4
2	23:00 to 24:00	61.7	62.7	61.3	64.8	63.1	62.8
3	24:00 to 01:00	63.5	61.4	63.8	62.8	62.8	64.3
4	01:00 to 02:00	62.8	63.7	62.5	63.7	63.4	62.7
5	02:00 to 03:00	64.5	64.3	64.2	62.5	63.7	62.5
6	03:00 to 04:00	63.1	64.7	63.5	62.4	61.8	63.1
7	04:00 to 05:00	60.8	63.1	61.8	60.3	60.5	60.5
8	05:00 to 06:00	61.3	61.6	59.8	61.6	60.3	60.1
Night Time         <70 dB				B (A)			

**Test Method** 

IS: 9989 : 1981

R. D. Gohrt

Rajnish D. Gohil (Chemist)



Jaivik S. Tandel (Manager - Operations)



Multifield, forcing, Environmental Laboratory under The EPA, 1988 (03.04.3/021 to 29.03.2028)

NAMA (1993)/1010 & 701275 - 2010/75 Accountered Ten/trog Lation story (TC-13.345) (33.05.30378 to 33.09.2024)

DEP MARET ACCORDING DA & DW Consultant Organisation

ILPC B Recognized Environmental Autiliar (Ech-II) Certified Company CHE Management System

INCOMENTATION INCOMENTATION IN CONTINUES.

	Results of Noise Level Monitoring										
Lo	ocation Name	ADANI PORT – TU	G Berth 600 KL Pum								
Sr.	Sampling Date		1	Noise Level Leq.	dB(A) - Day Time	1					
No.	and Time	10-10-2024	11-11-2024	09-12-2024	09-01-2025	10-02-2025	10-03-2025				
1	06:00 to 07:00	61.5	61.1	60.8	59.9	57.7	57.3				
2	07:00 to 08:00	63.2	64.5	62.5	60.3	61.4	59.6				
3	08:00 to 09:00	64.8	66.8	63.7	65.1	62.8	60.2				
4	09:00 to 10:00	66.8	65.4	62.5	64.3	65.7	64.5				
5	10:00 to 11:00	68.1	67.3	66.4	65.7	64.3	65.8				
6	11:00 to 12:00	67.3	68.3	65.3	64.2	66.1	64.3				
7	12:00 to 13:00	65.4	65.4	66.3	66.1	64.3	65.7				
8	13:00 to 14:00	67.1	66.7	67.1	67.9	65.8	64.3				
9	14:00 to 15:00	66.2	66.3	65.4	64.3	63.2	65.7				
10	15:00 to 16:00	68.1	67.5	65.7	65.3	64.8	64.2				
11	16:00 to 17:00	64.8	65.7	66.3	65.1	66.1	66.7				
12	17:00 to 18:00	65.3	66.1	65.8	66.7	65.4	63.4				
13	18:00 to 19:00	66.4	65.3	61.7	62.4	63.8	64.9				
14	19:00 to 20:00	64.3	65.8	64.5	65.4	64.7	64.3				
15	20:00 to 21:00	62.5	63.5	62.8	62.9	61.3	60.5				
16	21:00 to 22:00	63.4	63.1	61.7	60.8	58.6	59.2				
	Day Time			<75 d	В (А)						



Multifield, forcing, Environmental Laboratory under The EPA, 1988 (03.04.3/021 to 29.03.2028)

NAM UNDARC EPRES-201275 Accordinal Tealing Laboratory (TC-L1.M1) (33.01.3031 to 33.09.2024)

CET-MARKET ACCOMPANY ELA & GW Consultant Organization

UPCB Recognized

INCOMENTATION INCOMENTATION IN CONTINUES. Environmental Autitor (Loh-II) Certified Company CHIL Management System

Lo	ocation Name	ADANI PORT – TUG Berth 600 KL Pump House							
Sr.	Sampling Date			Noise Level Leq. (	dB(A) - Night Time				
No.	and Time	10-10-2024	11-11-2024	09-12-2024	09-01-2025	10-02-2025	10-03-2025		
1	22:00 to 23:00	60.1	61.3	62.7	61.4	60.9	58.7		
2	23:00 to 24:00	63.2	63.5	64.3	62.8	61.4	60.4		
3	24:00 to 01:00	62.3	64.5	63.5	63.4	62.4	61.8		
4	01:00 to 02:00	64.7	65.2	63.2	64.5	62.7	63.4		
5	02:00 to 03:00	64.1	63.8	65.1	63.2	64.1	64.1		
6	03:00 to 04:00	62.7	62.6	64.3	65.1	64.3	62.4		
7	04:00 to 05:00	63.4	64.1	63.2	62.3	62.7	61.8		
8	05:00 to 06:00	60.2	62.4	61.6	62.4	61.5	58.7		
Day Time <70 dB (A)									

**Test Method** 

IS: 9989 : 1981

Rajnish D. Gohil (Chemist)



Jaivik S. Tandel (Manager - Operations)

Regd. Office : 215, Royal Arcade, Near G.I.D.C., Office, Char Rasta, Vapi-396 195, Gujarat. Extended Work Office : G.I.D.C., Dahej-II, Bharuch, Gujarat. CIN: U73100GJ2007PTC051463



Multifield, forcing, Environmental Laboratory under The EPA, 1988 (03.04.3/021 to 29.03.2028)

NAMA (1993)/1010 & 701275 - 2010/75 Accountered Tenlong Laboratory (TC-13.945) (33.03.3033 to 23.09.2024)

DEP MARET ACCORDING DA & DW Consultant Organisation

ILPC B Recognized

Environmental Autiliar (Ech-II) Certified Company CHE Management System

INCOMENTATION INCOMENTATION IN CONTINUES.

	Results of Noise Level Monitoring										
Lo	cation Name	PUB/Adani House									
Sr.	Sampling Date		1	-	dB(A) - Day Time	1					
No.	and Time	03-10-2024	04-11-2024	02-12-2024	02-01-2025	03-02-2025	03-03-2025				
1	06:00 to 07:00	63.2	62.7	62.2	63.5	63.9	61.4				
2	07:00 to 08:00	60.7	61.4	62.8	64.2	63.4	64.3				
3	08:00 to 09:00	59.4	58.4	64.7	65.5	64.7	63.8				
4	09:00 to 10:00	61.3	61.8	62.8	64.1	65.1	65.1				
5	10:00 to 11:00	65.4	64.7	66.3	64.8	64.8	64.3				
6	11:00 to 12:00	64.8	65.3	63.6	65.7	67.3	66.3				
7	12:00 to 13:00	67.4	67.3	65.8	66.2	65.4	67.2				
8	13:00 to 14:00	64.3	65.8	66.2	65.8	64.7	65.8				
9	14:00 to 15:00	62.5	62.3	67.5	64.7	63.4	64.5				
10	15:00 to 16:00	64.8	62.4	64.3	67.4	65.2	65.8				
11	16:00 to 17:00	65.5	64.8	63.7	65.9	66.4	67.1				
12	17:00 to 18:00	64.1	63.7	65.1	66.3	65.8	62.3				
13	18:00 to 19:00	61.3	61.6	62.4	64.5	66.1	64.7				
14	19:00 to 20:00	64.6	63.2	64.1	62.8	64.3	65.2				
15	20:00 to 21:00	63.3	62.8	62.3	60.4	62.5	62.5				
16	21:00 to 22:00	60.3	60.6	59.8	60.2	58.7	58.7				
	Day Time			<75 (	dB (A)						



MolEPHCC Recog Environmental Laboratory under The EPA, 1386 [03.04.3023 to 29.03.2028]

NAM UNDARC EXCENTION ACCOUNTS Tealing Laboratory (TC-L1.M1) (33.01.3031 to 33.09.2024)

CET-MARKET ACCORDING DAY & DW Consultant Organisation

UPCB Recognized

INCOMENTATION INCOMENTATION IN CONTINUES. Environmental Autitor (Loh-II) Certified Company CHIL Management System

Lo	ocation Name	PUB/Adani House					
Sr.	Sampling Date			Noise Level Leq. o	dB(A) - Night Time		
No.	and Time	03-10-2024	04-11-2024	02-12-2024	02-01-2025	03-02-2025	03-03-2025
1	22:00 to 23:00	60.3	60.7	63.2	61.8	61.2	59.8
2	23:00 to 24:00	62.3	63.4	61.8	61.4	62.7	61.3
3	24:00 to 01:00	64.3	63.7	62.4	64.3	63.5	61.5
4	01:00 to 02:00	63.2	64.1	63.7	62.8	64.8	64.2
5	02:00 to 03:00	62.8	65.4	62.5	63.5	62.3	63.7
6	03:00 to 04:00	60.4	63.2	64.7	63.2	62.6	61.3
7	04:00 to 05:00	62.3	62.9	63.1	62.7	61.8	59.7
8	05:00 to 06:00	60.6	59.7	61.3	60.4	59.5	58.8
Day Time <70 dB (A)							

**Test Method** 

IS: 9989 : 1981

D. Gohi

Rajnish D. Gohil (Chemist)



Jaivik S. Tandel (Manager - Operations)



Multifield, forcing, Environmental Laboratory under The EPA, 1988 (03.04.3/021 to 29.03.2028)

NAMA (1993)/1010 & 701275 - 2010/75 Accountered Tenlong Laboratory (TC-13.945) (33.03.3033 to 23.09.2024)

DEP MARET ACCORDING DA & DW Consultant Organisation

ILPC B Recognized

Environmental Autiliar (Sch-II) Certified Company CHE Management System

INCOMENTATION INCOMENTATION IN CONTINUES.

	Results of Noise Level Monitoring										
Lo	ocation Name	CT-4 RMU-2									
Sr.	Sampling Date	Noise Level Leq. dB		1	1						
No.	and Time	19-10-2024	26-11-2024	21-12-2024	21-01-2025	22-02-2025					
1	06:00 to 07:00	62.3	62.6	64.1	63.8	63.2					
2	07:00 to 08:00	64.5	61.9	64.3	65.4	66.2					
3	08:00 to 09:00	65.4	63.5	62.8	66.8	64.8					
4	09:00 to 10:00	66.1	64.8	65.6	64.8	65.7					
5	10:00 to 11:00	64.7	67.5	67.8	65.2	67.4					
6	11:00 to 12:00	65.6	67.3	65.4	67.8	67.2					
7	12:00 to 13:00	66.2	68.4	67.5	67.2	65.4					
8	13:00 to 14:00	67.2	64.2	66.9	66.4	65.7					
9	14:00 to 15:00	65.4	65.7	64.3	65.8	63.4					
10	15:00 to 16:00	66.9	68.4	66.9	65.7	65.1					
11	16:00 to 17:00	65.4	66.7	65.2	67.3	66.8					
12	17:00 to 18:00	66.2	64.3	66.4	65.9	66.2					
13	18:00 to 19:00	64.3	65.8	67.8	65.2	63.5					
14	19:00 to 20:00	64.7	62.6	64.3	63.5	64.5					
15	20:00 to 21:00	63.5	65.3	62.8	64.1	63.4					
16	21:00 to 22:00	63.1	62.9	63.1	61.5	62.6					
	Day Time			<75 dB (A)							



Multifield, forcing, Environmental Laboratory under The EPA, 1988 (03.04.3/021 to 29.03.2028)

NAM UNDARC EPRES-201275 Accordinal Tealing Laboratory (TC-L1.M1) (33.01.3031 to 33.09.2024)

CET-MARKET ACCORDING DAY & DW Consultant Organisation

UPCB Recognized

INCOMENTATION INCOMENTATION IN CONTINUES. Environmental Autitor (Loh-II) Certified Company CHIL Management System

Lo	ocation Name	CT-4 RMU-2					
Sr.	Sampling Date		Noise	Level Leq. dB(A) - Nigh	t Time		
No.	and Time	19-10-2024	26-11-2024	21-12-2024	21-01-2025	22-02-2025	
1	22:00 to 23:00	62.3	61.9	61.3	62.5	61.8	
2	23:00 to 24:00	63.5	64.2	63.2	62.4	63.6	
3	24:00 to 01:00	66.4	64.8	61.8	63.7	64.7	
4	01:00 to 02:00	64.3	65.1	64.7	62.5	63.2	
5	02:00 to 03:00	65.8	63.8	62.7	64.5	62.8	
6	03:00 to 04:00	64.3	62.7	63.5	63.1	63.5	
7	04:00 to 05:00	62.1	63.4	61.3	60.8	61.5	
8	05:00 to 06:00	61.5	61.5	60.4	61.4	61.1	
	Day Time	me <70 dB (A)					

**Test Method** 

IS: 9989 : 1981

Rajnish D. Gohil (Chemist)



Jaivik S. Tandel (Manager - Operations)

Regd. Office : 215, Royal Avcade, Near G.I.D.C., Office, Char Rasta, Vapi-396 195, Gujarat. Extended Work Office : G.I.D.C., Dahej-II, Bharuch, Gujarat. CIN: U73100GJ2007PTC051463



Multifield, Recog, Environmental Laboratory under The EPA, 1986 (03.04.3021 to 29.03.2028)

NAM EXCLUSIO 27025-20170 Accordinal Tealing Laboratory (TC-12.1651) (32.03.3037 to 33.09.2024)

CET-MART ACCORDED DA & DW Consultant Organisation

ILPIC B Recognized

INCOMESTICATION INCOMESTICATION Environmental Autitor (Lub-II) Certified Company OHI, Management System

	Results of Stack Monitoring											
Sr. No.	Parameter	Unit	Hot Water System-1 (Liquid Terminal)	Hot Water System-2 (Liquid Terminal)	Thermic Fluid Heater (Bitumin-1)	Thermic Fluid Heater (Bitumin-2)	GPCB LIMIT	Method of Test				
	1	•		Oct-24								
1	Particulate Matter	mg/Nm <sup>3</sup>	22.15	21.39	22.17	20.19	150	IS 11255 (Part - 1)				
2	Sulphur Dioxide as SO <sub>2</sub>	ppm	7.81	7.37	8.29	7.61	100	IS 11255 (Part - 2)				
3	Oxides of Nitrogen as NO <sub>x</sub>	ppm	21.12	22.81	20.41	18.85	50	IS 11255 (Part - 7)				
				Nov-24								
1	Particulate Matter	mg/Nm <sup>3</sup>	21.96	20.79	21.84	19.11	150	IS 11255 (Part - 1)				
2	Sulphur Dioxide as SO2	ppm	7.26	6.89	8.15	7.45	100	IS 11255 (Part - 2)				
3	Oxides of Nitrogen as NOX	ppm	20.85	21.74	19.17	18.97	50	IS 11255 (Part - 7)				
				Dec-24								
1	Particulate Matter	mg/Nm <sup>3</sup>	21.28	21.54	22.48	18.86	150	IS 11255 (Part - 1)				
2	Sulphur Dioxide as SO <sub>2</sub>	ppm	7.00	6.73	8.09	7.13	100	IS 11255 (Part - 2)				
3	Oxides of Nitrogen as NOx	ppm	19.94	20.96	19.26	19.21	50	IS 11255 (Part - 7)				
				Jan-25								
1	Particulate Matter	mg/Nm <sup>3</sup>	20.85	22.19	21.11	19.10	150	IS 11255 (Part - 1)				
2	Sulphur Dioxide as SO <sub>2</sub>	ppm	6.90	6.81	7.95	7.36	100	IS 11255 (Part - 2)				
3	Oxides of Nitrogen as NOx	ppm	18.79	21.07	19.28	19.13	50	IS 11255 (Part - 7)				



Phot No.51, Vibrant Basimes Park, NH No.51, ODC, Vapi-316395 Onit-Veloat Hispanet, India Phone + 91 240 2453966/2425610 Email: response@uette: Website: www.cert.in

Sr. No.	Parameter	Unit	Hot Water System-1 (Liquid Terminal)	Hot Water System-2 (Liquid Terminal)	Thermic Fluid Heater (Bitumin-1)	Thermic Fluid Heater (Bitumin-2)	GPCB LIMIT	Method of Test
				Feb-25				
1	Particulate Matter	mg/Nm <sup>3</sup>	21.63	19.83	20.96	19.83	150	IS 11255 (Part - 1)
2	Sulphur Dioxide as SO <sub>2</sub>	ppm	7.13	6.15	7.64	7.59	100	IS 11255 (Part - 2)
3	Oxides of Nitrogen as NO <sub>X</sub>	ppm	19.24	20.18	18.95	20.18	50	IS 11255 (Part - 7)
		·		Mar-25	·			
1	Particulate Matter	mg/Nm <sup>3</sup>	21.19	20.23	20.13	19.25	150	IS 11255 (Part - 1)
2	Sulphur Dioxide as SO <sub>2</sub>	ppm	7.42	6.57	8.11	7.41	100	IS 11255 (Part - 2)
3	Oxides of Nitrogen as NO <sub>x</sub>	ppm	20.61	21.14	19.39	20.48	50	IS 11255 (Part - 7)

R. D. Gohil

Rajnish D. Gohil (Chemist)



Jaivik S. Tandel (Manager - Operations)



Multifield, forcing, Environmental Laboratory under The EPA, 1988 (03.04.3/021 to 29.03.2028)

NAMA (1993)/1010 & 701275 - 2010/75 Accountered Ten/trog Lation story (TC-13.345) (33.05.30378 to 33.09.2024)

CET-MARKET ACCOMPANY ELA & GW Consultant Organization

UPCB Recognized

INCOMENTATION INCOMENTATION IN CONTINUES. Environmental Autiliar (Loh-II) Certified Company CH1, Management System

	Results of Stack Monitoring								
Sr. No	Parameter	Unit	D.G. Set-6, 7 & 8 (1250 KVA - CT2) Common Stack	D.G. Set-9 (1500 KVA - CT3)	D.G. Set-10 (1500 KVA - CT3)	D.G. Set-11 (1500 KVA - CT3)	GPC B LIMI	Method of Test	
			Mar-25						
			19-03-2025	17-03-2025	17-03-2025	17-03-2025	Т		
1	Particulate Matter	mg/Nm <sup>3</sup>	27.15	19.31	22.53	20.36	150	IS 11255 (Part - 1)	
2	Sulphur Dioxide as SO <sub>2</sub>	ppm	11.32	15.69	16.11	15.72	100	IS 11255 (Part - 2)	
3	Oxides of Nitrogen as NOx	ppm	23.58	27.32	29.63	24.91	50	IS 11255 (Part - 7)	
4	Carbon Monoxide	mg/Nm3	4.19	4.1	3.6	3.5		UERL/AIR/SOP/18	
5	Non Methyl Hydro Carbon	ppm	Not Detected	Not Detected	Not Detected	Not Detected		UERL/AIR/SOP/27	
Sr. No	Parameter	Parameter Unit		D.G. Set-12 (1500 KVA) - CT4	D.G. Set-13 (1500 KVA) - CT4	D.G. Set-14 (1500 KVA) - CT4	D.G. Set-1 (500 KVA) - DG House - MPT	GPC B LIMI	Method of Test
•			Mar-25						
			18-03-2025	18-03-2025	18-03-2025	19-03-2025	Т		
1	Particulate Matter	mg/Nm <sup>3</sup>	23.81	29.14	21.95	25.26	150	IS 11255 (Part - 1)	
2	Sulphur Dioxide as SO <sub>2</sub>	ppm	9.42	10.67	9.65	9.7	100	IS 11255 (Part - 2)	
3	Oxides of Nitrogen as NO <sub>X</sub>	ppm	21.38	25.3	19.47	31.13	50	IS 11255 (Part - 7)	
4	Carbon Monoxide	mg/Nm3	3.8	4.88	4.2	3.47		UERL/AIR/SOP/18	
5	Non Methyl Hydro Carbon	ppm	Not Detected	Not Detected	Not Detected	Not Detected		UERL/AIR/SOP/27	



Pliot No.51, Vileant Basimes Park, Net Route, 000C, Ves-356305 Olst-Velsed (Sugarat), India Phone + 912462483996/2825630 Email: response@uell.in: Weballe | www.uell.in

Laborat	6CC Berog Environmental story souther Yes EPA, 1548 04.3023 to 29.03.2028)	Ten/org Lat	a Pops - 20105 Accordination increasing CTC-10.0453 X27 In 23-06-20243	Consultant Organizati		anned ING 900 2 attor (bob-it) Certified Co		DRI 45001 BULE Carifford OPE Management System
Sr. No	Parameter	Unit	D.G. Set-2 (500 KVA) - DG House - MPT	D.G. Set-3 (500 KVA) - DG House - MPT	G House KVA) - DG House KVA) - DG Hou		GPC B LIMI	Method of Test
•			Mar-25					
			19-03-2025	26-03-2025	26-03-2025	26-03-2025		
1	Particulate Matter	mg/Nm <sup>3</sup>	28.53	23.96	28.15	22.46	150	IS 11255 (Part - 1)
2	Sulphur Dioxide as SO <sub>2</sub>	ppm	8.42	10.16	9.37	9.68	100	IS 11255 (Part - 2)
3	Oxides of Nitrogen as NO <sub>x</sub>	ppm	34.07	29.74	32.12	29.21	50	IS 11255 (Part - 7)
4	Carbon Monoxide	mg/Nm3	3.97	4.77	4.64	3.85		UERL/AIR/SOP/18
5	Non Methyl Hydro Carbon	ppm	Not Detected	Not Detected	Not Detected	Not Detected		UERL/AIR/SOP/27

R. D. Gohit

Rajnish D. Gohil (Chemist)



Jaivik S. Tandel (Manager - Operations)



MolEPhCC Recog Environmental Laboratory under The EPA, 1348 [03.04.3023 to 29.03.2028]

NAME COLUMN & MILES - 201075 Accordinal Tealing Laboratory (TC-L1.M1) (33.01.3031 to 33.09.2024)

DEP MARET ACCORDING DA & DW Consultant Organisation

UPCB Recognized

INCOMENTATION INCOMENTATION IN CONTINUES. Environmental Autitor (Luh-II) Certified Company CHI, Management System

## **RESULTS OF BORE HOLE WATER**

SR.NO.	TEST PARAMETERS	UNIT	Pump House-1	Pump House-2	Pump House-3	Near Unloading bays 05-03-2025	Near ETP 05-03-2025	TEST METHOD
1.	pH @ 25 ° C		8.18	7.16	8.22	7.46	8.24	IS 3025(Part 11):2022
2.	Salinity	ppt	3.4	1	1.1	1.2	1.3	APHA 24th Ed.,2023,2520 B
3.	Oil & Grease	mg/L	BDL(MDL:2.0)	BDL(MDL:2.0)	BDL(MDL:2.0)	BDL(MDL:2.0)	BDL(MDL:2.0)	IS 3025(Part 39):2021
4.	Hydrocarbon	mg/L	Not Detected	Not Detected	Not Detected	Not Detected	Not Detected	GC/GCMS
5.	Lead as Pb	mg/L	BDL(MDL:0.01)	BDL(MDL:0.01)	BDL(MDL:0.01)	BDL(MDL:0.01)	BDL(MDL:0.01)	IS 3025 (PART 47) 1994
6.	Arsenic as As	mg/L	BDL(MDL:0.01)	BDL(MDL:0.01)	BDL(MDL:0.01)	BDL(MDL:0.01)	BDL(MDL:0.01)	APHA 24th Ed.,2023,3114-C
7.	Nickel as Ni	mg/L	0.084	0.068	0.079	0.086	0.092	IS 3025 (PART 54) 2003
8.	Total Chromium as Cr	mg/L	BDL(MDL:0.05)	BDL(MDL:0.05)	BDL(MDL:0.05)	BDL(MDL:0.05)	BDL(MDL:0.05)	IS 3025 (PART 52) 2003
9.	Cadmium as Cd	mg/L	0.038	0.028	0.031	0.026	0.038	IS 3025(PART 41) 1992
10.	Mercury as Hg	mg/L	BDL(MDL:0.001)	BDL(MDL:0.001)	BDL(MDL:0.001)	BDL(MDL:0.001)	BDL(MDL:0.001)	APHA 24th Ed.,2023, 3112-B
11.	Zinc as Zn	mg/L	BDL(MDL:0.05)	BDL(MDL:0.05)	BDL(MDL:0.05)	BDL(MDL:0.05)	BDL(MDL:0.05)	IS 3025(PART 49) 1994
12.	Copper as Cu	mg/L	0.068	0.062	0.086	0.082	0.111	IS 3025 (PART 42) 1992
13.	Iron as Fe	mg/L	BDL(MDL:0.1)	0.242	0.386	0.588	0.143	IS 3025(PART 53) 2003
14.	Insecticides/Pesticides	μg/L	Absent	Absent	Absent	Absent	Absent	USEPA 8081 B
15.	Depth of Water Level from Ground Level	meter	1.9	2.1	2.1	2.2	2.1	

Perel

Mr. Nilesh Patel Sr. Chemist



Mr. Nitin Tandel **Technical Manager** 

Regd. Office : 215, Royal Arcade, Near G.I.D.C., Office, Char Rasta, Vapi-396 195, Gujarat. Extended Work Office : G.I.D.C., Dahej-II, Bharuch, Gujarat. CIN: U73100GJ2007PTC051463



Multifield, forcing, Environmental Laboratory under The EPA, 1988 (03.04.3/021 to 29.03.2028)

Г

NAMA (1993)/1010 & 701275 - 2010/75 Accountered Tenlorg Laboratory (TC-13.945) (33.03.3033 to 23.09.2024)

DEP MARET ACCORDING DA & DW Consultant Organisation

ILPC B Recognized

INCOMENTATION INCOMENTATION INCOMENTATION Environmental Autiliar (Ech-II) Certified Company OHS Management System

	Minimum Detection Lin	nit		
	Ambient Air Quality Monitori	ng		
Sr. No.	Test Parameter	Unit	MDL	
1	Particulate Matter (PM10)	μg/m3	5 μg/m3	
2	Particulate Matter (PM2.5)	μg/m3	5 μg/m3	
3	Sulphur Dioxide (SO2)	μg/m3	4 μg/m3	
4	Nitrogen Dioxide (NO2)	μg/m3	5 µg/m3	
5	Carbon Monoxide (CO)	mg/m3	0.01 mg/m3	
6	Ammonia (NH3)	μg/m3	5 μg/m3	
7	Ozone (O3)	μg/m3	5 μg/m3	
8	Lead (Pb)	μg/m3	0.5 μg/m3	
9	Nickle (Ni)	ng/m3	1 ng/m3	
10	Arsenic (As)	ng/m3	1 ng/m3	
11	Benzene	μg/m3	1µg/m3	
12	Benzo(o)Pyrene	ng/m3	0.1 ng/m3	
14	Hydro Carbon	μg/m3	1 μg/m3	
	Stack Emission Monitoring			
Sr. No.	Test Parameter	Unit	MDL	
1	Suspended particulate matter	mg/Nm3	2 mg/Nm3	
2	Sulphur Dioxide SOX	mg/Nm3	4 mg/Nm3	
3	Oxides of Nitrogen NOX	mg/Nm3	5 mg/Nm3	

## **ETP Water**

Regd. Office : 215, Royal Arcade, Near G.I.D.C., Office, Char Rasta, Vapi-396 195, Gujarat. Extended Work Office : G.I.D.C., Dahej-II, Bharuch, Gujarat. CIN: U73100GJ2007PTC051463



Plot No.54, Wincest Basimess Park. NET NO.48. GLDC., Vept-356395 Dist-Maliael Hisganat), Invalia Phone + 91 260 2483966/2425610 Email: response@uerLin Website : www.uerLin

Multifield, Recog, Environmental Laboratory under The EPA, 1986 (03.04.3021 to 29.03.2028)

NAM EXCLUSIO 27025-20170 Accordinal Tealing Laboratory (TC-12.1651) (32.03.3037 to 33.09.2024)

CET-MART ACCORDED DA & DW Consultanti Organization

INFOR Recognized

INCOMESTICATION INCOMESTICATION Environmental Autitor (Lub-II) Certified Company OHI, Management System

Sr. No.	Test Parameter	Unit	MDL		
1	Colour	Pt. Co. Scale	5		
2	pH @ 27 ° C		2		
3	Temperature	0C	5		
4	Total Suspended Solids	mg/L	4		
5	Total Dissolved Solids	mg/L	4		
6	COD	mg/L	2		
7	BOD (3 days at 27 0C)	mg/L	1		
8	Chloride (as Cl) -	mg/L	1		
9	Oil & Grease	mg/L 4			
10	Sulphate (as SO4)	mg/L 1			
11	Ammonical Nitrogen	mg/L 5			
12	Phenolic Compound	mg/L 0.1			
13	Copper as Cu	mg/L 0.05			
14	Lead as Pb	mg/L	0.01		
15	Sulphide as S	mg/L	0.05		
16	Cadmium as Cd	mg/L	0.003		
17	Fluoride as F	mg/L	0.2		
18	Residual Chlorine	mg/L	0.1		
19	Percent Sodium	%			
20	Sodium Absorption ratio				



Plot No.54, Wincest Basimess Park. NET NO.48. GLDC., Vept-356395 Dist-Maliael Hisganat), Invalia Phone + 91 260 2483966/2425610 Email: response@uerLin Website : www.uerLin

Multifield, Recog, Environmental Laboratory under The EPA, 1986 (03.04.3021 to 29.03.2028)

NAM EXCLUSIO 27025-20170 Accordinal Teniting Laboratory (TC-LILMEN) (33.03. JOJI In JJ.09.2024)

CET-MART ACCORDED DA & DW Consultanti Organization

INFOR Recognized Environmental Autilior (Ich-II) Certified Company CHE Management System

INCOMESTICATION INCOMESTICATION

	MARINE WATER								
Sr. No.	Test Parameter	Unit	MDL						
1	рН		5						
2	Temperature	oC	5						
3	Total Suspended Solids	mg/L	4						
4	BOD (3 Days @ 27oC)	mg/L	1						
5	Dissolved Oxygen	mg/L	0.2						
6	Salinity	ppt	0.01						
7	Oil & Grease	mg/L 2							
8	Nitrate as NO <sub>3</sub>	μmol/L 0.4							
9	Nitrite as NO <sub>2</sub>	μmol/L 0.04							
10	Ammonical Nitrogen as NH <sub>3</sub>	μmol/L	0.8						
11	Phosphates as PO <sub>4</sub>	μmol/L	0.4						
12	Total Nitrogen	μmol/L	2.2						
13	Petroleum Hydrocarbon	μg/L	0.1						
14	Total Dissolved Solids	mg/L	4						
15	COD	mg/L	2						



Plot No.54, Wincest Basimess Park. NET NO.48. GLDC., Vept-356395 Dist-Maliael Hisganat), Invalia Phone + 91 260 2483966/2425610 Email: response@uerLin Website : www.uerLin

Multifield, Recog, Environmental Laboratory under The EPA, 1986 (03.04.3021 to 29.03.2028)

NAM EXCLUSIO 27025-20170 Accordinal Teniting Laboratory (TC-LILMEN) (33.03. JOJI In JJ.09.2024)

CET-MART ACCORDED DA & DW Consultanti Organization

INFOR Recognized Environmental Autitor (Lub-II) Certified Company OHI, Management System

INCOMESTICATION INCOMESTICATION

	Sea SEDIMENT									
Sr. No.	Test Parameter	Unit	MDL							
1	Organic Matter	%	0.5							
2	Phosphorus as P	μg/g	1							
3	Texture									
4	Petroleum Hydrocarbon	µg/g	0.1							
5	Aluminum as Al	%	0.1							
6	Total Chromium as Cr+3	μg/g	2							
7	Manganese as Mn	μg/g	1							
8	Iron as Fe	%	0.1							
9	Nickel as Ni	μg/g	1							
10	Copper as Cu	μg/g	1							
11	Zinc as Zn	μg/g	1							
12	Lead as Pb	μg/g	1							
13	Mercury as Hg	μg/g	0.05							



Plot No.342 Wilcard Basimus Park. NET NO.48. GLDC., Vept-356395 Dist-Maliael Hisganat), Invalia Phone + 91 260 2483966/2425610 Email: response@uerLin Website : www.uerLin

Multifield, forcing, Environmental Laboratory under The EPA, 1988 (03.04.3/021 to 29.03.2028)

NAM UNDARC ETRES 20125 According Ten/trog Lation story (TC-13.345) (33.05.30378 to 33.09.2024)

DEP MARET ACCORDING DA & DW Consultant Organisation

UPCS Recognized Environmental Autiliar (Ich-II) Certified Company CHE Management System

INCOMENTATION INCOMENTATION IN CONTINUES.

	BORE HOLE WATER									
Sr. No.	Test Parameter	Unit	MDL							
1	pH @ 25 ° C		5							
2	Salinity	ppt								
3	Oil & Grease	mg/L	2							
4	Hydrocarbon	mg/L	0.1							
5	Lead as Pb	mg/L	0.01							
6	Arsenic as As	mg/L	0.01							
7	Nickel as Ni	mg/L 0.02								
8	Total Chromium as Cr	mg/L 0.05								
9	Cadmium as Cd	mg/L	0.003							
10	Mercury as Hg	mg/L 0.001								
11	Zinc as Zn mg/L 0									
12	Copper as Cu	mg/L	0.05							
13	Iron as Fe	mg/L	0.1							
14	Insecticides/Pesticides	μg/L	0.1							
15	Depth of Water Level from Ground Level	meter								

## Annexure – 6



PCB ID: 17739

#### APSEZL/EnvCell/2024-25/094

Date: 04/02/2025

#### To, **The Regional Officer, Regional Office (Kutch-East)**, Gujarat Pollution Control Board, Gandhidham, 370201.

## Sub : Submission of compliance to observation/suggestion/instruction made by GPCB officials during inspection.

Reference : GPCB Inspection letter dated 30.01.2025, PCB ID: 17739.

Respected Sir,

With reference to the aforementioned subject, Adani Ports and Special Economic Zone Limited (APSEZL) hereby submits the compliance details and responses concerning your observations and remarks as outlined below:

Sr. No.	Inspection Remarks	Compliance
1.	To comply the conditions of Environmental Clearance.	APSEZL has recently been granted the Environment & CRZ Clearance Order by the Ministry of Environment, Forest and Climate Change (MoEF&CC) on date 13.08.2024, for the "Expansion of Waterfront Development Plan (WFDP)" at Mundra. APSEZL is complying with the stipulated conditions in accordance with the granted order on 13.08.2024. The EC & CRZ Compliance Report for the period from April 2024 to September 2024 was submitted to the respective government bodies via email dated 30.11.2024 and was also uploaded to the "Parivesh Portal" of MoEF&CC. Acknowledgement copy of Parivesh Portal is attached as <b>Annexure - 1</b> .
2.	To submit the details production, water consumption, wastewater generation, fuel consumption, hazardous waste generation & disposal for last thee months.	Details of cargo handling, water consumption, wastewater generation, fuel consumption, and hazardous waste generation and disposal for the past three months (Oct-2024 to December-2024) are attached as <b>Annexure - 2</b> .

Adani Ports and Special Economic Zone Ltd Adani House, PO Box No. 1 Mundra, Kutch 370 421 Gujarat, India Tel +912838255000 Fax +9128382551110 info@adani.com www.adani.com

- GPCB Inspection Wisit Reppondented Strug 2020202020 ploaded in XGN on 04/02/2025 20:06:10 from IP No: 172.16.31.15.

 Note: IP of machine is captured by the browser of client machine.IP is depends upon the Internet Service Provider. Registered Office: Adani Corporate House, Shantigram, Nr. Vaishno Devi Circle, S.G. Highway, Khodiyar, Ahmedabad –



Kindly consider our compliance against the given written instructions dated  $30^{th}$  January 2025 and acknowledge the same.

Thank you Yours Faithfully,

For, Adani Ports and Special Economic Zone Limited



Bhagwat Swaroop Sharma Head – Environment

Encl: As above

<u>Copy to:</u> The Unit Head, GPCB – Head Office, Paryavaran Bhavan Sector 10 A, Gandhi Nagar 382010.

Adani Ports and Special Economic Zone Ltd Adani House, PO Box No. 1 Mundra, Kutch 370 421 Gujarat, India Tel +91 2838 25 5000 Fax +91 2838 25 51110 info@adani.com www.adani.com

- GPCB Inspection Wisit Reppondented and 020202080 ploaded in XGN on 04/02/2025 20:06:10 from IP No: 172.16.31.15.

 Note: IP of machine is captured by the browser of client machine.IP is depends upon the Internet Service Provider. Registered Office: Adani Corporate House, Shantigram, Nr. Vaishno Devi Circle, S.G. Highway, Khodiyar, Ahmedabad – 382421, Gujarat, India



#### ANALYSIS REPORT FOR WATER / WASTE WATER SAMPLE

Sample ID:476434 - Analysis Completion: 11/02/2025

Ports and harbour, jetties and dredging operations / LAB Inward : 9067

Gujarat Pollution Control Board, Kutch West Katira Commercial Complex-1, First Floor Near Income Tax office, Manglam Char rasta ,Sanskar nagar, BHUJ - 370 001

#### TEST REPORT

Test Report No. : 9067			Date: 1	4/02/2025		
1. Name of the Customer	: Adani Po	rts & Special Economic Zone Ltd 17739				
2. Address	: 169/P,AT	<b>C-NAVINAL ISLAND, MUNDRA, KUTCH</b>				
	Mundra-	370421, Taluka : Mundra, District : Kutch E	ast, GIDC : MPSEZ			
3. Nature of Sample	: REP-Rep	resentative/Grab, (Insp Type : APP-On App	olication)			
4. Sample Collected By	: S. S. Cha	uhan, DEE				
5. Quantity of Sample Received	: 5 lit					
6. Code No. of the Sample	: 476434					
7. Date & Time of Collection & Inwarding	: 30/01/202	5, (1800 to 1800) & 03/02/2025				
8. Date of Start & Completion of Analysis	: 03/02/202	5 & 11/02/2025				
9. Sampling Point	: From fin	al outlet of ETP ~				
10. Flow Details (Remarks)	:					
11. Mode of Disposal	: On land f	for plantation & gardening within the premi	ses			
12. Ultimate Receiving Body	: onland f	or irrigation.				
13. Temperature on Collection	: 29 & pH Range on pH Strip :7 to 8 on pH strip					
14. Carboys Nos for	: W-2 & C	Color & Appearance :Colourless				
15. Water Consumption & W.W.G (KLPD)	: Ind :1304	.110, Dom :370.000 & Ind :90.310, Dom :20	63.000			
D Demonster	11	Taat Mathad	Downo of Testing	Desult		

Sr	Parameter	Unit	Test Method	Range of Testing	Result
1	Temperature	Centigrade	IS: 3025 (Part – 9) – 1984(Reaffirmed 2006)	Ambient oC - 60 oC	29
2	рН	pH Units	4500 H+ B APHA Standard Methods 23rd edi.2017	1 – 14 pH value As or	7.03
3	Colour	Pt.Co.Sc.	2120 B APHA Standard Methods 23rd edi. 2017	2 - to 99 Hazen & 1-50	5.0
4	Total Dissolved Solids	mg/l	Gravimetric method. (2540 C APHA Standard Method	10 – 200000 mg/L	496
5	Suspended Solids	mg/l	Gravimetric method. (2540 D APHA Standard Method	2 – 10000 mg/L	10
6	Ammonical Nitrogen	mg/l	1).Titrimetric method (4500 NH3 B & C APHA Standar	1 - 2000 mg/l.	0.56
7	Percent Sodium	%Na	IS11624-1986(Reaffirmed 2009)	0.01 – 100%.	28
8	Chloride	mg/l	Argentometric method. (4500 CI? B APHA Standard N	1 - 50000 mg/l	230
9	Sulphate	mg/l	APHA(23rd edi) 4500 SO4 E	2-40mg/l	80
10	Chemical Oxygen Demand	mg/l	APHA (23rd Edition)- 5220 B Open Reflux Method-20	5.0- 50000 mg/l	25
11	Oil & Grease	mg/l	Liquid – Liquid Partition Gravimetric method. (5520 B	01 – 1000 mg/l	<1.0
12	Phenolic Compounds	mg/l	4 Amino Antipyrene method without Chloroform Extra	0.1 – 50 mg/l	BDL
13	B.O.D (3 Days 27oC)	mg/l	3 – Day BOD test. (IS 3025 (Part 44) 1993 Reaffirmed	05–50000 mg/l	<5.0
14	Sodium Absorption Ratio(SAR)	SAR	IS11624-1986(Reaffirmed 2009)	1 – 50 v Meq/L	1.8

Laboratory Remarks : approve By:325-h.o\_325 Dt.: 14/02/2025

S. R Parmar

#### Field Observation :

Note : 1.\* - These parameters are NOT covered under the scope of NABL.

- 2. The results refer only to the tested samples and applicable parameters. Endorsement of products is neither inferred nor implied.
- 3. Samples will be destroyed after 10 days from the date of issue of test report unless otherwise specified.
- 4. This report is not to be reproduced wholly or in part or used in any advertising media without the permission of the Board in writing.
- 5. The Board is not responsible for the authenticity for the samples not collected by the Board's officials.
- 6. Total liability of our laboratory is limited to the invoiced amount. Any dispute arising out of this report is subject to Gujarat Jurisdiction only.

7. Permissible Limits: as per Schedule VI of EPA Rules, 1986 as ammended by Second and Third ammendment 1993 for Effluents

- 8. Physicochemical and microbiological parameters, Std.Methods for Water and Waste Water- 23rd Edition by APHA.
- 9. Bioassay test (for toxicity) -IS:6582:Part-2:2001; Reaffirmed 2007.

# Annexure – 7



CII-ITC Centre of Excellence for Sustainable Development



## **Certificate of Validation**

### Zero Waste to Landfill Achievement

Presented to

### **Mundra Port**

Adani Ports and Special Economic Zone Ltd At & Post – Mundra, Gujarat–370405, India

This is to certify that **Mundra Port** has successfully achieved the **Zero Waste to Landfill (ZWL) Platinum – Class I Rating** by demonstrating outstanding leadership in waste management practices through:

- Waste Diversion Rate: Attaining a diversion rate of 99.61% from landfill through the adoption and implementation of the 5R principles Reduce, Reuse, Repurpose, Recycle, and Recover.
- Sustained Commitment: Maintaining ongoing compliance through participation in annual surveillance audits to ensure conformance and adherence to ZWL principles.





Seema Arora Deputy Director General Confederation of Indian Industry

#### Certificate Issued on: 03 May 2025

Certificate No.: CII/ZWL/2025/001

Validity of Certification: From 23 December 2024 to 22 December 2027

Initial Certification: TUV/ZWLMS/2021/Adani Ports/0501

This certification is awarded based on the evidence submitted and verified during the assessment period. The certified organization bears sole responsibility for the accuracy of submitted data and for maintaining ongoing compliance. For detailed terms of certification, audit findings, and evaluation methodology, please refer to the attached Annexure.

# Annexure – 8



Sr.	Activity	Cost	Budgeted Cost (INR in Lacs)		
No.		2022 - 23	2023 – 24	2024 - 25	2024 - 25
1.	Environmental Study / Audit and Consultancy	7.32	22.67	40.46	27
2.	Legal & Statutory Expenses	12.32	8.60	17.37	13
3.	Environmental Monitoring Services	15.32	13.37	17.27	19.20
4.	Hazardous / Non-Hazardous Waste Management & Disposal	104.035	130.11	122.46	172.40
5.	Environment Days Celebration and Advertisement / Business development	2.53	3.42	1.85	4.00
6.	Treatment and Disposal of Bio- Medical Waste	2.29	2.28	2.39	2.28
7.	Mangrove Plantation, Monitoring & Conservation	35.0	15	0	0
8.	Other Horticulture Expenses	956	904	570	831
9.	O&M of Sewage Treatment Plant and Effluent Treatment Plant (including STP, ETP of Port & SEZ & Common Effluent Treatment Plant)	141.33	186.94	164.31	195.41
10.	Expenditure of Environment Dept. (Apart from above head)	90.136	80.39	93.40	75.92
	Total	1366.28	1366.78	1029.51	1340.21

### Cost of Environmental Protection Measures

# Annexure – 9



### Compliance Report of CIA Study Environment Management Plan

S. No.	Identified environmenta I and social impacts for the fully developed scenario (year 2030) Land Use Chan	Type of Impact & Magnitud e1	Environment management plans adopted or being adopted by APSEZ as per permits, clearances, applicable regulations and guidelines etc.	Additional Risk Mitigation Measures/ESMP	Responsible agency	Timeframe for implementation	Compliance
1.1	It is predicted that the built up land in the rural areas would increase by	Level - 1	APSEZ has developed two townships (Shantivan and Samudra) presently	The existing townships will be expanded to accommodate about 4 lakh	APSEZ	As and when Required	APSEZ has developed two townships (Shantivan and Samudra) accommodating 4677 households and associated infrastructure facilities. Accommodation is made available for all interested employees working within Adani group & SEZ industries. Out of which
	an order 50% from the baseline 2015.		accommodati ng 1668 households. Necessary permissions	people when the APSEZ is fully developed.	93.65 % township within AF	<ul><li>93.65 % Occupancies are accommodated within the townships and rest are available for employees working within APSEZ.</li><li>At present 81 nos. of industries (processing &amp; non-</li></ul>	
	New settlements near the SEZ area might create slums.		from concerned authorities were already obtained for the				processing) are present within the SEZ (61 nos. are in operation). Township facilities are also made by some of SEZ industries within Mundra town for their employees with basic infrastructure facilities and requirements.
	Unorganized urban development leading to		development of townships and Associated				Most of the employees working in SEZ industries are residing in Mundra township having all basic requirements and associated facilities.
	poor sanitation and proliferation		infrastructure facilities.				The existing social infrastructure facilities are adequate for present development at APSEZ. The existing townships with associated facilities will be



S. No.	Identified environmenta I and social impacts for the fully developed scenario (year 2030)	Type of Impact & Magnitud e1	Environment management plans adopted or being adopted by APSEZ as per permits, clearances, applicable regulations and guidelines etc.	Additional Risk Mitigation Measures/ESMP	Responsible agency	Timeframe for implementation	Compliance
	of vectors and disease.						expanded as per requirement. APSEZ has also been granted permission for receiving domestic sewage @ 2.5 MLD from Mundra village (which was earlier discharged into open area within Mundra region) into wastewater treatment plant for treatment and disposal. APSEZ has already started receiving of domestic sewage from Mundra, which abates the poor sanitation and unhygienic condition within Mundra region. Total project cost for laying domestic sewage underground pipeline with other associated facilities from Mundra to APSEZ is 362 Lacs.
1.2	Once the project is fully developed, due to increase in built up land in the APSEZ area, there will be an increase in the storm water runoff from the facility.	Level-1	The study area experiences scanty rainfall less than 400 mm/year. Considering the natural gradient, ASPEZ have designed and implemented storm water	Technical feasibility study can be carried out to explore the possibility of developing storm water collection ponds to utilize maximum possible storm water runoff for dust suppression in the coal yard areas during non-rainy days.	APSEZ	Technical Study - one time, Implementation - Continual process	Presently, ~ 39 % area is already developed & ~ 13% area is under construction phase out of the total SEZ area At present all existing coal yards are designed with drain, for collection of water during water sprinkling and rainfall, which is carried away to dump pond. Supernatant water from dump pond is being collected and used for dust suppression activities or after sedimentation, discharged to sea. Details of drain and dump pond has been submitted along with EC compliance report (Oct 19 to March 20). Analysis of said water discharging into sea during monsoon season is being carried out (twice in a year during monsoon) through NABL / MoEF&CC accredited



S. No.	Identified environmenta I and social impacts for the fully developed scenario (year 2030)	Type of Impact & Magnitud e1	Environment management plans adopted or being adopted by APSEZ as per permits, clearances, applicable regulations and guidelines etc.	Additional Risk Mitigation Measures/ESMP	Responsible agency	Timeframe for implementation	Compliance
			drains in the existing facility to meet the peak daily rainfall of 440 mm/hr. Hence flooding of water in the neighboring areas is not envisaged.				<ul> <li>laboratory. The analysis report of the same shows there is no any contamination. The report of the same is was submitted during the compliance report submission for the period Apr'24 to Sep'24.</li> <li>During compliance period FY 2024-25 total recorded rain fall was <b>1365 mm</b> observed, which was much less than the design capacity of existing storm water drainage system. So our existing storm water management facility is adequate to handle the storm water runoff from the area. Hence flooding of water in the neighboring areas is not envisaged.</li> </ul>
			As per the directions given in the environment al clearance issued for the proposed Multi- Product SEZ and CRZ clearance for Desalination, sea water intake, outfall	The channel depth in all the natural streams shall be maintained to accommodate peak flood flow during the monsoon and periodical de- silting activities in the natural steams passing through the APSEZ area	APSEZ, District Administratio n* and Irrigation department	As and When Required	Presently there is no Desalination plant, sea water intake and outfall facility developed as part of EC & CRZ clearance of Multiproduct SEZ. The project will be designed and implemented as per requirement without disturbing the natural flow of rainwater in all the seasonal streams.



S. No.	Identified environmenta I and social impacts for the fully developed scenario (year 2030)	Type of Impact & Magnitud e1	Environment management plans adopted or being adopted by APSEZ as per permits, clearances, applicable regulations and guidelines etc.	Additional Risk Mitigation Measures/ESMP	Responsible agency	Timeframe for implementation	Compliance
			facility and pipeline project, the master plan of the project was designed and being implemented without disturbing the natural flow of rainwater in all the seasonal streams.				
1. 3	Due to conservatio n and protection of mangroves in the designated conservatio n area, it has been predicted	Positive Impact with ecologi cal benefits	In addition to conservation of the identified 1254 ha mangrove areas around Mundra port and SEZ, APSEZ has taken up large scale	APSEZ will continue mangrove afforestation as per the commitment made with concerned regulatory authority	APSEZ	Short Term	<ul> <li>APSEZ has carried out mangrove afforestation in 4140</li> <li>ha. area across the coast of Gujarat till date. Total expenditure for the same till date is INR 1592.8 lakh. No further mangrove afforestation is pending w.r.t. commitment made with concerned regulatory authority for APSEZ, Mundra project.</li> <li>1. NCSCM (MoEF&amp;CC promoted Government Agency) study on comprehensive and integrated plan for preservation and conservation of mangroves and associated creeks in and around</li> </ul>



S. environmenta No. I and social impacts for the fully developed scenario (year 2030)	Impact & ma Magnitud pla e1 or ad AF pe cla ap	nvironment anagement ans adopted being dopted by PSEZ as per ermits, earances, oplicable gulations ad guidelines cc.	Additional Risk Mitigation Measures/ESMP	Responsible agency	Timeframe for implementation	Compliance
that the current mangrove footprint area would marginally increase in next 15 years due to natural growth. This will enhance the overall biodiversity in the local coastal eco- system.	m at au au au au cu G G ir cu W	nangrove ifforestation ictivities in in area of nore than 2800 ha at 2800 ha at 2800 ha at 2800 ha t 2800 ha at 2800 ha a				APSEZ in year 2016-17. The cost of said study was 3.15 Cr, which was incurred by APSEZ.As a part of mangrove conservation plan, APSEZ has done following activities.a. Monitoring of mangrove distribution in creeks in and around APSEZ and shoreline changes in Bocha island through NCSCM, Chennai. The cost of the said study was INR 23.56 Lacs incurred by APSEZ.b. Tidal observation in creeks in and around APSEZ The cost of the said activity was INR 1.0 Lacs incurred by APSEZ.c. Algal & Prosopis removal from Mangrove area - The cost of the said activity was Rs. 150000 during FY 2024-25. The algal removal report is attached as Annexure - 4.d. Awareness of mangroves importance in surrounding communities & Fodder support - The expenditure for fodder supporting activities was approx. 410.48 Lacs during FY 2024-25 which was incurred by APSEZ. This is activity is being done on continuous basis as a part of CSR activity.Summary of Conservation of mangroves:Monitoring Agency



S. No.	Identified environmenta I and social impacts for the fully developed scenario (year 2030)	Type of Impact & Magnitud e1	Environment management plans adopted or being adopted by APSEZ as per permits, clearances, applicable regulations and guidelines etc.	Additional Risk Mitigation Measures/ESMP	Responsible agency	Timeframe for implementation	Compliance				
							Mangrove mapping Year		Mangrove cover total Area (Ha.)	Hac.	%
							2011		2094	-	-
							2011 to 2016-17	NCSCM	2340	246	11.75%
							2017 to 2019 till March	NCSCM	2596	256	10.94%
							2019 to 2021 till March	GUIDE	2723	127	4.89%
							Total		2723	629	
							creek syste Ha) to 2021 As a part of mangrove undertaken	m in and ar (2723 Ha) <b>is</b> of GCZMA re	e in mangro ound APSEZ 5 629 Ha (30 ecommendat n action p ctivities. Compl	from 21 <b>%).</b> ions an Ian, Af	011 (2094 d NCSCM



S. No.	Identified environmenta I and social impacts for the fully developed scenario (year 2030)	Type of Impact & Magnitud e1	Environment management plans adopted or being adopted by APSEZ as per permits, clearances, applicable regulations and guidelines etc.	Additional Risk Mitigation Measures/ESMP	Responsible agency	Timeframe for implementation	Compliance
							N o.APSEZ entrusted NCSCM, Chennai to carry out Monitoring of mangrove distribution in creeks in and around APSEZ and shoreline changes in Bocha island.1.Mangrove monitoring in and around APSEZ• APSEZ entrusted NCSCM, Chennai to carry out Monitoring of mangrove distribution in creeks in and around APSEZ and shoreline changes in Bocha island.• As a part of this study, overall growth of mangroves in the creeks in and around APSEZ was assessed comparing Google earth images of 2017 & 2019 and it is observed that there was increase in mangrove cover between March 2017 and September 2019 to the extent of 256 Ha, which is about 10.94%.• This suggests that the mangroves and the tidal system in the creeks remain undisturbed over this period. Analysis of data between categories indicated that there was an increase in dense mangroves and also conversion of scattered to sparse which also shows that the growth of mangroves in a progressive direction.• Hence, there is an overall growth of mangroves in creeks in and around APSEZ, Mundra is 502 Ha between 2011 and 2019.• The cost of the said study was INR 23.56 Lacs incurred by APSEZ.



S. No.	Identified environmenta I and social impacts for the fully developed scenario (year 2030)	Type of Impact & Magnitud e1	Environment management plans adopted or being adopted by APSEZ as per permits, clearances, applicable regulations and guidelines etc.	Additional Risk Mitigation Measures/ESMP	Responsible agency	Timeframe for implementation	Compliance
							<ul> <li>According to GUIDE Mangrove monitoring study report November 2023 (the report was submitted during the last compliance report submission Apr'23 to Sep'23),) the distribution of mangroves in Kotadi, Baradi mata, Navinal, Bocha and Khari creeks as well as in the Bocha island was studied using LISS IV satellite images for the duration of March 2019 to March 2021. The mangrove cover in the creeks in and around APSEZ showed a positive trend from March 2019 to March 2019 to March 2019 to March 2021, with an overall increase of 52.79 ha (1.9%) compared to the cover during the year 2019. The total mangrove cover during 2019 was 2670 ha which has increased to 2723 ha during the year 2021.</li> <li>Hence, overall increase in mangrove cover area in creek system in and around APSEZ from 2011 (2094 Ha) to 2021 (2723 Ha) is 629 Ha (30%).</li> <li>The cost of the said study was INR 23.60 Lacs incurred by APSEZ.</li> </ul>
							Summary of Mangrove mapping and monitoring (from 2011 to 2021):



S. No.	Identified environmenta I and social impacts for the fully developed scenario (year 2030)	Type of Impact & Magnitud e1	Environment management plans adopted or being adopted by APSEZ as per permits, clearances, applicable regulations and guidelines etc.	Additional Risk Mitigation Measures/ESMP	Responsible agency	Timeframe for implementation	Compliance				
								Mangr ove	Mangr ove	co	angrove ver area
								mappi ng	cover total		creased
								Year	Area (Ha.)	Ha c.	%
								2011	2094	-	-
								2011 to 2016- 17	2340	24 6	11.75%
								2017 to 2019 till March	2596	25 6	10.94%
								2019 to 2021 till March	2723	12 7	4.89
								Total	2723	62 9	
							2. Tidal observation in creeks		tions at lo	cation	the tidal is similar to ta, Navinal,



S. No.	Identified environmenta I and social impacts for the fully developed scenario (year 2030)	Type of Impact & Magnitud e1	Environment management plans adopted or being adopted by APSEZ as per permits, clearances, applicable regulations and guidelines etc.	Additional Risk Mitigation Measures/ESMP	Responsible agency	Timeframe for implementation	Compliance
							and around APSEZBocha and Khari creeks under the guidance of NCSCM.The observed tidal ranges indicate that the creeks experience normal tidal ranges, adequate for the growth of mangroves.The cost of the said activity was INR 1.0 Lacs.Algal and Prosopis growth from mangrove areasAlgal and Prosopis growth monitoring was done in and around mangrove area and algal encrustation was found in some of the mangrove areas, which has been removed manually.The cost of the said activity was Rs. 150000 during FY 2024-25. The algal removal report is attached as Annexure - 4.A.Awareness of mangroves importance in surrounding communitie sSAdani Foundation - CSR Arm of Adani group has done awareness camps/activities created in the community regarding importance of mangroves. Adani Foundation provides Good Quality dry and green fodder to 24 Villages. Project is covering total 15005 Cattels and hence enhancing cattle productivity. Dry Fodder 15,74,250Kg Green - 51,66,805 Kg.Awareness of mangroves importance in surrounding communities & Fodder support - The expenditure for fodder



S. No.	Identified environmenta I and social impacts for the fully developed scenario (year 2030)	Type of Impact & Magnitud e1	Environment management plans adopted or being adopted by APSEZ as per permits, clearances, applicable regulations and guidelines etc.	Additional Risk Mitigation Measures/ESMP	Responsible agency	Timeframe for implementation	Compliance
							<ul> <li>supporting activities was approx. 410.48 Lacs during FY 2024-25, which was incurred by APSEZ.</li> <li>Grass Land development; 213 acres of gauchar land has been cleaned and allocated for Grass land development with strong Community Contribution and Mobilization.</li> <li>Other than this dedicated security guard with gate system deployed by APSEZ across the coastal area and no any unauthorized persons allowed within coastal as well as mangrove areas.</li> <li>APSEZ has celebrated the International Day for the Conservation of the Mangrove Ecosystem on 24th to 26th July 2024 to raise awareness of the importance of mangrove ecosystems as "a unique, special and vulnerable ecosystem". The report for the same was submitted during the compliance report submission for the period Apr'24 to Sep'24.</li> <li>Refer CSR report attached Assnexure – 3.</li> <li>To comply with the GCZMA recommendations regarding mangrove monitoring at every 2 years, presently APSEZ has awarded the work order to</li> </ul>



S. No.	Identified environmenta I and social impacts for the fully developed scenario (year 2030)	Type of Impact & Magnitud e1	Environment management plans adopted or being adopted by APSEZ as per permits, clearances, applicable regulations and guidelines etc.	Additional Risk Mitigation Measures/ESMP	Responsible agency	Timeframe for implementation	Compliance
							<ul> <li>NCSCM, Chennai vide order no. 4802055905, dated 24/09/2024 with cost 45.87 Lacs for mangrove mapping in and around APSEZ March 2021 to March 2023.</li> <li>NCSCM has conducted ground truthing during 5th to 7th Mar'25 &amp; 22nd to 27th Apr'25 in and around our APSEZ area for mangrove mapping &amp; study work has been completed. Final Mangrove mapping report is awaited from NCSCM.</li> </ul>
1. 4	Developmen t activities along the coast might cause certain changes in hydro- dynamic characterist ics along the shoreline. Shoreline of any area also can be influenced by storm surges and		Detailed hydro- dynamic modelling and shoreline change prediction for a fully developed APSEZ facility has been studied. The study reveals that the erosion and accretion in the study	It is recommended to map the coastal morphology (Shoreline) at least once in three years	APSEZ	Continual Process	<ul> <li>Shore line change aspect has been studied in detail as part of following two studies;</li> <li>Bathymetry &amp; Topography study, preparation of plan for protection of creeks/ mangrove area including buffer zone, mapping of co-ordinates, running length, HTL, CRZ boundary.</li> <li>A Regional Impact Assessment study to identify impacts of all the existing as well as proposed project activities in Mundra region.</li> <li>As per the outcome of these studies, no erosion is observed on the coast of the project area. As part of the Regional Impact Assessment study, the possible changes in shoreline that may occur due to the proposed developments in 10 km area on either side of the waterfront development project have been predicted. It has been inferred from the modelling study that the shift in the shoreline will be less than 0.5 m/year, which reconfirms that the APSEZ facility would pose insignificant impact on the Mundra</li> </ul>



No. I and s impac the fu develo scena	onmenta Impact social Magnit its for e1 illy oped	: & management	Additional Risk Mitigation Measures/ESMP	Responsible agency	Timeframe for implementation	Compliance
other natur proce	ral	area at the end of 15th year will be within the designated criteria of ± 0.5 m/year. which reconfirms that the waterfront development activities of APSEZ would pose insignificant impact on the Mundra shoreline.				<ul> <li>shoreline. Accretion is observed at South port and at West port due to approved reclamation activities.</li> <li>Based on the study outcome, it is recommended to map the coastal morphology (shoreline change) at least once in three years.</li> <li>Shoreline change study was carried out by M/s. Gujarat Institute of Desert Ecology, Bhuj in 2022 as a part of the Environmental Management Plan (EMP) compliance with the CIA study. The cost of said study was INR 17.39 Lacs.</li> <li>As per GUIDE study, the rate of shoreline changes statistics on a time series of multiple shoreline positions of a totally 43 km coastline stretches (16 km on the west side and 27 km on the east side of Adani main port) on either side of Adani Ports and Special Economic Zone Ltd (APSEZL) has been taken into account for the calculation by using satellite images.</li> <li>As a part of the NGT direction, the shoreline change analysis has been carried out for the years 2015-2022 to study the immediate changes after the commissioning of the port and initiation of the activities (September 2015) for short-term variation for the year 2015-2022 using EPR method has been carried out.</li> </ul>



S. No.	Identified environmenta I and social impacts for the fully developed scenario (year 2030)	Type of Impact & Magnitud e1	Environment management plans adopted or being adopted by APSEZ as per permits, clearances, applicable regulations and guidelines etc.	Additional Risk Mitigation Measures/ESMP	Responsible agency	Timeframe for implementation	Complia	nce			
							interval	time)	he rate of sho recorded from elow table.		
							Perio	Name	Average Shoreline	Shoreline (	Change(M)
							d	of the block	Change(M/Y ear)	Maximum Accretion	Maximu m Erosion
							2015- 2022	West Port	-11.43	39.86	-78.68
								Easter n side	-26.60	191.32	-165.19
							GUIDE complia Shorelin MS, Che part of EIA stud To estin approve shorelin using th 2018. In the sho	was sunce report the chang tennai (NA Waterfro ly. The sun nate the d water e chang the satell order to preline,	Change Assess ubmitted alon rt for the perio e study was ca ABET accredite ont Development ummary of the s shoreline cha front development ite imagery for o avoid any ma the satellite considered f	g with si d Oct'22 to rried out by d consultan nt Project – said study ar nge due to nent plan, a has been i r a period o jor errors in data for si	x monthly Mar'23. M/s. Chola t) also as a Expansion e as below. the earlier a historical undertaken of 2008 to estimating milar tidal



S. No.	Identified environmenta I and social impacts for the fully developed scenario (year 2030)	Type of Impact & Magnitud e1	Environment management plans adopted or being adopted by APSEZ as per permits, clearances, applicable regulations and guidelines etc.	Additional Risk Mitigation Measures/ESMP	Responsible agency	Timeframe for implementation	Compliance
							<ul> <li>2018. AMBUR Methodology was used to study the historical analysis.</li> <li>10 km radius stretch of shoreline on either side of the APSEZ project boundary has been considered for assessing the historical shoreline change scenario. The baseline shoreline change assessment depicts the influence of both natural causes and also possible changes in the shore due to various development activities in the study area during the designated period. For the purpose of this study, shoreline on left side of APSEZ is termed as West Side Shoreline and that of the right side as East Side Shoreline for ease of recognition.</li> <li>The maximum accretion and erosion rate of the west side shoreline over a period of 10 years during the year 2008 – 2018 are observed to be 4.78 m/yr and 1.93 m/yr respectively.</li> <li>The maximum accretion and erosion rate of the east side shoreline over a period of 10 years during the year 2008 – 2018 are observed to be 05 m/yr and 0.82 m/yr respectively.</li> </ul>
2	Regional Traffi	c Manageme	ent Plan	l	1	1	
2. 1	The projected traffic data as per the	Level-1	As per the master plan of APSEZ, eight artillery	Additional road as per master plan will be built in future based	APSEZ	As and When Required	Presently, $\sim$ 39 % area is already developed & $\sim$ 13% area is under construction phase out of the total SEZ area



S. No.	Identified environmenta I and social impacts for the fully developed scenario (year 2030)	Type of Impact & Magnitud e1	Environment management plans adopted or being adopted by APSEZ as per permits, clearances, applicable regulations and guidelines etc.	Additional Risk Mitigation Measures/ESMP	Responsible agency	Timeframe for implementation	Compliance
	EIA Report of Multi- Product Special Economic Zone, the peak vehicular traffic from the port and SEZ operations (including supporting facilities and colony) could be in the order of 18,300 and 10,400 vehicles per day respectively There could be a		roads will be connected to either state highway or national highway for evacuating the goods from APSEZ. None of these roads are passing through settlements, thereby avoiding traffic Congestions in the respective villages. The carrying capacity of the eight artillery roads connecting APSEZ is	on the overall progress of the project. Currently about 25% of cargo from APSEZ is transported by Rail and the same will be enhanced to 40% when the facility is fully developed in future. This will further reduce the traffic volumes on the regional road network.			Existing road/rail/conveyer infrastructure facilities are adequate to evacuate the existing cargo. Further, APSEZ's cargo evacuation through rail / conveyer / pipeline has ~40.79 %. Additional Road facilities will be built as per master plan considering future development. The facilities for transportation of cargo other than road will be enhanced considering future development, which will reduce the traffic volumes on the regional road Network.



the fully developed scenario (year 2030)	adopted by APSEZ as per permits, clearances, applicable regulations and guidelines etc.				
possible increase in traffic congestions on village- highway intersection s and road accidents.	estimated to be about 16,000 PCU/hr as against the envisaged peak traffic volume of 4,500 PCU/hr. Out of eight artillery roads considered in APSEZ master plan, seven roads were already developed and functional. APSEZ has been imparting Driver Training Programs to	APSEZ can undertake technical feasibility of implementing Intelligent	APSEZ & GSRDC*	Long Term	APSEZ is being imparting the regular in-house training awareness program in different mode i.e., classroom, on-job training, virtual platform & Assessment by internal & external trainer to all drivers and employees on below topics: ✓ Basic induction Training for drivers



S. No.	Identified environmenta I and social impacts for the fully developed scenario (year 2030)	Type of Impact & Magnitud e1	Environment management plans adopted or being adopted by APSEZ as per permits, clearances, applicable regulations and guidelines etc.	Additional Risk Mitigation Measures/ESMP	Responsible agency	Timeframe for implementation	Compliance
			all their contractors to enhance awareness on road safety.	Transport System (ITS) for the freight carriers associated with their development activities.			<ul> <li>ITV Driver Training</li> <li>ITV Driver Induction for Supervisor</li> <li>Defensive Driving for LMV &amp; HMV</li> <li>Defensive Driving &amp; BBS</li> <li>Driver Assessment</li> <li>Road accident &amp; rescue</li> <li>Traffic Management &amp; Road Signage</li> <li>Driving safety training</li> <li>RORO Driver training</li> <li>Road Safety</li> <li>Defensive Driving &amp; Emergency Action Plan</li> <li>Drivers Responsibilities &amp; Safe driving</li> <li>Emergency Rescue (Vehicle) Training</li> <li>Approx. 915 Participants (On roll and contractual manpower) were benefitted from above trainings in compliance period Oct'24 to Mar'25. The same will be continued in future also.</li> <li>APSEZ has also implemented the Remote traffic movements and capturing the violations to further improve the system.</li> <li>Following steps were taken by APSEZ to reduce the accidents.</li> <li>Handling and escorting of the ODC to ensure the smooth movement on the roads.</li> </ul>



S. No.	Identified environmenta I and social impacts for the fully developed scenario (year 2030)	Type of Impact & Magnitud e1	Environment management plans adopted or being adopted by APSEZ as per permits, clearances, applicable regulations and guidelines etc.	Additional Risk Mitigation Measures/ESMP	Responsible agency	Timeframe for implementation	Compliance
							<ul> <li>Traffic Awareness programs for the drivers and regular briefing of the drivers in the parking areas.</li> <li>Incident handling and root cause analysis for taking necessary action in order to avoid such incidents.</li> <li>BAC checks for the drivers in order to identify the intoxicated drivers and necessary action is being taken against them.</li> <li>Water spray drive at gates are being conducted on regular basis during night hours to avoid doziness by the driver while driving.</li> <li>RTMS devices are being installed at 08 critical locations in order to capture speed violations and enforcing road safety regulations.</li> <li>Display of traffic signages and lane markings on road in coordination with the Civil team for ensuring road safety rules are being followed by the road users.</li> <li>We have approx. 100+ cameras which are being utilized for monitoring of traffic incidents.</li> <li>Regular traffic checks by Traffic Marshalls in order to avoid any congestion and during traffic incidents.</li> <li>Regular traffic checks/Documents) is being followed by the drivers.</li> <li>Installation of Road furniture's (Cones/Water filled barriers/Cats eye/Spring Posts/Jersey Barriers) for lane segregation, Channelizing the traffic, at</li> </ul>



S. No.	Identified environmenta I and social impacts for the fully developed scenario (year 2030)	Type of Impact & Magnitud e1	Environment management plans adopted or being adopted by APSEZ as per permits, clearances, applicable regulations and guidelines etc.	Additional Risk Mitigation Measures/ESMP	Responsible agency	Timeframe for implementation	Compliance
							<ul> <li>Junctions and indicating Caution for the road users.</li> <li>In case on any Vehicle found breakdown in main roads, we arrange the security crane / lifting machines to remove /relocated the vehicle. Which help for smooth passage to other vehicles.</li> <li>Ensuring Drivers must wear near necessary PPEs, for that we have arranged a PPE's Stall at APMS parking area (issued on chargeable basis).</li> <li>Night Patrolling and PA announcement by Traffic DSO to manage traffic condition.</li> <li>Safety briefing via PA system at Security Gate.</li> </ul>
3	Water resource	s Manageme	ent and sewage tr	eatment & disposal P	lan	1	
3.	For a fully developed APSEZ facility, water demand will be in the order of 4,30,000 m3/day (430 MLD). APSEZ will be sourcing majority of the water from the	No- Impact	APSEZ is meeting the current water demand through Narmada water supply scheme and 47 MLD captive desalination plant at site. Necessary water allocation	As per the master plan and permissions granted under EC, APSEZ will be developing progressively 4,50,000 m3/day (450 MLD) of desalination plants to meet the future demand. Hence stress on regional water resources due to	APSE Z	As and When Required	Presently there are two fresh water sources available with APSEZ. <b>Desalination Plant</b> – 80 MLD (47 MLD-Existing + 33 MLD New) <b>Gujarat Water Infrastructure Limited (GWIL)</b> – 9 MLD (sanctioned capacity). Current water demand for APSEZ along with SEZ industries including Adani Power Plant is an avg. of 31.89 MLD. So presently, these sources are adequate to fulfill the current freshwater requirement of entire APSEZ including member units.



S. No.	Identified environmenta I and social impacts for the fully developed scenario (year 2030)	Type of Impact & Magnitud e1	Environment management plans adopted or being adopted by APSEZ as per permits, clearances, applicable regulations and guidelines etc.	Additional Risk Mitigation Measures/ESMP	Responsible agency	Timeframe for implementation	Compliance
	captive desalination plants, which will be developed in progressive manner.		from concerned authorities was obtained and the same will be renewed from time to time as per the directions of state government.	these developmental projects will be less significant.			The desalination plant of additional capacities will be installed on modular basis considering future requirement of APSEZ.
3.2	Existing water demand in the Mundra taluk is estimated as 8500 m3/day (@55 lpcd) and the potable and sanitation water needs would increase to	Level-2	Adani Foundation has been contributing to various watershed development projects in the Mundra region to enhance ground water resources in the area.	Adani Foundation is planning to implement the various water resource conservation programs in next ten years under various schemes.	APSEZ and CGWB*	Long Term	Water needs of APSEZ is being met through existing Desalination Plant of APSEZ and GWIL which may be further enhanced on modular basis. At present Ground water is not utilized for any activities within APSEZ. However various works are being carried out by Adani Foundation continuously under Water Conservation Work to achieve water security in Mundra region by Adani Foundation. Following works are carried out as a part of water conservation work since April – 2018. Water conservation Projects i.e. Roof Top Rainwater Harvesting, Desilting of Check dams, Bore Well Recharge and Pond deepening were taken up in past years, review and monitoring of all water harvesting structures had been taken up.



S. ldentified S. environme No. l and socia impacts fo the fully developed scenario (year 203	enta Impact & Al Magnitud or e1	Environment management plans adopted or being adopted by APSEZ as per permits, clearances, applicable regulations and guidelines etc.	Additional Risk Mitigation Measures/ESMP	Responsible agency	Timeframe for implementation	Compliance
communi s is r through Narmada water supply system some extent, largely dependin	nen is wwn ger lity to of ocal tie net to but	Adani Foundation has contributed about Rs. 300 Lakhs so far for the development of 18 check dams.				<ul> <li>To make connections between human actions and the level of biological diversity found within a habitat and/or ecosystem, this year Adani Foundation launch project "Sanrakshan" in coordination with GUIDE and Sahjeevan.</li> <li>Since, 10 years considerable Water Conservation Work carried out in Mundra Taluka. Due to satisfactory rain in current year 1.11 mtr ground water table increased as per increased in coastal belt of Mundra as per Government Figures.</li> <li>WORK COMPLETED:</li> <li>Water Conservation Projects completed during FY 2024-25 Compliance period:</li> <li>Adani Foundation has undertaken significant water conservation initiatives to address water scarcity and improve water availability in rural areas.</li> <li>Through the creation of 737 various water structures, the project has increased water capacity by 5,400,735 cubic meters (CUM) and benefited 64,515 people.</li> <li>Check Dam New/Renovation: <ul> <li>Structures: 29</li> <li>Water Capacity Increase: 1,072,332 CUM</li> <li>Beneficiaries: 30,870</li> <li>Impact: Enhances water storage and irrigation.</li> </ul> </li> <li>Rainwater Harvesting Structures (RRWHS): <ul> <li>Structures: 330</li> </ul> </li> </ul>



S. No.	Identified environmenta I and social impacts for the fully developed scenario (year 2030)	Type of Impact & Magnitud e1	Environment management plans adopted or being adopted by APSEZ as per permits, clearances, applicable regulations and guidelines etc.	Additional Risk Mitigation Measures/ESMP	Responsible agency	Timeframe for implementation	Compliance
	ground water in the study area. Mundra block is reported to be a safe ground block as on date. Due to influx of people and rapid urbanizatio n due to the economic developmen t, there could be some stress on the ground water resources in future.						<ul> <li>Water Capacity Increase: 3,300,000 CUM</li> <li>Beneficiaries: 1,650</li> <li>Impact: Maximizes rainwater capture and usage. Rs. 10950 yearly saved/house</li> <li>Pond Deepening:         <ul> <li>Structures: 135</li> <li>Water Capacity Increase: 1,028,403 CUM</li> <li>Beneficiaries: 18,350</li> <li>Impact: Improves water retention and availability.</li> </ul> </li> <li>Construction of Percolation Wells:         <ul> <li>Structures: 26</li> <li>Ground Water Recharge: Significant</li> <li>Beneficiaries: 3,000</li> <li>Impact: Boosts groundwater levels and availability.</li> <li>Bore/Well Recharge</li> <li>Structures: 209</li> <li>Ground Water Recharge: Significant</li> <li>Beneficiaries: 1,045</li> <li>Impact: Enhances groundwater recharge and sustainability.</li> </ul> </li> <li>Construction of New Wells:         <ul> <li>Structures: 8</li> <li>Purpose: Drinking Water</li> <li>Beneficiaries: 9,600</li> <li>Impact: Provides reliable drinking water sources</li> </ul> </li> <li>Earlier Completed Activities/Projects:         <ul> <li>Large number of water harvesting structure (18 Nos. of</li> </ul> </li> </ul>
							<ul> <li>Large number of water harvesting structure (18 Nos. of check dams in coordination with salinity department) and Augmentation of 3 check dams.</li> </ul>



S. No.	Identified environmenta I and social impacts for the fully developed scenario (year 2030)	Type of Impact & Magnitud e1	Environment management plans adopted or being adopted by APSEZ as per permits, clearances, applicable regulations and guidelines etc.	Additional Risk Mitigation Measures/ESMP	Responsible agency	Timeframe for implementation	Compliance
							<ul> <li>Ground recharge activities (pond deepening work for 66 ponds) individually and 26 ponds under Sujlam Suflam Jal Abhiyan were built leading to a significant increase in water table and higher returns to the farmers.</li> <li>New Pond Deepening Under Ajadi ka Amrut Mahotsav done in Goyarsama village Approx Deepening Capacity is 12000 Cum.</li> <li>Roof Top Rainwater Harvesting 145 Nos. (40 Nos. current FY 2022-23) which has 10,000 litre storage which is sufficient for one year drinking water purpose for 5 people family.</li> <li>Recharge Borewell 208 Nos (19 Nos. current FY 2022-23) which is best ever option to direct recharge the soil.</li> <li>Drip Irrigation approx. 1505 Farmers benefitted in coordination with Gujrat Green Revolution Company till date.</li> <li>Bund construction on way of Nagmati River could save more than 575 MCFT water quantity which recharged in ground due to which borewell depth decreased by 50-100 Ft in Zarpara, Bhujpur and Navinal Vadi Vistar.</li> <li>Pond Pipeline work at Prasla Vistar Zarpara which increase recharge capacity more than 25% in 100 hector area.</li> <li>Check dam gate valve construction at Bhujpur which controlled more than 350 MCFT water to go into sea and get recharged current year.</li> </ul>



S. No.	Identified environmenta I and social impacts for the fully developed scenario (year 2030)	Type of Impact & Magnitud e1	Environment management plans adopted or being adopted by APSEZ as per permits, clearances, applicable regulations and guidelines etc.	Additional Risk Mitigation Measures/ESMP	Responsible agency	Timeframe for implementation	Compliance
							Adani foundation has spent approx. INR 10079.78 lakhs from April – 2018 to March - 2025 for CSR activities which also includes water conservation projects as mentioned above.
3.3	It is estimated that about 60,000 m3/day (60 MLD) of sewage will be generated from the APSEZ facility when the project is fully developed.	No Impact	Seven sewage treatment plants with an aggregate capacity of 3.1 MLD have already built at APSEZ. Treated sewage is utilized for greenbelt development and sewage is not discharged into either seasonal natural streams or marine environment.	APSEZ is permitted to develop decentralized sewage treatment plants of total 62 MLD capacities. Existing sewage treatment facilities will be augmented progressively based on the development at APSEZ in future. Similar to existing practices, treated sewage will be utilized for greenbelt development.	APSEZ	As and When Required	Current installed capacity of wastewater treatment plants is 6.255 MLD (ETP, STPs & CETP) for treatment of effluent & sewage generated at various locations of APSEZ excluding wastewater treatment plants installed within induvial member units. Out of 61 only 4 operational industries within the SEZ are sending their partially treated industrial as well as domestic effluent to the CETP confirming to CETP inlet norms for further treatment and final disposal. Other SEZ industries have their own STPs / ETPs for treatment of wastewater generated from their industrial operation and discharging the treated water on land for horticulture purpose within their premises as per specific permission granted by SPCB. APSEZ also granted permission to treat 2.5 MLD of sewage generated from Mundra village through CETP and STP. Presently avg. 2.61 MLD of wastewater (into ETP, STPs & CETP) is treated and being utilized on land for horticulture purpose within APSEZ premises during



impacts for the fully developed scenario (year 2030)	e1	plans adopted or being adopted by APSEZ as per permits, clearances, applicable regulations and guidelines etc.	Measures/ESMP			
						Oct'24 to Mar'25. Existing wastewater treatment plants are adequate to treat and handle the total effluent / sewage load considering current development. Existing wastewater treatment facilities will be augmented, or new plants will be developed on modular basis considering future requirement.
Air quality man	agement Pla	n				
Although all the regulated activities in the study area will be adopting promulgate d emission norms, total air emission mass discharge from the study area would increase.	Level-2	APSEZ and other thermal power plants have obtained valid consent to operate and have been operating the facilities as per the emission norms stipulated in respective consent	All existing and new industrial establishments will obtain requisite consents from GPCB and adhere to the stipulated emission norms regulations and guidelines issued by authorities from time to time.	APSEZ And Other Industries	Continual Process	<ul> <li>APSEZ has been granted requisite permissions from the concerned authorities with stipulated norms for air emission (flue gas as well as ambient air).</li> <li>Ambient Air Quality monitoring is being carried out by NABL accredited and MoEF&amp;CC authorized agency namely M/s. Unistar Environment and Research Labs Pvt. Ltd., Vapi for APL as per NAAQ standards, 2009. Stack emission monitoring is also being carried out on regular basis. Reports of the same are being submitted to the concerned authorities on regular basis.</li> <li>Adani power plant has installed continuous emission and air quality monitoring instruments as per CPCB Directive and submitting the reports also. Another power plant of CGPL is outside APSEZ area.</li> <li>The AAQM summary for last six months (Oct'24 to</li> </ul>
	scenario (year 2030) Air quality man Although all the regulated activities in the study area will be adopting promulgate d emission norms, total air emission mass discharge from the study area would	scenario (year 2030) Air quality management Pla Although all the regulated activities in the study Level-2 area will be adopting promulgate d emission norms, total air emission mass discharge from the study area would	scenario (year 2030)permits, clearances, applicable regulations and guidelines etc.Air quality management PlanAPSEZ and other the regulated activities in the study area will be adopting promulgateAPSEZ and other thermal power plants have obtained valid consent to operate d emissiondemission air emission mass discharge from the study area would increase.APSEZ and other the study tevel-2activities in the study activities in the study attributed adopting promulgateAPSEZ and other thermal power plants the facilities and have and have to operate and have	scenario (year 2030)       permits, clearances, applicable regulations and guidelines etc.         Air quality management Plan         Although all the regulated activities in the study acte will be adopting promulgate d emission norms, total air emission mass       APSEZ and other thermal power plants to operate and have establishments obtained valid consent to operate and have emission norms, total air emission mass       All existing and new industrial establishments will obtain requisite consents from GPCB and adhere to the stipulated emission norms regulations and guidelines issued by authorities from the study area would increase.	scenario (year 2030)       permits, clearances, applicable regulations and guidelines etc.       permits, clearances, applicable regulations and guidelines         Air quality management Plan       APSEZ and other       All existing and new industrial establishments       APSEZ         Although all the regulated activities in the study area will be adopting promulgate       APSEZ and other       All existing and new industrial establishments       APSEZ         definition       APSEZ       And Other       Industrial establishments       And Other         regulated activities in the study area will be adopting promulgate       Level-2       have obtained       Consents from GPCB and adhere to the stipulated emission norms regulations and guidelines issued by authorities from the study area would       as per the emission norms       from time to time.	scenario (year 2030)       permits, clearances, applicable regulations and guidelines etc.       permits, clearances, applicable regulations and guidelines       permits, clearances, applicable regulations and guidelines       permits, clearances, applicable regulations and guidelines       permits, clearances, applicable regulations and guidelines       permits, clearances, applicable regulations netw.       permits, clearances, applicable regulations netw.       permits, clearances, applicable regulations netw.       permits, clearances, and guidelines       permits, clearances, guidelines<



S. No.	Identified environmenta I and social impacts for the fully developed scenario (year 2030)	Type of Impact & Magnitud e1	Environment management plans adopted or being adopted by APSEZ as per permits, clearances, applicable regulations and guidelines etc.	Additional Risk Mitigation Measures/ESMP	Responsible agency	Timeframe for implementation	Compliance					
			APSEZ and other two				Locations: 1	8 Nos (A	PSF7 -	15 + AP	l – 3 inc	ludina 4
			power plants				villages)	0 1105. (	U OLL	12 . 74	2 2 110	loonig i
			are				Frequency:	Twice in a	a week			
			monitoring the ambient				Parameter	Unit	Min	Max	Average	Perm. Limit <sup>\$</sup>
			air quality on regular				PM <sub>10</sub>	µg/m³	42.0 0	85.91	70.96	100
			intervals as				PM <sub>2.5</sub>	µg/m³	14.61	42.39	27.52	60
			per GPCB/CPCB				SO <sub>2</sub>	µg/m³	7.15	34.01	19.13	80
			guidelines				NO <sub>2</sub>	µg/m³	9.83	38.46	23.04	80
			and the data is analyzed and					s recorded	confirms	s to the st	ipulated s	
			presented to GPCB on monthly basis. Both				Approx. INF environment 2024-25, w monitoring f	tal monil hich als	toring a o inclu	activities des amb	during during air	the FY
			the thermal power plants located				Other indus requisite pe	tries loca	ted with	nin the S	EZ have d	
			within the study area have				for their re- environmen comply with	spective tal moni	plant a toring \	nd they within tl	also car neir prer	ried out nises to
			installed continuous				been ensure regular vi	ed by APS	SEZ as v	well as S	PCB duri	
			emission and				visits/inspec					0



S. No.	Identified environmenta I and social impacts for the fully developed scenario (year 2030)	Type of Impact & Magnitud e1	Environment management plans adopted or being adopted by APSEZ as per permits, clearances, applicable regulations and guidelines etc.	Additional Risk Mitigation Measures/ESMP	Responsible agency	Timeframe for implementation	Compliance
			air quality monitoring instruments as per CPCB directive.	A common air quality management committee may be framed under the guidance of the State Pollution Control	APSEZ and Other Industries, Stakeholders, District Administratio n and GPCB*	Long Term And Continual	<ul> <li>last visit was conducted during March, 2025 for EMS &amp; compliance verification. During compliance verification, it was verified that monitoring of air emission was well within the permissible standards based on analysis reports. Same will be continued in future also.</li> <li>The monitoring reports of industries within SEZ are also being submitted to the regulatory authorities as a part of half yearly Compliance report of EC for Multi-Product SEZ.</li> <li>APSEZ will co-operate and comply with the directions from concerned regulatory authorities for air quality management within APSEZ area. However, at present, APSEZ has formed Internal Environment Monitoring Committee, involving officials from APSEZ, Adani Power Limited and other SEZ member units with following role and responsibilities:</li> <li>Identification of sources of air &amp; noise emission</li> </ul>
				Board and district administration to manage regional level emission inventory data that can help to manage regional level air			<ul> <li>Identification of sources of air &amp; noise emission and its dispersion in surrounding villages</li> <li>Remedial measures to eliminate, control, reduce or capture air &amp; noise emission.</li> <li>Identify available resource to abate the air and noise emission.</li> <li>Required additional resources for control of air and noise emission.</li> <li>Drinking water and its testing of all the available fresh water sources in surrounding villages</li> </ul>



S. No.	Identified environmenta I and social impacts for the fully developed scenario (year 2030)	Type of Impact & Magnitud e1	Environment management plans adopted or being adopted by APSEZ as per permits, clearances, applicable regulations and guidelines etc.	Additional Risk Mitigation Measures/ESMP	Responsible agency	Timeframe for implementation	Compliance
				quality management goals.			<ul> <li>Identify any surrounding villages affected by organization's improper waste disposal mechanism.</li> <li>Last committee meeting was conducted on dated 16.05.2025 and below was the point of discussion for way forward.</li> <li>Brief introduction about the Environment Management Plan (EMP)</li> <li>All members conveyed his environment management practices, issue &amp; suggestions.</li> <li>Discussed about the various ways to improve existing practice to control the emission in terms of Air, Water and Noise.</li> <li>Discussed about the proper management of the canteen waste.</li> <li>Discussed about the cleaning of outside of the SEZ units.</li> <li>Discussed about the common storm water drainage system.</li> <li>Discussed about to increase more green belt area inside plant premises of SEZ units.</li> <li>APSEZ and all the industries within SEZ are complying to NAAQS and same is being ensured by APSEZ. The</li> </ul>



S. No.	Identified environmenta I and social impacts for the fully developed scenario (year 2030)	Type of Impact & Magnitud e1	Environment management plans adopted or being adopted by APSEZ as per permits, clearances, applicable regulations and guidelines etc.	Additional Risk Mitigation Measures/ESMP	Responsible agency	Timeframe for implementation	Compliance
							monitoring reports of industries within SEZ are being submitted to the regulatory authorities as part of half yearly Compliance report of EC for Multi-Product SEZ.
4. 2	Release of particulate emissions from handling and storage of coal at the port and power plants would influence PM10 and PM2.5 concentrati on in the background air. This could pose some health impacts such as asthma and COPD etc. among the	Health Impact	APSEZ has been implementin g the following management plan to control emissions as per the applicable regulations and similar practices will be adopted in future: Entire bulk material handling facilities are mechanized. Regular water sprinkling on road and	All industries located in the APSEZ shall adhere to the emissions norms and minimum stack height guidelines issued by CPCB and consent to operate issued by Gujarat Pollution Control Board from time to time.	APSEZ and Other Industries	Continual Process	<ul> <li>Following safeguard measures are taken by APSEZ for abatement of dust emissions.</li> <li>Adequate stack heights to the Boilers, D.G. Sets, TFHs &amp; HWGs for proper dispersion of pollutants within APSEZ</li> <li>Using of liquid &amp; Gaseous fuels instead of solid fuels in Boilers, Thermic fluid heaters and hot water generators.</li> <li>Regular sprinkling on road and other open area</li> <li>Regular cleaning of roads</li> <li>Dry fog Dust Suppression System (DSS) in hopper, transfer towers and conveyor belts</li> <li>Use of water mist canon</li> <li>Closed type conveyor belts</li> <li>Regular sprinkling on coal heaps</li> <li>Covering other types of dry bulk cargo heaps</li> <li>Installation of wind breaking wall</li> <li>Development of greenbelt along the periphery of the storage yards/back up area</li> <li>Mechanized handling system for coal and other dry bulk cargo</li> <li>Wagon loading and truck loading through closed silo</li> </ul>



S. No.	Identified environmenta I and social impacts for the fully developed scenario (year 2030)	Type of Impact & Magnitud e1	Environment management plans adopted or being adopted by APSEZ as per permits, clearances, applicable regulations and guidelines etc.	Additional Risk Mitigation Measures/ESMP	Responsible agency	Timeframe for implementation	Compliance					
	local communitie s.		other open areas, regular cleaning of roads, dry fog dust suppression systems (DSS) in hoppers, transfer towers and conveyor belts, use of water mist canon, covered conveyor belts, regular sprinkling on coal heaps,				Optimize moveme Adequate ai FGDs, Bag F provisions ar plant. For reduction Emission Con O6 nos. of D from DG sta Annexure – ' The stack r (Oct'24 to M Total Nos. of Frequency: / Parameter PM	nt of tr ir pollu Filters, re imple n of em ntrol De OG sets acks. Pl 11. nonitor Nar'25) a f Stacks	ucks. tion cor etc. and emented ission fr evice (RE to reduc hotograp ing sum are as be s: 23 Nos / / Half Y GPCB Limit	ntrol me d adequa within t om DG si ECD) has ce the pa ohs of R mary for low.	asures I ate stac he thern tacks, Re been in orticulate ECD att	k heights nal power etrofitting stalled on e material :ached as
			5001 Heaps,				SO <sub>2</sub> NO <sub>x</sub>	Nm <sup>3</sup> Ppm ppm recorde	Lakhs	6.15 18.79 is to the s	18.75 35.19 tipulated	9.28 23.45 standards. PSEZ for



S. No.	Identified environmenta I and social impacts for the fully developed scenario (year 2030)	Type of Impact & Magnitud e1	Environment management plans adopted or being adopted by APSEZ as per permits, clearances, applicable regulations and guidelines etc.	Additional Risk Mitigation Measures/ESMP	Responsible agency	Timeframe for implementation	Compliance
							2024-25, which also includes ambient air quality monitoring for overall APSEZ, Mundra. All other industries located within SEZ are adhere to provide adequate stack height and pollution control measures for proper dispersion of pollutants as per respective permissions granted by the board. The same is being inspected and ensured by APSEZ as well as SPCB officials on regular basis.
			covering of other types of dry bulk cargo heaps by protective materials, installation of wind breaking wall, development of greenbelt along the periphery of the storage yards/back up area and mechanized	An internal Coal Dust Management Working Group shall be formed by APSEZ to effectively co- ordinate the approach to coal dust management and monitoring	APSEZ and Other Industries, Concerned Stake holders, District Administratio n*	Long Term	As mentioned above, earlier APSEZ has formed Internal Environment Monitoring Committee, involving Officials of APSEZ, Adani Power Limited & other member units, with specific role and responsibilities as defined above. The dry cargo is being handled by mechanized system and transported by covered conveyer system, trucks and rail wagons. Wind breaking wall is provided around the coal storage yards of APSEZ as well as Adani Power Plant. Adequate air pollution control measures like ESPs, FGDs, Bag Filters, etc. and adequate stack heights provisions within the thermal power plant for proper dispersion of pollutants. Green belt / plantation is provided around the periphery of dry cargo storage area and regular water sprinkling is also being done to abate the dust emission



S. No.	Identified environmenta I and social impacts for the fully developed scenario (year 2030)	Type of Impact & Magnitud e1	Environment management plans adopted or being adopted by APSEZ as per permits, clearances, applicable regulations and guidelines etc.	Additional Risk Mitigation Measures/ESMP	Responsible agency	Timeframe for implementation	Compliance
			handling system for coal and other dry bulk cargo and Wagon loading and truck loading through closed silo. Both thermal power plants in the study area have installed electrostatic precipitators on the boilers and are meeting the emission norms as per the respective ECs granted. Due to installation of tall stacks				<ul> <li>from coal hips.</li> <li>Last committee meeting was conducted on dated 16.05.2025 and below were the points of discussion for way forward.</li> <li>Brief introduction about the Environment Management Plan (EMP)</li> <li>All members conveyed his environment management practices, issue &amp; suggestions.</li> <li>Discussed about the various ways to improve existing practice to control the emission in terms of Air, Water and Noise.</li> <li>Discussed about the proper management of the canteen waste.</li> <li>Discussed about the cleaning of outside of the SEZ units.</li> <li>Discussed about the management of rain water &amp; proper cleaning of the common storm water drainage system.</li> <li>Discussed about to increase more green belt area inside plant premises of SEZ units.</li> <li>Discussed about disposal of minor qty. of generated hazardous waste &amp; E-Waste materials at authorized recycler/vendor.</li> </ul>



S. No.	Identified environmenta I and social impacts for the fully developed scenario (year 2030)	Type of Impact & Magnitud e1	Environment management plans adopted or being adopted by APSEZ as per permits, clearances, applicable regulations and guidelines etc.	Additional Risk Mitigation Measures/ESMP	Responsible agency	Timeframe for implementation	Compliance
			as per CPCB guidelines and EC conditions, the relative air pollution impacts due to release of emissions from two power plants is insignificant.				
4. 3	Ships are one of the significant sources of SO2 and NOX emissions in the study area. Marine diesel engines on the ships often utilize fuel oils that might	Level-2	A Standard Operating Procedure (SOP) has been developed to be included as a part of APSEZ environment management	The current global limit for Sulphur content of ships fuel oil is 3.5 % m/m (mass by mass). According to MARPOL, the new global cap on sulphur in the marine vessel fuels will be 0.50% m/m by the 1st January	APSEZ and Ship Owners	Long Term	The ships coming to the APSEZ is complying with MARPOL and other shipping rules and regulations. APSEZ has already started providing shore power supply to the tugs (11 Nos.), dredgers (2 Nos.) and barges (1 No.). The feasibility of shore power will be explored and implemented on large scale for the visiting vessels to reduce idling stage ship emissions.



S. No.	Identified environmenta I and social impacts for the fully developed scenario (year 2030)	Type of Impact & Magnitud e1	Environment management plans adopted or being adopted by APSEZ as per permits, clearances, applicable regulations and guidelines etc.	Additional Risk Mitigation Measures/ESMP	Responsible agency	Timeframe for implementation	Compliance
	contain higher sulphur content. As per the internationa l best practices, these marine diesel engines are designed to meet MARPOL regulations with NOX emissions less than 14.4 gram/Kwhr of engine. Due to lower stack heights of the marine diesel engine, ship		plan to verify that all ships anchored at the port are adopting the MARPOL4 regulations.	2025. APSEZ should explore the possibility of providing shore power to the ships at the port to reduce idling stage ship emissions.			



S. No.	Identified environmenta I and social impacts for the fully developed scenario (year 2030)	Type of Impact & Magnitud e1	Environment management plans adopted or being adopted by APSEZ as per permits, clearances, applicable regulations and guidelines etc.	Additional Risk Mitigation Measures/ESMP	Responsible agency	Timeframe for implementation	Compliance
	emissions often gets dispersed in the local environmen t and might pose risk of fumigation during the early morning and evening hours due to atmospheric inversion break-up periods.						
4. 4	Road vehicle emissions will be other major contributors to the air	Level-2	Not Applicable	Due to implementation of Bharat VI fuels (MoEF&CC) in near future the vehicular and diesel engine emissions will be reduced by about 50% from the current national	APSEZ and All Industries	Short Term	<ul> <li>Presently, cargo evacuation through rail / conveyer / pipeline is ~40.79 % of overall cargo evacuation.</li> <li>Vehicles having valid PUC certificate are only being allowed to enter within the APSEZ area.</li> <li>APSEZ, has procured 217 nos. of Electrical Vehicle for internal cargo movement and all E-ITV's are in operation.</li> <li>As well as procured 10 nos. LMV E-Vehicles for</li> </ul>



S. No.	Identified environmenta I and social impacts for the fully developed scenario (year 2030)	Type of Impact & Magnitud e1	Environment management plans adopted or being adopted by APSEZ as per permits, clearances, applicable regulations and guidelines etc.	Additional Risk Mitigation Measures/ESMP	Responsible agency	Timeframe for implementation	Compliance
	pollution in the region when the facility is fully developed.			levels. APSEZ should develop a robust contractor environmental policy to ensure that Bharat Stage VI emission norms are adopted by all their contractors and sub-contractors.			manpower movement and all are in operation. Electrification of Rail Corridor from Dhrub Railway Station to Adipur Railway Station has completed and movement started by electric locomotive. It will leads to reduce the gaseous emission and increase efficiency of transportation by rail.
5	Noise emissions						
5.	Noise emissions are envisaged from port operations, industrial operations and power plants in the study area.	Level-1	Due to adoption of various mechanized operations at the waterfront development , the noise emissions from the port cargo handling will	APSEZ, all the tenant industries and facilities within APSEZ are required to undertake noise monitoring at their facilities to demonstrate the compliance with the Noise level standards. Continuous noise	APSEZ	Continual Process	<ul> <li>Below Safeguard measures are already taken for abatement of noise emissions.</li> <li>Development of greenbelt along the periphery of the operational area.</li> <li>D.G. Sets having Acoustic enclosures.</li> <li>Maintenance of plant machineries and equipment's on regular frequency.</li> <li>Noise monitoring is being carried out by NABL accredited and MoEF&amp;CC authorized agency namely M/s. Unistar Environment and Research Labs Pvt. Ltd., Vapi as per permission granted and reports are being submitted to the concerned authorities on regular</li> </ul>



S. No.	Identified environmenta I and social impacts for the fully developed scenario (year 2030)	Type of Impact & Magnitud e1	Environment management plans adopted or being adopted by APSEZ as per permits, clearances, applicable regulations and guidelines etc.	Additional Risk Mitigation Measures/ESMP	Responsible agency	Timeframe for implementation	Complianc	e				
	Any increase in noise levels beyond three decibels from the background		be minimal. An adequate greenbelt is being developed by APSEZ to further reduce any	recording units can be installed by APSEZ at facility boundary to address the community grievances, when ever required. To			basis. The noise (Oct'24 to Locations: Frequency	Mar'25) a 18 Nos.	are as belo	ow.		c months
	levels would be perceived as noise nuisance (USEPA)7.		residual impacts due to noise emissions from the facility.	assess the overall site wide compliance and also to address any community grievances			Noise Day Time Night	Unit dB(A) dB(A)	69.30 66.40	47.90 38.70	<b>Avr.</b> 63.36	Perm. Limit <sup>\$</sup> 75 70
			Periodic noise level monitoring programs were adopted by APSEZ. Predicted noise levels were found to be well within the designated noise	related to noise issues due to operation of APSEZ facilities.			Approx. If environme 2024-25, monitoring All the resu it can be surroundir All other ir monitor au permission	NR 17.27 ntal mor which a for over ults are w inferred ing commu- nd ustries nd contro	Lakhs hitoring a lso incluu all APSEZ yell within that th unity. located in bi the am	<sup>s</sup> as p is spent activities des amt , Mundra the star ere no the APS abient no	ber GPCB by Al during bient ai ndards. impacts GEZ are a bise lev	the FY r quality From this on the adhere to el as per



S. No.	Identified environmenta I and social impacts for the fully developed scenario (year 2030)	Type of Impact & Magnitud e1	Environment management plans adopted or being adopted by APSEZ as per permits, clearances, applicable regulations and guidelines etc.	Additional Risk Mitigation Measures/ESMP	Responsible agency	Timeframe for implementation	Compliance
			standards for Industrial facilities.	In order to address the public grievances related to noise from the facility, an internal Noise Management Committee can be formed by APSEZ to investigate the root cause and to develop and implement noise mitigation plans in the specific zones.	APSEZ	Continual Process	<ul> <li>confirmed by APSEZ as well as SPCB on regular basis.</li> <li>Further, till date APSEZ has not received any grievances/notice for noise issues from any of the stakeholders.</li> <li>As mentioned above, earlier APSEZ has formed Internal Environment Monitoring Committee, involving Officials of APSEZ, Adani Power Limited &amp; other member units, having role and responsibilities as defined above.</li> <li>Last committee meeting was conducted on dated 16.05.2025 and below were the point of discussion for way forward.</li> <li>Brief introduction about the Environment Management Plan (EMP)</li> <li>All members conveyed his environment management practices, issue &amp; suggestions.</li> <li>Discussed about the various ways to improve existing practice to control the emission in terms of Air, Water and Noise.</li> <li>Discussed about the cleaning of outside of the SEZ units.</li> <li>Discussed about the management of rain water &amp; proper cleaning of the common storm water drainage system.</li> </ul>



S. No.	Identified environmenta I and social impacts for the fully developed scenario (year 2030)	Type of Impact & Magnitud e1	Environment management plans adopted or being adopted by APSEZ as per permits, clearances, applicable regulations and guidelines etc.	Additional Risk Mitigation Measures/ESMP	Responsible agency	Timeframe for implementation	Compliance
							<ul> <li>Discussed about proper segregation &amp; disposal of solid waste material.</li> <li>Discussed about to increase more green belt area inside plant premises of SEZ units.</li> <li>Discussed about disposal of minor qty. of generated hazardous waste &amp; E-Waste materials at authorized recycler/vendor.</li> <li>No grievance received for noise related issues, and it is observed that ambient noise level are well within the permissible standards.</li> </ul>
6	Suctors water	ouslity (Toss	estrial and Marine				
0	Surrace water	quanty (Terr	As per the	As per the master			APSEZ has installed Common Effluent Treatment Plant
6.	In general, release of untreated wastewater from industrial facilities would pose threat to water quality of streams, estuaries and marine water	Level -1	master plan of APSEZ, 67 MLD of wastewater is expected to be generated from the fully developed project scenario, for which necessary permissions to set up	plan of APSEZ, the existing CETP shall be augmented to 67 MLD in progressive manner based on the future demand. The facility should limit the marine discharge of treated industrial wastewater to 16 MLD as per the	APSEZ	As and When Required	<ul> <li>(CETP) having 2.5 MLD capacities for treatment of partially treated effluent and sewage generated from industries within SEZ.</li> <li>Currently, CETP receives 902.45 KLD (Avg.) during this compliance period hydraulic load and considering the current development scenario, existing CETP is adequate to treat and handle the total effluent load coming from industries within SEZ.</li> <li>Out of 61 operational units only 4 industries within SEZ are sending their partially treated industrial as well as domestic effluent to the CETP confirming CETP inlet norms for further treatment and final disposal. Other industries within SEZ have their own STPs / ETPs for</li> </ul>



S. No.	Identified environmenta I and social impacts for the fully developed scenario (year 2030)	Type of Impact & Magnitud e1	Environment management plans adopted or being adopted by APSEZ as per permits, clearances, applicable regulations and guidelines etc.	Additional Risk Mitigation Measures/ESMP	Responsible agency	Timeframe for implementation	Compliance
	bodies.		decentralize d CETPs of various capacities are already obtained. Presently a CETP capacity of 2.5 MLD is in place. Presently member units treat their effluents to meet the CETP inlet norms and then send it to CETP. Treated wastewater from CETP meets the stipulated discharge norms for	permits. Remaining treated wastewater shall be utilized for horticulture purpose.			treatment of wastewater generated from their industrial operation and discharging the treated water on land for horticulture purpose within their premises as per permission granted by SPCB. The capacities of CETP will be enhanced on modular basis as per future requirement. Presently avg. 2.61 MLD (from CETP, ETP & STPs) of treated water is being utilized on land for horticulture purpose within APSEZ premises during period Oct'24 to Mar'25 and no discharge is made to any other source.



S. No.	Identified environmenta I and social impacts for the fully developed scenario (year 2030)	Type of Impact & Magnitud e1	Environment management plans adopted or being adopted by APSEZ as per permits, clearances, applicable regulations and guidelines etc.	Additional Risk Mitigation Measures/ESMP	Responsible agency	Timeframe for implementation	Compliance
			utilization for greenbelt development within the APSEZ areas.				
			Online wastewater quality monitoring systems are installed at CETP to ensure quality of treated effluent meets the requisite discharge norms. No wastewater from CETP is discharged into natural bodies as on date	Efforts shall be made to recycle complete treated wastewater for port operations and industrial operations of APSEZ in future based on a detailed techno- economic feasibility study.	APSEZ	Based on outcome Techno- feasibility Study	Online continuous effluent monitoring system (CEQMS) installed at the discharge point of CETP to track any deviation from discharge norms. CEQMS is connected with CPCB/GPCB server & data is continuous transferring in both servers. Presently entire quantity of treated water from CETP is used for gardening / horticulture purpose within APSEZ premises.
			Runoff during	Storm water runoff from the			There are provision of drains around coal stack yard to carry to runoff water to dump ponds. This water is



S. No.	Identified environmenta I and social impacts for the fully developed scenario (year 2030)	Type of Impact & Magnitud e1	Environment management plans adopted or being adopted by APSEZ as per permits, clearances, applicable regulations and guidelines etc.	Additional Risk Mitigation Measures/ESMP	Responsible agency	Timeframe for implementation	Complian	ice						
			monsoon from coal storage	facility during the first rain shall be sampled and			either use (to remov	ve resid	dual dus	st), is a	llowed	l dispo	sal to	sea.
			yards is collected in sedimentatio n ponds (dump pond) to remove any residual dust particulates for further disposal into sea	analyzed for the presence of heavy metals or other criteria pollutants to adopt corrective and preventive actions to protect the marine water quality. All red and hazard category	APSEZ	Continual	Presently in a moninamely M Pvt. Ltd., reports of concerned The marin six month Locations Frequenc	th by N A/s. U , Vapi of the ed auth ne wat hs (Oct s: 14 N	NABL an Inistar E for APS same porities o cer quali 2'24 to M os. (APS ce in a M	d MoE nviror SEZ & are t ty mo Aar'25 SEZ - 9 Nonth A	F&CC APL I being ular ba nitorin ) is as p 2 + API / Half Y	accrea and Re both. submi sis. g sum per bel L – 5) (early	dited a esearc The a tted mary f	agency th Labs nalysis to the for last
				industry within APSEZ shall			PARAM ETERS	UNIT		ative Su	Aver		Ma	Aver
				adopt spill prevention and					Min	<b>x</b> 8.3	age	Min	<b>x</b> 8.3	age
				control program and no effluents shall be discharged into			рН BOD	 mg/L	7.91 2.20	0 4.4 0	8.16 3.13	7.74 BDL (MD L:1. 0)	0 4.5 0	8.11 3.04
				storm water- drains.			TSS	mg/L	26.90	144 .00	90.1 2	32.9 0	132 .00	84.6 4
							DO	mg/L	4.50	6.6 9	5.62	4.4 0	6.4 9	5.42



S. No.	Identified environmenta I and social impacts for the fully developed scenario (year 2030)	Type of Impact & Magnitud e1	Environment management plans adopted or being adopted by APSEZ as per permits, clearances, applicable regulations and guidelines etc.	Additional Risk Mitigation Measures/ESMP	Responsible agency	Timeframe for implementation	Compliar	ice						
							Salinity	ppt	35.20	39. 20	36.4 6	26.7 6	39. 40	36.9 1
							TDS	mg/L	34410	365 50	358 58	353 70	376 10	3687 3
							Temper ature	oC	29.00	30. 70	29.9 0	28. 90	30. 60	29.71
			Detailed marine bydrodynami	Good dredging practices shall be adopted by			environm 2024-25, monitorin No capita Aug 2024	whic ng for d al dred	h also overall A	incluo PSEZ,	des ar , Mund	mbient Ira.	: air	quality
			hydrodynami c modelling studies revealed that the current and	adopted by APSEZ: (i).Improving the dredging accuracy (ii).Improving	APSEZ	Long Term	Capital d 1 (A) are Mar'25. carried c Mar'25.	ea duri Total 1	ing the .55 MC	comp uM Ca	oliance apital (	e perio dredgi	od Oc ng ha	t'24 to as been
			proposed dredged soil disposal practices, sea water intake and outfall facilities and desalination	onboard automation and monitoring, (iii). Reduce spill and loss, (iv). evaluating the need for installing silt screens near			Dredged dredging within de Dredging dredging Presently Trailer s dredging	is be eep sea Mana and / there suction	ing disp a as iden gement manag are 3 no	oosed tified plan is gemen os. (2 N	at de by NIC s adop it of los. Cu	signat ). ted for dredg itter su	ed lo carry ge m uction	cations ving out naterial. n + 1 No.



S. No.	Identified environmenta I and social impacts for the fully developed scenario (year 2030)	Type of Impact & Magnitud e1	Environment management plans adopted or being adopted by APSEZ as per permits, clearances, applicable regulations and guidelines etc.	Additional Risk Mitigation Measures/ESMP	Responsible agency	Timeframe for implementation	Compliance
			plant outfall etc have shown insignificant impact on the marine eco-system. As part of the comprehensi ve environment al monitoring program, APSEZ has been adopting marine water and sediment quality monitoring on monthly basis.	mangrove areas during the dredging phase operations, (v). Environment friendly dredging activities can be undertaken in such a way that the overall turbidity levels near the mangrove and ecologically sensitive zones shall not exceed 100 NTU or 200 mg/l of TSS (10% lethal level of fish) Existing marine monitoring program shall be continued as per the directions of MoEF&CC and GPCB.			Marine monitoring is being carried out once in a month by NABL and MoEF&CC accredited agency namely M/s. Unistar Environment and Research Labs Pvt. Ltd., Vapi. The analysis reports of the same are being submitted to the concerned authorities on regular basis. Summary of marine water for the last six months is as mentioned above. The same practice will be continued in future also as per direction by MoEF&CC as well as GPCB. Monitoring will be focused near ecological sensitive area in case of need to carryout capital dragging near such areas.



S. No.	Identified environmenta I and social impacts for the fully developed scenario (year 2030)	Type of Impact & Magnitud e1	Environment management plans adopted or being adopted by APSEZ as per permits, clearances, applicable regulations and guidelines etc.	Additional Risk Mitigation Measures/ESMP	Responsible agency	Timeframe for implementation	Compliance
7.	While Mundra block is enjoying safe ground water status as on date (based on the data published by CGWB), due to induced economic and population growth, use of ground water resources by the local people might increase in Mundra region. This might increase the	Level-2	APSEZ is not utilizing ground water for any type of use. APSEZ is meeting the current water demand through Narmada water supply scheme and 47 MLD captive desalination plant at site.	A dedicated desalination plant of capacity 4,50,000 m3/day (450 MLD) will be developed in progressive manner to meet the APSEZ requirements.	APSEZ	As and When Required	<ul> <li>Present source of water for various project activities is desalination plant of APSEZ and/or through Gujarat Water Infrastructure Limited (GWIL) and same is sufficient to meet the present water demand.</li> <li>APSEZ does not draw any ground water.</li> <li>"Desalination plant of 47 MLD capacities already developed as part of earlier clearances granted in 2009. Additional development of 33 MLD capacity Desalination plant has been developed.</li> <li>At present total 80 MLD (47 MLD – Existing + 33 MLD – New) desalination plant developed under WFDP west port (GPCB ID – 35427) with utilization of existing intake and outfall channel (up to 300 MLD capacities) and CC&amp;A Amendment for the same granted by GPCB board CC&amp;A Amendment order copy for the same is attached as Annexure – 12.</li> <li>Additional development of 80 MLD desalination plant is under progress through Mundra Petrochemical Ltd. (Subsidiary company of Adani Group). Separate Consent to Establish from GPCB has been obtained by them vide Order no. CTE-77914 dated 09.12.2024. Copy of the same is attached as Annexure – 13.</li> </ul>



S. No.	Identified environmenta I and social impacts for the fully developed scenario (year 2030)	Type of Impact & Magnitud e1	Environment management plans adopted or being adopted by APSEZ as per permits, clearances, applicable regulations and guidelines etc.	Additional Risk Mitigation Measures/ESMP	Responsible agency	Timeframe for implementation	Compliance
	TDS and chloride levels in the ground water in future.						Balance 287 MLD capacity desalination plant will be developed on a modular basis as per business requirement.
7. 2	Due to induced growth in the region, pressure on the available ground water source would increase and this could pose some threat to salinity ingress.	Level-2	Ground water is not drawn by APSEZ for its operations. Natural streams (seasonal rivers) passing through the APSEZ area will not be disturbed, the micro- watershed in the area will not be disturbed. Due to the above reasons, the	The Govt. of Gujarat, Narmada, Water Resources, Water Supply & Kalpsar Dept.,(WRD)12 has been implementing various salinity ingress prevention projects	District Administratio n*	Long Term	<ul> <li>APSEZ will co-operate and comply with the directions from concerned regulatory authorities.</li> <li>APSEZ does not draw any ground water for the fresh water requirement.</li> <li>However, Adani Foundation – CSR arm of Adani Group has carried out rainwater harvesting activities in the nearby villages for benefit of the locals.</li> <li>Water conservation Projects i.e. Roof Top Rainwater Harvesting, Desilting of Check dams, Bore Well Recharge and Pond deepening were taken up in past years, review and monitoring of all water harvesting structures had been taken up.</li> <li>To make connections between human actions and the level of biological diversity found within a habitat and/or ecosystem, this year Adani Foundation launch project "Sanrakshan" in coordination with GUIDE and Sahjeevan.</li> <li>Since, 10 years considerable Water Conservation Work carried out in Mundra Taluka. Due to satisfactory rain</li> </ul>



S. No.	Identified environmenta I and social impacts for the fully developed scenario (year 2030)	Type of Impact & Magnitud e1	Environment management plans adopted or being adopted by APSEZ as per permits, clearances, applicable regulations and guidelines etc.	Additional Risk Mitigation Measures/ESMP	Responsible agency	Timeframe for implementation	Compliance
			possibility of salinity ingress due to APSEZ development is not envisaged. Mundra and Anjar blocks fall under fresh water to medium salinity zones. It can be observed that little variation was observed in the ground water salinity levels from year 2013 to 2016 across the Mundra and Anjar blocks. This aspect confirms				<ul> <li>in current year 1.11 mtr ground water table increased as per increased in coastal belt of Mundra as per Government Figures.</li> <li>WORK COMPLETED:</li> <li>Water Conservation Projects completed during last Compliance period:</li> <li>Water Conservation Projects completed during FY 2024-25 Compliance period:</li> <li>Adani Foundation has undertaken significant water conservation initiatives to address water scarcity and improve water availability in rural areas.</li> <li>Through the creation of 737 various water structures, the project has increased water capacity by 5,400,735 cubic meters (CUM) and benefited 64,515 people.</li> <li>Check Dam New/Renovation:         <ul> <li>Structures: 29</li> <li>Water Capacity Increase: 1,072,332 CUM</li> <li>Beneficiaries: 30,870</li> <li>Impact: Enhances water storage and irrigation.</li> </ul> </li> <li>Rainwater Harvesting Structures (RRWHS):         <ul> <li>Structures: 330</li> <li>Water Capacity Increase: 3,300,000 CUM</li> <li>Beneficiaries: 1,650</li> <li>Impact: Maximizes rainwater capture and usage. Rs. 10950 yearly saved/house</li> </ul> </li> </ul>



S. No.	Identified environmenta I and social impacts for the fully developed scenario (year 2030)	Type of Impact & Magnitud e1	Environment management plans adopted or being adopted by APSEZ as per permits, clearances, applicable regulations and guidelines etc.	Additional Risk Mitigation Measures/ESMP	Responsible agency	Timeframe for implementation	Compliance
			that the overall salinity ingress from the shore into the land due to existing APSEZ facilities and power plant outfalls are less significant.				<ul> <li>Water Capacity Increase: 1,028,403 CUM</li> <li>Beneficiaries: 18,350</li> <li>Impact: Improves water retention and availability.</li> <li>Construction of Percolation Wells:         <ul> <li>Structures: 26</li> <li>Ground Water Recharge: Significant</li> <li>Beneficiaries: 3,000</li> <li>Impact: Boosts groundwater levels and availability.</li> <li>Bore/Well Recharge</li> <li>Structures: 209</li> <li>Ground Water Recharge: Significant</li> <li>Beneficiaries: 1,045</li> <li>Impact: Enhances groundwater recharge and sustainability.</li> </ul> </li> <li>Construction of New Wells:         <ul> <li>Structures: 8</li> <li>Purpose: Drinking Water</li> <li>Beneficiaries: 9,600</li> <li>Impact: Provides reliable drinking water sources</li> </ul> </li> <li>Earlier Completed Activities/Projects:         <ul> <li>Large number of water harvesting structure (18 Nos. of check dams in coordination with salinity department) and Augmentation of 3 check dams.</li> <li>Ground recharge activities (pond deepening work for 61 ponds) individually and 26 ponds under Sujlam Suflam Jal Abhiyan were built leading to a significant increase in water table and higher returns to the farmers.</li> </ul> </li> <li>New Pond Deepening Under Ajadi ka Amrut Mahotsav done in Goyarsama village Approx Deepening Capacity is 12000 Cum.</li> </ul>



S. No.	Identified environmenta I and social impacts for the fully developed scenario (year 2030)	Type of Impact & Magnitud e1	Environment management plans adopted or being adopted by APSEZ as per permits, clearances, applicable regulations and guidelines etc.	Additional Risk Mitigation Measures/ESMP	Responsible agency	Timeframe for implementation	Compliance
							<ul> <li>Roof Top Rainwater Harvesting 145 Nos. (40 Nos. current FY 2022-23) which has 10,000 litre storage which is sufficient for one year drinking water purpose for 5 people family.</li> <li>Recharge Borewell 208 Nos (19 Nos. current FY 2022-23) which is best ever option to direct recharge the soil.</li> <li>Drip Irrigation approx. 1505 Farmers benefitted in coordination with Gujrat Green Revolution Company till date.</li> <li>Bund construction on way of Nagmati River could save more than 575 MCFT water quantity which recharged in ground due to which borewell depth decreased by 50-100 Ft in Zarpara, Bhujpur and Navinal Vadi Vistar.</li> <li>Pond Pipeline work at Prasla Vistar Zarpara which increase recharge capacity more than 25% in 100 hector area.</li> <li>Check dam gate valve construction at Bhujpur which controlled more than 350 MCFT water to go into sea and get recharged current year.</li> <li>With the objective of to preserve the rainwater to reduce the impact of salinity and recharge the ground water (the main source of water) to facilitate the Agricultural activities as well as for drinking water.</li> </ul>



S. No.	Identified environmenta I and social impacts for the fully developed scenario (year 2030)	Type of Impact & Magnitud e1	Environment management plans adopted or being adopted by APSEZ as per permits, clearances, applicable regulations and guidelines etc.	Additional Risk Mitigation Measures/ESMP	Responsible agency	Timeframe for implementation	Compliance				
				While the			ingress prever canal project, implement abo the project is Under this pro 180 villages w This will sign ground water r APSEZ (9 Loca	Govt. ut 820 at var ject ab ill be t ficantly esource	of Gujar O Km strel ious stage out 112,00 enefitted y reduce es in the re	at has p tch of wate es of imple OO ha of la with irriga the press egion.	roposed to er canal and ementation. nd in about ation needs. ure on the
				individual industries in the study area will continue to undertake ground water quality monitoring as per the	All Concerned Stakeholders, District Administratio n and CGWB*	Continual Process	(5 Locations – sampling and r to the regulato The summary monitoring for as below. Nos. of Locatio	quarte eports ry auth of <i>i</i> last six	rly) is carr of the sam orities on APSEZ gr	ying out gr ne are being regular bas round wa	round water g submitted sis. ter quality
				environmental			Parameters	Unit	Min	Max	Average
				clearances			рН @ 25 ° С		7.13	8.41	7.83
				issued for the			Salinity	ppt	0.90	17.64	3.98
				respective			Oil & Grease	mg/L	BDL(MD L:2.0)	BDL(MD L:2.0)	BDL(MDL: 2.0)
				projects, a regional level ground water			Hydrocarbon	mg/L	Not Detecte d	Not Detecte d	Not Detected
				conservation			Lead as Pb	mg/L	0.01	0.02	0.02



S. No.	Identified environmenta I and social impacts for the fully developed scenario (year 2030)	Type of Impact & Magnitud e1	Environment management plans adopted or being adopted by APSEZ as per permits, clearances, applicable regulations and guidelines etc.	Additional Risk Mitigation Measures/ESMP	Responsible agency	Timeframe for implementation	Compliance				
				action			Arsenic as As	mg/L	BDL(MD L:0.01)	BDL(MD L:0.01)	BDL(MDL: 0.01)
				committee can			Nickel as Ni	mg/L	0.09	0.15	0.01)
				be formed under the guidance of state ground			Total Chromium as Cr	mg/L	Not Detecte d	Not Detecte d	Not Detected
				water board and district			Cadmium as Cd	mg/L	0.03	0.88	0.15
				Administration.			Mercury as Hg	mg/L	BDL(MD L:0.001)	BDL(MD L:0.001)	BDL(MDL: 0.001)
							Zinc as Zn	mg/L	0.06	0.11	0.09
							Copper as Cu	mg/L	0.08	0.11	0.09
							Iron as Fe	mg/L	0.12	0.61	0.26
							Insecticides/ Pesticides	µg/L	Absent	Absent	Absent
							Depth of Water Level from Ground Level	mete r	1.95	2.25	2.11
							Approx. INR environmental 2024-25, whic monitoring for	monit ch also	MDI Lakhs is oring acti o includes	Minimum D spent by vities duri ambient	ng the FY
							The freshwate SEZ is being sa are encourage the permission	tisfied d to mo	through Af	PSEZ. All th nd water qu	e industries Jality as per



S. No.	Identified environmenta I and social impacts for the fully developed scenario (year 2030)	Type of Impact & Magnitud e1	Environment management plans adopted or being adopted by APSEZ as per permits, clearances, applicable regulations and guidelines etc.	Additional Risk Mitigation Measures/ESMP	Responsible agency	Timeframe for implementation	Compliance
							As mentioned above, presently, APSEZ has formed Internal Environment Monitoring Committee, involving Officials of APSEZ, Adani Power Limited and other member units, having role and responsibilities as defined above. APSEZ will co-operate and comply with the directions from concerned regulatory authorities for ground water management.
8	Waste Manager	ment			•		
8. 1	Solid waste will be generated from industrial activities of APSEZ and other permitted facilities in the study area including Mundra town. These wastes would contain	Level-2	APSEZ has been adopting Zero waste Initiatives and the entire waste generated from existing operations is segregated and disposed to recycling vendors, thereby APSEZ has achieved zero landfill	APSEZ will continue to adopt Zero Waste Initiative and wastes will be segregated at source and disposed to various recycling vendors, co- processing in cement plants. This initiative helps not only to reduce the waste to landfill significantly, but also to recycle	APSEZ	Continual Process	Presently APSEZ has implemented Zero waste Initiatives as per 5R (Reduce, Reuse, Recycle, Recover & Reprocess) principles of waste management. At present, APSEZ has developed material recovery facility for 6.0 TPD capacities. A well-established system for segregation of dry & wet waste is in place. All wet waste (Organic waste) is being segregated & utilized for compost manufacturing and/or biogas generation for cooking purpose. The compost is further used by in house horticulture team for greenbelt development. Whereas dry recyclable waste is being sorted in various categories. Presently manual sorting is being done for sorting of different types of solid waste. Segregated recyclable materials such as Paper, Plastic, Cardboard, PET Bottles, Glass etc. are then sent to respective recycling units, whereas remaining non- recyclable waste is bailed and sent to cement plants for Co-processing as RDF (Refused Derived Fuel). The



S. No.	Identified environmenta I and social impacts for the fully developed scenario (year 2030)	Type of Impact & Magnitud e1	Environment management plans adopted or being adopted by APSEZ as per permits, clearances, applicable regulations and guidelines etc.	Additional Risk Mitigation Measures/ESMP	Responsible agency	Timeframe for implementation	Compliance
	recyclable material, constructio n debris, organic waste, inert material and e-waste etc. In the absence of any organized source segregation programs and material recycling strategies and infrastructu re facilities, these wastes will enter into environmen t and would pose long term health		status as on date.	the materials there by avoiding ecological impacts.			same practice will be continued in future also. APSEZ has also been recognized for Zero Waste to Landfill certification from reputed organization. APSEZ, Mundra is certified for Zero Waste to Landfill management system (Certificate No.: CII/ZWL/2025/001) by Confederation of Indian Industry (CII). (valid up to 22.12.2027). The copy of certificate is attached as <b>Annexure – 7</b> . APSEZ is being done proper solid waste management in his operational area with 5R principle as per Waste Management Plan.



S. No.	Identified environmenta I and social impacts for the fully developed scenario (year 2030)	Type of Impact & Magnitud e1	Environment management plans adopted or being adopted by APSEZ as per permits, clearances, applicable regulations and guidelines etc.	Additional Risk Mitigation Measures/ESMP	Responsible agency	Timeframe for implementation	Compliance
	impacts.						
8.2	Considering an average solid waste generation of 0.25 Kg/person/d ay, the estimated solid waste from facilities within APSEZ will be in the order of 100 TPD (36,500 TPA).	Level-2	APSEZ has made a provision for central waste management facilities within the existing site based on the future needs. As part of the Zero Waste Initiatives, no landfill facilities will be installed at APSEZ.	The existing waste segregation and material recycling facilities will be augmented to dispose safely the wastes generated from APSEZ areas. Solid Waste Management Program shall be adopted and implemented as per Municipal Solid Waste Management Rules 2016 and Construction Waste Management Rules 2016	APSEZ	Continual Process	Industries located within the SEZ area are also complying with the waste management rules stipulated by statutory authorities and same is also being confirmed by APSEZ as well SPCB on regular basis.
	About 35		As per the	Solid Waste Management			
8.3	TPD (13,000	Level-2	MSW Rules	Program shall be	All Industries	Continual	



S. No.	Identified environmenta I and social impacts for the fully developed scenario (year 2030)	Type of Impact & Magnitud e1	Environment management plans adopted or being adopted by APSEZ as per permits, clearances, applicable regulations and guidelines etc.	Additional Risk Mitigation Measures/ESMP	Responsible agency	Timeframe for implementation	Compliance
	TPA) of solid waste would be generated from the proposed industrial areas located outside the APSEZ area.		2016 all the industrial facilities and SEZs are required to adopt waste segregation facilities at the respective properties and non- recyclable waste shall be disposed to landfill sites.	adopted and implemented as per Municipal Solid Waste Management Rules 2016 and Construction Waste Management Rules 2016		Process	
9	Ecological aspe	ects (terresti	rial and marine)				
9.	About 1576 ha of shrub forest land contiguous	Level -1	It is noted that the designated forest land is free from any native	APSEZ has approached concerned authorities for diversion of designated forest land. Suitable	APSEZ/State Forest	Long Term	<ul> <li>Stage – 1 Forest clearance granted for diversion of 1576.81 Ha Forest land. Compliance of stage-1 forest clearance is process. After getting EC &amp; CRZ Clearance, Stage-2 Forest clearance will be obtained.</li> <li>APSEZ has applied for getting EC &amp; CRZ clearance for SEZ / Industrial Park in 1576.81 Ha Forest land.</li> </ul>



S. No.	Identified environmenta I and social impacts for the fully developed scenario (year 2030)	Type of Impact & Magnitud e1	Environment management plans adopted or being adopted by APSEZ as per permits, clearances, applicable regulations and guidelines etc.	Additional Risk Mitigation Measures/ESMP	Responsible agency	Timeframe for implementation	Compliance
1	to APSEZ area is applied for land diversion for various developmen tal activities. This might have certain level of changes in the biodiversity in the study area.		vegetation and comprises of Prosopis juliflora. It is also noted that no endangered species are present at the shrub forests that are applied for land diversion. It is also noted that no forest produce is reported from this designated forest land parcel due to lack of economic importance	compensatory afforestation plan shall be adopted based on the recommendation s and directions of the concerned authorities. Due to adoption of compensatory afforestation program through a scientific manner, the overall ecological footprint in the district will be increased. Due to plantation of native tree species as part of greenbelt development, the overall biodiversity of the region will increase	Department*		ToR accorded by MoEF&CC on 30.11.2021 and draft EIA is being carried out through NABET accredited consultant. Recently, Public Hearing (PH) has been conducted by RO-GPCB, Gandidham dated 27.03.2025. PH proceeding submitted to MoEF&CC, Delhi on 16.04.2025.



S. No.	Identified environmenta I and social impacts for the fully developed scenario (year 2030)	Type of Impact & Magnitud e1	Environment management plans adopted or being adopted by APSEZ as per permits, clearances, applicable regulations and guidelines etc.	Additional Risk Mitigation Measures/ESMP	Responsible agency	Timeframe for implementation	Compliance
			of plant species reported in the shrub forest. It is also noted that no tribal lands are located in the designated forest land parcel. Hence there will not be any change in biodiversity due to the proposed diversion.	considerably when the project is fully developed.			
9. 2	Mangrove conservatio n areas are located	Level -1	No development activities will be undertaken within	Mangrove footprint and health status	APSEZ	Continual Process	As per study conducted by NCSCM in 2017, mangrove cover in and around APSEZ, Mundra has increased from 2094 Ha to 2340 ha (as compared between 2011 to 2017). The analysis has shown an overall growth of 246 ha. The cost for said study was INR 3.15 Cr.



S. No.	Identified environmenta I and social impacts for the fully developed scenario (year 2030)	Type of Impact & Magnitud e1	Environment management plans adopted or being adopted by APSEZ as per permits, clearances, applicable regulations and guidelines etc.	Additional Risk Mitigation Measures/ESMP	Responsible agency	Timeframe for implementation	Compliance
	adjacent to the APSEZ area. Accidental discharges of industrial effluents into the marine environmen t would pose certain ecological risk.		mangrove conservation areas. APSEZ has taken up large scale mangrove afforestation activities in an area of more than 2800 ha at various locations across the coast of Gujarat state in consultation with various organization s The Adani Foundation introduced 'Mangrove Nursery Developmen	shall be monitored annually			<ol> <li>NCSCM (MoEF&amp;CC promoted Government Agency) study on comprehensive and integrated plan for preservation and conservation of mangroves and associated creeks in and around APSEZ in year 2016-17. The cost of said study was 3.15 Cr, which was incurred by APSEZ.</li> <li>As a part of mangrove conservation plan, APSEZ has done following activities.</li> <li>a. Monitoring of mangrove distribution in creeks in and around APSEZ and shoreline changes in Bocha island through NCSCM, Chennai. The cost of the said study was INR 23.56 Lacs incurred by APSEZ.</li> <li>b. Tidal observation in creeks in and around APSEZ – The cost of the said activity was INR 1.0 Lacs incurred by APSEZ.</li> <li>c. Algal &amp; Prosopis removal from Mangrove area - The cost of the said activity was Rs. 150000 during FY 2024-25. The algal removal report is attached as Annexure – 4.</li> <li>d. Awareness of mangroves importance in surrounding communities &amp; Fodder support - The expenditure for fodder supporting activities was approx. 410.48 Lacs during FY 2024-25, which was incurred by APSEZ. This is activity is being done on continuous basis as a part of CSR activity.</li> </ol>



S. No.	Identified environmenta I and social impacts for the fully developed scenario (year 2030)	Type of Impact & Magnitud e1	Environment management plans adopted or being adopted by APSEZ as per permits, clearances, applicable regulations and guidelines etc.	Additional Risk Mitigation Measures/ESMP	Responsible agency	Timeframe for implementation	Compliance				
			t and				Summary of	<sup>F</sup> Conservatio	on of mangro	ves:	
			Plantation' scheme in the area as an				Mangrove mapping Year	Monitoring Agency	Mangrove cover total Area (Ha.)		ove cover ncreased
			alternative							Hac.	%
			income generating				2011		2094	-	-
			activity for the people of				2011 to 2016-17	NCSCM	2340	246	11.75%
			the region.				2017 to 2019 till March	NCSCM	2596	256	10.94%
							2019 to 2021 till March	GUIDE	2723	127	4.89%
							Total		2723	629	
							system in a 2021 (2723 As a part o mangrove	all increase ir nd around Al Ha) <b>is 629 H</b> of GCZMA re conservatior following ac	PSEZ from 2 a (30%). ecommendat n action p	011 (20 ions an	94 Ha) to d NCSCM



S. No.	Identified environmenta I and social impacts for the fully developed scenario (year 2030)	Type of Impact & Magnitud e1	Environment management plans adopted or being adopted by APSEZ as per permits, clearances, applicable regulations and guidelines etc.	Additional Risk Mitigation Measures/ESMP	Responsible agency	Timeframe for implementation	Complianc	e	
							. da N o.	ommen ations	Compliance
							map and	nitoring and und	<ul> <li>APSEZ entrusted NCSCM, Chennai to carry out Monitoring of mangrove distribution in creeks in and around APSEZ and shoreline changes in Bocha island.</li> <li>As a part of this study, overall growth of mangroves in the creeks in and around APSEZ was assessed comparing Google earth images of 2017 &amp; 2019 and it is observed that there was increase in mangrove cover between March 2017 and September 2019 to the extent of 256 Ha, which is about 10.94%.</li> <li>This suggests that the mangroves and the tidal system in the creeks remain undisturbed over this period. Analysis of data between categories indicated that there was an increase in dense</li> </ul>



S. No.	Identified environmenta I and social impacts for the fully developed scenario (year 2030)	Type of Impact & Magnitud e1	Environment management plans adopted or being adopted by APSEZ as per permits, clearances, applicable regulations and guidelines etc.	Additional Risk Mitigation Measures/ESMP	Responsible agency	Timeframe for implementation	Compliance
							<ul> <li>mangroves and also conversion of scattered to sparse which also shows that the growth of mangroves in a progressive direction.</li> <li>Hence, there is an overall growth of mangroves in creeks in and around APSEZ, Mundra is 502 Ha between 2011 and 2019.</li> <li>The cost of the said study was INR 23.56 Lacs incurred by APSEZ.</li> <li>According to GUIDE Mangrove monitoring study report November 2023 (the report was submitted during the last compliance report submission Apr'23 to Sep'23),), the distribution of mangroves in Kotadi, Baradi mata, Navinal, Bocha and Khari creeks as well as in the Bocha island was studied using LISS IV satellite images for the duration of March 2019 to March 2021.The mangrove cover in the creeks in and around APSEZ showed a positive trend from March 2019 to March 2021, with an overall</li> </ul>



S. No.	Identified environmenta I and social impacts for the fully developed scenario (year 2030)	Type of Impact & Magnitud e1	Environment management plans adopted or being adopted by APSEZ as per permits, clearances, applicable regulations and guidelines etc.	Additional Risk Mitigation Measures/ESMP	Responsible agency	Timeframe for implementation	Compliance
							<ul> <li>increase of 52.79 ha (1.9%) compared to the cover during the year 2019. The total mangrove cover during 2019 was 2670 ha which has increased to 2723 ha during the year 2021.</li> <li>Hence, overall increase in mangrove cover area in creek system in and around APSEZ from 2011 (2094 Ha) to 2021 (2723 Ha) is 629 Ha (30%).</li> <li>The cost of the said study was INR 23.60 Lacs incurred by APSEZ.</li> </ul>
							Summary of Mangrove mapping and monitoring (from 2011 to 2021):Mangrov e mapping YearMangrov e cover total Area (Ha.)Mangrove cover area Increased20112094



S. No.	Identified environmenta I and social impacts for the fully developed scenario (year 2030)	Type of Impact & Magnitud e1	Environment management plans adopted or being adopted by APSEZ as per permits, clearances, applicable regulations and guidelines etc.	Additional Risk Mitigation Measures/ESMP	Responsible agency	Timeframe for implementation	Comţ	bliance				
									2011 to 2016-17	2340	246	11.7 5%
									2017 to 2019 till March	2596	256	10.9 4%
									2019 to 2021 till March	2723	127	4.8 9
									Total	2723	629	
							2.	observatio n in creeks in and around APSEZ	Baradim Khari guidance • The ob indicate experien	ions at to 2017 ata, Navina creeks e of NCSC/ served ti that t that t ice normal e for the res. t of the s	loc in al, Boch under M. idal r idal r tidal r grow	ations Kotdi, ha and the anges creeks anges, th of
							3.	Removal of Algal and Prosopis growth from	<ul> <li>Algal a monitori around algal end</li> </ul>		one ir area was fo	n and and und in



S. No.	Identified environmenta I and social impacts for the fully developed scenario (year 2030)	Type of Impact & Magnitud e1	Environment management plans adopted or being adopted by APSEZ as per permits, clearances, applicable regulations and guidelines etc.	Additional Risk Mitigation Measures/ESMP	Responsible agency	Timeframe for implementation	Compliance	
							4. Awareness of mangroves importanc e in surroundin g communiti es	which has been removed manually. The cost of the said activity was Rs. 150000 during FY 2024-25. The algal removal report is attached as <b>Annexure</b> <b>- 4</b> . Adani Foundation – CSR Arm of Adani group has done awareness camps/activities created in the community regarding importance of mangroves. Adani Foundation provides Good Quality dry and green fodder to 24 Villages. Project is covering total 15005 Cattels and hence enhancing cattle productivity. Dry Fodder 15,74,250 Kg Green – 51,66,805 Kg. Awareness of mangroves importance in surrounding communities & Fodder support - The expenditure for fodder supporting activities was approx. 410.48 Lacs during FY 2024-25, which was incurred by APSEZ.



S. No.	Identified environmenta I and social impacts for the fully developed scenario (year 2030)	Type of Impact & Magnitud e1	Environment management plans adopted or being adopted by APSEZ as per permits, clearances, applicable regulations and guidelines etc.	Additional Risk Mitigation Measures/ESMP	Responsible agency	Timeframe for implementation	Compliance
							<ul> <li>Grass Land development; 213 acres of gauchar land has been cleaned and allocated for Grass land development with strong Community Contribution and Mobilization.</li> <li>Other than this dedicated security guard with gate system deployed by APSEZ across the coastal area and no any unauthorized persons allowed within coastal as well as mangrove areas.</li> <li>APSEZ has celebrated the International Day for the Conservation of the Mangrove Ecosystem on 24th to 26th July 2024 to raise awareness of the importance of mangrove ecosystems as "a unique, special and vulnerable ecosystem". The report for the same was submitted during the compliance report submission for the period Apr'24 to Sep'24.</li> <li>Refer CSR report attached as Annexure - 3.</li> <li>To comply with the GCZMA recommendations regarding mangrove monitoring at every 2 years.</li> </ul>



S. No.	Identified environmenta I and social impacts for the fully developed scenario (year 2030)	Type of Impact & Magnitud e1	Environment management plans adopted or being adopted by APSEZ as per permits, clearances, applicable regulations and guidelines etc.	Additional Risk Mitigation Measures/ESMP	Responsible agency	Timeframe for implementation	Compliance
							presently APSEZ has awarded the work order to NCSCM, Chennai vide order no. 4802055905, dated 24/09/2024 with cost 45.87 Lacs for mangrove mapping in and around APSEZ March 2021 to March 2023. NCSCM has conducted ground truthing during 5 <sup>th</sup> to 7 <sup>th</sup> Mar'25 & 22 <sup>nd</sup> to 27 <sup>th</sup> Apr'25 in and around our APSEZ area for mangrove mapping & study work has been completed. Final Mangrove mapping report is awaited from NCSCM.
9.3	Outfall from the thermal power plants desalination and CETP would pose certain level of impact on the marine environmen t.	Level-1	A detailed marine hydro- dynamic and dispersion modelling of the study area indicates that the background temperature and salinity at mangrove conservation area will not increase	All approved marine outfalls shall be monitored for salinity, temperature and other designated parameters as per consent to establish issued by GPCB. Existing marine enviro nmental monitoring program shall be continued.	APSEZ and Concerne d Industry	Continual Process	<ul> <li>Presently marine monitoring is being carried out by the Adani power plant at the marine outfall locations and reports are being submitted to the concerned authorities on regular basis.</li> <li>APSEZ is carrying out Marine monitoring once in a month at 9 locations in deep sea by NABL and MoEF&amp;CC accredited agency namely M/s. Unistar Environment and Research Labs Pvt. Ltd., Vapi. The analysis reports of the same are being submitted to the concerned authorities on regular basis.</li> <li>Adani power plant is also doing marine water quality at 5 locations (2 locations at outfall location) in deep sea by NABL and MoEF&amp;CC accredited agency namely M/s. Unistar Environment &amp; Research Labs Pvt. Ltd. The analysis reports of the same are being submitted to the concerned authorities on regular basis.</li> </ul>



S. No.	Identified environmenta I and social impacts for the fully developed scenario (year 2030)	Type of Impact & Magnitud e1	Environment management plans adopted or being adopted by APSEZ as per permits, clearances, applicable regulations and guidelines etc.	Additional Risk Mitigation Measures/ESMP	Responsible agency	Timeframe for implementation	Compliance					
			from the prevailing background				The compari and current					etween CIA
			levels as the outfalls are				Parameter	Unit	N CIA	lax Present	CIA	Min Present
			located far				Temp.	°C	36.4	25.4	35.2	24.4
			away. APSEZ and				Salinity	ppt	29.5	36.5	29	35.8
			respective power plants in the study area have been monitoring the marine water quality status on monthly basis for the stipulated environment al and ecological parameters.				As per above deviation in indicates that	the cor	ncentrati	on of par	ametei	
9. 4	Terrestrial Ecology:	Level-1	APSEZ has developed greenbelt in an area of	The compensatory afforestation	APSEZ	Continual Process	APSEZ has o which is t plantation/g SEZ Industri	aking reenbe	measur It develo	es/ step: opment. /	s for APSEZ,	terrestrial Individual



S. No.	Identified environmenta I and social impacts for the fully developed scenario (year 2030)	Type of Impact & Magnitud e1	Environment management plans adopted or being adopted by APSEZ as per permits, clearances, applicable regulations and guidelines etc.	Additional Risk Mitigation Measures/ESMP	Responsible agency	Timeframe for implementation	Compliance
	Study area doesn't have any notified national parks or ecological sanctuaries. Since the area falls under dry deciduous shrubs. Due to scanty rains in the area, the overall natural green- cover/vegetat ion in the area is very small.		550ha as against the committed area of 430ha. A dedicatenurs ery is set up to promote plantation. APSEZ have undertaken a plantation with about 9.6 Lakh fully grown trees.	area to be monitored annually to check the survival rate of the plantation.			approx. 700 Ha. area as greenbelt within the APSEZ area including SEZ industries & Adani Power Plant. Dedicated horticulture department is maintaining and monitoring the terrestrial green belt development on regular basis to check the survival rate of plantation. Budget for Horticulture Department for the FY 2024- 25 is to the tune of INR 831 lakh. Out of which, Approx. INR 570 lakh has spent during the year FY 2024-25.
10	Socio- economic aspects						
10.1	Population growth in the Mundra region was	Level-1	Dedicated townships are developed within APSEZ	The existing townships will be expanded to accommodate	APSEZ	As and When Required	APSEZ has developed two townships (Shantivan and Samudra) accommodating 4677 households and associated infrastructure facilities. Accommodation is made available for all interested employees working



S. No.	Identified environmenta I and social impacts for the fully developed scenario (year 2030)	Type of Impact & Magnitud e1	Environment management plans adopted or being adopted by APSEZ as per permits, clearances, applicable regulations and guidelines etc.	Additional Risk Mitigation Measures/ESMP	Responsible agency	Timeframe for implementation	Compliance
	reported to be in the order of 85% during the past decade (2001-2011). Further expansion of the urban area could be possible due to induced economic growth in the region. Increase in population will have a additional need for public infrastructure in the region.		area with necessary community infrastructure s such as hospital, school, recreational facilities, sewage treatment and waste collection facilities. Adani Foundation has been undertaking various CSR programs under the principal themes such as education, community health, sustainable livelihood and rural infrastructure.	about 4lakh people when the project activity is fully developed.			<ul> <li>within Adani group &amp; SEZ industries. Out of which 93.65 % Occupancies are accommodated within the townships and rest are available for employees working within APSEZ.</li> <li>At present 61 nos. of industries (processing &amp; non-processing) are operating within the SEZ. Township facilities are also made by SEZ industries within Mundra town for their employees having basic infrastructure facilities and requirements. Most of the employees working in SEZ industries are residing in Mundra township having all basic requirements and associated facilities.</li> <li>The existing social infrastructure facilities are adequate to accommodate the people considering present APSEZ development. The existing townships with associated facilities will be expanded as per requirement. Other infrastructure facilities have been developed for people are as follows.</li> <li>Multi-Specialty Hospital</li> <li>School</li> <li>Commercial complex</li> <li>Religious place</li> </ul> APSEZ is actively working with local community (including fishermen community) around the project area and provides required support for their livelihood and other concerns through the CSR arm – Adani



S. No.	Identified environmenta I and social impacts for the fully developed scenario (year 2030)	Type of Impact & Magnitud e1	Environment management plans adopted or being adopted by APSEZ as per permits, clearances, applicable regulations and guidelines etc.	Additional Risk Mitigation Measures/ESMP	Responsible agency	Timeframe for implementation	Compliance
			About Rs. 97 Cr has been spent on various CSR activities in the Mundra region since 2010. Similar community development programs (based on need based assessment) will be continued in future as well with allocation of appropriate budget.				<ul> <li>Foundation in the main five persuasions is mentioned below.</li> <li>Community Health</li> <li>Sustainability Livelihood – Fisher Folk</li> <li>Education</li> <li>Rural Infrastructures</li> <li>Skill Development</li> <li>Adani foundation has spent approx. INR 10079.78 lakhs from April – 2018 to March - 2025 for CSR activities which also includes cost of rural infrastructure projects.</li> <li>Major works carried out since April 2018 as a part of CSR activities are as below.</li> <li>Infrastructure development activities during FY 2024-25:</li> <li>COMMUNITY INFRASTRUCTURE DEVELOPMENT PROJECTS &amp; ITS BENEFICIARIES</li> <li>Renovation of Aanganwadi, Goyarsama Village – 40 beneficiaries</li> <li>Construction of Pipe Culvert, Old Bandar Fisherman Vasahat - 1200 beneficiaries</li> <li>Open Shed &amp; Community Hall, Sukhpurvah Mundra – 1200 beneficiaries</li> </ul>



S. No.	Identified environmenta I and social impacts for the fully developed scenario (year 2030)	Type of Impact & Magnitud e1	Environment management plans adopted or being adopted by APSEZ as per permits, clearances, applicable regulations and guidelines etc.	Additional Risk Mitigation Measures/ESMP	Responsible agency	Timeframe for implementation	Compliance
							<ul> <li>Open Shed at PTC College, Mundra – 160 beneficiaries</li> <li>Renovation of High School, Zarapra Village – 550 beneficiaries</li> <li>Open Shed at Mokha Parking – 2000 beneficiaries</li> <li>Canal Cleaning &amp; Chamber Renovation, Bhadreswar Village – 120 beneficiaries</li> <li>Renovation of Approach Road, Shekadiya and Luni – 1200 beneficiaries</li> <li>R.O. Plant Installation, ITI Mundra &amp; Sanjivni School – 800 beneficiaries</li> <li>Paver Block Floor Work, Wandi Village – 2000 beneficiaries</li> <li>Paver Block Floor Work, Wandi Village – 2000 beneficiaries</li> <li>COMMUNITY INFRASTRUCTURE DEVELOPMENT KEY COMMUNITY INFRASTRUCTURE DEVELOPMENT KEY COMMUNITY INFRASTRUCTURE DEVELOPMENTS:</li> <li>Educational Facility Renovations</li> <li>High School, Zarapra: 550 students benefited.</li> <li>Aanganwadi, Goyarsama: 40 students benefited.</li> <li>High School, Desalpar: 550 students benefited.</li> <li>Kasturba Girls Hostel, Desalpar: 150 girls benefited.</li> <li>Infrastructure Improvements:</li> <li>Pipe Culvert, Old Bandar: 1200 people benefited.</li> </ul>



S. envi No. I and impa the deve scen	ironmenta li d social di A	Type of mpact & Magnitud ≘1	Environment management plans adopted or being adopted by APSEZ as per permits, clearances, applicable regulations and guidelines etc.	Additional Risk Mitigation Measures/ESMP	Responsible agency	Timeframe for implementation	Compliance
							<ul> <li>Box Culvert &amp; CC Road, Zarpara: 12000 people benefited.</li> <li>Approach Road, Shekadiya &amp; Luni: 1200 people benefited.</li> <li>Approach Road, Vadi Vistar: 800 farmers benefited.</li> <li>Water Management Projects:</li> <li>Percolation Well, Mota Bhadiya: 80 farmers benefited.</li> <li>Percolation Bore Cleaning, GPVC Villages: 3150 farmers benefited.</li> <li>Pond Deepening &amp; Road Cleaning, GPVC Villages: 3150 farmers benefited.</li> <li>Sanitation and Health Initiatives:</li> <li>R.O. Plant, ITI Mundra &amp; Sanjivni School: 800 students benefited.</li> <li>Toilet Block for Disabled, GPVC Villages: 5 families benefited.</li> <li>Painting &amp; Office Work, CHC Mundra: 14600 people benefited.</li> <li>Saritation and Health Initiatives:</li> <li>2 Development of Common Gathering flooring work – 4000+ Benefited.</li> </ul>



S. No.	Identified environmenta I and social impacts for the fully developed scenario (year 2030)	Type of Impact & Magnitud e1	Environment management plans adopted or being adopted by APSEZ as per permits, clearances, applicable regulations and guidelines etc.	Additional Risk Mitigation Measures/ESMP	Responsible agency	Timeframe for implementation	Compliance
							<ul> <li>Solar Panel System at Mundra – 600+ Benefited.</li> <li>Maintenance, Fencing &amp; Material Support - 30+ Benefited. Renovation of Shed at Shekranpir Bhopavandh - 2000+ Benefited.</li> <li>Renovation Check dam and CC road work at Nani Khakhar – 200+ Benefited.</li> <li>Renovation of High School at Zaarapa – 2200+ Benefited.</li> <li>Construction of Pipe Culvert – 400+ Benefited.</li> <li>Construction of chain-link fencing at Mangra village – 300 people benefited.</li> <li>Gaushala Shed at Zarapara village – 400 cettle benefited.</li> <li>Renovation of approach road, Zarpara – benefiting 400 villagers.</li> <li>Renovation of Civil and Electrical Work at ITI, Mundra - 500 students benefited.</li> <li>Construction of 21 Borewell Recharge in Nagmati River - 150+ farmer benefited.</li> <li>Check dam Desilting and restoration at Nana Bhadiya – 100+ farmers benefited.</li> <li>Renovation of Check dam at Pavadiyara village - 300 people benefited.</li> <li>Renovation of Balwadi at Juna bandar &amp; Luni bandar.</li> <li>185 RRWHS construction is ongoing in various villages - will benefit 1300+ residents.</li> </ul>



S. No.	Identified environmenta I and social impacts for the fully developed scenario (year 2030)	Type of Impact & Magnitud e1	Environment management plans adopted or being adopted by APSEZ as per permits, clearances, applicable regulations and guidelines etc.	Additional Risk Mitigation Measures/ESMP	Responsible agency	Timeframe for implementation	Compliance
							<ul> <li>Supply &amp; installation of Solar panel (3.25 KV) at CGP, Mundra – benefiting 1200 people.</li> <li>Development of Model Farm in Zarpara, Siracha &amp; Mangra – Benefiting 300 people.</li> <li>Renovation of approach road at various fisherfolk vasahat.</li> <li>Similar community development programs (based on need based assessment) will be continued in future as well with allocation of appropriate budget.</li> </ul>
10.	The overall sex ratio was found to reduce by 28% in the Mundra taluk (study area) during the period 2001 - 2011. This could be attributed to increase in influx of working men in the region due to rapid economic development.	Level-2	Adani foundation is taking up several girl child education programs as part of CSR activities to create awareness about girl child protection.	Suitable regional level awareness programs on the girl child protection and encouragement programs in line with state and national policies shall be adopted under Corporate Social Responsibility programs in association with district authorities.	APSEZ, Other development projects and District Administration*	Long Term	<ul> <li>Major works carried out since April 2018 as a part of CSR activities to create awareness about girl child protection are as below.</li> <li>The Adani Foundation provided scholarship support to motivation and encouragement of fishermen boys and girls for higher education under this program. We extend 100% fee support to female candidates and 80% to male candidates.".</li> <li>Student Benefitted Under Uthhan Project during the FY 2024-25:</li> <li>Enriched reading corners to develop reading habits</li> <li>Library books were issued twice a month, and a dedicated reading corner was established in each school to enhance accessibility.</li> </ul>



S. No.	Identified environmenta I and social impacts for the fully developed scenario (year 2030)	Type of Impact & Magnitud e1	Environment management plans adopted or being adopted by APSEZ as per permits, clearances, applicable regulations and guidelines etc.	Additional Risk Mitigation Measures/ESMP	Responsible agency	Timeframe for implementation	Compliance
	Similar trend might continue in future due to induced economic growth in the region.						<ul> <li>Additionally, over 1,000 books and various magazines were provided</li> <li>2,09,640 Books issued between students</li> <li>Progressive Students: Strengthening foundational literacy, numeracy and skills</li> <li>A total of 6,540 students from Class 3 to 7 were assessed in reading, writing, and math skills, with 2399 students identified as needing additional support.</li> <li>Targeted interventions helped 1,520 students successfully integrate into regular academic programs</li> <li>Utthan's Impact: A Data-Driven Overview of Utthan Initiatives</li> <li>Distribution of sports kits, music kits, TLM kits, and stationery kits. to 12K+ Students</li> <li>Value education is imparted through films that teach important life lessons and moral values to 1K+ Students</li> <li>Provide students to engage in fun and educational activities, fostering their holistic development. 8K+ students.</li> <li>Children toy foundation kit to 5k+ Students): BALA transforming school spaces into vibrant</li> </ul>



S. No.	Identified environmenta I and social impacts for the fully developed scenario (year 2030)	Type of Impact & Magnitud e1	Environment management plans adopted or being adopted by APSEZ as per permits, clearances, applicable regulations and guidelines etc.	Additional Risk Mitigation Measures/ESMP	Responsible agency	Timeframe for implementation	Compliance
							<ul> <li>learning environments through creative artwork.</li> <li>Environmental Education Project: 80 Schools, 12000+ Students</li> <li>Adani Competitive Coaching Center: 27 School, 5000+ Students</li> <li>Oasis Reading workshop: 700+ Workshop. 20000+ Students</li> <li>Capacity building of teachers: 150</li> <li>Teachers, 16000+ Hours</li> <li>Key finding of third-party assessment:</li> <li>The Utthan program assessment employed a quasi-experimental, mixed-methods design with pre- post comparisons and stratified random and purposive sampling to evaluate student outcomes, program impact, and sustainability.</li> <li>The sample included 288 intervention students, 96 non- intervention students, 53 Sahayak, 30 head teachers, 30 SMC members, 30 parents, and community members, with data collected through FGDs, SSIs, and KIIs. Univariate and bivariate analyses were conducted, and field notes were transcribed to identify themes. These themes were aligned with objectives and compared to past data to uncover discrepancies and analyze their causes.</li> </ul>



S. No.	Identified environmenta I and social impacts for the fully developed scenario (year 2030)	Type of Impact & Magnitud e1	Environment management plans adopted or being adopted by APSEZ as per permits, clearances, applicable regulations and guidelines etc.	Additional Risk Mitigation Measures/ESMP	Responsible agency	Timeframe for implementation	Compliance
							<ul> <li>More than 90% of the students have achieved proficiency in reading, writing and numeracy skills in Utthan Schools.</li> <li>Utthan sahayak as catalyst: The introduction of Saha yaks (teacher assistants) ensures personalized student support and bridges gaps between schools and families, fostering greater parental involvement.</li> <li>Sahayak mentioned improvements in their classroom management practices, strong parent and community management and understanding of student child development</li> <li>97% of students reported improved confidence in leadership and communication and 97% of students in Utthan schools have mentioned interest in attending school.</li> <li>Teachers' capacity building: Comprehensive teacher training programs enhance instructional quality, equipping educators with tools to deliver FLN-focused curriculum effectively.</li> <li>Community engagement through home visits and mothers' meetings, the project strengthens parental accountability and participation, directly influencing students' motivation and performance.</li> <li>Holistic Development &amp; Achievements</li> <li>Academic and Institutional Developments: Board exam results showcased excellent</li> </ul>



S. No.	Identified environmenta I and social impacts for the fully developed scenario (year 2030)	Type of Impact & Magnitud e1	Environment management plans adopted or being adopted by APSEZ as per permits, clearances, applicable regulations and guidelines etc.	Additional Risk Mitigation Measures/ESMP	Responsible agency	Timeframe for implementation	Compliance
							<ul> <li>student performance, with targeted remedial sessions introduced for continuous improvement.</li> <li>The Housekeeping Training Program (May 28) emphasized cleanliness and hygiene maintenance among staff.</li> <li>Teacher Development and Training: Teacher Capacity Building Program (June 6) enhanced instructional strategies and curriculum planning.</li> <li>NABET Accreditation Training (June 12) ensured compliance with national educational standards.</li> <li>Technological Advancements: Inauguration of a New Computer Lab (Sept 27) enhanced digital learning opportunities.</li> <li>AI and Google Gemini Training (Nov 16) prepared educators for modern teaching methodologies.</li> <li>Cultural and Co- Curricular Activities: World Book Day (April 23) promoted reading culture through storytelling and book exhibitions.</li> <li>International Yoga Day (June 21) emphasized mindfulness and physical wellness.</li> <li>Student Achievements: SVS Science Exhibition (Oct 4): AVMB students won first place for their research on screen time and its impact.</li> </ul>



S. No.	Identified environmenta I and social impacts for the fully developed scenario (year 2030)	Type of Impact & Magnitud e1	Environment management plans adopted or being adopted by APSEZ as per permits, clearances, applicable regulations and guidelines etc.	Additional Risk Mitigation Measures/ESMP	Responsible agency	Timeframe for implementation	Compliance
							<ul> <li>District-Level Science Fair (Dec 9-10): Students represented Mundra Taluka with innovative projects.</li> <li>Health and Safety Initiatives: Menstrual Hygiene Awareness Program (June 22) educated girls on personal health and wellness.</li> <li>School-Wide Health Check-Up (July 8) ensured early detection of health concerns.</li> <li>Project Udaan - Inspiring Minds</li> <li>About Project: Under this project, exposure tours are organized wherein school, college students, faculties, employees from corporates are given a chance to visit the Adani Group facilities.</li> <li>Total 408 no. of Schools/Colleges/ Institutes participated.</li> <li>About INR 10079.78 lakhs has been spent on various CSR activities in the Mundra region since April 2018 to till March 2025 including cost of community health and education for woman and girl child.</li> </ul>
10. 4	Due to economic growth leading to rapid	Level-2	Adani hospitals, Mundra is setup by Adani group near Samudra	APSEZ will explore other possibilities to augment the primary and secondary healthcare	APSEZ	Long Term	Adani hospitals (Multi-specialty), Mundra is having 100 bed facility and same is setup by Adani group near Samudra township. Primary health center and community health center are in place within the Mundra taluka.



S. No.	Identified environmenta I and social impacts for the fully developed scenario (year 2030)	Type of Impact & Magnitud e1	Environment management plans adopted or being adopted by APSEZ as per permits, clearances, applicable regulations and guidelines etc.	Additional Risk Mitigation Measures/ESMP	Responsible agency	Timeframe for implementation	Compliance
	urbanization, which prompts the need for healthcare facilities in the region. For an influx of 6 lakh people from APSEZ operations and additional 3 Lakh from induced growth by the year by 2030 (fully developed scenario), total hospitals facilities with about 540 beds would be required.		township with a goal to provide primary and secondary health care services to Adani group employees and the local populace of Mundra. The existing 100 bed Adani hospital at Mundra has been catering the services ranging from wellness and preventative care.	facilities in future depending on the growth scenario at APSEZ development.			<ul> <li>Other than this Adani foundation is doing various activities as part of community health. The details of FY 2024-25 are as below.</li> <li>Mobile Heath Care Units and Rural Clinics <ul> <li>7 Rural Clinics</li> <li>5 villages of Mundra &amp; 2 village Mandvi block has benefited by rural clinic service.</li> <li>Total 23799 Patients Benefitted in FY 24-25 (direct &amp; indirect) by Mobile van and rural clinic.</li> <li>Provided 52,063 medical health services.</li> </ul> </li> <li>45602 nos. patients have been supported for operations, OPD, IPD, Medicines and lab-test at Adani Hospital Mundra Pvt. Ltd.</li> <li>Financial Assistance for Critical Illness</li> <li>Understanding the burden of life- threatening diseases on economically weaker families, the Foundation provides financial support for patients suffering from heart, liver, kidney diseases, and cancer. In the current year alone, 45,602 patients from Mundra, Mandvi, and Anjar Blocks have received critical medical assistance at Adani Hospital, Mundra, in collaboration with Adani GK General Hospital, Bhuj.</li> </ul>



S. No.	Identified environmenta I and social impacts for the fully developed scenario (year 2030)	Type of Impact & Magnitud e1	Environment management plans adopted or being adopted by APSEZ as per permits, clearances, applicable regulations and guidelines etc.	Additional Risk Mitigation Measures/ESMP	Responsible agency	Timeframe for implementation	Compliance
							<ul> <li>General_Health Camp         <ul> <li>It aims to make quality healthcare accessible to underserved communities by providing free consultations and basic medical services.</li> <li>Doctors conducted health check-ups, including blood pressure monitoring, respiratory assessments, and screening for seasonal illnesses. Patients were also provided with necessary medicines on the spot, ensuring timely treatment and care. Such camps play a vital role in promoting health awareness and addressing common health issues in rural areas where access to healthcare is limited. In the current year 1922 patients benefited though General Health Camp</li> </ul> </li> </ul>
							<ul> <li>Specialty Health Camp</li> <li>It is organized to support focused medical care to rural communities through consultations from specialists such as gynecologists, pediatricians, orthopedists, ophthalmologists, and physicians. The primary objective is to address critical health issues among women and children, particularly during pregnancy, to prevent maternal and infant mortality. Additionally, Specialty Health Camps are organized promptly in response to disease outbreaks in villages, ensuring quick medical support and controlling the spread of illnesses.</li> </ul>



S. No.	Identified environmenta I and social impacts for the fully developed scenario (year 2030)	Type of Impact & Magnitud e1	Environment management plans adopted or being adopted by APSEZ as per permits, clearances, applicable regulations and guidelines etc.	Additional Risk Mitigation Measures/ESMP	Responsible agency	Timeframe for implementation	Compliance
							. In the current year 3217 patients benefited through Specialty Health Camp.
							Eye Vision Care Initiative
							<ul> <li>This year, Adani Foundation, in collaboration with Vision Spring, has launched a comprehensive Eye Vision Care program to address uncorrected refractive errors and improve eye health in the community. The initiative focuses on students ("See to Learn"), SHG women ("See to Earn"), and APSEZ drivers ("See to Be Safe"), ensuring better education, livelihood, and road safety. It also promotes "Vision for All" across the community. It is a holistic eye care campaign starting from the process of registration to eyeglass dispensing, and cataract surgery support. In the current year 10,000 patients benefited though Eye Vision Care program.</li> </ul>
							Cataract-Free Mundra Initiative
							<ul> <li>To combat vision loss among the elderly, the Cataract-Free Mundra campaign has screened 567 individuals at the village level.</li> </ul>
							<ul> <li>Patients identified with cataracts are referred to GK General Hospital, Bhuj, for surgery, followed by post- operative care and follow-ups. This initiative has restored vision for many senior citizens, helping them regain</li> </ul>



S. No.	Identified environmenta I and social impacts for the fully developed scenario (year 2030)	Type of Impact & Magnitud e1	Environment management plans adopted or being adopted by APSEZ as per permits, clearances, applicable regulations and guidelines etc.	Additional Risk Mitigation Measures/ESMP	Responsible agency	Timeframe for implementation	Compliance
							<ul> <li>independence and quality of life. In the current year 68 successful cataract operations through Cataract-Free Mundra campaign.</li> <li>Menstrual Hygiene Awareness Camps</li> <li>Promoting health and dignity among adolescent girls and women, menstrual hygiene awareness camps are regularly organized in schools and community centers. These sessions focus on educating participants about menstrual health, hygiene practices, and breaking cultural taboos. Sanitary pads are also distributed to encourage proper menstrual care and improve overall health outcomes for women and girls.</li> <li>Medical Services Data from April 2024 to March - 2025:</li> <li>Mobile Van – 11066 beneficiaries</li> <li>Rural Clinic – 2500 beneficiary</li> <li>General Health Camp – 1922 beneficiary</li> <li>General Health Camp – 3217 beneficiaries</li> <li>Blood Donation Camp – 2902 beneficiary</li> <li>Cataract Camp – 567 beneficiaries</li> <li>Eye Vision Care – 10000 beneficiaries</li> <li>Driver Health Check Up – 7156 beneficiaries</li> <li>Animal Husbandry:</li> </ul>



S. No.	Identified environmenta I and social impacts for the fully developed scenario (year 2030)	Type of Impact & Magnitud e1	Environment management plans adopted or being adopted by APSEZ as per permits, clearances, applicable regulations and guidelines etc.	Additional Risk Mitigation Measures/ESMP	Responsible agency	Timeframe for implementation	Compliance
							<ul> <li>Fodder support to 24 Villages, benefiting 36808 cattle, Dry Fodder Support - 15,74,250 Kg &amp; Green Fodder Support - 51,66,805 Kg</li> <li>Under the Preventive Health Care program, the Foundation, in partnership with the Animal Husbandry Department, organizes regular cattle health camps across 24 villages. These camps provide veterinary check-ups, vaccinations, and treatments for common diseases. Life-saving vaccines, such as those for Foot-and-Mouth Disease (FMD) and Clostridial infections, help ensure long-term immunity and healthier livestock. Additionally, medicines and vaccines are supplied by the Foundation.</li> <li>Cattle vaccinated -14,056</li> <li>Deworming tablet distributed – 1460</li> <li>Cattle benefited – 15000+</li> </ul> Previously Conducted Community Health Details: <ul> <li>Total Patients Benefitted FY 23-24: -23327 (direct &amp; indirect) by Mobile van and rural clinic</li> <li>2 financially challenged patients has been supported with Dialysis treatment at 124 Times which added day in their Life. <ul> <li>Provided 41,546 medical health services and conducted health awareness camps for 763 High school students.</li> </ul></li></ul>



S. No.	Identified environmenta I and social impacts for the fully developed scenario (year 2030)	Type of Impact & Magnitud e1	Environment management plans adopted or being adopted by APSEZ as per permits, clearances, applicable regulations and guidelines etc.	Additional Risk Mitigation Measures/ESMP	Responsible agency	Timeframe for implementation	Compliance
							<ul> <li>Cataract-Free Mundra: The initiative is a dedicated effort to eradicate cataract-related vision impairments specially focused on Senior citizen through Meticulous planning as below.</li> <li>Lives Impacted: - 1131 &gt; Comprehensive Eye Screenings at Village level &gt; Cataract Surgeries to GKGH, Bhuj &gt; Post-Operative Care and Follow-up &gt; 5 successful Operation</li> <li>Health camp:</li> <li>Specialty camps, Eye checkup camps, Blood donation camp, Anti-tobacco awareness camp, TB screening, and other are conducted in core villages as well as in labour colonies.</li> <li>Specialty health (Gynec, ophthalmic, specialty health camp): - 5795 Patients Benefited.</li> <li>General health camp: -1618 Patients benefited.</li> <li>Blood Donation Camp: 1715 people have donated blood.</li> <li>Conducted health programs for students, engaging 763 participants, and held sessions on Personal Health &amp; Hygiene Awareness, addressing critical health issues and promoting overall well-being.</li> </ul>



S. No.	Identified environmenta I and social impacts for the fully developed scenario (year 2030)	Type of Impact & Magnitud e1	Environment management plans adopted or being adopted by APSEZ as per permits, clearances, applicable regulations and guidelines etc.	Additional Risk Mitigation Measures/ESMP	Responsible agency	Timeframe for implementation	Compliance
							<ul> <li>Women's Health: Provided health services to more than 2610 women benefitted through Menstrual &amp; Mental Health Awareness Drive.</li> <li>Dialysis Support: During this year, 2 patients were supported for regular dialysis with 124Times which added day in their Life.</li> <li>Medical Supports: 1007 beneficiary in 35 village.</li> <li>International year of Millets - 2023: To promote millet culture and raise awareness about its benefits in Mundra, we organized a Millet Competition across nine villages. Over 715 women took part in the competition, while 2200 benefited from awareness sessions. Through this initiative, 300 indigenous millet recipes were showcased, highlighting the potential for sustainable and nutritious dishes in our daily diets.</li> <li>Ayushman card facilitation: Ayushman card issued to 5584 for 25 village of 686.50 Cr. health insurance.</li> <li>Preventive health Campaign the Adani Foundation is focusing on providing preventive healthcare to women and adolescent girls, raising awareness of Physical and Mental health issues, promoting healthy behaviors, implementing Menstrual hygiene initiatives and Millet consumption for healthy body.</li> </ul>



S. No.	Identified environmenta I and social impacts for the fully developed scenario (year 2030)	Type of Impact & Magnitud e1	Environment management plans adopted or being adopted by APSEZ as per permits, clearances, applicable regulations and guidelines etc.	Additional Risk Mitigation Measures/ESMP	Responsible agency	Timeframe for implementation	Compliance
							<ul> <li>55% Never heard about Menstrual hygiene.</li> <li>60% Are using cloths on regular basis.</li> <li>36% Had never used sanitary pads.</li> <li>68% Had no information about UTI.</li> <li>30% Never used millets in their diet.</li> <li>60% Never heard about millets or it's benefits.</li> <li>2222 – Economically Challenged patients have been supported for operation, OPD, IPD, Medicines and lab-test.</li> <li>For Preventive health care General and multispecialty camps Pediatric camp, General Health camps in 7 villages and Super specialist camp which benefitted more than 4690 patients of Mundra &amp; Mandvi Taluka.</li> <li>Cattle Health Camp: Adani Foundation and Animal Husbandry department Veterinary Jointly organizing cattle health Awareness and vaccination programs in 24 Villages of our periphery villages with total 18903 cattle benefitted, and 18870 cattle vaccinated. Total 982 cattle owners benefited for Preventive Health Care &amp; Fodder Support Program</li> <li>Present Hospital facilities are adequate to avail the medical treatment for Mundra region considering present development. Other Occupational Health centres, primary health centres and community health centres are also in place in Mundra to take care the people residing in Mundra. Adani group is also operating high</li> </ul>



S. No.	Identified environmenta I and social impacts for the fully developed scenario (year 2030)	Type of Impact & Magnitud e1	Environment management plans adopted or being adopted by APSEZ as per permits, clearances, applicable regulations and guidelines etc.	Additional Risk Mitigation Measures/ESMP	Responsible agency	Timeframe for implementation	Compliance
							<ul> <li>quality health care services to the people of Kutch at G. K. General Hospital, Bhuj having 750 beds facilities on public private partnership (PPP) model, which is 60 km far from Mundra.</li> <li>APSEZ will explore other possibilities to augment the primary and secondary healthcare facilities in future depending on the future development at APSEZ.</li> </ul>
10. 5	Due to rapid economic development in the region, several employment opportunities can be generated to the local people. When the area is fully developed by the end of 2030, the working population of the Mundra taluk would increase from		APSEZ has been giving preferences to people from Gujarat for providing employment opportunities based on eligibility and skills. In Mundra, special programmes have been conducted by Adani Foundation to enhance the employability of youth from fisherfolk	APSEZ is committed to provide support for fishermen livelihood activities and has submitted a detailed 5 years plan to MoEF&CC with a total budget of Rs.13.5 Cr.	APSEZ	Short Term	<ul> <li>Fishermen livelihood development activities during FY 2024-25:</li> <li>WOMEN EMPOWERMENT:</li> <li>Self Help Groups</li> <li>88 Self Help Groups in coordination with National Rural Livelihood Mission.</li> <li>920+ Members</li> <li>Over Rs.39 Lacs Saving Amount Corpus</li> <li>Job Sourcing - Govt</li> <li>11 Women supported for application and process of Gram Rakshak Dal, Bank Sakhi, Bima Sakhi and Professional Resource Person.</li> <li>Average income Rs.7500 Per Month</li> <li>Making SHG Self Reliant</li> <li>16 SHG are making strides towards self-reliance. Various handicrafts, dry and fresh food making, stitching, tie and die etc.</li> </ul>



S. environmenta No. I and social impacts for the fully developed scenario (year 2030)	Type of Impact & Magnitud e1	Environment management plans adopted or being adopted by APSEZ as per permits, clearances, applicable regulations and guidelines etc.	Additional Risk Mitigation Measures/ESMP	Responsible agency	Timeframe for implementation	Compliance
current level of 55,000 to as high as 4,00,000, which will be 45% of the total envisaged population in Mundra Taluk by the end of 2030.		communities. Based on the need assessment results, several livelihood options have been introduced by the Adani Skill Development Centre, Mundra. In these centres, youth can join and get vocational training for a number of technical and non-technical skills. An industrial Training Institute is set up at APSEZ, Mundra, to enhance the skill levels of the local				<ul> <li>175+ women - Monthly average income @ Rs.7000 of each member/Month</li> <li>Social Empowerment</li> <li>4 Livelihood Enhancement Training through RSETI</li> <li>Financial support for business set up</li> <li>Legal rights and domestic violence workshops</li> <li>Family counselling for Job Sourcing</li> <li>Job Sourcing - Private</li> <li>Coordination for Job by Unnati Portal with Adani Group company companies, Britania, B Medical and Emphazer company</li> <li>758 Women supported till date for job sourcing.</li> <li>Average income Rs.10,800 Per Month</li> <li>"CHETNA" - INITIATIVE WITH GENDER DIVERSITY</li> <li>Adani Foundation, in collaboration with Unnati Portal and Adani Solar, launched an initiative to provide equal opportunities for employment and self-development to women from Kutch.</li> <li>Till Now 614 women from Kutch are successfully employed at Adani Solar, marking a significant step towards their economic empowerment and fostering gender diversity in the workforce.</li> </ul>



S. No.	Identified environmenta I and social impacts for the fully developed scenario (year 2030)	Type of Impact & Magnitud e1	Environment management plans adopted or being adopted by APSEZ as per permits, clearances, applicable regulations and guidelines etc.	Additional Risk Mitigation Measures/ESMP	Responsible agency	Timeframe for implementation	Compliance
			youth to maximum possible extent.				<ul> <li>Highlights of the Work done by our SHG:</li> <li>Sathwaro'24 - Powering Art, Empowering Artisans: 3 women SHGs from Adani Foundation Mundra participated in the prestigious Sathwaro Mela at the Belvedere Club, Ahmedabad, showcasing Mud Art, Bead Art, and Soof Art, along with two artisans specializing in Rabari and Doori work, achieving an impressive turnover of Rs.1,30,000/</li> <li>New Stitching Centre - Livelihood opportunities for local women: In Vandh Village, by providing advanced stitching and embroidery training, the new stitching center empowers women with skills and employment. Equipped with 11 modern machines, women are producing 5,000 bags, gaining financial independence and professional confidence.</li> <li>Women empowerment initiative: Adani Foundation is empowering rural women through skill training, exposure visits, and SHG formation, enabling them to achieve financial independence and entrepreneurship.</li> <li>Skill Training: Stone Dust Art Training Mud Art Training Beauty &amp; wellness Training. 100+ Local women empowered</li> <li>Exposure Visit: Visit to Welspun Stitching Centre for women to learn about stitching enterprises</li> <li>New SHG Formation:</li> </ul>



S. No.	Identified environmenta I and social impacts for the fully developed scenario (year 2030)	Type of Impact & Magnitud e1	Environment management plans adopted or being adopted by APSEZ as per permits, clearances, applicable regulations and guidelines etc.	Additional Risk Mitigation Measures/ESMP	Responsible agency	Timeframe for implementation	Compliance
							<ul> <li>Madhav Saheli" a Food service SHG</li> <li>"Gopinath Saheli" a Tailoring SHG</li> <li>"Suidhaga" a Tailoring SHG</li> <li>CELEBRATED INTERNATIONAL WOMEN'S DAY WITH 1,000 LAKHPATI DIDIS:</li> <li>On 5th March, Adani Foundation celebrated the strength and resilience of women by marking International Women's Day with 1,000 Lakhpati Didis. The event highlighted the Foundation's ongoing efforts to empower rural women through meaningful livelihood opportunities.</li> <li>Over 614 women have been connected with job opportunities at Adani Solar, while 850+ women entrepreneurs received support to grow their businesses.</li> </ul>
							<ul> <li>MENSTRUAL HYGIENE AWARENESS:</li> <li>Adani Foundation is dedicated to educating and empowering rural girls and women from marginalized communities about menstrual health.</li> <li>We aim to break negative social stigmas around menstruation and improve their overall well- being.</li> <li>61 Villages covered</li> <li>8300+ School girls &amp; women participated till now</li> </ul>



S. No.	Identified environmenta I and social impacts for the fully developed scenario (year 2030)	Type of Impact & Magnitud e1	Environment management plans adopted or being adopted by APSEZ as per permits, clearances, applicable regulations and guidelines etc.	Additional Risk Mitigation Measures/ESMP	Responsible agency	Timeframe for implementation	Compliance
							<ul> <li>EMPOWERING FISHERFOLK COMMUNITIES THROUGH EDUCATION:</li> <li>PERSISTENT EFFORTS FOR FISHERMAN DEVELOPMENT:</li> <li>Educational Kit Support – 686 beneficiaries</li> <li>Fisherman Shelter Support – 273 beneficiaries</li> <li>Vehicle transportation Support – 1368 beneficiaries</li> <li>Cycle Support to high school going students – 111 beneficiaries</li> <li>Scholarship Support – 648 beneficiaries</li> <li>Youth Employment – 494 beneficiaries</li> <li>Linkage with Fisheries Scheme – 195 beneficiaries</li> <li>Ramatotasav Community Engagement – 3534 beneficiaries</li> <li>Man-Days mangrove plantation - 56,523 beneficiaries</li> <li>To uplift financially challenged communities, we extended scholarships support of Rs. 3,58,765 to 35 students, enabling them to pursue higher secondary and technical</li> </ul>



S. No.	Identified environmenta I and social impacts for the fully developed scenario (year 2030)	Type of Impact & Magnitud e1	Environment management plans adopted or being adopted by APSEZ as per permits, clearances, applicable regulations and guidelines etc.	Additional Risk Mitigation Measures/ESMP	Responsible agency	Timeframe for implementation	Compliance
							cycle of poverty and create a brighter future for these students and their families.
							Vehicle Transportation Facilities:
							<ul> <li>Ensure seamless access to education for 121 school-going children from Modhva, Tragadi, and Zarpara Bandar Fisherfolk Students in reaching the nearest School, eliminating barriers to regular attendance. Additionally, personal cycle support to 5 fisherfolk students.</li> </ul>
							* Job opportunity
							<ul> <li>Acting as a bridge between industries and fisherfolk youth, the Adani Foundation facilitated job placements for 30 fisherfolk as RTG operators, in the HR department, and as supervisors in APSEZ companies.</li> </ul>
							<ul> <li>In the APSEZ area and colony, 45 fisherfolk youth have been offered professional painting roles. To ensure they are skilled for the role, they underwent comprehensive training in partnership with Asian Paints.</li> </ul>
							<ul> <li>This initiative has enhanced their livelihoods and provided sustainable employment opportunities.</li> </ul>
							Awareness camp on Menstrual health:
							<ul> <li>A menstrual health awareness camp was organized for 200+ women from the fishing communities of Modhva and Tragadi villages. The program focused on educating them about</li> </ul>



S. No.	Identified environmenta I and social impacts for the fully developed scenario (year 2030)	Type of Impact & Magnitud e1	Environment management plans adopted or being adopted by APSEZ as per permits, clearances, applicable regulations and guidelines etc.	Additional Risk Mitigation Measures/ESMP	Responsible agency	Timeframe for implementation	Compliance
							<ul> <li>menstrual hygiene, PCOD, and menopause management. It promoted healthy practices, offered guidance on managing related health issues, and distributed sanitary products to support their overall well-being.</li> <li>Potable water Distribution:         <ul> <li>Providing access of potable Drinking water Facilities to Nine fisherfolk vasahat on Daily bases, either By Water tanker or Linkage with Nearest Gram panchayat.</li> <li>5000+ Fisherfolk Population are getting benefit</li> </ul> </li> <li>SUSTAINABLE LIVELIHOOD - AGRICULTURE:</li> <li>BIOGAS PROJECT         <ul> <li>In our ongoing efforts to promote sustainable and eco-friendly farming practices, we have successfully registered 863 farmers from five different talukas in the Kutch district. Each registered farmer will receive financial support of ₹9,000 for the installation of biogas plants on their farms. This initiative aims to provide farmers with a renewable source of energy, reduce dependency on conventional fuels, and improve overall agricultural productivity.</li> <ul> <li>Benefits of Biogas:</li> </ul> </ul></li> </ul>



S. No.	Identified environmenta I and social impacts for the fully developed scenario (year 2030)	Type of Impact & Magnitud e1	Environment management plans adopted or being adopted by APSEZ as per permits, clearances, applicable regulations and guidelines etc.	Additional Risk Mitigation Measures/ESMP	Responsible agency	Timeframe for implementation	Compliance
							<ul> <li>Renewable Energy Source: Biogas is a sustainable and renewable energy source that reduces dependence on fossil fuels.</li> <li>Cost Savings: Farmers save on fuel expenses as biogas can be used for cooking, heating, and electricity generation.</li> <li>Waste Management: Biogas plants efficiently manage agricultural waste by converting it into useful energy.</li> <li>Environmental Impact: Biogas reduces greenhouse gas emissions, contributing to climate change mitigation.</li> <li>Soil Health: The by-product, known as digestate, is a nutrient-rich organic fertilizer that enhances soil fertility.</li> <li>Improved Livelihoods: Biogas provides farmers with additional income and energy security, improving their overall quality of life.</li> <li>Biogas benefit Key Highlights</li> <li>Total Farmer Registered - 863 Farmers</li> <li>Financial Support for each farmer - Rs. 9000</li> <li>Geographical coverage in Kutch - 6 Talukas</li> <li>DRIP IRRIGATION - ENHANCING LIVELIHOODS IN KUTCH:</li> <li>The Drip Irrigation Initiative by Adani Foundation promotes efficient water use in farming by providing financial support to</li> </ul>



S. No.	Identified environmenta I and social impacts for the fully developed scenario (year 2030)	Type of Impact & Magnitud e1	Environment management plans adopted or being adopted by APSEZ as per permits, clearances, applicable regulations and guidelines etc.	Additional Risk Mitigation Measures/ESMP	Responsible agency	Timeframe for implementation	Compliance
							<ul> <li>farmers for installing drip systems. It helps conserve water, improve crop yield, and encourage sustainable agriculture in Kutch.</li> <li>In 2024-25, Adani Foundation supported sustainable water management in Kutch by Promoting drip irrigation across 490 villages in Abdasa, Lakhpat, Mandvi, Mundra, and Nakhtrana talukas. Covering a total area of 2,074,53 hectares, the initiative benefited 1,041 farmers. This effort enhanced irrigation efficiency, boosted agricultural productivity, and contributed to water conservation and ecofriendly farming practices in the region.</li> </ul>
							Natural Farming
							<ul> <li>As part of our commitment to sustainable agriculture, we have focused on promoting natural farming practices to conserve soil health and enhance environmental sustainability.</li> <li>Till Date 2,275 Farmers trained in</li> <li>Natural Farming</li> <li>226 Farmers successfully transformed to 100% Natural Farming</li> <li>857 Farmers linked with GOG to support cattle welfare scheme</li> </ul>
							✤ Green Carnival



S. No.	Identified environmenta I and social impacts for the fully developed scenario (year 2030)	Type of Impact & Magnitud e1	Environment management plans adopted or being adopted by APSEZ as per permits, clearances, applicable regulations and guidelines etc.	Additional Risk Mitigation Measures/ESMP	Responsible agency	Timeframe for implementation	Compliance
							<ul> <li>Organized an annual Green Carnival, providing farmers with a dedicated marketplace to sell their organic produce directly to consumers. This event is hosted by our employee company and attracts many buyers interested in organic products.</li> <li>Sales Achievements</li> <li>This year, the Green Carnival was a resounding success, with farmers selling a total of 16,241 kg of organically grown vegetables and fruits at the event. Achieved Rs. 6,49,640+ Total revenue.</li> <li>APSEZ is carrying out various initiatives specific to the Fisherfolk community which includes:         <ul> <li>Vidya Deep Yojana</li> <li>Vidya Sahay Yojana – Scholarship Support</li> <li>Adani Vidya Mandir</li> <li>Fisherman Approach in SEZ</li> <li>Machhimar Arogya Yojana</li> <li>Machhimar Sudhan Sahay Yojana</li> <li>Machhimar Akushalya Vardhan Yojana</li> <li>Machhimar Akushalya Viana</li> <li>Machhimar Shudhh Jal Yojana</li> <li>Machhimar Akshay kiran Yojana</li> <li>Machhimar Ajivika Uparjan Yojana</li> <li>Machhimar Ajivika Uparjan Yojana</li> </ul> </li> </ul>



S. No.	Identified environmenta I and social impacts for the fully developed scenario (year 2030)	Type of Impact & Magnitud e1	Environment management plans adopted or being adopted by APSEZ as per permits, clearances, applicable regulations and guidelines etc.	Additional Risk Mitigation Measures/ESMP	Responsible agency	Timeframe for implementation	Compliance
							These initiatives are planned for the period 2016 – 2021 with a committed expense of INR 13.5 Cr as submitted earlier in detail in the report namely "Silent Transformation of Fisher folk at Mundra", Till, FY 2024-25 approx. 15.79 Cr. INR, has already been spent in support for fishermen livelihood activities. Further, details regarding the expenditure incurred against the commitment are attached as <b>Annexure – 14</b> .

#### **REGIONAL LEVEL POLLUTION RESPONSE EXERCISE REPORT**

#### OFF VADINAR ON 14-15 OCT 24

#### TABLETOP EXERCISE- 14TH OCT 2024

Below team members participated in Tabletop exercise organized by ICGS Vadinar at Hotel Vishal International, Jamnagar on 14th Oct-24:

- 1. Vikram Pratap Singh Radio Officer
- 2. Ramdas Pawale Marine Diver

#### AT SEA PR EXERCISE- 15TH OCT 2024

#### Venue: Off Vadinar

Exercise conducted by: Indian Coast guard

#### Resource agencies and stake holders involved:

- 1. M/S Adani Port & SEZ, Mundra
- 2. Indian Oil Corporation LTD, Jamnagar
- 3. M/S Nayara Energy LTD VOTL, Vadinar
- 4. M/S Reliance Industries LTD, Sikka Jamnagar
- 5. M/S Essar Bulk Terminal, Salaya

#### Manpower Attendees:

- 1. Capt. Prasoon Roy Marine Pilot
- 2. Ayush Jha SPM Maint. (Assist. Manager)
- 3. Mr. MP Choudhary Diving In charge
- 4. Vikram Pratap Singh Radio Officer
- 5. Yugul Kishor Sharma Mooring Master
- 6. Pradeep Pandey Supervisor
- 7. Shashikant Padave Tanker Seaman
- 8. Narayan Tamhankar Tanker Seaman
- 9. Dhruvas Patekar Tanker Seaman
- 10. Monu Rai Tanker Seaman
- 11. Santosh Rasam Tanker Seaman
- 12. Sandeep Kumar Diver
- 13. Som Kumar Diver
- 14. Ajay Kumar Diver
- 15. Suresh Kumar Diver
- 16. Khagendra Dewangan HMEL
- 17. Shashi Kumar HMEL/VIRAJ
- 18. Kuldeep HMEL/VIRAJ
- 19. Pavan Sharma HMEL/VIRAJ
- 20. Kulbir Singh HMEL/VIRAJ
- 21. Sunil K Maurya Sea Care
- 22. Rakesh Kumar Sea Care
- 23. Swapnil Sutar Sea Care
- 24. Sunil Gupta Sea Care

#### Tugs & Crafts

- 1. Dol 11 Crew with Master
- 2. Tug KB 48

#### Statement of facts

**0500 hrs.:** Tug KB 48 left SPM & started proceeding to Vadinar for exercise.

- **0548 hrs.:** Tug Dol 11 with crew and attendees left for Vadinar for Regional Level Pollution Response exercise from Ro-Ro pontoon.
- **0642 hrs.:** Tug Dol 11 informed Vadinar Port Control that Tug Dol 11 & Victor will be entering Vadinar port limit for Regional Level Pollution Response exercise.
- **0700 hrs.:** Tug Dol 11 arrived at coast guard given position.
- 0710 hrs.: Briefing of drill carried out.
- **0750 hrs.:** Informed ICG vessel Samudra Pawak (Victor1) on VHF Ch-67 that Tug Dol 11 arrived at specified location 2 cable south of 22 34.00 N 069 43.10 E. Samudra Pawak (Victor1) advised to keep watch on VHF CH 67 for further communication.
- **0930 hrs.:** Tug Dol 11 communicated with ICG vessel Samudra Pawak (Victor1) for launching boom to demonstrate 'U' shape boom configuration. ICG vessel Samudra Pawak (Victor1) advised to commence launching boom.
- 0932 hrs.: Commence lowering boom.
- **0950 hrs.:** Completed lowering boom (5 section 250 m in length).
- **1005 hrs.:** U-formation of boom completed. Same informed to ICG vessel Samudra Pawak (Victor1) . Victor 1 advised maintaining position with 'U' shape boom configuration.
- 1015 hrs.: Skimmer & floating storage tank deployed in water.
- **1150 hrs.:** The whole operation observed by ICG vessel Samudra Pawak (Victor1) and appreciated the quick and professional response from Dol-11. The Coast guard advised to start securing gears & break off from position.
- 1200 hrs.: Drill called off.
- **1205 hrs.:** Secured all deployed equipment and started recovering boom.
- **1235 hrs.:** Completed recovering boom and vessel started proceeding to Mundra. Same informed to Vadinar port control and ICG vessel Samudra Pawak (Victor1).
- 1240 hrs.: Debriefing of drill carried out.
- 1400 hrs.: Dol 11 arrived Mundra port. Tug KB 48 arrived at IOCL SPM.

#### Tabletop & Drill Exercise Snap - 14th-15th Oct 2024

### TABLETOP EXERCISE AT HOTEL VISHAL INTERNATIONL, JMANAGAR ON 14<sup>TH</sup> OCT 2024





DRILL EXERCISE OFF VADINAR ON 15 OCT 2024Initial debriefing of drillBoom laying from Dol 11





U- formtion making in progress



Lowering boom (5 section 250 m in length)







### PHOTOGRAPHS OF INSTALLED RECD ON DG SETS



Adani House (DG Room) – 750 KVA

PUB Custom House - 500 KVA



WTP -CETP: 380 KVA



NORTH GATE SITE – 320 KVA



#### AIRPORT - 125 KVA & 140 KVA





GUJARAT POLLUTION CONTROL BOARD

PARYAVARAN BHAVAN, SECTOR 10-A,

## GANDHINAGAR - 382010, (T) 079-23232152

CCA-Amendment (WH-139724)

0 9 Date: 2.4/01/2025

No. PC/CCA-KUTCH- 582(5)/ GPCB ID-35427/83 2 00 5

To,

M/s. Adani Port & Special Economic Zone Ltd., (WFDP-West Port) Survey no. 141, Navinal Island, Mundra, Tal: Mundra, Dist: Kutch- 370 421.

- SUB Amendment in the consolidated consent & Authorization of the Board.
- REF : 1) CCA issued by this office vide order no- AWH- 113458 dated 28/06/2021 valid up to 01/02/2027.
  - 2) Obtain deemed CTE vide order dated 19/05/2020.
  - 3) Your CCA Amendment Application Inward ID No.320886 dated 07/11/2024.

In exercise of the power conferred under section-25 of the Water (Prevention and Control of Pollution) Act-1974, under section-21 of the Air (Prevention and Control of Pollution)-1961 and Authorization under rule 6(2) of the Hazardous And Other Waste (Management and Transboundary) Rules, 2016 & framed under the Environment (Protection) Act-1986, The Board has granted CCA vide order No. AWH- 113458 vide order no. PC/CCA-KUTCH-582(4)/ ID-35427/ 595234 dated 16/07/2021.

The Board has right to review and amend the conditions of the said CCA and its amendment orders. Now, considering your application for CCA amendment inward ID No. 320886 dated 07/11/2024, the said CCA order is amended as below!

- The order shall be read as CCA amendment Order No.: WH- 139724 Date of Issue: 16/01/2025, valid up to 01/02/2027.
- 2. The condition no. 2 of the said CCA is amended as below:
  - The consent shall be valid up to 01/02/2027 for the use of outlet for the discharge of treated effluent and emission due to operation of industrial plant manufacturing following items/ products:

Br. No.	Product	Existing as per GCA dated 28/06/2021	Total quantity after GCA-Amendment
1,	Dry Cargo Handling	6,00,00,000 MTA	60 MMTPA
2.	Liquid Cargo (including Chemicals, POL Products, all class A, B, C Petroleum Products, toxic & non hazardous chemicals/ liquid)	-	5 MMTPA
5.	Desalination Plant	47 MLD	80 MLD



Page 1 of 3



## GUJARAT POLLUTION CONTROL BOARD PARYAVARAN BHAVAN, SECTOR 10-A, GANDHINAGAR - 382010,

- (T) 079-23232152
- 3.9 Treated domestic effluent conforming to above standard shall be discharged on land for gardening and plantation purpose within premises only. In no case waste water shall be discharged outside premises.
- 3.10 Industry shall provide fixed pipeline network with flow meter for even distribution of treated domestic effluent and maintain its record.
- 3.11 Disposal system for storm water shall be provided separately. In no circumstances storm water shall be mixed with the industrial effluent.

### 4. The condition no. 5.1 & 5.2 of the said CCA is amended as below:

- 5.1 Authorization order no. WH- 139724 Date of issue: 16/01/2025.
- 5.2 M/s. Adani Port & Special Economic Zone Ltd., is hereby granted an authorization based on the enclosed signed inspection report for generation, collection, treatment, storage, transport of hazardous waste on the premises situated at Survey no. 141, Navinal Island, Mundra, Tal: Mundra, Dist: Kutch;

Sr.	Waste		antity	Schedule	Facility		
No.		Existing	After GCA- Amendment	&Category			
1.	Used Oil	238 MT	240 MT	1-5.1	Collection, storage, transportation and disposal by selling out to registered recycler.		
2.	Discarded Drums & Containers	26 MT	28 MT	1-33.1	Collection, storage, transportation and disposal by selling out to authorised decontaminator.		
з.	Contaminated cotton waste rags or other cleaning material	32 MT	31 MT	1-33.2	Collection, storage, transportation and co- processing plant or CHWIF site.		
4.	Spent ion exchange resin		5 MT	1-35.2	GRIVVIP BRV.		

 Rest of conditions of Consolidated Consent & Authorization (CC&A) order No: AWH-113458 issued vide this office letter no. PC/CCA-KUTCH-582(4)/ ID-35427/ 595234 dated 16/07/2021 shall remain unchanged and industry shall comply with the same judicially.

#### For and on behalf of GUJARAT POLLUTION CONTROL BOARD

(T. C. Patel) Unit Head

Page 3 of 3

GUJARAT POLLUTION CONTROL BOARD

Room No. 215-216-217, Deendayal Port Trust Administrative Building, Sector 8, Gandhidham - 370205. Kutch-Gujarat Ph. No. 02836-230828. E-mail : ro-gpcb-kute@gujarat.gov.in + agn site : gpcbsgn.gujarat.gov.in

By R.P.A.D

### Consent to Establish (NOC) CTE NO: CTE-77914 Appl. Type: CTE-Fresh

#### NO:GPCB/KUT/CTE-/ID-111809/

To, M/s. Mundra Petrochem Limited Near Adani Solar, Industrial Estate: APSEZ, Town: Tunda, Tal: Mundra, Dist: Kutch East, Pin: 370 435.

- SUB: Consent to Establish (NOC) under Section 25 of Water Act 1974 and Section 21 of Air Act 1981.
- REF: Your NOC application No. 320795 dated 18/10/2024.

Sir.

Without prejudice to the powers of this Board under the Water (Prevention and Control of Pollution) Act-1974, the Air (Prevention and Control of Pollution) Act-1981 and the Environment (Protection) Act-1986 and without reducing your responsibilities under the said Acts in anyway, this is to inform you that this Board grant Consent to Establish (NOC) for setting up of an industrial plant/ activities at Near Adani Solar, Industrial Estate: APSEZ, Town: Tunda, Tal: Mundra, Dist: Kutch East, Pin: 370 435.

#### 1. CTE Order No.: CTE-77914 date of issue 09/12/2024, Valid upto 18/09/2031.

2. The list of proposed product to be manufactured shall be as follows:

Sr. No.	List of Product	Quantity	Unit per Annum	CAS No.	Remarks
1.	DESAL Water	29,200	Million Liter per Annum	7732-18- 5	Sea Water Reverse Osmoses Process.

#### SPECIFIC CONDITION:

- No ground water shall be used for the project coming under dark zone without permission of competent authority.
- b. Industry shall comply with fresh water from valid source having permission of the competent authority.
- c. You shall not carry out any activity which may attract the applicability of EIA notification-2006.
- d. Management of Solid Waste generated from industrial activities shall be as per Solid Waste Management Rules-2016 (solid waste as defined in Rule-3(46)).
- e. As per provision of Rule-18 of Solid Waste Management Rules-2016 all industrial units using fuel and located within 100 km from the refused derived fuel (RDF) plant shall made an arrangement to replace at least five percent of their fuel requirement by refused derived fuel so produced.
- f. Unit shall comply with the Board circular dated 27/08/2021 regarding retrofitting of emission control
- devices/equipment in D.G. Set with a capacity of 125 KVA and above as per system & procedure for emission compliance testing of Retrofit Emission Control Device (RECD) for D.G. Set iasued by CPCB dated 01/02/2022 at the earliest and submit compliance.

- g. Industry shall strictly comply with the submitted undertaking dated 23/09/2024 that lessee & lessor (APSEZ) are both jointly and severally responsible in case of any violation of environmental Acts/laws.
- Industry shall not carried out any activity which may attract the CRZ Notification 2011 & amendment therein.
- Industry shall strictly comply with all the conditions mention in Environment and CRZ Clearance vide No. EC24A3501GJ5976060N.

#### 3. CONDITION UNDER THE WATER ACT:

- 3.1 The quantity of total water consumption shall not exceed 200,008 KL/Day as per below break up as mentioned in form D submitted for consent application under the Water Act-1974.
  - a) Industrial: 200,000.00 KL/Day
  - b) Domestic: 08.00 KL/Day
- 3.2 Source of water: Existing Arabian Sea Water Reservoir.
- 3.3 The quantity of total waste water generation shall not exceed 120,007 KL/Day as per below break up as mentioned in form D submitted for consent application under the Water Act- 1974.
  - a) Industrial: 120,000.00 KL/Day
  - b) Domestic: 07.00 KL/Day
- 3.4 Industrial effluent management:
  - a) Mode of disposal of treated industrial effluent: Existing Outfall Channel
  - b) Description for treated industrial effluent disposal: The quantity of the industrial effluent from the manufacturing process and other ancillary operation (DESAL Plant Rejected water) shall be discharge into the Existing Outfall Channel.
- 3.5 Domestic sewage management:
  - a) Mode of disposal of treated domestic sewage: Soak Pit/ Septie Tank.
  - b) Description for treated domestic sewage disposal: Generated domestic waste water shall be Disposed into Soak Pit/ Septic Tank.
- 3.6 Industry shall affix of water meters for the purpose of measuring and recording the quantity of water consumed at such places as may be required and it shall be presumed that the quantity indicated by the meter has been consumed by the industry until the contrary is proved.
- 3.7 Industry shall provide fixed pipeline network with flow meter at inlet and outlet of DESAL Water plant and maintain its records.
- 3.8 Disposal system for storm water shall be provided separately, in no circumstances storm water shall be mixed with the industrial offluent.
- 3.9 The Board reserves the right to review and/or revoke the consent and/or make modifications in the conditions which it seems fit in accordance with provisions of WaterAct-1974.

### 4. CONDITIONS UNDER THE AIR ACT:

- 4.1 There shall be no use of any fuel anywhere in the manufacturing process and consequently there shall be no flue gas emission from the manufacturing process and any other ancillary industrial operation.
- 4.2 There shall be no process gas emission from the manufacturing process and any other ancillary industrial operation.
- 4.3 The height of vent/exhaust attached with hood of kitchen shall be at least 3m above the building height.
- 4.4 The concentration of the following parameters in the ambient air within the premises of the unit shall not exceed the limits specified here under.

**GUJARAT POLLUTION CONTROL BOARD** 

Regional Office : Kutch - East

Room No. 215-216-217, Deendayal Port Trust Administrative Building, Sector 8, Gandhidham - 370205. Kutch-Gujarat Ph. No. 02836-230828. E-mail : ro-gpcb-kute@gujarat.gov.in = xgn site : gpcbxgn.gujarat.gov.in

	Contraction of the second s	Permissible I	.imit (microgram /m2)
Sr. No.	Parameters	Annual	imit (microgram /m²) 24 Hours Averag 100 60 80 80 80
1.	Particulate Matter (PM10)	60	100
2.	Particulate Matter (PM23)	40	60
3.	Oxides of Sulphur (SO <sub>3</sub> )	50	80
4.	Oxides of Nitrogen (NO <sub>2</sub> )	40	80

- Annual arithmetic mean of minimum 104 measurements in a year at a particular site taken twice a week 24 hourly at uniform intervals.
- 24 hourly or 08 hourly or 01 hourly monitored values, as applicable, shall be complied with 98% of the time in a year. 2% of the time, they may exceed the limits but not on two consecutive days of monitoring.
- 4.5 Industry shall take adequate measures for control of noise levels from its own sources within the premises so as to maintain ambient air quality standards in respect of noise to less than 75 dB(A) during day time and 70 dB(A) during night time. Daytime is reckoned in between 6 a.m. and 10 p.m. and nighttime is reckoned between 10 p.m. and 6 a.m.
  - CONDITION UNDER HAZARDOUS & OTHER WASTE (MANAGEMENT & TRANSBOUNDARY MOVEMENT) RULES, 2016:
  - 5.1. Unit shall have to comply with provisions of hazardous & other wastes (management & Transboundary Movement) Rules, 2016 as amended from time to time.
  - 5.2. The applicant shall provide temporary storage facilities for each type of Hazardous Waste as per Hazardous & Other Waste (Management & Transboundary Movement) Rules, 2016 as amended from time to time.
  - 5.3. The applicant shall obtain membership of common TSDF site for Hazardous Waste as categorized in Hazardous & other Waste (Management Transboundary Movement) Rules, 2016 as amended from time to time.

#### 6. GENERAL CONDITIONS:

- 6.1 In case of change of ownership/ management the name and address of the new ownership/ partners/ directors/ proprietor should immediately be intimate to the Board. Also, any change in equipment or working conditions as mentioned in the consent form/ order should immediately be intimated to this Board.
- 6.2 Industry shall put up at the entrance a board displaying the name of the Industry, particulars of the products/ process and the name of proprietor/partners /directors of the Industry and the electricity consumer number as on the record of PGVCL.
- 6.3 The environmental statements pertaining to the previous year shall be submitting to this State Board latest by 30th June every year.
- 6.4 Adequate plantation shall be carried out all along the periphery of the industrial premises in such a way that the density of plantation is at least 1000 trees per acre of land and a green belt of 5 meters width is developed.
- 6.5 The industry shall have to display the relevant information with regard to hazardous waste, waste water & air pollutants as indicated in the Courts Order in W.P. No.657 of 1995 dated 14th October-2003.
- 6.6 As per "Public Liability Insurance Act = 1991", industry shall get Insurance Policy, if applicable.
- 6.7 Applicant shall also comply with the general conditions given in annexure l.

#### GPCB ID: 111809, Inward ID: 320795

- 6.8 The waste generator shall be totally responsible for (I.E. Collection, storage, transportation and ultimate disposal) of the wastes generated.
- 6.9 Records of waste generation, its management and annual return shall be submitted to Gujarat Pollution Control Board in Form - 4 by 31s1 January of every year.
- 6.10 In case of any accident, details of the same shall be submitted in Form 5 to Gujarat Pollution Control Board.
- 6.11 Empty drums and containers of toxic and hazards material shall be treated as per guideline published for management & handling of discarded containers". Records of the same shall be maintained and forwarded to Gujarat Pollution Control Board regularly.
- 6.12 In no case any kind of hazardous waste shall be imported without prior approval of appropriate authority.
- 6.13 In case of transport of hazardous waste to a facility for (I.E. Treatment, Storage and disposal) existing in a state other than the state where hazardous waste are generated, the occupier shall obtain "No Objection certificate" from the state pollution Control Board, the Committee of the concerned state or Union territory Administration where the facility exists.
- 6.14 Unit shall take all concrete measures to show tangible results in waste generation reduction, voidance, reuse and recycle. Action taken in this regard shall be submitted within 03 months and also along with Form 4.
- 6.15 Industry shall have to display online data outside the main factory gate with regard to quantity and nature of hazardous chemicals being handled in the plant, including wastewater and air emissions and solid hazardous waste generated within the factory premises.

For and on behalf of GUJARAT POLLUTION CONTROL BOARD

1ª (F.M. Modi)

RO Head, Kutch East

ISSUED TO, M/s. Mundra Petrochem Limited Near Adani Solar, Industrial Estate: APSEZ, Town: Tunda, Tal: Mundra, Dist: Kutch East, Pin: 370 435.

	Expense Details for Fisherfolk Amenitites work in different core areas											
Sr. No.	Details	2016-17	2017-18	2018-19	2019-20	2020-21	2021-22	2022-23	2023-24	2024-25	TOTAL	AMT IN
	Expenditure Details (Amount in Rs.)											LACS
1	1 Vidya Deep Yojana 2,069,300 193,000 2,087,000 1,771,000 110,225 580,103 969,660 - 7,780,286									7,780,288	77.80	
2	Vidya Sahay Yojana	552,580	495,000	691,000	708,000	504,336	659,709	847,013	563,000	644,000	5,664,638	56.65
3	Adani Vidya Mandir – Shaping Lives	4,200,000	4,030,000	3,472,000	6,434,020	1,593,805	3,737,700	5,950,854	7,452,390	7,815,023	44,685,792	446.86
4	Senio Citizen Health Card		8,430,000	1,750,000	2,975,000	1,750,000	-	-	-	-	14,905,000	149.05
5	Financial Support to Poor Patients	4,439,507	1,275,000	813,000	1,296,063	763,800	1,255,000	1,691,410	1,620,000	1,666,000	14,819,780	148.20
6	Machhimar Kaushalya Vardhan Yojana	188,708	200,000	397,000	73,000		226,000	134,070	-	-	1,218,778	12.19
7	Machhimar Sadhan Sahay Yojana			315,000	522,000		-	-	-	-	837,000	8.37
8	Machhimar Awas Yojana	4,592,106	1,165,000		2,311,000	2,424,016	2,480,000	712,000	1,227,000	-	14,911,122	149.11
9	Machhimar Shudhh Jal Yojana	2,236,050	2,700,000	2,038,000	1,773,000	2,348,300	1,936,575	2,096,050	1,370,000	1,264,000	17,761,975	177.62
10	Sughad Yojana	1,367,300	170,000		192,000	30,000	-	-	-	-	1,759,300	17.59
11	Machhimar Akshay kiran Yojana	860,850	100,000	68,000			-	-	-	-	1,028,850	10.29
12	Machhimar Ajivika Uparjan Yojana-Mangroves plantation	1,558,800	500,000	1,382,000	1,400,000	1,900,272	2,069,432	1,914,432	-	270,000	10,994,936	109.95
13	Bandar Svachhata Yojana	106,400	50,000			367,000	145,000	25,000	-	-	693,400	6.93
14	Cricket league and Cycle Marathon	432,000	657,119	638,000	610,800		-	-	-	-	2,337,919	23.38
15	Sports Material For Children & Youth at Vasahats	197,797					-	-	-	-	197,797	1.98
16	New Pilot Initiative for Polyculture	398,240	160,000				-	-	-	-	558,240	5.58
17	New Pilot Initiative for Cage farming Asian Seabass & Lobster	864,000	660,000				-	-	-	-	1,524,000	15.24
18	Sea Weed Culture Project				200,000		-	-	-	-	200,000	2.00
19	Mangrove Biodiversity Project			1,890,000	684,000	499,210	997,642	1,135,000	-	191,000	5,396,852	53.97
20	Approach Road restoration at 9 vasahat					599,000	942,780	1,011,000	-	-	2,552,780	25.53
21	Community trening Centor & Maintenance work						6,022,000	2,051,000	-	-	8,073,000	80.73
	TOTAL	24,063,638	20,785,119	15,541,000	20,949,883	12,889,964	21,051,941	18,537,489	12,232,390	11,850,023	157,901,447	1,579.01