Shanti Sagar International Dredging Limited

Financial Statements for FY - 2024-25



Independent Auditor's Report

To,

The Members of Shanti Sagar International Dredging Limited

Report on the Audit of the Financial Statements

Opinion

We have audited the accompanying financial statements of **Shanti Sagar International Dredging Limited** which comprises the Balance Sheet as at March 31, 2025, the Statement of Profit and Loss (including other comprehensive income), the Statement of Changes in Equity and the Statement of Cash Flows for the year ended on that date, and notes to the financial statements, including a summary of the material accounting policies and other explanatory information.

In our opinion and to the best of our information and according to the explanations given to us, the aforesaid financial statements give the information required by the Companies Act, 2013 ("the Act") in the manner so required and give a true and fair view in conformity with the Indian Accounting Standards prescribed under Section 133 of the Act read with the Companies (Indian Accounting Standards) Rules, 2015, as amended ("Ind AS") and accounting principles generally accepted in India, of the state of affairs of the Company as at March 31, 2025, and the profit, total comprehensive income, changes in equity and its cash flows for the year ended on that date.

Basis for Opinion

We conducted our audit of the financial statements in accordance with the Standards on Auditing (SAs) specified under section 143(10) of the Companies Act, 2013. Our responsibilities under those Standards are further described in the Auditor's Responsibility for the Audit of the Financial Statements section of our report. We are independent of the Company in accordance with the Code of Ethics issued by the Institute of Chartered Accountants of India (ICAI) together with the independence requirements that are relevant for audit of financial

Chirag R. Shah - B.Com, FCA Virang B. Mehta - M.Com, FCA Jainish R. Parikh - B.Com, ACA



statement under the provisions of the Act and Rules made thereunder, we have fulfilled our ethical requirements that are relevant to our audit of the financial statements under the provisions of the Companies Act, 2013 and the Rules thereunder, and we have fulfilled our other ethical responsibilities in accordance with these requirements and the Code of Ethics. We believe that the audit evidence we have obtained is sufficient and appropriate to provide a basis for our opinion on the financial statements.

Information Other than the Financial Statements and Auditor's Report Thereon

The Company's Board of Directors is responsible for the other information. The other information obtained at the date of this auditor's report is information included in the Directors' Report including the Annexures to the Directors' report, but does not include the financial statements and our auditor's report thereon.

Our opinion on the financial statements does not cover the other information and we do not express any form of assurance conclusion thereon.

In connection with our audit of the financial statements, our responsibility is to read the other information and, in doing so, consider whether the other information is materially in consistent with the financial statements or our knowledge obtained during the course of our audit or otherwise appears to be materially misstated.

If, based on the work we have performed on the other information that we obtained prior to the date of this auditor's report, we conclude that there is a material misstatement of this other information, we are required to report that fact. We have nothing to report in this regard.

Management's Responsibility for the Financial Statements

The Company's Board of Directors is responsible for the matters stated in section 134(5) of the Companies Act, 2013 ("the Act") with respect to the preparation of these financial statements that give a true and fair view of the financial position, financial performance, total comprehensive income, changes in equity and cash flows of the Company in accordance with the Ind AS and other accounting principles generally accepted in India. This responsibility also includes maintenance of adequate accounting records in accordance with the provisions of the



Act for safeguarding of the assets of the Company and for preventing and detecting frauds and other irregularities; selection and application of appropriate accounting policies; making judgments and estimates that are reasonable and prudent; and design, implementation and maintenance of adequate internal financial controls, that were operating effectively for ensuring the accuracy and completeness of the accounting records, relevant to the preparation and presentation of the financial statement that give a true and fair view and are free from material misstatement, whether due to fraud or error.

In preparing the financial statements, management is responsible for assessing the Company's ability to continue as a going concern, disclosing, as applicable, matters related to going concern and using the going concern basis of accounting unless management either intends to liquidate the Company or to cease operations, or has no realistic alternative but to do so.


The Board of Directors are responsible for overseeing the company's financial reporting process.

Auditor's Responsibility for the Audit of the Financial Statements

Our objectives are to obtain reasonable assurance about whether the financial statements as a whole are free from material misstatement, whether due to fraud or error, and to issue an auditor's report that includes our opinion. Reasonable assurance is a high level of assurance, but is not a guarantee that an audit conducted in accordance with SAs will always detect a material misstatement when it exists. Misstatements can arise from fraud or error and are considered material if, individually or in the aggregate, they could reasonably be expected to influence the economic decisions of users taken on the basis of these financial statements.

As part of an audit in accordance with SAs, we exercise professional judgment and maintain professional skepticism throughout the audit. We also:

 Identify and assess the risks of material misstatement of the financial statements, whether due to fraud or error, design and perform audit procedures responsive to those risks, and obtain audit evidence that is sufficient and appropriate to provide a basis for our opinion. The risk of not detecting a material misstatement resulting from fraud is





higher than for one resulting from error, as fraud may involve collusion, forgery, intentional omissions, misrepresentations, or the override of internal control.

- Obtain an understanding of internal controls relevant to the audit in order to design audit procedures that are appropriate in the circumstances. Under section 143(3)(i) of the Act, we are also responsible for expressing our opinion on whether the Company has adequate internal financial controls system in place and the operating effectiveness of such controls.
- Evaluate the appropriateness of accounting policies used and the reasonableness of accounting estimates and related disclosures made by management.
- Conclude on the appropriateness of management's use of the going concern basis of accounting and, based on the audit evidence obtained, whether a material uncertainty exists related to events or conditions that may cast significant doubt on the Company's ability to continue as a going concern. If we conclude that a material uncertainty exists, we are required to draw attention in our auditor's report to the related disclosures in the financial statements or, if such disclosures are inadequate, to modify our opinion. Our conclusions are based on the audit evidence obtained up to the date of our auditor's report. However, future events or conditions may cause the Company to cease to continue as a going concern.
- Evaluate the overall presentation, structure and content of the financial statements, including the disclosures, and whether the financial statements represent the underlying transactions and events in a manner that achieves fair presentation.


We communicate with those charged with governance regarding, among other matters, the planned scope and timing of the audit and significant audit findings, including any significant deficiencies in internal control that we identify during our audit.



We also provide those charged with governance with a statement that we have complied with relevant ethical requirements regarding independence, and to communicate with them all relationships and other matters that may reasonably be thought to bear on our independence, and where applicable, related safeguards.


Report on Other Legal and Regulatory Requirements

- 1. As required by Section 143(3) of the Act, we report that:
 - a) We have sought and obtained all the information and explanations which to the best of our knowledge and belief were necessary for the purposes of our audit.
 - b) In our opinion, proper books of account as required by law have been kept by the Company so far as it appears from our examination of those books.
 - c) There is no branch office of the Company, thus consideration of audit report by auditor of such office is not applicable.
 - d) The Balance Sheet, the Statement of Profit and Loss including other comprehensive income, Statement of Changes in Equity and the Statement of Cash Flows dealt with by this Report are in agreement with the books of account.
 - e) In our opinion, the aforesaid financial statements comply with the Indian Accounting Standards (Ind AS) specified under Section 133 of the Act, read with Rule 7 of the Companies (Accounts) Rules, 2014.
 - f) There are no the observations or comments of the auditors on financial transactions or matters which have any adverse effect on the functioning of the company.
 - g) On the basis of the written representations received from the directors as on 31st March, 2025 taken on record by the Board of Directors, none of the directors is disqualified as on 31st March, 2025 from being appointed as a director in terms of Section 164 (2) of the Act.





- h) There is no qualification, reservation or adverse remark relating to the maintenance of accounts and other matters connected therewith.
- i) With respect to the adequacy of the internal financial controls with reference of financial statement of the Company and the operating effectiveness of such controls, refer to our separate Report in "Annexure A".
- j) With respect to the other matters to be included in the Auditor's Report in accordance with the requirements of section 197(16) of the Act, as amended: In our opinion and to the best of our information and according to the explanations given to us, the Company has not paid/provided the remuneration to its directors during the year.
- k) With respect to the other matters to be included in the Auditor's Report in accordance with Rule 11 of the Companies (Audit and Auditors) Rules, 2014, in our opinion and to the best of our information and according to the explanations given to us:
 - i. The Company does not have any pending litigations as on Balance Sheet date.
- ii. The Company did not have any long-term contracts including derivative contracts for which there were any material foreseeable losses.
- iii. There were no amounts which were required to be transferred to the Investor Education and Protection Fund by the Company.
- iv. (a) The Management has represented that, to the best of its knowledge and belief, no funds have been advanced or loaned or invested (either from borrowed funds or share premium or any other sources or kind of funds) by the Company to or in any other person or entity, including foreign entity ("Intermediaries"), with the understanding, whether recorded in writing or otherwise, that the Intermediary shall, directly or indirectly lend or invest in other persons or entities identified in any manner whatsoever by or on behalf of the Company ("Ultimate Beneficiaries") or provide any guarantee, security or the like on behalf of the Ultimate Beneficiaries;





- (b) The Management has represented, that, to the best of its knowledge and belief, no funds have been received by the Company from any person or entity, including foreign entity ("Funding Parties"), with the understanding, whether recorded in writing or otherwise, that the Company shall, directly or indirectly, lend or invest in other persons or entities identified in any manner whatsoever by or on behalf of the Funding Party ("Ultimate Beneficiaries") or provide any guarantee, security or the like on behalf of the Ultimate Beneficiaries;
- (c) Based on the audit procedures performed that have been considered reasonable and appropriate in the circumstances, nothing has come to our notice that has caused us to believe that the representations under sub-clause (i) and (ii) of Rule 11(e), as provided under (a) and (b) above, contain any material misstatement.
- v. The company has not declared interim dividend during the year ended 31st March, 2025.
- vi. Based on our examination which included test checks and also as described in note 37 to standalone financial statements, the Company has used certain accounting software for maintaining its books of account which has a feature of recording audit trail (edit log) facility for all relevant transactions recorded in the software at application level and the same has operated throughout the year. During the year, the audit trail feature is enabled for certain direct changes to database from March 17, 2025. Also, during the course of our audit, we did not come across any instance of audit trail feature being tampered in respect of such accounting software. Additionally, the audit trail has been preserved by the Company as per the statutory requirements for record retention to the extent it was enabled and recorded in the previous year.





2. As required by the Companies (Auditor's Report) Order, 2020 ("the Order"), issued by the Central Government of India in terms of sub-section (11) of section 143 of the Act, we give in the "Annexure B" a statement on the matters specified in paragraphs 3 and 4 of the Order, to the extent applicable.

FOR, CHIRAG R SHAH & ACCOCIATES.

[Firm Registration No.118791W]

Chartered Accountants

Place: Ahmedabad VIRANG MEHTA

Date: 19th April, 2025

UDIN: 25161759BMJDRL4703 Mem. No. 161759



Annexure –A TO THE INDEPENDENT AUDITORS' REPORT

(Referred to in paragraph 1(f) under 'Report on Other Legal and Regulatory Requirements' section of our Report of even date)

Report on the Internal Financial Controls with reference of financial statement under Clause (i) of sub-section 3 of Section 143 of the Companies Act, 2013

We have audited the internal financial controls with reference of financial statement of **Shanti Sagar International Dredging Limited**("the Company") as on 31st March, 2025 in conjunction with our audit of financial statements of the Company for the year ended on that date.

Management's Responsibility for Internal Financial Controls

The Board of Directors of the Company is responsible for establishing and maintaining internal financial controls based on the internal control with reference of financial statement criteria established by the Company considering the essential components of internal control stated in the Guidance Note on Audit of Internal Financial Controls with reference of financial statement issued by the Institute of Chartered Accountants of India ('ICAI'). These responsibilities include the design, implementation and maintenance of adequate internal financial controls that were operating effectively for ensuring the orderly and efficient conduct of its business, including adherence to company's policies, the safeguarding of its assets, the prevention and detection of frauds and errors, the accuracy and completeness of the accounting records, and the timely preparation of reliable financial information, as required under the Companies Act, 2013. (Hereinafter referred to as "the Act").

Auditors' Responsibility

Our responsibility is to express an opinion on the Company's internal financial controls with reference of financial statement based on our audit. We conducted our audit in accordance with the Guidance Note on Audit of Internal Financial Controls with reference of financial statement (the "Guidance Note") issued by the Institute of Chartered Accountants of India and the Standards on Auditing, prescribed under section 143(10) of the Companies Act, 2013, to the extent applicable to an audit of internal financial controls. Those Standards and the Guidance Note require that we comply with ethical requirements and plan and perform the audit to obtain reasonable assurance about whether adequate internal financial controls with reference of



financial statement was established and maintained and if such controls operated effectively in all material respects.

Our audit involves performing procedures to obtain audit evidence about the adequacy of the internal financial controls system with reference of financial statement and their operating effectiveness. Our audit of internal financial controls with reference of financial statement included obtaining an understanding of internal financial controls with reference of financial statement, assessing the risk that a material weakness exists, and testing and evaluating the design and operating effectiveness of internal control based on the assessed risk. The procedures selected depend on the auditor's judgment, including the assessment of the risks of material misstatement of the financial statements, whether due to fraud or error.

We believe that the audit evidence we have obtained is sufficient and appropriate to provide a basis for our audit opinion on the Company's internal financial controls system with reference of financial statement.

Meaning of Internal Financial Controls with reference of financial statement

A company's internal financial control with reference of financial statement is a process designed to provide reasonable assurance regarding the reliability of financial reporting and the preparation of financial statements for external purposes in accordance with generally accepted accounting principles. A company's internal financial control with reference of financial statement includes those policies and procedures that

- (1) pertains to the maintenance of records that, in reasonable detail, accurately and fairly reflect the transactions and dispositions of the assets of the company;
- (2) provide reasonable assurance that transactions are recorded as necessary to permit preparation of financial statements in accordance with generally accepted accounting principles, and that receipts and expenditures of the company are being made only in accordance with authorizations of management and directors of the company; and
- (3) provides reasonable assurance regarding prevention or timely detection of unauthorized acquisition, use, or disposition of the company's assets that could have a material effect on the financial statements.

Chirag R. Shah & Associates
Chartered Accountants

Chirag R. Shah - B.Com, FCA Virang B. Mehta - M.Com, FCA Jainish R. Parikh - B.Com, ACA INDIA

Inherent Limitations of Internal Financial Controls With reference of financial statement

Because of the inherent limitations of internal financial controls with reference of financial statement, including the possibility of collusion or improper management override of controls, material misstatements due to error or fraud may occur and not be detected. Also, projections of any evaluation of the internal financial controls with reference of financial statement to future periods are subject to the risk that the internal financial control with reference of financial statement may become inadequate because of changes in conditions, or that the degree of compliance with the policies or procedures may deteriorate.

Opinion

In our opinion, the Company has, in all material respects, adequate internal financial controls with reference to financial statements and such internal financial controls were operating effectively as at 31st March 2025, based on the internal financial controls with reference to financial statements criteria established by the Company considering the essential components of internal control stated in the Guidance Note on Audit of Internal Financial Controls With reference of financial statement issued by the Institute of Chartered Accountants of India (the "Guidance Note").

FOR, CHIRAG R SHAH & ACCOCIATES.


[Firm Registration No.118791W]

Chartered Accountants

Place : Ahmedabad VIRANG MEHTA

Date: 19th April, 2025

UDIN: 25161759BMJDRL4703 Mem. No. 161759





ANNEXURE - B TO THE INDEPENDENT AUDITORS' REPORT

(Referred to in paragraph 2 under 'Report on Other Legal and Regulatory Requirements' section of our Report of even date)

- (i) In respect of Property, Plant and Equipment:
 - (a) The Company has maintained proper records showing full particulars, including quantitative details and its situation. The Company does not have any intangible assets and accordingly clause 3 (i)(a)(B) of the Order is not applicable to the Company.
 - (b) The Company has a program of physical verification of Property, Plant and Equipment so to cover all the assets annually which, in our opinion, is reasonable having regard to the size of the Company and the nature of its assets. Pursuant to the program, certain Property, Plant and Equipment were due for verification during the year and were physically verified by the Management during the year. According to the information and explanations given to us, no material discrepancies were noticed on such verification.
 - (c) The Company does not have any immovable property hence reporting under clause 3(i)(c), of order is not applicable.
 - (d) According to information and explanation given to us, the Company has not revalued its Property, Plant and Equipment during the year.
 - (e) According to information and explanation given to us, no proceedings have been initiated or are pending against the Company for holding any benami property under the Benami Transactions (Prohibition) Act, 1988 and rules made thereunder. Accordingly, clause 3(i)(e) of the Order in not applicable to the Company.





- (ii) According to information and explanation given to us,
 - (a) The inventories were physically verified during the year by the Management at reasonable intervals. In our opinion and according to the information and explanations given to us, coverage and procedure of such verification by the management is appropriate having regard to the size of the company and the nature of its operations. No material discrepancies were noticed on such physical verification.
 - (b) The Company has not been sanctioned any working capital limits from any banks or financial institutions during the year. Accordingly, clause 3(ii)(b) of the Order is not applicable to the Company.
- (iii) According to information and explanation given to us,
 - (a) The Company has granted unsecured loans, to parties other than subsidiaries, joint ventures and associates. The details of such loans are as under:

Aggregate Amount of Loan	Balance Outstanding as at
Granted (Rs. In Lakhs)	31st March 2025 (Rs. In
	Lakhs)
73,462.50/-	57,648.37/-

- (b) The terms and conditions of the grant of all loans and advances in the nature of loans are not prejudicial to the company's interest;
- (c) Schedule of repayment of principal and payment of interest has been stipulated in the agreement in respect of loans given and the repayment of principal and payment of interest were according to the agreement.
- (d) The amount of loan outstanding as at 31st March 2025 does not include any amount





of principal or interest, which is overdue for more than ninety days;

- (e) The Company has complied with the provisions of Sections 185 and 186 of the Companies Act, 2013 in respect of loans granted, investments made, guarantees, and securities provided, as applicable.
- (f) The Company has not granted any loans or advances in the nature of loans either repayable on demand or without specifying any terms or period of repayment during the year. Hence, reporting under clause 3(iii)(f) is not applicable.
- (iv) In our opinion and according to the information and explanation given to us, there are no loans, investments, guarantees and security given in respect of which provision of section 185 and 186 of the Act are applicable and hence not commented upon.
- (v) According to information and explanations given to us, the Company has not accepted any deposits or amounts which are deemed to be deposits within the meaning of section 73 to 76 of the Act and the Companies (Acceptance of Deposits) Rules 2014 (as amended). Accordingly, the provisions of Clause 3(v) of the Order are not applicable to the Company.
- (vi) The Central Government has not prescribed maintenance of cost records under subsection (1) of Section 148 of the Companies Act, 2013, for the business activities carried out by the Company and therefore, reporting under Clause 3(vi) of the Order is not applicable to the Company.
- (vii) According to the information and explanations given to us, in respect of statutory dues:
 - (a) In our opinion, the Company has generally been regular in depositing undisputed statutory dues, including Goods and Services tax, Provident Fund, Employees' State Insurance, Income Tax, Sales Tax, Service Tax, duty of Custom, duty of Excise, Value Added Tax, Cess and other statutory dues applicable to it with the appropriate



authorities. There were no undisputed amounts payable in respect of Goods and Service tax, Provident Fund, Employees' State Insurance, Income Tax, Sales Tax, Service Tax, duty of Custom, duty of Excise, Value Added Tax, Cess and other statutory dues in arrears as at March 31, 2025 for a period of more than six months from the date they became payable.

(b) According to the information and explanation given to us and records of company examined by us, the particulars of statutory dues referred in sub-clause (a) as at march 31,2025 which have not been deposited on account of a dispute, are as follows:

Name of the Statute	Name of Dues	Gross amount	Amount paid under protest	Net Unpaid amount	Period to which the amount relates	Forum where the dispute is pending
Goods And Service Tax Act,2017	Goods and Service Tax including interest and penalty as applicable.	50,80,708/-	2,43,096/-	48,37,612/-	FY 2018-19	The Joint commissioner of state (Appeals)


- (viii) According to information and explanations given to us, the Company has not surrendered or disclosed any unrecorded transaction as income during the year in the tax assessments under the Income Tax Act, 1961. Accordingly, the provisions of Clause 3(viii) of the Order are not applicable to the Company.
 - (ix) According to the information and explanations given to us:
 - (a) The company has not defaulted in repayment of loans or other borrowings or in the payment of interest thereon to any lender.
 - (b) The Company has not been declared as willful defaulter by any bank or financial institution or other lender.



- (c) The term loan was applied by Company for the purpose it was obtained.
- (d) The company has not raised any funds on short term basis which have been utilized for long term purposes. Accordingly, the provisions of Clause 3(ix)(d) of the Order are not applicable to the Company.
- (e) Based on our examination of records of the Company and according to the information and explanations given to us, the Company has not taken any funds from any entity or person on account of or to meet the obligations of its subsidiary. Accordingly, reporting under clause 3(ix)(e) of the order is not applicable.
- (f) The According to the information and explanations given to us, the company has not raised loans during the year on the pledge of securities held in its subsidiary company. Accordingly, reporting under clause 3(ix)(f) of the order is not applicable.
- (x) According to the information and explanations given to us:
 - (a) The Company has not raised moneys by way of initial public offer or further public offer (including debt instruments). Accordingly, the provisions of Clause 3(x)(a) of the Order are not applicable to the Company.
 - (b) The company has not made any preferential allotment or private placement of shares or convertible debentures (fully, partially or optionally convertible) during the year. Accordingly, the provisions of Clause 3(x)(b) of the Order are not applicable to the Company.


(xi)

(a) According to the information and explanations given to us, no fraud by the Company or an fraud on the Company has been noticed or reported during the year. Accordingly, the provisions of Clause 3(xi)(a) of the Order are not applicable to the Company.





- (b) No report under sub-section (12) of section 143 of the Companies Act has been filed by the auditors in Form ADT-4 as prescribed under rule 13 of Companies (Audit and Auditors) Rules, 2014 with the Central Government. Accordingly, the provisions of Clause 3(xi)(b) of the Order are not applicable to the Company.
- (c) According to the information and explanations given to us, the Company has not received any whistle blower complain during the year, Accordingly, reporting under clause 3(xi) (c) of the Order is not applicable.
- (xii) The Company is not a Nidhi Company. Accordingly, paragraph 3(xii) of the Order is not applicable.
- (xiii) According to the information and explanations given to us, the Company is not falling under ambit of provisions contained in section 177 of the Act, the relevant clause is not applicable. Further transactions with the related parties are in compliance with Section 188 of the Act and details of transactions have been disclosed in the financial statements as required by the applicable accounting standards.
- (xiv) In our opinion and according to the information and explanation provided to us:
 - (a) The company has an adequate internal audit system commensurate with the size and nature of its business.
 - (b) The internal audit reports furnished by the internal auditors for the period under audit have been considered by us.
- (xv) According to the information and explanations given to us, the Company has not entered into non-cash transactions with directors or persons connected with him, thus provisions of section 192 of the Companies Act, 2013 is not applicable to the company. Accordingly, paragraph 3(xv) of the Order is not applicable.





(xvi)

- (a) According to the information and explanations given to us, the Company is not required to be registered under section 45-IA of the Reserve Bank of India Act 1934. Accordingly, paragraph 3(xvi)(a), (b) and (c) of the Order are not applicable.
- (b) The Company did not have any subsidiary or associate or joint venture during the year, hence, reporting under clause 3(xvi)(d) of the Order is not applicable.
- (xvii) The Company has not incurred cash losses during the current financial year and in the immediately preceding financial year. Accordingly, paragraph 3(xvii) of the Order in not applicable.
- (xviii) There has been no resignation of the statutory auditors during the year. Accordingly, paragraph 3(xviii) of the Order is not applicable
- (xix) According to the information and explanations given to us and on the basis of the financial ratios, ageing and expected dates of realization of financial assets and payment of financial liabilities, other information accompanying the financial statements, our knowledge of the Board of Directors and management plans and based on our examination of the evidence, nothing has come to our attention, which causes us to believe that any material uncertainty exists as on the date of the audit report indicating that Company is not capable of meeting its liabilities existing at the date of balance sheet as and when they fall due within a period of one year from the balance sheet date. We, however, state that this is not an assurance as to the future viability of the Company. We further state that our reporting is based on the information available and explanation provided up to the date of the audit report and we neither give any guarantee nor any assurance that all liabilities falling due within a period of one year from the balance sheet date, will get discharged by the Company as and when they fall due.

Chirag R. Shah & Associates
Chartered Accountants

Chirag R. Shah - B.Com, FCA Virang B. Mehta - M.Com, FCA Jainish R. Parikh - B.Com, ACA



(xx) According to the information and explanations given to us, the Company has fully spent the required amount towards Corporate Social Responsibility (CSR) and there are no unspent CSR amount for the year requiring a transfer to a fund specified in Schedule VII to the Companies Act or special account in compliance with the provision of sub-section (6) of section 135 of the said Act. Accordingly, reporting under clause (xx) of the Order is not applicable for the year.

(xxi) In our opinion and according to the information and explanations given to us, the Company is not required to prepare consolidated financial statements for the year under review. Accordingly, the provisions of Clause 3(xxi) of the Order are not applicable to the Company.

FOR, CHIRAG R SHAH & ACCOCIATES.

[Firm Registration No. 118791W]

Chartered Accountants

Place : Ahmedabad VIRANG MEHTA

Date: 19th April, 2025

UDIN: 25161759BMJDRL4703 Mem. No. 161759

SHANTI SAGAR INTERNATIONAL DREDGING LIMITED Balance Sheet as at March 31, 2025



(₹ in Lacs)

Particulars As at March 31, 2025 ASSETS Non-Current Assets Property, Plant and Equipment 3(a) 66,011.15 Capital Work-in-Progress 3(b) 51,25 Cother Intangible assets 3(b)	(₹ in Lacs)				
Non-Current Assets Age of the property	As at 025 March 31, 2024		Notes	Particulars	
Property, Plant and Equipment				ASSETS	
Capital Work-in-Progress 3(c) 531.25 Other Intangible assets 3(b) Financial Assets 5 5,648.37 Other Non-Current Assets 5 1,094.13 Other Non-Current Assets 125,284.90 Current Assets 7 13,395.47 (ii) Cash and Cash Equivalents 8 25,70 (iii) Other Financial Assets 9 3,050.84 Other Current Assets 9 3,050.84 Other Current Assets 5 1,232.53 Current Assets 148,858.72 EQUITY AND LIABILITIES 2 2,3573.82 Equity Share Capital 10 13,505.00 Other Equity 11 103,976.76 Total Equity 11 103,976.76 Total Equity 12 17,117.58 Financial Liabilities 12 17,117.58 Financial Liabilities 17,146.97 Current Liabilities 17,146.97 Current Liabilities 18 19,15 (i) Borrowing 12 8,483.08 (ii) Trade Payables 14 91.15 (iii) Other Financial Liabilities 14 3,204.18 (iii) Other Financial Liabilities 15 693.18 (iii) Other Financial Liabilities 16 1,728.61 Provisions 13 29.79 14,229.99 14,229.99				Non-Current Assets	
Cheen Intangible assets 3(b) Financial Assets (i) Loans 4 57,648.37 (i) Loans 5 1,094.13 125,284.90 (ii) Current Assets 5 1,094.13 125,284.90 (iii) Cash and Cash Equivalents 8 25.70 (iii) Cheen Financial Assets 9 3,056.84 (ii) Cash and Cash Equivalents 9 3,056.84 (iii) Cheen Financial Assets 5 1,232.55 (iii) Cheen Financial Financ	66,011.15 66,339.68	66,011.1		Property, Plant and Equipment	
Financial Assets () Loans 4 57,648.37 Other Non-Current Assets 125,284.90 Current Assets Inventories 6 5,869.28 Financial Assets () Trade Receivables 7 13,395.47 (ii) Cash and Cash Equivalents 8 25,70 (iii) Other Financial Assets 9 3,050.84 Other Current Assets 5 1,232.53 COLUMN ASSETS 1,232	531.25 3,244.80	531.2	3(c)	Capital Work-in-Progress	
(i) Loans Other Non-Current Assets Other Non-Current Assets Inventories Invent	- 0.60	-	3(b)	Other Intangible assets	
Other Non-Current Assets 5 1,094,13 Current Assets Inventories 6 5,869,28 Inventories 6 5,869,28 Financial Assets 7 13,395,47 (i) Cash and Cash Equivalents 8 25,70 (iii) Other Financial Assets 9 3,050,84 Other Current Assets 5 1,232,53 Cottal Assets 148,858,72 23,573,82 Equity AND LIABILITIES 2 13,505,00 Equity Share Capital 10 13,505,00 Other Equity 11 103,976,76 Total Equity 12 17,117,58 Provisions 12 17,117,58 Provisions 12 17,117,58 Provisions 12 8,483,08 (ii) Did account of transparent in the prises and small enterprises and small enterprises and small ente				Financial Assets	
125,284.90	57,648.37 29,305.86	57,648.3	4	(i) Loans	
Courrent Assets Inventories 6 5,869.28 Financial Assets 7 13,395.47 (ii) Cash and Cash Equivalents 8 25.70 (iii) Other Financial Assets 9 3,050.84 Other Current Assets 5 1,232.53 Cotal Assets 148,858.72 Cotal Assets 148,858.72 Equity AND LIABILITIES Equity Share Capital 10 13,505.00 Other Equity 11 103,976.76 Total Equity 11 103,976.76 Total Equity 11 103,976.76 Total Equity 11 17,481.76 Liabilities	1,094.13 710.38	1,094.1	5	Other Non-Current Assets	
Inventories	5,284.90 99,601.32	125,284.9			
Inventories 6 5,869.28 Financial Assets 7 13,395.47 (ii) Cash and Cash Equivalents 8 25,70 (iii) Other Financial Assets 9 3,050.84 (iii) Other Current Assets 5 1,232.53 23,573.82 (iiii) Other Current Assets 5 1,232.53 (iiii) Other Current Assets 5 1,232.53 (iiii) Other Current Assets 5 148,858.72 (iiii) Other Current Assets 5 1,232.53 (iiii) Other Equity 11 103,976.76 (iiii) Other Equity 11 103,976.76 (iiii) Other Equity 11 103,976.76 (iiiii) Other Equity 11 103,976.76 (iiiiiiiiiiiiiiiiiiiiiiiiiiiiiiiiiii				Current Assets	
Financial Assets	5,869.28 6,799.10	5,869.2	6		
(i) Trade Receivables (ii) Cash and Cash Equivalents (iii) Other Financial Assets Other Current Assets Other Current Assets 5 1,232.55 23,573.82 Total Assets Equity AND LIABILITIES Equity Equity Share Capital Other Equity 11 103,976.76 Total Equity 11 103,976.76 Total Equity 11 103,976.76 Total Liabilities Non-Current Liabilities Financial Liabilities Financial Liabilities (i) Borrowings 12 17,117.58 Provisions 13 29.39 Current Liabilities Financial Liabilities (i) Borrowings 12 8,483.08 (ii) Trade Payables (A) total outstanding dues of micro enterprises and small enterprises and small enterprises (B) total outstanding dues of creditors other than micro enterprises and small enterprises (B) total outstanding dues of creditors other than micro enterprises and small enterprises (B) total outstanding dues of creditors other than micro enterprises and small enterprises (B) total outstanding dues of creditors other than micro enterprises and small enterprises (B) total outstanding dues of creditors other than micro enterprises and small enterprises (B) total outstanding dues of creditors other than micro enterprises and small enterprises (B) total outstanding dues of creditors other than micro enterprises and small enterprises (B) total outstanding dues of creditors other than micro enterprises and small enterprises (B) total outstanding dues of creditors other than micro enterprises and small enterprises (B) total outstanding dues of creditors other than micro enterprises and small enterprises (B) total outstanding dues of creditors other than micro enterprises and small enterprises (B) total outstanding dues of micro enterprises (B)	5,005.20	٥,٥٥٥.٤	O		
(ii) Cash and Cash Equivalents (iii) Other Financial Assets 9 3,050.84 Other Current Assets 5 1,232.53 23,573.82 Total Assets 148,858.72 EQUITY AND LIABILITIES Equity Equity Share Capital 10 13,505.00 Other Equity 11 103,976.76 Total Equity 11 103,976.76 Total Equity Shore-Current Liabilities Financial Liabilities Borrowings 12 17,117.58 Provisions 13 29.39 Current Liabilities (i) Borrowings 12 8,483.08 (ii) Trade Payables (A) total outstanding dues of micro enterprises and small enterprises and sm	13,395.47 18,663.27	13 395 4	7		
(iii) Other Financial Assets 9 3,050.84 Other Current Assets 5 1,232.53 Fotal Assets 148,858.72 EQUITY AND LIABILITIES EQUITY Share Capital 10 13,505.00 Other Equity 11 103,976.76 Fotal Equity 11 103,976.76 Fotal Equity 11 103,976.76 Fotal Equity 12 17,117.58 Power-Current Liabilities 13 29.39 Provisions 13 29.39 Current Liabilities 12 8,483.08 (i) Borrowings 12 8,483.08 (ii) Trade Payables 12 8,483.08 (ii) Trade Payables 14 91.15 (B) total outstanding dues of micro enterprises and small enterprises and smal		·			
Total Assets 5 1,232.53 23,573.82 23,573.82 23,573.82 23,573.82 23,573.82 23,573.82 23,573.82 23,573.82 23,573.82 24,8858.72 24,8858.72 24,885.7					
23,573.82 23,573.82 23,573.82 23,573.82 248,858.72 248,858.72 248,858.72 248,858.72 248,858.72 248,858.72 248,858.76 248,858		·			
Total Assets			-	Other Current Assets	
EQUITY AND LIABILITIES Equity	27,412.00	25,575.8			
Equity Share Capital 10 13,505.00 Other Equity 11 103,976.76 Total Equity 11 103,976.76 Total Equity 11 103,976.76 Total Equity 11 103,976.76 Total Equity 117,481.76 Liabilities Non-Current Liabilities Financial Liabilities 12 17,117.58 29.39 Provisions 12 17,117.58 29.39 Current Liabilities Financial Liabilities 13 29.39 (i) Borrowings 12 8,483.08 (ii) Trade Payables 12 8,483.08 (ii) Trade Payables 14 91.15 (ii) Botal outstanding dues of micro enterprises and small enterprises and small enterprises 14 3,204.18 (iii) Other Financial Liabilities 15 693.18 Other Current Liabilities 15 693.18 Other Current Liabilities 15 693.18 Other Current Liabilities 15 29.79 Provisions 13 229.79	8,858.72 127,014.12	148,858.7		Total Assets	
Equity Share Capital 10 13,505.00 Other Equity 11 103,976.76 Total Equity 117,481.76 Liabilities Non-Current Liabilities					
Equity Share Capital 10 13,505.00 Other Equity 11 103,976.76 Total Equity 11 103,976.76 Total Equity 117,481.76 Liabilities Non-Current Liabilities Financial Liabilities Borrowings 12 17,117.58 Provisions 13 29.39 17,146.97 Current Liabilities Financial Liabilities (i) Borrowings 12 8,483.08 (ii) Trade Payables (A) total outstanding dues of micro enterprises and small enterprises 14 3,204.18 (iii) Other Financial Liabilities 15 693.18 Other Current Liabilities 16 1,728.61 Provisions 13 29.79 14,229.99				EQUITY AND LIABILITIES	
Other Equity 11 103,976.76 Total Equity 117,481.76 Liabilities Non-Current Liabilities Financial Liabilities 12 17,117.58 Provisions 13 29.39 17,146.97 Current Liabilities Financial Liabilities 12 8,483.08 (ii) Trade Payables 12 8,483.08 (ii) Trade Payables 14 91.15 (B) total outstanding dues of micro enterprises and small enterprises 14 91.15 (B) total outstanding dues of creditors other than micro enterprises and small enterprises 14 3,204.18 (iii) Other Financial Liabilities 15 693.18 693.18 Other Current Liabilities 16 1,728.61 Provisions 13 29.79 14,229.99				Equity	
Total Equity	3,505.00 13,505.00	13,505.0	10	Equity Share Capital	
Liabilities Non-Current Liabilities Financial Liabilities Borrowings 12 17,117.58 Provisions 13 29.39 Current Liabilities Financial Liabilities (i) Borrowings 12 8,483.08 (ii) Trade Payables (A) total outstanding dues of micro enterprises and small enterprises 14 3,204.18 (iii) Other Financial Liabilities 15 693.18 Other Current Liabilities 16 1,728.61 Provisions 13 29.79	03,976.76 76,193.65	103,976.7	11	Other Equity	
Non-Current Liabilities Financial Liabilities Borrowings 12 17,117.58 Provisions 13 29.39 Current Liabilities (i) Borrowings 12 8,483.08 (ii) Trade Payables (A) total outstanding dues of micro enterprises and small enterprises 14 3,204.18 (iii) Other Financial Liabilities 15 693.18 Other Current Liabilities 16 1,728.61 Provisions 13 29.79	17,481.76 89,698.65	117,481.7		Total Equity	
Financial Liabilities Borrowings 12 17,117.58 Provisions 13 29.39 Current Liabilities Financial Liabilities (i) Borrowings 12 8,483.08 (ii) Trade Payables (A) total outstanding dues of micro enterprises and small enterprises 14 91.15 (B) total outstanding dues of creditors other than micro enterprises and small enterprises 14 3,204.18 (iii) Other Financial Liabilities 15 693.18 Other Current Liabilities 16 1,728.61 Provisions 13 29.79 14,229.99				Liabilities	
Borrowings 12 17,117.58				Non-Current Liabilities	
Borrowings 12 17,117.58				Financial Liabilities	
Provisions 13 29.39 Current Liabilities	17,117.58 24,959.94	17 117 5	12		
Current Liabilities Financial Liabilities (i) Borrowings 12 8,483.08 (ii) Trade Payables (A) total outstanding dues of micro enterprises and small enterprises 14 91.15 (B) total outstanding dues of creditors other than micro enterprises and small enterprises 14 3,204.18 (iii) Other Financial Liabilities 15 693.18 Other Current Liabilities 16 1,728.61 Provisions 13 29.79	·	-			
Current Liabilities Financial Liabilities (i) Borrowings 12 8,483.08 (ii) Trade Payables 12 8,483.08 (A) total outstanding dues of micro enterprises and small enterprises 14 91.15 (B) total outstanding dues of creditors other than micro enterprises and small enterprises 14 3,204.18 (iii) Other Financial Liabilities 15 693.18 Other Current Liabilities 16 1,728.61 Provisions 13 29.79 14,229.99			-	11001310113	
Financial Liabilities (i) Borrowings 12 8,483.08 (ii) Trade Payables (A) total outstanding dues of micro enterprises and small enterprises 14 91.15 (B) total outstanding dues of creditors other than micro enterprises and small enterprises 14 3,204.18 (iii) Other Financial Liabilities 15 693.18 Other Current Liabilities 16 1,728.61 Provisions 13 29.79	23,000.30	17,140.2			
(i) Borrowings 12 8,483.08 (ii) Trade Payables (A) total outstanding dues of micro enterprises and small enterprises 14 91.15 (B) total outstanding dues of creditors other than micro enterprises and small enterprises 14 3,204.18 (iii) Other Financial Liabilities 15 693.18 Other Current Liabilities 16 1,728.61 Provisions 13 29.79					
(ii) Trade Payables (A) total outstanding dues of micro enterprises and small enterprises (B) total outstanding dues of creditors other than micro enterprises and small enterprises (iii) Other Financial Liabilities 15 Other Current Liabilities 16 Provisions 13 14 91.15					
(A) total outstanding dues of micro enterprises and small enterprises 14 91.15 (B) total outstanding dues of creditors other than micro enterprises and small enterprises 14 3,204.18 (iii) Other Financial Liabilities 15 693.18 Other Current Liabilities 16 1,728.61 Provisions 13 29.79	8,483.08 8,269.51	8,483.0	12	***	
and small enterprises (B) total outstanding dues of creditors other than micro enterprises and small enterprises (iii) Other Financial Liabilities 15 Other Current Liabilities 16 Provisions 13 91.15 3,204.18 15 693.18 1728.61 1728.61 1729.99					
(B) total outstanding dues of creditors other than micro enterprises and small enterprises (iii) Other Financial Liabilities 15 Other Current Liabilities 16 Provisions 13 29.79 14,229.99	01.15	04.4	4.4		
than micro enterprises and small enterprises (iii) Other Financial Liabilities Other Current Liabilities Provisions 14 3,204.18 693.18 15 693.18 1,728.61 1,728.61 29.79 14,229.99	91.15 101.10	91.	14	·	
(iii) Other Financial Liabilities 15 693.18 Other Current Liabilities 16 1,728.61 Provisions 13 29.79 14,229.99	3,204.18 1,526.37	3 20 4 1	1./	· · · · · · · · · · · · · · · · · · ·	
Other Current Liabilities 16 1,728.61 Provisions 13 29.79 14,229.99	,	•			
Provisions 13 29.79 14,229.99					
14,229.99					
			15	Provisions	
Total Liabilities 31,376.96	7,223,33	14,229.9			
	31,376.96 37,315.47	31,376.9		Total Liabilities	
Total Equity and Liabilities 148,858.72	8,858.72 127,014.12	148,858.7	-	Total Equity and Liabilities	

The accompanying notes form an integral part of financial statements

As per our report of even date. For Chirag R Shah and Associates Firm Registration No.: 118791W

Chartered Accountants

For and on behalf of Board of Directors of Shanti Sagar International Dredging Limited

Virang Mehta Partner

Membership No. 161759

Capt. Unmesh Abhyankar [Managing Director] DIN: 03040812

Gaganpal Singh [Director] DIN: 10590542

Satish Malani

[Chief Financial Officer]

Bharati Ketan Dave [Company Secretary]

Place: Ahmedabad Date: April 21, 2025 Place : Ahmedabad Date: April 21, 2025

SHANTI SAGAR INTERNATIONAL DREDGING LIMITED Statement of Profit and Loss for the year ended March 31, 2025



			(111 2003)
Particulars	Notes	For the year ended March 31, 2025	For the year ended March 31, 2024
INCOME			
Revenue from operations	17	57,440.70	49,215.71
Other income	18	3,402.09	1,256.13
Total income		60,842.79	50,471.84
EXPENSES			
Operating expenses	19	19,337.00	16,712.58
Employee benefits expense	20	188.17	366.44
Depreciation expense	3(a)	8,403.97	8,285.12
Finance costs	21	1,678.64	2,088.86
Foreign exchange (gain) / loss (net)		591.23	194.95
Other expenses	22	1,972.28	2,113.67
Total Expenses		32,171.29	29,761.62
Profit Before Tax		28,671.50	20,710.22
Tax expense:			
Current tax	23	878.53	414.08
Adjustment of tax relating to earlier periods	23	13.69	-
Total Tax expense		892.22	414.08
Profit for the year	(A)	27,779.28	20,296.14
Other Comprehensive Income			
Items that will not be reclassified to profit or (loss) in subsequent periods:			
Re-measurement (loss) on defined benefit plans		3.83	(3.38)
Other Comprehensive Income for the year	(B)	3.83	(3.38)
Total Comprehensive Income for the year (net of tax)	(A)+(B)	27,783.11	20,292.76
Earnings per share (Face value of ₹ 10 each)			
Basic and diluted (in ₹)	25	20.57	15.03

The accompanying notes form an integral part of financial statements

As per our report of even date For Chirag R Shah and Associates

Firm Registration No.: 118791W Chartered Accountants

For and on behalf of Board of Directors of Shanti Sagar International Dredging Limited

Virang Mehta

Partner

Membership No. 161759

Capt. Unmesh Abhyankar

[Managing Director]

DIN: 03040812

[Director]

DIN: 10590542

Gaganpal Singh

Satish Malani

[Chief Financial Officer]

Bharati Ketan Dave

[Company Secretary]

Place: Ahmedabad Date: April 21, 2025 Place : Ahmedabad Date: April 21, 2025

Statement of Changes in Equity for the year ended March 31, 2025



(₹ in Lacs)

				(/ III Eacs)
		Other		
Particulars	Equity Share	Reserves a	-	
	Capital	Retained Earnings	Tonnage Tax Reserve (Refer note - 11(b))	Total
Balance as at April 01, 2023	13,505.00	52,863.07	3,037.82	69,405.89
Profit for the year	-	20,296.14	-	20,296.14
Other comprehensive Income	-	(3.38)	-	(3.38)
Total comprehensive Income for the year	-	20,292.76	-	20,292.76
Transfer to tonnage tax reserve	-	(3,814.95)	3,814.95	-
Balance as at March 31, 2024	13,505.00	69,340.88	6,852.77	89,698.65
Profit for the year	-	27,779.28	-	27,779.28
Other comprehensive income	-	3.83	-	3.83
Total comprehensive Income for the year	-	27,783.11	-	27,783.11
Transfer to tonnage tax reserve	-	(5,151.83)	5,151.83	-
Transfer from / (Utilisation of) tonnage tax reserve	-	6,852.77	(6,852.77)	-
Balance as at March 31, 2025	13,505.00	98,824.93	5,151.83	117,481.76

The accompanying notes are an integral part of the financial statements

As per our report of even date

For Chirag R Shah and Associates Firm Registration No.: 118791W

Chartered Accountants

For and on behalf of Board of Directors Shanti Sagar International Dredging Limited

Virang Mehta

Partner

Membership No. 161759

Capt. Unmesh Abhyankar

[Managing Director]

DIN: 03040812

Gaganpal Singh

[Director]

DIN: 10590542

Satish Malani

[Chief Financial Officer]

Bharati Ketan Dave

[Company Secretary]

Place : Ahmedabad Date : April 21, 2025 Place : Ahmedabad Date : April 21, 2025

Statement of Cash Flows for the year ended March 31, 2025



(₹ in Lacs)

		(CIII EdCs)
Particulars	For the year ended March 31, 2025	For the year ended March 31, 2024
Cash flows from operating activities		
Net Profit before tax	28,671.50	20,710.22
Adjustments for:		
(Profit)/Loss on sale / discard of fixed assets (net)	443.64	40.81
Excess liabilities written back	(0.17)	(8.85)
Depreciation expense	8,403.97	8,285.12
Interest income	(3,206.18)	(1,247.28)
Finance costs	1,272.25	1,681.36
Borrowing cost amortization	406.39	407.50
Effect of exchange rate change	588.51	235.92
Operating profit before working capital changes	36,579.91	30,104.80
Adjustments for :		
Decrease/ (Increase) in trade receivables	5,319.40	(723.60)
Decrease/ (Increase) in inventories	929.82	(280.09)
Decrease/ (Increase) in financial assets	4.77	(5.93)
(Increase)/ Decrease in other assets	(522.60)	3,077.04
Increase/ (Decrease) in trade payables	1,669.37	(536.65)
(Decrease)/ Increase in other liabilities	538.66	327.59
(Decrease)/ Increase in Financial liabilities	(93.15)	
Cash generated from operations	44,426.18	31,963.16
Direct taxes paid (net)	(1,086.26)	(884.32)
Net cash generated from operating activities (A)	43,339.92	31,078.84
Cash flows from investing activities		
Purchase of Property, Plant and Equipment (Including capital work-in-progress,	4	
capital advances and capital creditors)	(6,130.88)	230.26
Loans given	(73,462.50)	(67,868.00)
Loans received back	45,119.99	46,739.76
Interest received	1,388.77 (33,084.62)	24.11
Net Cash (used in) from investing activities (B)	(33,084.62)	(20,873.87)
Cash flows from financing activities	(0.676.50)	(0.660.07)
Repayment of Non current borrowings	(8,676.58)	(8,669.03)
Proceeds from Borrowings under letter of credit	145.08	-
Repayment of Borrowings under letter of credit	(145.08)	(1,534.95)
Interest paid	(1,551.15)	* : : :
Bank processing charges paid Net cash (used in) financing activities (C)	(4.17) (10,231.90)	(1.97) (10,205.95)
The cost (cose iii, inchesing coefficies (c)	(10,20 110 0)	(10,200,00)
Net Increase / (Decrease) in cash & cash equivalents (A + B + C)	23.40	(0.98)
Cash & cash equivalents at the beginning of the year	2.30	3.28
Cash & cash equivalents at the end of the year	25.70	2.30
Component of cash and cash equivalents (refer note - 8)		
Balances with banks		
In current accounts	25.70	2.30
Cash and Cash Equivalents at the end of the year	25.70	2.30
Margin money deposits (restricted Cash)	-	

Summary of material accounting policies refer note 2.2

Notes:

(1) The Statement of Cash Flows has been prepared under the Indirect method as set out in Ind AS 7 on Statement of Cash Flows notified under Section 133 of The Companies Act 2013, read together with Paragraph 7 of the Companies (Indian Accounting Standard) Rules 2015 (as amended).

(2) DiscIsoure as required under Para 44A as set out in Ind AS 7 on Statement of Cash Flows under Companies (Indian Accounting Standards) Rules, 2017(as amended) is presented under note 15.

The accompanying notes are an integral part of the financial statements

As per our report of even date

For Chirag R Shah and Associates Firm Registration No.: 118791W

Chartered Accountants

For and on behalf of Board of Directors Shanti Sagar International Dredging Limited

Virang Mehta Partner

Membership No. 161759

Capt. Unmesh Abhyankar [Managing Director]

DIN: 03040812

Gaganpal Singh [Director] DIN: 10590542

Satish Malani

[Chief Financial Officer]

Place : Ahmedabad Date : April 21, 2025 Bharati Ketan Dave [Company Secretary]

Place : Ahmedabad Date : April 21, 2025

Notes to Financial statements for the year ended March 31, 2025



1 Corporate information

Shanti Sagar International Dredging Limited (Formerly known as Shanti Sagar International Dredging Private Limited) was incorporated on May 05, 2015 as a wholly owned subsidiary Company of Adani Ports and Special Economic Zone Limited, parent Company. The principal activity of the company is to conduct the business of, directly or indirectly, capital dredging, maintenance dredging, shore nourishment, drilling, blasting, reclamation and land filling, environmental dredging, various dredging related activities in land in waterways, lakes, reservoirs or in and under sea. The registered office of the Company is located at Adani Corporate House, Shantigram, Near Vaishno Devi Circle, S. G. Highway, Khodiyar, Ahmedabad - 382421.

2 Basis of preparation

2.1 The financial statements of the Company have been prepared in accordance with Indian Accounting Standards (Ind AS) notified under the Companies (Indian Accounting Standards) Rules, 2015 (as amended) from time to time.

The financial statements have been prepared on the historical cost basis. except for certain financial instruments which are measured at fair values at the end of each reporting period, as explained in the accounting policies below.

Accounting policies have been consistently applied except where a newly-issued accounting standard is initially adopted or a revision to an existing accounting standard requires a change in accounting policy hitherto in use.

The financial statements are presented in Indian rupees (INR) and all values are rounded to the nearest lacs (INR 00,000), except when otherwise indicated

New Standards, Interpretations and amendments adopted by the company

The accounting policies adopted in the preparation of the financial statements are consistent with those followed in the preparation of the Company's annual financial statements for the year ended March 31, 2024, except for amendments to the existing Indian Accounting Standards (Ind AS). The Company has not early adopted any other standard, interpretation or amendment that has been issued but is not yet effective.

The Ministry of Corporate Affairs notified new standards or amendment to existing standards under Companies (Indian Accounting Standards) Rules as issued from time to time.

The Company applied following amendments for the first-time during the current year which are effective from 1 April 2024:

Introduction of Ind AS 117

MCA notified Ind AS 117, a comprehensive standard that prescribe, recognition, measurement and disclosure requirements, to avoid diversities in practice for accounting insurance contracts and it applies to all companies i.e., to all "insurance contracts" regardless of the issuer. However, Ind AS 117 is not applicable to the entities which are insurance companies registered with IRDAI.

Additionally, amendments have been made to Ind AS 101, First-time Adoption of Indian Accounting Standards, Ind AS 103, Business Combinations, Ind AS 105, Non-current Assets Held for Sale and Discontinued Operations, Ind AS 107, Financial Instruments: Disclosures, Ind AS 109, Financial Instruments and Ind AS 115, Revenue from Contracts with Customers to align them with Ind AS 117. The amendments also introduce enhanced disclosure requirements, particularly in Ind AS 107, to provide clarity regarding financial instruments associated with insurance contracts.

Amendments to Ind AS 116 -Lease liability in a sale and leaseback

The amendments require an entity to recognise lease liability including variable lease payments which are not linked to index or a rate in a way it does not result into gain on Right of use asset it retains.

The Company has reviewed the new pronouncements and based on its evaluation has determined that these amendments do not have a significant impact on the Company's Financial Statements.

2.2 Summary of material accounting policies

a) Current versus non-current classification

The Company presents assets and liabilities in the balance sheet based on current/ non-current classification. An asset is treated as current when it is:

- Expected to be realised or intended to be sold or consumed in normal operating cycle
- Held primarily for the purpose of trading
- Expected to be realised within twelve months after the reporting period, or
- Cash or cash equivalent unless restricted from being exchanged or used to settle a liability for at least twelve months after the reporting All other assets are classified as non-current.

A liability is current when:

- It is expected to be settled in normal operating cycle
- It is held primarily for the purpose of trading
- It is due to be settled within twelve months after the reporting period, or
- There is no unconditional right to defer the settlement of the liability for at least twelve months after the reporting period

The Company classifies all other liabilities as non-current.

The operating cycle is the time between the acquisition of assets for processing and their realisation in cash and cash equivalents. The Company has identified twelve months as its operating cycle.

b) Foreign Currency Transactions

The Company's financial statements are presented in INR, which is also the company's functional currency. The Company determines the functional currency and items included in the financial statements of are measured using that functional currency. However, for practical reasons, the Company uses an average rate if the average approximates the actual rate at the date of transaction.

Transactions and balances

Transactions in foreign currencies are initially recorded by the Company at functional currency spot rates at the date the transaction first qualifies for recognition.

Monetary assets and liabilities denominated in foreign currencies are translated at the functional currency spot rates of exchange at the reporting date

Non-monetary items that are measured in terms of historical cost in a foreign currency are translated using the exchange rates at the dates of the initial transactions.

Exchange Differences

Exchange differences arising on settlement or translation of monetary items are recognized in profit or loss.

Notes to Financial statements for the year ended March 31, 2025



c) Revenue Recognition

Revenue from contract with customer

Revenue from contracts with customers is recognised when control of the goods or services are transferred to the customer at an amount that reflects the consideration to which the Company expects to be entitled in exchange for those goods or services.

Rendering of services

Revenue from rendering of service is recognised as per the terms of contract with customers based on the stage of completion when the outcome of the transactions involving rendering of service can be estimated reliably. Percentage completion method requires the company to estimate the service performed to date as a proportion of the total services to be performed.

Interest Income

For all debt instruments measured either at amortized cost or at fair value through other comprehensive income, interest income is recorded using the effective interest rate (EIR). EIR is the rate that exactly discounts the estimated future cash payments or receipts over the expected life of the financial instrument or a shorter period, where appropriate, to the gross carrying amount of the financial asset or to the amortized cost of a financial liability. When calculating the effective interest rate, the company estimates the expected cash flows by considering all the contractual terms of the financial instrument (for example, prepayment, extension, call and similar options) but does not consider the expected credit losses. Interest income is included in finance income in the statement of profit and loss.

d) Taxes

Tax expense comprises of current income tax

Current income tax

Current tax is the amount of tax payable as per special provisions relating to income of shipping companies under the Income Tax Act, 1961 on the basis of deemed tonnage income of the Company and tax payable on other taxable income for the year determined in accordance with the applicable tax rates and provisions of the Income Tax Act, 1961 and other applicable tax laws. The tax rates and tax laws used to compute the amount are those that are enacted or substantially enacted, at the reporting date.

Current income tax relating to items recognized outside the statement of profit and loss is recognized outside the statement of profit and loss (either in other comprehensive income or in equity). Current tax items are recognized in correlation to the underlying transaction either in OCI or directly in equity. Management periodically evaluates positions taken in the tax returns with respect to situations in which applicable tax regulations are subject to interpretation and establishes provisions where appropriate.

e) Property, plant and equipment (PPE)

Property, Plant and Equipment and Capital work in progress are stated at cost. Such cost includes the cost of replacing parts of the plant and equipment and borrowing costs for long-term construction projects if the recognition criteria are met. When significant parts of plant and equipment are required to be replaced at intervals, the Company depreciates them separately based on their specific useful lives. Likewise, when a major inspection is performed, its cost is recognized in the carrying amount of the plant and equipment as a replacement if the recognition criteria are satisfied. All other repair and maintenance costs are recognized in statement of profit or loss as incurred.

Borrowing cost relating to acquisition / construction of Property, Plant and Equipment which take substantial period of time to get ready for its intended use are also included to the extent they relate to the period till such assets are ready to be put to use.

An item of property, plant and equipment and any significant part initially recognized is derecognized upon disposal or when no future economic benefits are expected from its use or disposal. Any gain or loss arising on derecognition of the asset (calculated as the difference between the net disposal proceeds and the carrying amount of the asset) is included in the statement of profit and loss when the asset is derecognized.

Depreciation or amortization is provided so as to write off, on a straight-line basis, the cost of property, plant and equipment to their residual value. These charges are commenced from the dates the assets are available for their intended use and are spread over their estimated useful economic lives. The estimated useful lives of assets and residual values are reviewed regularly and, when necessary, revised. No further charge is provided in respect of assets that are fully written down but are still in use.

The Company has componentised its fixed assets considering the cost of component being significant to the total cost of the asset and having different useful life. Accordingly, few components of ship have been identified having useful life other than those prescribed in part C of Schedule II of the Companies Act, 2013, whose useful life have been derived based on technical advise taking into account the nature of the assets, the estimated uses of the assets, the operating condition of the asset, past history of replacement, anticipated technological changes, manufacturing warranties, maintenance support etc.

The Company has estimated the following useful life to provide depreciation on its certain fixed assets based on assessment made by technical expert and

management estimate.

Type of Assets	Estimated Life
Dredgers	3 - 12 years
Steel hull & machinery	8 - 22 years
Other equipment's	1 - 15 years

The residual values, useful lives and methods of depreciation of property, plant and equipment are reviewed at each financial year end and adjusted prospectively, if appropriate.

The expenditure incurred on account of dry-dock of vessels (along with spares consumed) will be capitalised to Property, Plant and Equipment and will be depreciated over a period from the date of dry dock completion to the next due date of docking survey as certified by Indian Registrar of Shipping. The Company carried out the Dry Dock repairs of of Dredgers SS-IV,SS-17, SS-18 and SS-24 during the year and capitalised the cost of repairs of ₹ 4947.84 lacs and depreciated an amount of ₹ 149.95 lacs for the Financial Year 2024-25 by considering the life of dry dock capitalised expenses as 3 or 5 years.

f) Borrowing Costs

Borrowing costs directly attributable to the acquisition, construction or production of an asset that necessarily takes a substantial period of time to get ready for its intended use or sale are capitalised as part of the cost of the asset. All other borrowing costs are expensed in the period in which they occur. Borrowing costs consist of interest and other costs that an entity incurs in connection with the borrowing of funds. Borrowing cost also includes exchange differences to the extent regarded as an adjustment to the borrowing costs.

Interest income earned on the temporary investment of specific borrowings pending their expenditure on qualifying assets is deducted from the borrowing costs eligible for capitalisation.

Notes to Financial statements for the year ended March 31, 2025



q) Inventories

Stores and Spares:

- Valued at lower of cost and net realizable value. Cost is determined on a moving weighted average basis. Cost of stores and spares lying in bonded warehouse includes custom duty accounted for on an accrual basis.
- Stores and Spares which do not meet the definition of property, plant and equipment are accounted as inventories.
- Net Realizable Value in respect of store and spares is the estimated current procurement price in the ordinary course of the business.

h) Provisions, Contingent Liabilities and Contingent Assets General

Provisions are recognised when the Company has a present obligation (legal or constructive) as a result of a past event, it is probable that an outflow of resources embodying economic benefits will be required to settle the obligation and a reliable estimate can be made of the amount of the obligation. The expense relating to a provision is presented in the statement of profit and loss. Contingent liabilities are not recognised but disclosed unless the probability of an outflow of resources is remote. Contingent assets are disclosed where inflow of economic benefits is probable.

If the effect of the time value of money is material, provisions are discounted using a current pre-tax rate that reflects, when appropriate, the risks specific to the liability. When discounting is used, the increase in the provision due to the passage of time is recognised as a finance cost.

i) Retirement and other employee benefits

Retirement benefit in the form of provident fund is a defined contribution scheme. The company has no obligation, other than the contribution payable to the provident fund. The company recognizes contribution payable to the provident fund scheme as an expense, when an employee renders the related service. If the contribution payable to the scheme for service received before the balance sheet date exceeds the contribution already paid, the deficit payable to the scheme is recognized as a liability after deducting the contribution already paid.

The company operates a defined benefit gratuity plan in India, which requires contributions to be made to a separately administered fund. The cost of providing benefits under the defined benefit plan is determined using the projected unit credit method.

Re-measurements, comprising of actuarial gains and losses, the effect of the asset ceiling, excluding amounts included in net interest on the net defined benefit liability and the return on plan assets (excluding amounts included in net interest on the net defined benefit liability), are recognised immediately in the balance sheet with a corresponding debit or credit to retained earnings through OCI in the period in which they occur. Re-measurements are not reclassified to profit or loss in subsequent periods.

Net interest is calculated by applying the discount rate to the net defined benefit liability or asset. The Company recognises the following changes in the net defined benefit obligation as an expense in the statement of profit and loss:

- > Service costs comprising current service costs, past-service costs, gains and losses on curtailments and non-routine settlements; and
- > Net interest expense or income

Accumulated leave, which is expected to be utilised within the next twelve months, is treated as short term employee benefits. The company measures the expected cost of such absence as the additional amount that is expected to pay as a result of the unused estimate that has accumulated at the reporting date. The company treats accumulated leave expected to be carried forward beyond twelve months as long term compensated absences which are provided for based on actuarial valuation as at the end of the period. The actuarial valuation is done as per projected unit credit method. The company presents the entire leave as a current liability in the balance sheet, since it does not have an unconditional right to defer its settlement for twelve month after the reporting date

Termination Benefits, if any, are recognised as an expense as and when incurred.

j) Financial instruments

A financial instrument is any contract that gives rise to a financial asset of one entity and a financial liability or equity instrument of another entity.

Financial assets

Initial recognition and measurement

All financial assets, except Trade Receivables which are recorded at Transaction price, are recognised initially at fair value plus, in the case of financial assets not recorded at fair value through profit or loss, transaction costs that are attributable to the acquisition of the financial asset.

Subsequent measurement

For purposes of subsequent measurement, financial assets are classified in following categories :

- Debt instruments at amortised cost
- Debt instruments at fair value through profit or loss (FVTPL)

Debt Instruments at amortised cost

A 'debt instrument' is measured at the amortised cost if both the following conditions are met:

- (a) The asset is held within a business model whose objective is to hold assets for collecting contractual cash flows, and
- (b) Contractual terms of the asset give rise on specified dates to cash flows that are solely payments of principal and interest (SPPI) on the principal amount outstanding.

This category is the most relevant to the Company. After initial measurement, such financial assets are subsequently measured at amortised cost using the effective interest rate (EIR) method. Amortised cost is calculated by taking into account any discount or premium on acquisition and fees or costs that are an integral part of the EIR. The EIR amortisation is included in finance income in the profit or loss. The losses arising from impairment are recognised in the profit or loss. This category generally applies to trade and other receivables.

Debt instrument at FVTPL

FVTPL is a residual category for debt instruments. Any debt instrument, which does not meet the criteria for categorization as at amortized cost or as FVTOCI, is classified as at FVTPL.

Debt instruments included within the FVTPL category are measured at fair value with all changes recognized in the P&L.

Notes to Financial statements for the year ended March 31, 2025



Derecognition

A financial asset (or, where applicable, a part of a financial asset or part of a group of similar financial assets) is primarily derecognised (i.e. removed from the Company's balance sheet) when:

- > The rights to receive cash flows from the asset have expired, or
- > The Company has transferred its rights to receive cash flows from the asset or has assumed an obligation to pay the received cash flows in full without material delay to a third party under a 'pass-through' arrangement and either (a) the Company has transferred substantially all the risks and rewards of the asset, or (b) the Company has neither transferred nor retained substantially all the risks and rewards of the asset, but has transferred control of the asset.

When the Company has transferred its rights to receive cash flows from an asset or has entered into a pass-through arrangement, it evaluates if and to what extent it has retained the risks and rewards of ownership. When it has neither transferred nor retained substantially all of the risks and rewards of the asset, nor transferred control of the asset, the Company continues to recognise the transferred asset to the extent of the Company's continuing involvement. In that case, the Company also recognises an associated liability. The transferred asset and the associated liability are measured on a basis that reflects the rights and obligations that the Company has retained.

Continuing involvement that takes the form of a guarantee over the transferred asset is measured at the lower of the original carrying amount of the asset and the maximum amount of consideration that the Company could be required to repay.

Impairment of financial assets

The Company applies expected credit loss (ECL) model for measurement and recognition of impairment loss on the following financial assets and credit risk exposure;

- a) Financial assets that are debt instruments, and are measured at amortised cost e.g. loans, debt securities, deposits, trade receivables and bank balances.
- b) Financial assets that are debt instruments and are measured as at other comprehensive income (FVTOCI)
- c) Trade receivables or any contractual right to receive cash or another financial asset that result from transactions that are within the scope of Ind AS 115

The Company follows 'simplified approach' for recognition of impairment loss allowance on:

- Trade receivables or contract revenue receivables;

Under the simplified approach the Company does not track changes in credit risk. Rather, it recognises impairment loss allowance based on lifetime ECLs at each reporting date, right from its initial recognition.

For recognition of impairment loss on other financial assets and risk exposure, the Company determines that whether there has been a significant increase in the credit risk since initial recognition. If credit risk has not increased significantly, 12 month ECL is used to provide for impairment loss. However, if credit risk has increased significantly, lifetime ECL is used.

ECL is the difference between all contracted cash flows that are due to the Company in accordance with the contract and all the cash flows that the Company expects to receive, discounted at the original EIR. ECL impairment loss allowance (or reversal) recognised during the period is recognised as income / (expense) in the statement of profit and loss (P&L).

Financial liabilities

Initial recognition and measurement

Financial liabilities are classified, at initial recognition, as financial liabilities at fair value through profit or loss mainly represented by loans and borrowings, payables as appropriate.

All financial liabilities are recognised initially at fair value and, in the case of loans and borrowings and payables, net of directly attributable transaction costs.

The Company's financial liabilities include trade and other payables, loans and borrowings.

Subsequent measurement

The measurement of financial liabilities depends on their classification, as described below:

Financial liabilities at fair value through profit or loss

Financial liabilities at fair value through profit or loss include financial liabilities designated upon initial recognition as at fair value through profit or loss.

Gains or losses on liabilities held for trading are recognised in the profit or loss.

Financial liabilities designated upon initial recognition at fair value through profit or loss are designated as such at the initial date of recognition, and only if the criteria in Ind AS 109 are satisfied. For liabilities designated as FVTPL, fair value gains/ losses attributable to changes in own credit risk are recognized in OCI. These gains/ loss are not subsequently transferred to P&L. However, The Company may transfer the cumulative gain or loss within equity. All other changes in fair value of such liability are recognised in the statement of profit or loss. The Company has not designated any financial liability as at FVTPL.

Loans and borrowings

This is the category most relevant to the Company. After initial recognition, interest-bearing loans and borrowings are subsequently measured at amortised cost using the EIR method. Gains and losses are recognised in profit or loss when the liabilities are derecognised as well as through the EIR amortisation process.

Amortised cost is calculated by taking into account any discount or premium on acquisition and fees or costs that are an integral part of the EIR. The EIR amortisation is included as finance costs in the statement of profit and loss.

Derecognition

A financial liability is derecognised when the obligation under the liability is discharged or cancelled or expires. When an existing financial liability is replaced by another from the same lender on substantially different terms, or the terms of an existing liability are substantially modified, such an exchange or modification is treated as the derecognition of the original liability and the recognition of a new liability. The difference in the respective carrying amounts is recognised in the statement of profit or loss.

Reclassification of financial assets

After initial recognition, no reclassification is made for financial assets which are equity instruments. For financial assets, which are debt instruments, a reclassification is made only if there is a change in the business model for managing those assets. Changes to the business model are expected to be infrequent. The Company's senior management determines change in the business model as a result of external or internal changes which are significant to the Company's operations. Such changes are evident to external parties. A change in the business model occurs when the Company either begins or ceases to perform an activity that is significant to its operations. If the Company reclassifies the financial assets, it applies the reclassification prospectively from the reclassification date which is the first day of the immediately next reporting period following the change in the business model. The Company does not restate any previously recognised gains, losses (including impairment gains or losses) or interest.

Notes to Financial statements for the year ended March 31, 2025



Offsetting of financial instruments

Financial assets and financial liabilities are offset and the net amount is reported in the balance sheet if there is a currently enforceable legal right to offset the recognised amounts and there is an intention to settle on a net basis, to realise the assets and settle the liabilities simultaneously.

k) Cash and cash equivalents

Cash and cash equivalents in the balance sheet comprise cash at banks and on hand and short-term deposits with an original maturity of three months or less, which are subject to an insignificant risk of changes in value.

For the purpose of the statement of cash flows, cash and cash equivalents consist of cash and short-term deposits, as defined above, net of outstanding bank overdrafts as they are considered an integral part of the company's cash management.

I) Earnings per share

Basic earning per share are calculated by dividing the profit for the period attributable to equity shareholders by the weighted average number of equity shares outstanding during the period.

For the purpose of calculating diluted earning per share, the profit or loss for the period attributable to equity shareholders and the weighted average number of shares outstanding during the period are adjusted for the effects of all dilutive potential equity shares.

m) Fair value measurement

The Company measures financial instruments at fair value at each balance sheet date.

Fair value is the price that would be received to sell an asset or paid to transfer a liability in an orderly transaction between market participants at the measurement date. The fair value measurement is based on the presumption that the transaction to sell the asset or transfer the liability takes place either:

- > In the principal market for the asset or liability, or
- > In the absence of a principal market, in the most advantageous market for the asset or liability

The principal or the most advantageous market must be accessible by the Company.

The fair value of an asset or a liability is measured using the assumptions that market participants would use when pricing the asset or liability, assuming that market participants act in their economic best interest.

A fair value measurement of a non-financial asset takes into account a market participant's ability to generate economic benefits by using the asset in its highest and best use or by selling it to another market participant that would use the asset in its highest and best use.

The Company uses valuation techniques that are appropriate in the circumstances and for which sufficient data are available to measure fair value, maximizing the use of relevant observable inputs and minimizing the use of unobservable inputs.

All assets and liabilities for which fair value is measured or disclosed in the financial statements are categorized within the fair value hierarchy, described as

- > Level 1 Quoted (unadjusted) market prices in active markets for identical assets or liabilities
- > Level 2 Valuation techniques for which the lowest level input that is significant to the fair value measurement is directly or indirectly observable
- > Level 3 Valuation techniques for which the lowest level input that is significant to the fair value measurement is unobservable

For assets and liabilities that are recognized in the financial statements on a recurring basis, the Company determines whether transfers have occurred between levels in the hierarchy by re-assessing categorization (based on the lowest level input that is significant to the fair value measurement as a whole) at the end of each reporting period.

The Company's Management determines the policies and procedures for both recurring fair value measurement, such as derivative instruments and unquoted financial assets measured at fair value.

External valuers are involved for valuation of unquoted financial assets and financial liabilities, such as contingent consideration. Involvement of external valuers is decided upon annually by the Management. Selection criteria includes market knowledge, reputation, independence and whether professional standards are maintained. The Management decides, after discussions with The Company's external valuers, which valuation techniques and inputs to use for each case.

At each reporting date, the Company analyses the movements in the values of assets and liabilities which are required to be remeasured or re-assessed as per The Company's accounting policies. For this analysis, the Company verifies the major inputs applied in the latest valuation by agreeing the information in the valuation computation to contracts and other relevant documents.

The Management, in conjunction with the Company's external valuers, also compares the change in the fair value of each asset and liability with relevant external sources to determine whether the change is reasonable on a yearly basis.

For the purpose of fair value disclosures, the Company has determined classes of assets and liabilities on the basis of the nature, characteristics and risks of the asset or liability and the level of the fair value hierarchy as explained above.

This note summarises accounting policy for fair value. Other fair value related disclosures are given in note 24.1 and 24.2

Notes to Financial statements for the year ended March 31, 2025



n) Non-current Assets held for sale

Non-current assets and disposal groups are classified as held for sale if their carrying amount is intended to be recovered principally through a sale (rather than through continuing use) when the asset (or disposal group) is available for immediate sale in its present condition subject only to terms that are usual and customary for sale of such asset (or disposal group) and the sale is highly probable and is expected to qualify for recognition as a completed sale within one year from the date of classification. Non-current assets and disposal groups classified as held for sale are measured at lower of their carrying amount and fair value less costs to sell.

2.3 Significant accounting judgments, estimates and assumptions

The preparation of the Company's financial statements requires management to make judgements, estimates and assumptions that affect the reported amounts of revenues, expenses, assets and liabilities, and the accompanying disclosures, and the disclosure of contingent liabilities. Uncertainty about these assumptions and estimates could result in outcomes that require a material adjustment to the carrying amount of assets or liabilities affected in future periods. Estimates and underlying assumptions are reviewed on ongoing basis.

(i) Judgements

In the process of applying the Company's accounting policies, management has made the following judgement, which have the most significant effect on the amounts recognised in the financial statements:

Revenue from contracts with customers

The Company applied the following judgement that significantly affect the determination of the amount and timing of revenue from contracts with customers:

Determining method to estimate variable consideration and assessing the constraint

Certain contracts with customers include obligation of volume rebates that give rise to variable consideration. In estimating the variable consideration, the Company is required to use either the expected value method or the most likely amount method based on which method better predicts the amount of consideration to which customers will be entitled.

The Company determined that the expected value method is the appropriate method to use in estimating the variable consideration for revenue from Marine, Tonnage and Towage Services with volume rebates. The selected method that better predicts the amount of variable consideration was primarily driven by the number of volume thresholds contained in the contract with the customers.

Before adjusting any amount of variable consideration in the transaction price, the Company considers whether the amount of variable consideration is constrained. The Company determined that the estimates of variable consideration are not constrained based on its historical experience, business forecast and the current economic conditions.

(ii) Estimates and assumptions

The key assumptions concerning the future and other key sources of estimation uncertainty at the reporting date, that have a significant risk of causing a material adjustment to the carrying amounts of assets and liabilities within the next financial year, are described below. The Company based its assumptions and estimates on parameters available when the financial statements were prepared. Existing circumstances and assumptions about future developments, however, may change due to market changes or circumstances arising that are beyond the control of the Company. Such changes are reflected in the assumptions when they occur.

Impairment of non-financial assets

Impairment exists when the carrying value of an asset or cash generating unit exceeds its recoverable amount, which is the higher of its fair value less costs of disposal and its value in use. The fair value less costs of disposal calculation is based on available data for similar assets or observable market prices less incremental costs for disposing of the asset. The value in use calculation is based on a DCF model. The cash flows are derived from the budget for the next five years and do not include restructuring activities that the Company is not yet committed to or significant future investments that will enhance the asset's performance being tested. The recoverable amount is sensitive to the discount rate used for the DCF model as well as the expected future cash-inflows and the growth rate used for extrapolation purposes.

a) Taxes

Pursuant to the Taxation Laws (Amendment) Ordinance 2019 issued by Ministry of Law and Justice (Legislative Department) dated September 20, 2019 effective from April 01, 2019, the Company has option to avail lower tax rates of 22% (without any tax benefits) instead of existing tax rate of 30%. Also, the tax rate on book profit has reduced to 15% instead of 18.50% as per the existing rate of taxation. Based on assessment, the Company has chosen to avail to exercise the option of lower tax rate of 25.17% (inclusive of surcharge and cess) under section 115BAA of the Income Tax Act, 1961 w.e.f. April 01, 2019.

The Company has opted for tonnage tax scheme u/s 115V of the Income Tax Act, 1961. Accordingly Section 115 VT of the Income Tax Act, 1961 require the company to create tonnage tax Reserve and transfer the amount equivalent to 20% of the book profits. This reserve has to be utilized in accordance with the provisions of section 115VT(3) of the income Tax Act, 1961.

Deferred tax assets are recognised for unused tax credits to the extent that it is probable that taxable profit will be available against which the credits can be utilised. Significant management judgement is required to determine the amount of deferred tax assets that can be recognised, based upon the likely timing and the level of future taxable profits together with future tax planning strategies. Further details on taxes are disclosed in note 23.

b) Tonnage tax reserve

This reserve is a statutory reserve as per provision of section 115VT of the Income Tax Act, 1961 for the purpose of complying with the conditions for applicability of tonnage tax scheme. The Company has utilised reserve based on the section 115VT of the Income Tax Act, 1961 which require utilization of reserve for the purpose of acquiring ship including advance paid for the purpose of purchase of ship. The payment made as advance or through disbursement of loans from Banks for the purpose of purchase of Tugs are considered as utilization criteria prescribed u/s 115VT of the Act and accordingly have been considered as utilization of Tonnage Tax Reserve as per the Provision of section 115 VT of the Income Tax Act 1961. (Refer Note 11(b) for movement in Tonnage Tax Reserve.)

c) Defined benefit plans (gratuity benefits)

The cost of the defined benefit gratuity plan and other post-employment medical benefits and the present value of the gratuity obligation are determined using actuarial valuations. An actuarial valuation involves making various assumptions that may differ from actual developments in the future. These include the determination of the discount rate, future salary increases and mortality rates. Due to the complexities involved in the valuation and its long-term nature, a defined benefit obligation is highly sensitive to changes in these assumptions. All assumptions are reviewed at each reporting date.

The parameter most subject to change is the discount rate. In determining the appropriate discount rate for plans operated in India, the management considers the interest rates of government bonds in currencies consistent with the currencies of the post-employment benefit obligation. The underlying bonds are further reviewed for quality. Those having excessive credit spreads are excluded from the analysis of bonds on which the discount rate is based, on the basis that they do not represent high quality corporate bonds. The mortality rate is based on publicly available mortality tables for the specific countries. Those mortality tables tend to change only at interval in response to demographic changes. Future salary increases and gratuity increases are based on expected future inflation rates for the respective countries.

Further details about gratuity obligations are given in note .

Notes to Financial statements for the year ended March 31, 2025



d) Fair value measurement of financial instruments

In measuring the fair value of certain assets and liabilities for financial reporting purpose, the Company uses market observable data to the extent available. Where such Level 1 inputs are not available, the Company engages third party qualified valuers to establish appropriate valuation techniques and inputs to the model. The inputs to these models are taken from observable markets where possible, but where this is not feasible, a degree of judgment is required in establishing fair values. Judgments include considerations of inputs such as liquidity risk, credit risk and volatility. Changes in assumptions about these factors could affect the reported fair value of financial instruments. Refer note 24 for further disclosures.

e) Depreciation / amortisation and useful lives of property plant and equipment / intangible assets

Property, plant and equipment / intangible assets are depreciated / amortised over their estimated useful lives, after taking into account estimated residual value. Management reviews the estimated useful lives and residual values of the assets annually in order to determine the amount of depreciation / amortisation to be recorded during any reporting period. The useful lives and residual values are based on the Company's historical experience with similar assets and take into account anticipated technological changes. The depreciation / amortisation for future periods is revised if there are significant changes from previous estimates.

Notes to Financial statements for the year ended March 31, 2025

3. Property, Plant and Equipment, Other Intangible Assets and Capital Work In Progress

Note 3 (a) Property, Plant and Equipment (refer note below)



Particulars	Dredgers	Computer Hardware	Furniture & Fixtures	Plant & Equipments	Building	Total
Cost						
As at April 01, 2023	112,113.20	0.27	5.21	163.26	•	112,281.94
Additions	920.74	10.14	-	130.59	3.45	1,064.92
Deductions/Adjustment	(1,408.98)	-		-	-	(1,408.98)
As at March 31, 2024	111,624.96	10.41	5.21	293.85	3.45	111,937.88
Additions	8,454.44	1.10	-	385.24	-	8,840.78
Deductions/Adjustment	(1,038.81)	(1.10)	-	-	-	(1,039.91)
As at March 31, 2025	119,040.59	10.41	5.21	679.09	3.45	119,738.75
Accumulated Depreciation						
As at April 01, 2023	37,972.85	0.27	0.50	131.90	•	38,105.52
Depreciation for the year	8,263.46	1.39	0.52	19.25	0.03	8,284.65
Deductions/Adjustment	(792.00)	-	-	-	-	(792.00)
As at March 31, 2024	45,444.31	1.66	1.02	151.15	0.03	45,598.17
Depreciation for the year	8,382.13	3.44	0.52	16.01	1.15	8,403.25
Deductions/Adjustment	(273.80)	(0.06)	-	-		(273.86)
As at March 31, 2025	53,552.64	5.04	1.54	167.16	1.18	53,727.56
Net Block						
As at March 31, 2024	66,180.65	8.75	4.19	142.70	3.42	66,339.68
As at March 31, 2025	65,487.95	5.37	3.67	511.93	2.27	66,011.15

Note 3 (b) Other Intangible assets

₹ in Lacs



Particulars	Computer Software	Total
Cost		
As at April 01, 2023	-	-
Additions	0.67	0.67
Deductions/Adjustment	-	-
As at March 31, 2024	0.67	0.67
Additions	2.90	2.90
Deductions/Adjustment	(2.90	(2.90)
As at March 31, 2025	0.67	0.67
Accumulated Amortisation		
As at April 01, 2023	-	-
Amortisation during the year	0.07	0.07
As at March 31, 2024	0.07	0.07
Amortisation during the year	0.71	0.71
Deductions/Adjustment	(0.11	(0.11)
As at March 31, 2025	0.67	0.67
Net Block		
As at March 31, 2024	0.60	0.60
As at March 31, 2025	0.00	0.00

Note 3 (C) Capital Work in Progress (refer note below)

	(₹ in Lacs)
Particulars	Amount
As at March 31, 2023	3,486.52
Addition during the year	770.79
Capitalised during the year	(1,064.92)
As at March 31, 2024	3,244.80
Addition during the year	6,130.13
Capitalised during the year	(8,843.68)
As at March 31, 2025	531.25

Capital Work-in-Progress (CWIP) Ageing Schedule as at March 31, 2025

(₹ in Lacs)

Particulars I		Amount in CWIP for a period of				
	Less than 1 year	1-2 Years	2-3 Years	More than 3 years	Total	
Projects in Progress	523.56	6.46	0.11	1.12	531.25	
Total	523.56	6.46	0.11	1.12	531.25	

^{*-}The company is building a split hopper barge, which has been listed under Construction Work in Progress (CWIP) for over three years.

Capital Work-in-Progress (CWIP) Ageing Schedule as at March 31, 2024

(₹ in Lacs)

	Amount in CWIP for a period of				(₹ III Lacs)
Particulars	Less than 1 year	1-2 Years	2-3 Years	More than 3 years	Total
Projects in Progress	110.20	185.50	463.81	2,485.30	3,244.80
Total	110.20	185.50	463.81	2,485.30	3,244.80

Notes:

a) Capital Work in Progress mainly includes costs incurred on development of split hopper barges ("project").

Notes to Financial statements for the year ended March 31, 2025



4 Loans

Non - Current

Contract Assets

(Unsecured, considered good) Loan to Related Party

As at	As at
March 31, 2025	March 31, 2024
(₹ in Lacs)	(₹ in Lacs)
57,648.37	29,305.86
57,648.37	29,305.86

5	Other assets
	Capital advances
	Advances other than Capital Advances
	Advances recoverable other than in cash
	To Others
	Others
	Taxes recoverable (net of provisions) (refer Note 23)
	Prepaid expenses

Non-curren	t portion	Current	t portion		
As at March 31, 2025 (₹ in Lacs)	As at March 31, 2024 (₹ in Lacs)	As at March 31, 2025 (₹ in Lacs)	As at March 31, 2024 (₹ in Lacs)		
240.26	50.55	-	-		
-	-	782.86	707.71		
853.87	659.83	-	-		
-	-	49.87	1.32		
-	-	380.00	-		
-	-	19.80	0.90		
1,094.13	710.38	1,232.53	709.93		

6 Inventories
(At lower of cost and net realisable value)
Stores, spares and fuel

Balances with government authorities

As at	As at
March 31, 2025	March 31, 2024
(₹ in Lacs)	(₹ in Lacs)
5,869.28	6,799.10
5,869.28	6,799.10

7 Trade Receivables

Current

Unsecured considered good unless stated otherwise
- from related parties (refer note 30)

As at March 31, 2025 (₹ in Lacs)	As at March 31, 2024 (₹ in Lacs)
12,866.83	10,657.16
528.64	8,006.11
13,395.47	18,663.27

Note:

- from others

No trade or other receivable are due from directors or other officers of the Company either severally or jointly with any other person; nor any trade or other receivable are due from firms or private companies in which any director is a partner, a director or a member.

Trade receivables ageing schedule for March 31, 2025 is as below

(₹ in Lacs)

							(\ III E003)
			Outstanding for following periods from due date of receipt				
Particulars	Not Due	Less than 6 months	6 Months - 1 year	1-2 Years	2-3 Years	More than 3 years	Total
Undisputed							
Trade receivables							
- Considered							
good	11,663.46	1,732.01	-	-	-	-	13,395.47
Total	11,663.46	1,732.01	-		-	-	13,395.47

Trade receivables ageing schedule for March 31, 2024 is as below

(₹ in Lacs)

		Outstanding for following periods from due date of receipt					
Particulars	Not Due	Less than 6 months	6 Months - 1 year	1-2 Years	2-3 Years	More than 3 years	Total
Undisputed							
Trade receivables							
 Considered 							
good	16,192.27	2,471.00	-	-	-	-	18,663.27
Total	16,192.27	2,471.00	-	•	•	•	18,663.27

8 Cash and cash equivalents

Balances with banks:

Balance in current accounts

As at March 31, 2025 (₹ in Lacs)	As at March 31, 2024 (₹ in Lacs)
25.70	2.30
25.70	2.30

Notes to Financial statements for the year ended March 31, 2025



March 31, 2024

(₹ in Lacs)

15,000.00

15,000.00

13,505.00

13,505.00

15,000.00

15,000.00

13,505.00

13,505.00

March 31, 2025 (₹ in Lacs)	As at March 31, 2024 (₹ in Lacs)
5.18	5.18
3,044.93	1,227.52
0.73	5.50
3,050.84	1,238.20
	(₹ in Lacs) 5.18 3,044.93 0.73

March 31, 2025 10 Equity Share capital (₹ in Lacs) Authorised share capital 15,00,00,000 Equity Shares of ₹ 10 each (15,00,00,000 Equity Shares of ₹ 10 each as at March 31, 2024) Issued, subscribed and fully paid up share capital 13,50,50,000 Equity Shares of ₹ 10 each (13,50,50,000 Equity Shares of ₹ 10 each as at March 31, 2024)

VULES.

(a) Reconciliation of the shares outstanding at the beginning and at the end of the reporting year:

	March 31,	March 31, 2025		March 31, 2024	
	No.	(₹ in Lacs)	No.	(₹ in Lacs)	
At the beginning of the year	135,050,000	13,505.00	135,050,000	13,505.00	
New shares issued during the year	-	-	-	-	
At the end of the year	135,050,000	13,505.00	135,050,000	13,505.00	

(b) Terms/rights attached to equity shares:

The company has only one class of equity shares having par value of ₹10 per share. Each holder of equity shares is entitled to one vote per share. In the event of liquidation of the company, the holders of equity shares will be entitled to receive remaining assets of the company, after distribution of all preferential amounts. The distribution will be in proportion to the number of equity shares held by the shareholders.

(c) Shares held by parent company

Out of equity shares issued by the company, shares held by its parent company are as below

	March 31, 2025 (₹ in Lacs)	March 31, 2024 (₹ in Lacs)
Adani Ports and Special Economic Zone Limited, the parent company and its nominees 13,50,50,000 equity shares (Previous year 13,50,50,000) of ₹ 10 each	13,505.00	13,505.00

(d) Details of shareholder holding more than 5% shares in the Company

	Particulars	As at March 31, 2025	As at March 31, 2024
Equity shares of ₹ 10 each fully paid			
Adani Ports and Special Economic Zone Limited, the parent company and its nominees	No.	135,050,000	135,050,000
	% Holding	100.00	100.00

e) Details of shareholding of Promoter as at March 31, 2025

Promoter name	No. of Shares	%of total shares	% Change during the year
Adani Ports and Special Economic Zone Limited, the parent company and its nominee	135,050,000.00	100.00	No Change during the year

f) Details of shareholding of Promoter as at March 31, 2024

Promoter name	No. of Shares	%of total shares	% Change during the year
Adani Ports and Special Economic Zone Limited, the parent company and its nominee	135,050,000.00	100.00	No Change during the year

Notes to Financial statements for the year ended March 31, 2025



69,340.88

98,824.93

As at As at March 31, 2025 March 31, 2024 11 Other equity (₹ in Lacs) (₹ in Lacs) (a) Retained earnings Opening balance 69,340.88 52,863.07 Add: Profit for the year 27,779.28 20,296.14 Less: Re-measurement losses on defined benefit plans (net of tax) (3.38)3.83 Less: Transfer to tonnage tax reserve (5,151.83)(3,814.95)Add: Utilisation of tonnage tax reserve 6,852.77

Note: The portion of profits not distributed among the shareholders are termed as retained earnings. The company may utilize the retained earnings for making investments for future growth and expansion plans, for the purpose of generating higher returns for the shareholders or for any other specified purpose, as approved by the Board of Directors of the company.

(b) Tonnage tax reserve u/s 115 VT of the income tax Act, 1961

Closing balance

 Opening balance
 6,852.77
 3,037.82

 Add: Transfer to tonnage tax reserve
 5,151.83
 3,814.95

 Less: Tonnage tax reserve utilised
 (6,852.77)

 Closing balance
 5,151.83
 6,852.77

Note: The Company has opted for tonnage tax scheme u/s 115V of the Income Tax Act, 1961. Accordingly Section 115 VT of the Income Tax Act, 1961 require the company to create tonnage tax Reserve and transfer the amount equivalent to 20% of the book profits. This reserve has to be utilized in accordance with the provisions of section 115VT(3) of the income Tax Act, 1961.

Total Other Equity 103,976.76 76,193.65

<u>-</u>		Non-current portion		Current portion	
		As at	As at	As at	As at
12	Borrowings	March 31, 2025	March 31, 2024	March 31, 2025	March 31, 2024
		(₹ in Lacs)	(₹ in Lacs)	(₹ in Lacs)	(₹ in Lacs)
	Term loan				
	Foreign currency term loans from banks (secured) (refer notes (a)				
		17,117.58	24,959.94	8,483.08	8,269.51
		17,117.58	24,959.94	8,483.08	8,269.51
					_
	The above amount includes				
	Secured borrowings	17,117.58	24,959.94	8,483.08	8,269.51
	Total borrowings	17,117.58	24,959.94	8,483.08	8,269.51

Notes

(a)Foreign currency loans carries interest at the rate of 6 month EURIBOR plus 50 basis points which is in the range of 4.14% to 4.60%. The loans are repayable 6 monthly in 20 equal installments commencing from May 16, 2018 and final repayment will be done on November 16, 2027.

Non-curren	t portion	Current portion	
As at March 31, 2025 (₹ in Lacs)	As at March 31, 2024 (₹ in Lacs)	As at March 31, 2025 (₹ in Lacs)	As at March 31, 2024 (₹ in Lacs)
29.39	46.36	9.49 20.30	0.13 20.08
29.39	46.36	29.79	20.21
	As at March 31, 2025 (₹ in Lacs)	March 31, 2025 (₹ in Lacs) March 31, 2024 (₹ in Lacs) 29.39 46.36	As at March 31, 2025 (₹ in Lacs) As at March 31, 2025 (₹ in Lacs) 29.39 46.36 9.49

		As at	As at
14	Trade payables	March 31, 2025	March 31, 2024
		(₹ in Lacs)	(₹ in Lacs)
	- Total outstanding dues of micro enterprises and small enterprises (refer note 31)	91.15	101.10
	- to others	3,204.18	1,526.37
		3,295.33	1,627.47

Trade Payables ageing schedule as on March 31, 2025 is as below						(₹ in Lacs)
Particulars	Not Due	Outstandin	g for following periods	from due date of Pa	syment	Total
	NOT DUE	Less than 1 year	1-2 years	2-3 Years	More than 3 years	Total
MSME	84.73	6.42	-	-	-	91.15
Others	2,702.86	499.24	2.08	-	-	3,204.18
Total	2,787.59	505.66	2.08	•	-	3,295.33

Trade Payables ageing schedule as on March 31, 2024 is as below						(₹ in Lacs)
Particulars	Not Due	Outstandin	g for following periods	from due date of Pa	yment	Total
	NOC Due	Less than 1 year	1-2 years	2-3 Years	More than 3 years	TOCAL
MSME	101.10	-	-	-	-	101.10
Others	575.37	950.99	0.01	-	-	1,526.37
Total	676.47	950.99	0.01	•	•	1,627.47

Notes to Financial statements for the year ended March 31, 2025 $\,$



15 Other current financial liabilities

Interest accrued but not due on borrowings Employee Payables (refer note (a)) Other payables

As at	As at	
March 31, 2025 (₹ in Lacs)	March 31, 2024 (₹ in Lacs)	
324.10	607.11	
37.11	130.26	
331.97	468.22	
693.18	1,205.59	

Note:-

(a) Employee payable are presented from trade payable to other financial liabilities (current) for better presentation which does not have any impact to net profits or on financial position presented in the financial statements.

Disclosure with regards to changes in liabilities arising from financing activities as per Ind AS 7 Statement of Cash Flows:

Disclosure under Para 44A as set out in Ind AS 7 on statement of cash flows under Companies (Indian Accounting Standards) Rules (as amended).

(₹ in Lacs)

		Changes from financing cash flows (net)	Non Cas		
Particulars of Liabilities arising from Financing activity	As at April 01, 2024		Effect due to changes in foreign exchange rates	Other changes	As at March 31, 2025
Borrowing	33,229.45	(8,676.58)	641.40	406.39	25,600.66
Interest Accrued but not due	607.11	(1,555.32)	-	1,272.31	324.10
Total Liabilities from financing activities	33,836.56	(10,231.90)	641.40	1,678.70	25,924.76

(₹ in Lacs)

3,402.09

1,256.13

			Non Cas		
Particulars of Liabilities arising from Financing activity	As at April 01, 2023	Changes from financing cash flows (net)	Effect due to changes in foreign exchange rates	Other changes	As at March 31, 2024
Foreign currency term loans from banks	41,287.88	(8,669.03)	203.10	407.50	33,229.45
Interest Accrued but not due	462.67	(1,536.92)	-	1,681.36	607.11
Total Liabilities from financing activities	41,750.55	(10,205.95)	203.10	2,088.86	33,836.56

16	Other current liabilities	As at March 31, 2025 (₹ in Lacs)	As at March 31, 2024 (₹ in Lacs)
	Statutory liability	1,728.61 1,728.61	1,186.39 1,186.39
17	Revenue from operations	For the year ended March 31, 2025 (₹ in Lacs)	For the year ended March 31, 2024 (₹ in Lacs)
	Revenue from Contract with Customers Revenue from services (refer note (a) below)	57,440.70	49,215.71
	Notes: (a) Reconciliation of revenue recognised with contract price:	57,440.70	49,215.71
	Particulars	March 31, 2025	March 31, 2024 (₹ in Lacs)

		(₹ in Lacs)	(₹ in Lacs)
	Contract Price Adjustment for:	57,060.70	52,178.62
	Change in value of Contract Assets	380.00	(2,962.91)
	Revenue from Contract with Customers	57,440.70	49,215.71
18	Other income	For the year ended March 31, 2025	For the year ended March 31, 2024
		(₹ in Lacs)	(₹ in Lacs)
	Interest income from	7,206,10	124720
	- Inter Corporate Deposit	3,206.18	1,247.28
	Unclaimed liabilities / excess provision written back	0.17	8.85
	Sales of Inventory	195.74	-

Notes to Financial statements for the year ended March 31, 2025



19	One	rating	exp	enses

Manning expenses
Tug and pilotage charges
Repairs to plant & equipment
Store & spares consumed
Power & fuel
Waterfront Charges

For the year ended March 31, 2025	For the year ended March 31, 2024
(₹ in Lacs)	(₹ in Lacs)
2,693.67	2,379.41
1,206.43	37.46
3,734.71	497.20
3,096.67	2,726.77
8,605.20	11,069.78
0.32	1.96
19,337.00	16,712.58

20 Employee benefits expense

Salaries, Wages and Bonus Contribution to provident and other funds Gratuity expenses Staff welfare expenses

For the year ended March 31, 2025	For the year ended March 31, 2024
(₹ in Lacs)	(₹ in Lacs)
152.97	329.12
10.59	10.55
7.31	7.82
17.30	18.95
188.17	366.44

21 Finance costs

(a) Interest and Bank Charges Interest on - Inter corporate deposit and foreign currency loan Bank and other finance charges

For the year ended March 31, 2025	For the year ended March 31, 2024
(₹ in Lacs)	(₹ in Lacs)
1,268.08	1,679.39
410.56	409.47
1 679 64	2 088 86

22 Other expenses

Rent expense
Rates and taxes
Insurance
Other repairs and maintenance
Legal and professional expenses
Payment to auditors (Refer not below)
Communication expenses
Office expenses
Travelling and conveyance
Directors Sitting Fee
Charity & Donations (Refer note 30)
Dry Dock decapitalisation
Miscellaneous expenses

For the year ended March 31, 2025	For the year ended March 31, 2024	
(₹ in Lacs)	(₹ in Lacs)	
9.00	10.07	
0.05	0.11	
404.96	432.29	
0.73	9.08	
451.66	683.99	
5.10	4.14	
7.84	4.15	
2.74	6.48	
60.34	40.60	
0.50	0.70	
454.00	643.00	
443.64	40.81	
131.72	238.25	
1,972,28	2,113,67	

Note: (a)

Pay	ment	to	Auditor

As Auditor:

Audit fee

For the year ended	For the year ended
March 31, 2025	March 31, 2024
(₹ in Lacs)	(₹ in Lacs)
5.10	4.14
5.10	4.14

Notes to Financial statements for the year ended March 31, 2025 $\,$



Note: (b)

Details of Expenditure on Corporate Social Responsibilities

As per Section 135 of the Companies Act, 2013, a company, meeting the applicability threshold, needs to spend at least 2% of its average net profit for the immediately preceding three financial years on corporate social responsibility (CSR) activities.

- a) Gross amount required to be spent during the year ₹ 453.75 lacs (previous year ₹ 642.75 lacs)
- b) Amount spent during the year ended:

(₹ in Lacs)

Particulars	In cash	Yet to be paid in cash	Total
March 31, 2025			
i) Construction/acquisition of any asset	-	-	-
ii) On purposes other than (i) above	454.00	-	454.00
Total	454.00	•	454.00
March 31, 2024			
i) Construction/acquisition of any asset	-	-	-
ii) On purposes other than (i) above	643.00	-	643.00
Total	643.00	•	643.00

(c) Below are nature of CSR activities

(₹ in Lacs)

Nature	For the year ended March 31, 2025	For the year ended March 31, 2024
Rural Development Projects	-	643.00
Skill Development	454.00	-
Total	454.00	643.00

(d) Detail of related party Transactions

(₹ in Lacs)

		(111 2003)
Particulars	For the year ended March 31, 2025	For the year ended March 31, 2024
Contribution to Entities over which major shareholders of the Parent company are able to exercise significant influence through voting powers. (Refer Note 30)	454.00	643.00

23 Income tax

The major components of income tax expenses for the period ended March 31, 2025 and March 31, 2024 are as under

(a) Statement of profit and loss	For the year ended March 31, 2025	For the year ended March 31, 2024
	(₹ in Lacs)	(₹ in Lacs)
Current income tax:		
Current year income tax charge	878.53	414.08
Adjustment in respect of current income tax of previous years	13.69	
Income tax expenses reported in statement of profit and loss	892.22	414.08

	For the year ended March 31, 2025	For the year ended March 31, 2024
(b) The Income tax expenses for the year can be reconciled to the accounting profit as follows:	(₹ in Lacs)	(₹ in Lacs)
Profit before tax	28,671.50	20,710.22
Tax rate	25.17%	25.17%
Tax using the company's domestic rate	7,216.04	5,212.35
Tax effect of :		
Tax benefit on tonnage tax Income	(6,310.13)	(4,798.27)
Adjustment in respect of previous year	13.69	-
Current year tax	892.22	414.08
Income tax expenses reported in statement of profit and loss	892.22	414.08

Notes to Financial statements for the year ended March 31, 2025



24 Financial instruments, fair value measurements, financial risk and capital management

24.1 Category-wise classification of financial instruments:

(₹ in Lacs)

Particulars	Refer note	As at March 31, 2025		
Particulars	Refer flote	Amortised Cost	Carrying value	
Financial assets				
Trade receivables	7	13,395.47	13,395.47	
Cash and cash equivalents	8	25.70	25.70	
Loans	4	57,648.37	57,648.37	
Others financial assets	9	3,050.84	3,050.84	
Total		74,120.38	74,120.38	
Financial liabilities				
Borrowings	12	25,600.66	25,600.66	
Trade payables	14	3,295.33	3,295.33	
Other financial liabilities	15	693.18	693.18	
Total		29,589.17	29,589.17	

(₹ in Lacs)

			(· III Euco)		
Particulars	Refer note	As at Marc	As at March 31, 2024		
Particulars	Refer flote	Amortised Cost	Carrying value		
Financial assets					
Trade receivables	7	18,663.27	18,663.27		
Cash and cash equivalents	8	2.30	2.30		
Loans	4	29,305.86	29,305.86		
Others financial assets	9	1,238.20	1,238.20		
Total		49,209.63	49,209.63		
Financial liabilities					
Borrowings	12	33,229.45	33,229.45		
Trade payables	14	1,627.47	1,627.47		
Other financial liabilities	15	1,205.59	1,205.59		
Total		36,062.51	36,062.51		

24.2 Fair Value Measurements:

Financial Instrument measured at amortised Cost:

The carrying amount of financial assets and financial liabilities measured at amortised cost in the financial statements are a reasonable approximation of their fair values since the Company does not anticipate that the carrying amounts would be significantly different from the value that would eventually be received or settled.

24.3 Financial Risk Management objective and policies

The Company's principal financial liabilities comprise loans and borrowings, trade and other payables. The main purpose of these financial liabilities is to finance the Company's operations/projects. The Company's principal financial assets include trade and other receivables and cash and cash equivalents that derive directly from its operations.

In the ordinary course of business, the Company is mainly exposed to risks resulting from exchange rate fluctuation (currency risk), interest rate movements (interest rate risk) collectively referred as Market Risk, Credit Risk, Liquidity Risk and other price risks such as equity price risk. The Company's senior management oversees the management of these risks.

The Company's risk management activities are subject to the management, direction and control of Central Treasury Team of Adani Ports and Special Economic Zone Limited (APSEZL), the Parent Company under the framework of Risk Management Policy for Currency and Interest rate risk as approved by the Board of Directors of the Company. The APSEZL's central treasury team ensures appropriate financial risk governance framework for the Company through appropriate policies and procedures and that financial risks are identified, measured and managed in accordance with the Company's policies and risk objectives. It is the Company's policy that no trading in derivatives for speculative purposes may be undertaken.

(a) Market risk

Market risk is the risk that the fair value of future cash flows of a financial instrument will fluctuate because of changes in market prices. Market risk comprises three types of risk: interest rate risk, currency risk and other price risk, such as equity price risk. Financial instruments affected by market risk include loans and borrowings.

The sensitivity analysis in the following sections relate to the position as at March 31, 2025 and March 31, 2024.

The sensitivity analysis have been prepared on the basis that the amount of net debt, the ratio of fixed to floating interest rates of the debt and derivatives and the proportion of financial instruments in foreign currencies are all constant as at March 31, 2025 and March 31, 2024.

The sensitivity of the relevant profit or loss item is the effect of the assumed changes in respective market risks. This is based on the financial assets and financial liabilities held at March 31, 2025 and March 31, 2024.

Notes to Financial statements for the year ended March 31, 2025



(i) Interest rate risk

The Company is exposed to changes in market interest rates due to financing, investing and cash management activities. The Company's exposure to the risk of changes in market interest rates relates primarily to the Company's long-term debt obligations with floating interest rates and period of borrowings. The Company manages its interest rate risk by having a balanced portfolio of fixed and variable rate loans and borrowings.

Interest rate sensitivity

The following data demonstrates the sensitivity to a reasonably possible change in interest rates on that portion of loans and borrowings affected. With all other variables held constant, the Company's profit before tax is affected through the impact on floating rate borrowings, as follows:

If interest rates had been 50 basis points higher / lower and all other variables were held constant, the Company's profit for the year ended March 31, 2025 would decrease / increase by ₹ 133.34 lacs (previous year ₹ 159.20 lacs). This is mainly attributable to interest rates on variable rate of long term borrowings. The same has been calculated based on risk exposure outstanding as on balance sheet date. The year end balances are not necessarily representative of average debt outstanding during the year.

(ii) Foreign currency risk

Exchange rate movements, particularly the United States Dollar (USD) and Euro (EUR) against Indian Rupee (INR), have an impact on the company's operating results. The below table demonstrates the sensitivity to a 1% increase or decrease in the respective foreign currency rates against INR, with all other variables held constant. The sensitivity analysis is prepared on the net unhedged exposure of the Company as at the reporting date. (Refer Note 32)

(Increase) / decrease Impact on Pre-tax Profit and Impact on Pre-tax Equity.

(₹ in Lacs)

	Impact on Pre-tax Profit		Impact on Pre-tax Equity		
Particulars	For the year ended March 31, 2025	For the year ended March 31, 2024	For the year ended March 31, 2025	For the year ended March 31, 2024	
EURO Sensitivity		-	•		
Rupees/Euro - Increase by 1%	269.93	356.58	269.93	356.58	
Rupees/Euro - decrease by 1%	(269.93)	(356.58)	(269.93)	(356.58)	
USD Sensitivity					
Rupees/Usd - Increase by 1%	0.00	-	0.00	-	
Rupees/Usd - decrease by 1%	(0.00)	-	(0.00)	-	

(b) Credit risk

Credit risk is the risk that counterparty will not meet its obligations under a financial instrument or customer contract, leading to a financial loss. The Company is exposed to credit risk from its operating activities (primarily trade receivables and other financial assets) and from its financing activities, including deposits with banks and financial institutions, foreign exchange transactions and other financial instruments.

Customer credit risk is managed by the Company's established policy, procedures and control relating to customer credit risk management. Credit quality of a customer is assessed based on an extensive evaluation and individual credit limits are defined in accordance with this assessment.

Credit risk from balances with banks and financial institutions is managed by the Company's treasury department in accordance with the Company's policy. Investments of surplus funds are made only with approved counterparties and within credit limits assigned to each counterparty. Counterparty credit limits are reviewed by the Company's Board of Directors on an annual basis, and may be updated throughout the year subject to approval of the Company's Finance Committee. The limits are set to minimise the concentration of risks and therefore mitigate financial loss through counterparty's potential failure to make payments.

Concentrations of credit risk form part of credit risk

Considering that the company renders dredging services, the share of revenue of company is from related parties of company. Out of total revenue, the company earns ₹ 52347.91 lacs of revenue during the year ended March 31, 2025 (previous year ₹ 41,656.44 lacs) from such users which constitute 91.13% (previous year 84.64%). A loss of these customer could adversely affect the operating result or cash flows of the company.

(c) Liquidity risk

Liquidity risk is the risk that the company will encounter difficulty in raising funds to meet commitments associated with financial instruments that are settled by delivering cash or another financial assets. Liquidity risk may result from an inability to sell a financial asset quickly at close to its fair value.

Maturities of financial liability

The table below analyses the Company's financial liabilities into relevant maturity groupings based on their contractual maturities. The amounts disclosed in the table are the contractual undiscounted cash flows.

As at March 31, 2025 (₹ in Lacs)

Particulars	Refer Note	Carrying Amount	On demand or Within 1 year	Over 1 year Within 5 years	Over 5 years	Total Contractual cash flows
Borrowings*	12	25,600.66	8,889.47	17,778.94	-	26,668.41
Interest on Borrowings	15	324.10	324.10	1,383.90	-	1,708.01
Other financial liabilities	15	369.08	369.08	-	-	369.08
Trade payables	14	3,295.33	3,295.33	-	-	3,295.33
		29,589.17	12,877.98	19,162.85	•	32,040.83



As at March 31, 2024 (₹ in Lacs)

Particulars	Refer Note	Carrying Amount	On demand or Within 1 year	Over 1 year Within 5 years	Over 5 years	Total Contractual cash flows
Borrowings*	12	33,229.45	8,675.90	26,027.69	-	34,703.59
Interest on Borrowings	15	607.11	1,490.40	2,032.50	-	3,522.90
Other financial liabilities	15	598.48	468.22	-	-	468.22
Trade payables	14	1,627.47	1,757.73	-	-	1,757.73
		36,062.51	12,392.25	28,060.20	•	40,452.44

^{*} Gross amount excluding unamortised expenses.

The table has been drawn up based on the undiscounted contractual maturities of the financial liabilities including interest that will be paid on those liabilities upto the maturity of the instruments. The amounts pertaining to variable interest rate borrowings and foreign currency liabilities is subject to change if variable benchmark rates or foreign currency exchange rates differ to those interest rates and foreign currency exchange rate prevailing at the end of the reporting period.

24.4 Capital management

For the purposes of the company's capital management, capital includes issued capital and all other equity reserves. The primary objective of the company's capital management is to maximize shareholder value. The company manages its capital structure and makes adjustments in the light of changes in economic environment and the requirements of the financial covenants.

The company monitors capital using gearing ratio, which is net debt (total debt less cash and cash equivalents) divided by total capital plus net debt.

(₹ in Lacs)

		As at	As at
Particulars	Refer note	March 31, 2025	March 31, 2024
Total borrowings	12	25,600.66	33,229.45
Less: Cash and cash equivalents	8	25.70	2.30
Net Debt (A)		25,574.96	33,227.15
Total Equity (B)	10,11	117,481.76	89,698.65
Total Equity and Net Debt (C = A + B)		143,056.72	122,925.80
Gearing ratio		17.88%	27.03%

In order to achieve this overall objective, the Company's capital management, amongst other things, aims to ensure that it meets financial covenants attached to the interest-bearing loans and borrowings that define capital structure requirements. Breaches in meeting the financial covenants would permit the bank to immediately call loans and borrowings. There have been no breaches in the financial covenants of any interest-bearing loans and borrowing in the current period.

No changes were made in the objectives, policies or processes for managing capital during the year ended March 31, 2025 and March 31,2024

25 Earnings per share

Profit attributable to equity shareholders of the company Weighted average number of equity shares (No.) Basic and Diluted earning per share (in ₹)

March 31, 2025	March 31, 2024
(₹ in Lacs)	(₹ in Lacs)
27,779.28	20,296.14
135,050,000	135,050,000
20.57	15.03

26 Capital commitments & other commitment

Capital commitments

(₹ in Lacs)

Particulars	March 31, 2025	March 31, 2024
Estimated amount of contracts (net of advances) remaining to be executed on capital account and not	1.614.01	723.93
provided for	.,	, 23133

27 Contingent liabilities not provided for

Based on the information available with the Company, there is no contingent liability at year ended March 31, 2025 (March 31, 2024: NIL).

28 Segment information

The Company is primarily engaged in the business of dredging services. The entire business has been considered as a single segment, as determined by chief operating decision maker, in terms of Ind AS - 108 on Segment Reporting. There being no business outside India, the entire business has been considered as single geographic segment.

29 Disclosures as required by Ind AS - 19 Employee Benefits

(a) The company has recognised, in the Statement of profit and loss for the current year, an amount of ₹ 10.10 lacs (previous year ₹ 10.06 lacs) as expenses under the following defined contribution plan.

(₹ in Lacs)

Contribution to	2024-25	2023-24
Provident fund	10.10	10.06
Superannuation fund	-	-
Total	10.10	10.06

Notes to Financial statements for the year ended March 31, 2025



(b) The company has a defined gratuity plan and is governed by the Payment of Gratuity Act, 1972. Under the Act every employee who has completed at least five year of service is entitled to gratuity benefits on departure at 15 days salary (last drawn salary) for each completed year of service.

The following tables summarise the component of the net benefits expense recognised in the statement of profit and loss.

a)Changes in present value of the defined benefit obligation are as follows:

(₹ in Lacs)

Particulars	March 31, 2025	March 31, 2024
Present value of the defined benefit obligation at the beginning of the year	46.49	34.75
Current service cost	3.97	4.50
Past Service Cost		
Interest cost	3.34	3.32
Re-measurement (or Actuarial) (gain) / loss arising from:		
- change in demographic assumptions	(4.95)	1.54
- change in financial assumptions	1.53	(0.82)
- experience variance	(0.41)	2.66
Benefits paid	(11.10)	(8.85)
Liabilities transfer Out	-	(10.67)
Liabilities transfer In	-	20.06
Present value of the defined benefit obligation at the end of the year	38.87	46.49

b) Net asset/(liability) recognised in the balance sheet

(₹ in Lacs)

Contribution to	March 31, 2025	March 31, 2024
Present value of the defined benefit obligation at the end of the year	38.87	46.49
Fair value of plan assets at the end of the year		-
Amount recognised in the balance sheet	(38.87)	(46.49)
Net (liability)/asset - Current	9.49	(0.13)
Net (liability)/asset - Non-current	29.39	(46.36)

c) Expense recognised in the statement of profit and loss for the year

(₹ in Lacs)

Particulars	March 31, 2025	March 31, 2024
Current service cost	3.97	4.50
Interest cost on benefit obligation	3.34	3.32
Total Expense included in employee benefits expense	7.31	7.82

d) Recognised in the other comprehensive income for the year

(₹ in Lacs)

Particulars	March 31, 2025	March 31, 2024
Actuarial (gain)/losses arising from		
- change in demographic assumptions	(4.95)	1.54
- change in financial assumptions	1.53	(0.82)
- experience variance	(0.41)	2.66
Return on plan assets, excluding amount recognised in net interest expense	-	-
Recognised in other comprehensive income	(3.83)	3.38

e) Maturity profile of Defined Benefit Obligation

Particulars	March 31, 2025	March 31, 2024
Weighted average duration (based on discounted cashflows)	3 years	13 years

(₹ in Lacs)

Expected Cash flows over the future periods (Value on undiscounted basis)	March 31, 2025	March 31, 2024
1 year	9.49	0.13
2 to 5 years	25.08	0.85
6 to 10 years	13.14	17.35
More than 10 years	4.12	103.39

f) Sensitivity Analysis

The sensitivity analysis below have been determined based on reasonably possible changes of the assumptions occurring at the end of the reporting period, while holding all other assumptions constant.

Quantitative sensitivity analysis for significant assumption is as below

Increase/(decrease) on present value of defined benefits obligation at the end of the year.

Particulars	March 3	March 31, 2025		31, 2024
Assumptions	Discour	Discount rate Discount rate		ınt rate
Sensitivity level	1% Increase	1% Decrease	1% Increase	1% Decrease
Impact on defined benefit obligations	(₹ in Lacs)	(₹ in Lacs)	(₹ in Lacs)	(₹ in Lacs)
Impact on defined defient doingdtions	(1.40)	1.50	(5.39)	6.22

Particulars	March 3	March 31, 2025		31, 2024
Assumptions	Salary Gro	Salary Growth rate		owth rate
Sensitivity level	1% Increase	1% Decrease	1% Increase	1% Decrease
Impact on defined benefit obligations	(₹ in Lacs)	(₹ in Lacs)	(₹ in Lacs)	(₹ in Lacs)
Impact on defined benefit obligations	1.47	(1.40)	6.11	(5.40)

Notes to Financial statements for the year ended March 31, 2025



Particulars	March 31, 2025		March 31, 2024	
Assumptions	Attrition rate		Attrition rate	
Sensitivity level	50% Increase of attrition rate	50% Decrease of attrition rate	50% Increase of attrition rate	50% Decrease of attrition rate
Impact on defined benefit obligations	(₹ in Lacs)	(₹ in Lacs)	(₹ in Lacs)	(₹ in Lacs)
Impact on defined benefit obligations	(1.06)	1.66	-	-

Particulars	March 3	March 31, 2025		March 31, 2024	
Assumptions	Mortali	Mortality rate		Mortality rate	
Sensitivity level	10% Increase of mortality rate	10% Decrease of mortality rate	10% Increase of mortality rate	10% Decrease of mortality rate	
Impact on defined benefit obligations	(₹ in Lacs)	(₹ in Lacs)	(₹ in Lacs)	(₹ in Lacs)	
Impact on defined benefit doligations	(0.00)	0.00	(0.01)	0.01	

g)The principle assumptions used in determining gratuity obligations are as follows:

Particulars	March 31, 2025 March 31, 2024
Discount rate	6.90% 7.20%
Rate of escalation in salary (per annum)	8.00%
Mortality	As per table of As per table of
	sample mortality sample mortality from
	from India Assured India Assured Lives
	Lives Mortality Mortality (2012-14)
	(2012-14)
Attrition rate - Equal & Above Service of 5 Years	25.00% 0.00%

The estimates of future salary increases, considered in actuarial valuation, take account of inflation, seniority, promotion and other relevant factors, such as supply and demand in the employment market.

30 Related Parties Disclosures

Particulars	Name of Company	
Parent Company	Adani Ports and Special Economic Zone Limited	
Subsidiary Companies	Poseidon Leasing IFSC Limited	
Entities over which	Adani Bunkering Private Limited	
(i) Key Management Personnel and their relatives &	Adani Institute for Education and Research	
(ii) entities having significant influence over the Company have	Adani Foundation	
control or are under significant influence through voting	Ambuja Shipping Services Limited	
powers.	ACC Limited	
	Adani Infra (India) Limited	
	Adani Estate Management Private Limited	
	Adani Power Limited	
	Adani University	
	Adani Skill Development Center (Trust)	
	Adani Enterprises Limited	
	DC Development Noida Limited	
	Ambuja Cements Limited	
	Adani Hazira Port Limited	
	The Dhamra Port Company Limited	
	Adani Petronet (Dahej) Port Limited	
	Adani Hospitals Mundra Private Limited	
	Marine Infrastructure Developer Private Limited	
	Adani Yangon International Terminal Company Limited (upto 31.05.2023)	
	Adani Kandla Bulk Terminal Private Limited	
Fellow Subsidiaries	Gopalpur Ports Limited (W.e.f. 11.10.2024)	
	Dighi Port Limited	
	Karaikal Port Private Limited	
	Colombo West International Terminal (Private) Limited	
	Adani Logistics Services Private Limited	
	Savi Jana Sea Foods Private Limited	
	Adani Gangavaram Port Limited	
	Adani Krishnapatnam Port Limited	
	Capt. Unmesh Abhyankar - Managing Director	
	Capt. Sansarchandra Chaube - Director (Upto w.e.f. 24.04.2024)	
	Mr. Gagan Pal Singh Diwan (Appointed w.e.f. 12.04.2024)	
	Dr. Chitra Bhatnagar - Director	
Key Managerial Personnel	Ms. Bharati Dave - Company Secretary	
	Mr. Kirtikumar Lakhani - Chief Financial Officer (Appointed w.e.f. 24.04.2024 & Upto w.e.f. 15.09.2024)	
	Mr. Satish Malani, Chief Financial Officer (Appointed w.e.f. 17.10.2024)	
	Mr. Ajay Nyati - Chief Financial Officer (Upto w.e.f. 15.04.2024)	

Notes to Financial statements for the year ended March 31, 2025



Terms and conditions of transactions with related parties

Outstanding balances of related parties at the year-end are unsecured and settlement occurs in cash. There have been no guarantees provided or received for any related party receivables or payables. For the year ended March 31, 2025, the Company has not recorded any impairment of receivables relating to amounts owed by related parties. This assessment is undertaken each financial year through examining the financial position of the related party and the market in which the related party operates.

Notes:

(i)The names of the related parties and nature of the relationships where control exists are disclosed irrespective of whether or not there have been transactions between the related parties. For others, the names and the nature of relationships is disclosed only when the transactions are entered into by the Company with the related parties during the existence of the related party relationship.

Aggregate of transactions for the year ended with these parties have been given below.

Particulars	Relationship	Name of Related Party	March 31, 2025	March 31, 2024
Purchase of Spares and	Parent Company	Adani Ports and Special Economic Zone		
consumables, Power & Fuel		Limited	-	0.33
	Other Entity*	Mundra LPG Terminal Private Limited	-	2.91
		Adani Bunkering Private Limited	5,020.07	5,271.65
Rendering of services (including reimbursement of	Parent Company	Adani Ports and Special Economic Zone Limited	9,114.54	13,359.57
expenses)	Fellow Subsidiary	The Dhamra Port Company Limited	14,973.25	13,760.27
		Adani Hazira Port Limited	4,789.94	4,087.49
		Adani Petronet (Dahej) Port Limited	295.68	-
		Adani Krishnapatnam Port Company		
		Limited	14,811.35	3,550.69
		Marine Infrastructure Developer Private Limited	857.03	490.32
		Adani Kandla Bulk Terminal Private		
		Limited	418.00	999.63
		Gopalpur Port Limited	300.00	-
		Karaikal Port Private Limited	1,548.62	2,066.38
		Adani Gangavaram Port Limited	450.00	-
		Colombo West International Terminal (Private) Limited	1,496.03	-
		Dighi Port Limited	-	97.03
	Other Entity*	Adani Foundation	762.00	479.35
		Adani Infra (India) Limited	2,531.46	-
Sale of Inventory	Parent Company	Adani Ports and Special Economic Zone Limited	195.74	-
Sale of Non Financial Assets	Parent Company	Adani Ports and Special Economic Zone Limited	360.81	-
Services Availed (including	Parent Company	Adani Ports and Special Economic Zone		
reimbursement of expenses)		Limited	1,323.89	121.33
	Fellow Subsidiary	Adani Logistics Services Private Limited	2.83	6.84
		Adani Hospitals Mundra Private Limited	1.70	1.41
	Other Entity*	Adani University	-	0.05
		Adani Power Limited	0.14	0.03
Loan Given	Fellow Subsidiary	Savi Jana Sea Foods Private Limited	-	400.00
Loan Received back		Savi Jana Sea Foods Private Limited	-	590.00
Loans Given	Parent Company	Adani Ports and Special Economic Zone	73,462.50	67,468.00
Loans Received back		Limited	45,119.99	46,149.76
Interest income			3,206.18	1,246.21
Sale of Non Financial Assets	Parent Company	Adani Ports and Special Economic Zone Limited	-	1,149.79
Interest income	Fellow Subsidiary	Savi Jana Sea Foods Private Limited	_	1.06
Rent Expesnes	Parent Company	Adani Ports and Special Economic Zone Limited	9.01	7.51
Donation	Fellow Subsidiary	Adani Skill Develpoment Centre	454.00	109.00
	Other Entity*	Adani Foundation	454.00	534.00
Compensation of Key Manageme	nt Personnel			
a) Short-term benefits			-	23.66
b) Post-employment benefits		Mr. Ajay Nyati	-	1.56
c) Other long-term benefits			-	-
a) Short-term benefits			31.98	-
b) Post-employment benefits		Mr. Kirtikumar Lakhani	13.19	-
c) Other long-term benefits			-	-
Sitting Fees		Dr. Chitra Bhatnagar	0.50	0.70

^{*} Entities over which (i) Key Management Personnel and their relatives & (ii) entities having significant influence over the Company have control or are under significant influence through voting powers.

Notes to Financial statements for the year ended March 31, 2025 $\,$



Balances with these parties have been given below.

Particulars	Particulars Relationship Name of Related Party		March 31, 2025	March 31, 2024
Trade Payable (including provisions)	Parent Company	Adani Ports and Special Economic Zone Limited	139.27	108.66
	Fellow Subsidiary	Adani Logistics Services Private Limited	-	1.35
		Adani Hazira Port Limited	-	3.07
		Adani Hospitals Mundra Private Limited	0.58	0.19
	Other Entity*	Adani Bunkering Private Limited	518.53	553.12
		Adani Infra (India) Limited	0.01	
		Adani Power Limited	0.01	-
		DC Development Noida Limited		
			0.01	-
		Ambuja Shipping Services Limited	-	12.14
Trade receivable	Parent Company	Adani Ports and Special Economic Zone Limited	3,826.46	3,652.55
	Fellow Subsidiary	The Dhamra Port Company Limited	1,778.34	3,280.47
		Adani Hazira Port Limited	-	411.14
		Marine Infrastructure Developer Private Limited	643.36	-
		Adani Kandla Bulk Terminal Private Limited	486.97	754.49
		Adani Krishnapatnam Port Limited	2,374.16	1,197.34
		Karaikal Port Private Limited	1,201.04	1,248.62
		Dighi Port Limited	-	112.55
	Other Entity*	Adani Infra (India) Limited	2,936.50	-
Other Financial & Non-Financial	Parent Company	Adani Ports and Special Economic Zone		
Assets		Limited	3,044.93	1,227.52
Loans	Parent Company	Adani Ports and Special Economic Zone Limited	57,648.37	29,305.86
Outstanding Corporate Guarantee	Parent Company	Adani Ports and Special Economic Zone Limited	EUR 29.31 mn	EUR 32.29mn

Managing Director and Company secretary of the company are in the employment with other group companies and are paid remuneration by the respective group companies.

31 Information required to be furnished as per Section 22 of the Micro, Small and Medium Enterprises Development Act, 2006 (MSMED Act) and Schedule III of the Companies Act, 2013 for the year ended March 31, 2025. This information has been determined to the extent such parties have been identified on the basis of information available with the Company.

(₹ in Lacs)

Sr. No.	Particulars	March 31, 2025	March 31, 2024
1	Principal amount and interest due thereon remaining unpaid to any supplier as at the end of		
	each accounting year.		
	Principal	91.15	101.10
	Interest	Nil	Nil
2	The amount of interest paid by the buyer in terms of section 16, of the Micro Small and		
	Medium Enterprise Development Act, 2006 along with the amounts of the payment made to		
	the supplier beyond the appointed day during each accounting year.		
		Nil	Nil
3	The amount of interest due and payable for the period of delay in making payment (which		
	have been paid but beyond the appointed day during the year) but without adding the		
	interest specified under Micro Small and Medium Enterprise Development Act, 2006.		
		Nil	Nil
4	The amount of interest accrued and remaining unpaid at the end of each accounting year.		
		Nil	Nil
5	The amount of further interest remaining due and payable even in the succeeding years		
	until such date when the interest dues as above are actually paid to the small enterprise for		
	the purpose of disallowance as a deductible expenditure under section 23 of MSMED Act		
	2006.	Nil	Nil

Notes to Financial statements for the year ended March 31, 2025



32 Unhedged foreign currency exposure

The details of foreign currency exposures those are not hedged by a derivative instrument or otherwise are as under:

		As at March 31, 2025 As at Mar			ch 31, 2024
Nature	Currency	Amount Foreign Currency		Amount	Foreign Currency
		(₹ in Lacs)	In Actuals (In Millions)	(₹ in Lacs)	In Actuals (In Millions)
Foreign currency loan	EUR	26,668.41	28.96	34,703.59	38.61
Trade Payables & Other Current	EUR	0.00	0.03	346.98	0.39
Liabilities	USD	0.00	0.07	-	-
Interest accrued but not due	EUR	324.10	0.35	607.11	0.68

Closing rates as at March 31, 2025:

Closing rates as at March 31, 2024:

INR / EURO = 92.09000 INR / USD = 85.47500 INR / EURO = 89.87750 INR / USD = 83.40500

33 Ratios to be disclosed

Particulars	Items included in numerator and denominator	Ratio as at 31st March, 2025	Ratio as at 31st March, 2024	% Variance	Reason for variance
(a) Current Ratio	Current Assets / Current Liabilities	1.66	2.23	(25.61%)	Due to decrease in Trade Receivable and increase in other financial assets
(b) Debt-Equity Ratio	Total Debt / Shareholder's Equity	0.22	0.37	(41.18%)	Due to payment of borrowings and profit during the year
(c) Debt Service Coverage Ratio	Earnings available for debt service (PAT + Interest cost + Foreign Exchange Loss or (Gain) (net) + Depreciation) / Debt Service (Interest cost & lease payments + repayment of non current debt made during the period excluding refinanced loans))	3.77	2.92	28.79%	Due to increase in operational profit.
(d) Return on Equity Ratio	<u>Net Profit after Taxes</u> Average Shareholder's Equity	26.82%	25.51%	5.11%	Not Applicable
(e) Trade Receivables turnover ratio	Revenue from operations / Average Trade Receivables	3.58	2.69	33.38%	Due to reduction of revenue from operations
(f) Trade payables turnover ratio	Operating exp & Other expense / Average Trade Payable	8.66	9.58	(9.61%)	Not Applicable
(g) Net capital turnover ratio	Revenue from Operation Working Capital	4.70	3.12	50.73%	Due to increase in net working capital and decrease in revenue from operations
(h) Net profit ratio	Profit after Tax Revenue from Operations	48.36%	41.24%	17.27%	Not Applicable
(i) Return on Capital employed	Earnings before Interest and Taxes / Average Capital Employed (Tangible Networth+Total Debt)	22.51%	19.17%	17.44%	Not Applicable

34 Investment in equity instruments:

The company had formed subsidiary and acquired 25,00,000 equity shares having face value of Rs. 10 each in Poseidon Leasing IFSC Limited on 8th Feb, 2024 for which consideration is yet to be paid.

Closure Process:

The company is currently in the process of closing its subsidiary, Poseidon Leasing IFSC Limited.

35 Standard Issued but not effective disclosure/Recent Pronouncements :

As at the date of issue of financial statements, there are no new standards or amendments which have been notified by the MCA but not yet adopted by the Company. Hence, the disclosure is not applicable.

36 The Code on wages, 2019 and Code of Social Security, 2020 ("the code") relating to employee compensation and post-employment benefits that received presidential assent and related rules thereof for quantifying the financial impact have not been notified. The Company will assess the impact of Codes when the rules are notified and will record any related impact in the period Codes become effective.

Notes to Financial statements for the year ended March 31, 2025



37 The Company uses an accounting software for maintaining its books of account which has a feature of recording audit trail (edit log) facility and the same has operated throughout the year for all relevant transactions recorded in the accounting software except the audit trail feature is enabled, for certain direct changes to SAP application and its underlying HANA database when using certain privileged / administrative access rights by authorised users where the process is started during the year and stabilised from March 17, 2025. Further, there is no instance of audit trail feature being tampered with in respect of the accounting software where such feature is enabled.

Additionally, the audit trail has been preserved by the Company as per the statutory requirements for record retention.

38 Statutory Information

- (i) The Company does not have any benami property, where any proceeding has been initiated or pending against the Company for holding any benami
- (ii) The company does not have any working capital facility availed from banks or financial institutions and hence it is not required to file Quarterly returns or statements of current assets with banks or financial institutions.
- (iii) The Company has not advanced or loaned or invested funds to any other person(s) or entity(ies), including foreign entities (Intermediaries) with the understanding that the Intermediary shall:
- (a) directly or indirectly lend or invest in other persons or entities identified in any manner whatsoever by or on behalf of the Company (Ultimate Beneficiaries) or
- (b) provide any guarantee, security or the like to or on behalf of the Ultimate Beneficiaries.
- (iv) The Company has not received any fund from any person(s) or entity(ies), including foreign entities (Funding Party) with the understanding (whether recorded in writing or otherwise) that the Company shall:
- (a) directly or indirectly lend or invest in other persons or entities identified in any manner whatsoever by or on behalf of the Funding Party (Ultimate Beneficiaries) or
- (b) provide any guarantee, security or the like to or on behalf of the Ultimate Beneficiaries
- (v) Based on the information available with the Company, there are no transactions with struck off companies.
- 39 The Composite Scheme of Arrangement among Savi Jana Sea Foods Private Limited (Transferor Company) and Adani Harbour Services Limited (Transferee Company/Demerged Company) and Shanti Sagar International Dredging Limited (Resulting Company) and their respective shareholders and creditors under Sections 230 to 232 read with other applicable provisions of the Companies Act, 2013 and the rules framed thereunder("the Act") has been pronounced by the Hon'ble National Company Law Tribunal (NCLT) on 27.03.2025. As certain inadvertent errors/ accidental slips were noted by the Applicants in the order dated 27.03.2025, Interlocutory Application has been filed with NCLT for rectification/ modification of the order dated 27.03.2025. The Applicants on the receipt of the certified copy of the order from NLCT, will take necessary action for implementation of the order including for filing of Form INC-28. Pending receipt of the final order from NCLT, no financial adjustments have been made in the current statements.

40 Approval of financial statements

The financial statements were approved for issue by the board of directors on 21 April, 2025.

The accompanying notes form an integral part of financials statements

As per our report of even date. For Chirag R Shah and Associates Firm Registration No.: 118791W

Chartered Accountants

For and on behalf of Board of Directors of Shanti Sagar International Dredging Limited

Virang Mehta

Partner

Membership No. 161759

Capt. Unmesh Abhyankar [Managing Director]

DIN: 03040812

Gaganpal Singh [Director] DIN: 10590542

Satish Malani

[Chief Financial Officer]

Bharati Ketan Dave [Company Secretary]

Place: Ahmedabad Date: April 21, 2025 Place: Ahmedabad Date: April 21, 2025