

Ref No: APSEZL/SECT/2021-22/28

May 25, 2021

BSE Limited National Stock Exchange of India Limited

Floor 25, P J Towers, Exchange Plaza, Bandra Kurla Complex, Dalal Street.

Mumbai – 400 001 Bandra (E), Mumbai – 400 051

Scrip Code: 532921 Scrip Code: ADANIPORTS

Sub: Clarification on Intimation of Analysts / Institutional Investor Meeting

Dear Sir.

In continuation to our letter dated May 24, 2021, we would like to inform that due to typo error, in the said intimation it has been mentioned that interaction with Analysts/ Institutional Investors with the Company scheduled to be held during November, 2020 instead of May /June, 2021 are as under:

Date of Meeting	Type of meeting	Mode
25.05.2021	Webinar – Hosted by Citi Bank	Video
10.06.2021	HSBC Conference – HK	Conference
17.06.2021	Jefferies Conference	/Audio Call

Note: Dates are subject to changes due to exigencies on the part of investors/company.

In view of above, we request to kindly take note of the above inadvertent typo error.

Thanking you,

Yours faithfully,

For Adani Ports and Special Economic Zone Limited

Kamlesh Bhagia

Company Secretary

Adani Ports and Special Economic Zone Ltd Adani Corporate House, Shantigram, Nr. Vaishno Devi Circle, S. G. Highway,

Khodiyar, Ahmedabad - 382421 CIN: L63090GJ1998PLC034182

Gujarat, India



Ref No: APSEZL/SECT/2021-22/27

May 24, 2021

BSE Limited National Stock Exchange of India Limited

Floor 25, P J Towers, Exchange Plaza,

Bandra Kurla Complex, Dalal Street.

Mumbai – 400 001 Bandra (E), Mumbai – 400 051

Scrip Code: 532921 Scrip Code: ADANIPORTS

Sub: Intimation of Analysts / Institutional Investor Meeting

Dear Sir,

Pursuant to Regulation 30 of the SEBI (Listing Obligations and Disclosure Requirements) Regulations, 2015, the detail of interaction with Analysts/ Institutional Investors with the Company scheduled to be held during November, 2020 are as under:

Date of Meeting	Type of meeting	Mode
25.05.2021	Webinar – Hosted by Citi Bank	Video
10.06.2021	HSBC Conference – HK	Conference
17.06.2021	Jefferies Conference	/Audio Call

Note: Dates are subject to changes due to exigencies on the part of investors/company.

The Investors presentation to be deliberated at the Conference/ Investor call is enclosed herewith and also being upload on our website.

Kindly take the same on your record.

Thanking you,

Yours faithfully,

For Adani Ports and Special Economic Zone Limited

AHMEDARAD

Kamlesh Bhagia

Company Secretary

Tel +91 79 2656 5555 Fax +91 79 2555 5500 info@adani.com www.adaniports.com



Adani Ports and SEZ Limited

Investor Presentation

May, 2021

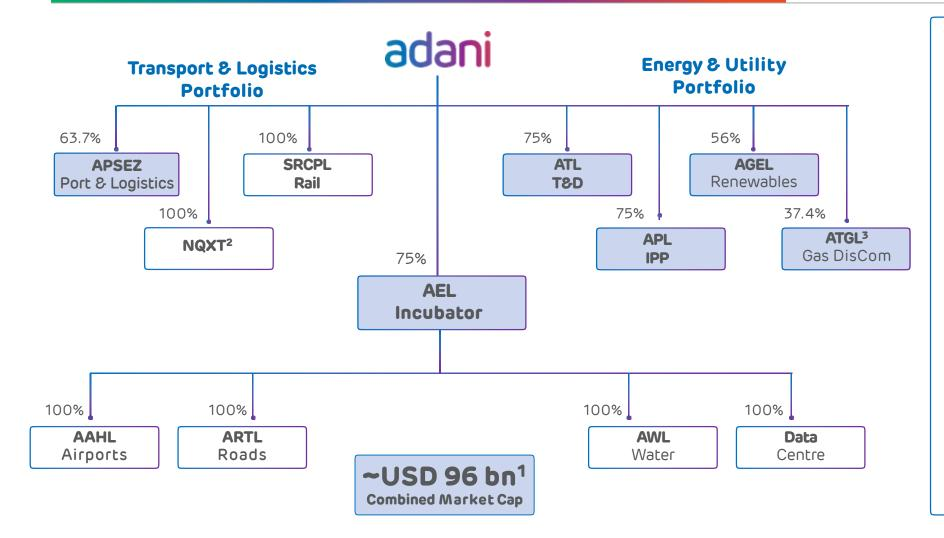
Contents



- A Group Profile
- Transformational Journey of APSEZ
- Company Profile
- Finance Policy
- **■** ESG

Adani Group: A world class infrastructure & utility portfolio





Adani

- Marked shift from B2B to B2C businesses -
 - ATGL Gas distribution network to serve key geographies across India
 - AEML Electricity distribution network that powers the financial capital of India
 - Adani Airports To operate, manage and develop eight airports in the country
- Locked in Growth
 - Transport & Logistics -Airports and Roads
 - Energy & Utility –
 Water and
 Data Centre (to from a
 JV with EdgeConneX)

Opportunity identification, development and beneficiation is intrinsic to diversification and growth of the group.

^{1.} As on April 30, 2021, USD/INR - 74 | Note - Percentages denote promoter holding

^{2.} NQXT - North Queensland Export Terminal | Light blue color represent public traded listed verticals

^{3.} ATGL - Adani Total Gas Ltd

Adani Group: Decades long track record of industry best growth rates across sectors



adani Industry

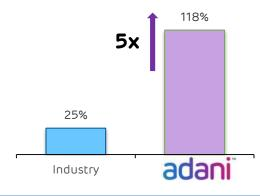
2014	972 MT	113 MT
2021	1,246 MT	247 MT



Highest Margin among Peers globally EBITDA margin: 70%1,2 Next best peer margin: 55%

APSEZ

Renewable Capacity (GW)

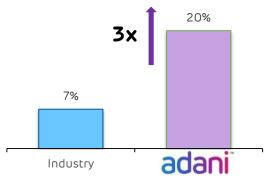


2016	46 GW	0.3 GW	
2021	140 GW ⁹	14.8 GW ⁶	



7.1022
Worlds largest
developer
EBITDA margin: 91% ^{1,4}
Among the best in Industry

Transmission Network (ckm)



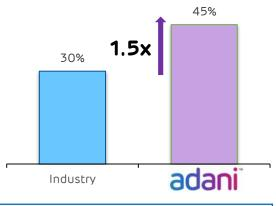
2016	320,000 ckm	6,950 ckm	
2021	441,821 ckm	17,276 ckm	



Highest availability among Peers EBITDA margin: 92%^{1,3,5}

Next best peer margin: 89%

CGD7 (GAs8 covered)



2015		62 GAs	6 GAs
	2021	228 GAs	38 GAs



India's Largest private CGD business EBITDA margin: 41%¹ Among the best in industry

Transformative model driving scale, growth and free cashflow

Adani Group: Repeatable, robust & proven transformative model of investment



Phase

Development



Operations



Post Operations

Capital Mgmt

Activity

Site acquisition

· Concessions and

Site Development

Engineering & design

Sourcing & quality

levels

Construction

• Life cycle O&M planning

plan

Asset Management

Operation

capital structure of the asset

 Viability analysis Strategic value

intelligence

Origination

• Analysis & market

 Investment case development

- Equity & debt funding at project

 Operational phase funding consistent with asset life

Redesigning the

India's Largest Commercial Port Performance (at Mundra) Highest Margin among Peers

Longest Private HVDC Line in Asia (Mundra - Mohindergarh)

regulatory agreements

Highest line availability

648 MW Ultra Mega Solar Power Plant (at Kamuthi, Tamil Nadu)

Constructed and Commissioned in nine months

Energy Network Operation Center (ENOC) enables centralized continuous monitoring of solar and wind plants across India on a single cloud based platform

In FY21 issued a USD 750 mn international bond with seven year maturity at APSEZ

AGEL's issuance of \$1.35Bn revolving project finance facility will fully fund its entire project pipeline

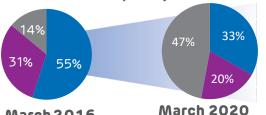
All listed entities maintain liquidity cover of 1.2x- 2x as a matter of policy.











March 2016

PSU
 Pvt. Banks
 Bonds

APSEZ: A transport utility with string of ports and integrated logistics network



String of Ports

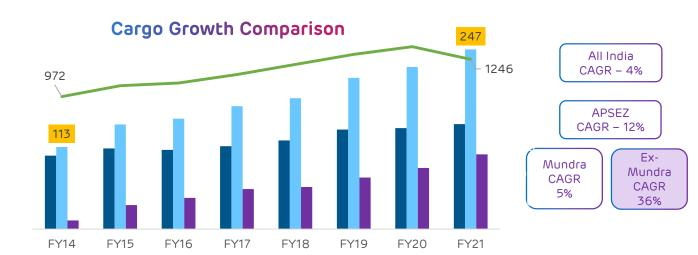
- Twelve Ports ~500 MMT of augmented capacity.
- Setting benchmark in turnaround time across industry.
- Single window service & excellence in operations resulting in world's best port EBITDA margin ~70%

Logistics Platform

- Hinterland reach of >90%
- Achieving East and West Coast Parity
- Multi pronged growth in logistics business to amplify end mile connectivity.
- Embedded ESG Framework for securing value.

Achieving East Coast - West Coast Parity





——All India (IPA)

APSEZ ex-Mundra

Consistent gain market share and grew at 3x of market, led by Non-Mundra Ports CAGR of 36%

APSEZ: Transformational journey



Industry

- 3x growth compared to market achieved without dilution in equity.
- Driving efficiency through mechanization at large scale.
- Growing responsibly with a sustainable approach.
- Integrated logistics solution to customers through a single window mechanism.

Business

- From a single port single commodity to an integrated logistics platform.
- Strategic partnerships to unlock value.
- 90% of economic hinterland coverage.
- Business transformation from a port operator to transport and logistics utility.

MSO

- Digitization of the platform through technology solutions (e.g. remote operating nerve center)
- In sourced operations (e.g. in house dredging and marine operations) leading to efficiency and cost reduction.
- Out performed market by providing best in class efficiency - TAT of Mundra is better by 3x that of its peers (1)

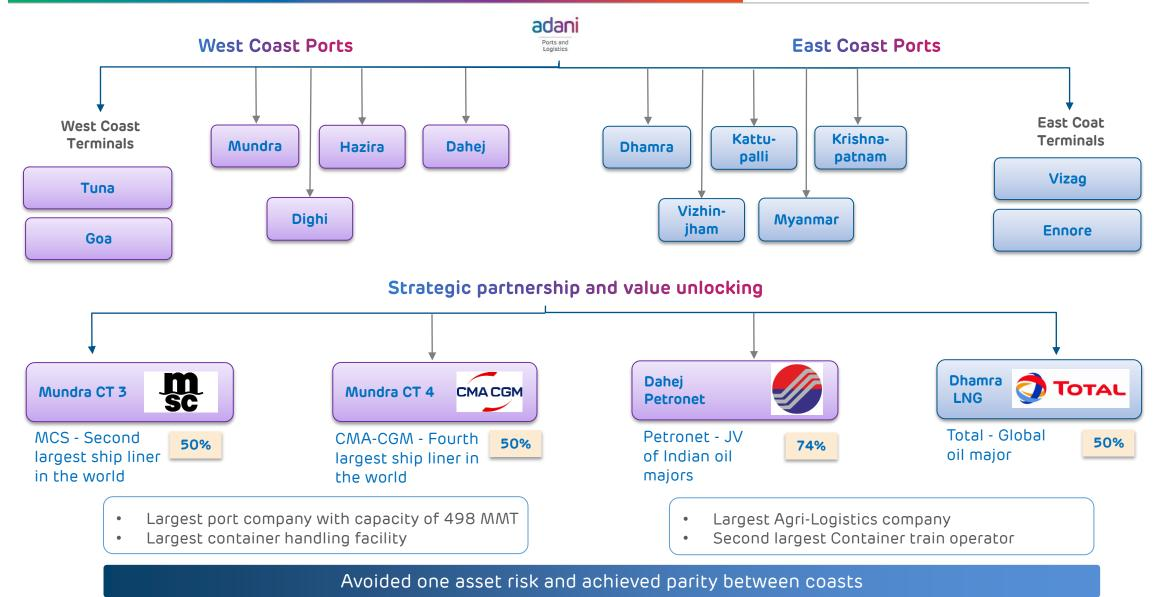
ESG

- Formation of Corporate Responsibility committee
- Risk management through application of COSO⁽²⁾ principles
- Independent board
- Disclosures as per CDP, TCFD and SBTi.
- Achieving COP21 targets by 2025

Double digit CAGR in cargo volume in last ten years and 36% CAGR of non Mundra ports in last seven years

APSEZ: Strategic partnerships with global majors driving value





APSEZ: Growth journey



History of Growth

Volume (MMT) CAGR 10%



Revenue (INR Bn) CAGR 10%



EBITDA (INR Bn) CAGR 11%



Growth Drivers

- Diversification of cargo cargo like LNG/LPG.
- Serving developing industrial hinterland, provides ample growth opportunities.
- Rapidly increasing footprint of integrated logistics, expected to have high growth to compliment port business.
- New Geopolitical, economic scenario and as a back up plan for China provides immense opportunity for our port development & SEZ business.
- Partnerships and user driven Capex to fuel growth in port led development.
- Newer ports like Dhamra, Kattupalli & KPCL to mature and increase returns. Consolidated ROCE to reach 20%+.
- Acquisitions of Krishnapatnam and Dighi to be transformational, will provide access to new customer and increase hinterland coverage to 90%.
- Strategic partnerships like Total in LNG/LPG business and MSC & CMA-CGM in container business to provide investment impetus.

APSEZ: Finance policy



Consistent investment grade rating

- Since FY16, capped at sovereign.
- Earnings growth and free cash flow generation to fortify coverages.

Reduce Cost of Capital

- Progressive reduction in cost of debt.
- Timely and quality disclosure and active guidance policy to increase predictability.

Shift towards long term financing and profile

- 94% of debt is long term (compared to 74% in FY16).
- Elongating maturity profile.

Robust capital allocation policy

- Economic value add enshrined into all capital deployment.
- Pre tax project IRR of >16%.
- Rationalization of assets for improving ROCE.

FX risk management- Natural Hedge

- Natural hedge flows from having a portion of balance sheet in USD terms.
- Debt mix FX 70% and INR 30%.

Optimized Capital Structure

- Desired level: to maintain Net Debt/EBITDA 3.0x - 3.5x.
 Currently at 3.3x.
- Shareholder's return policy targeting 20% to 25% of earnings.

APSEZ: Financial discipline and prudent policy creates value



Capital Management

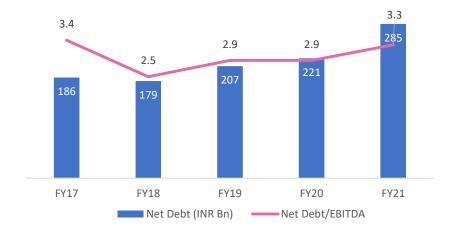
- Investment Grade rated since FY16
- Improve leverage ratio (from 3.4x to 3.3x)
- Incremental earnings deployed for growth (EBIDTA CAGR of 11%)

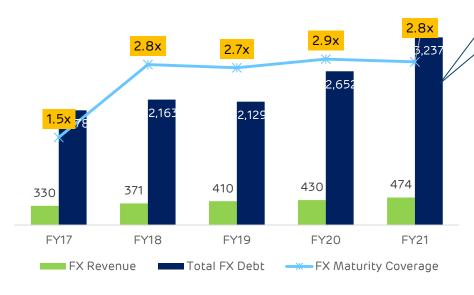
Forex denominated long term debt

- Strategy based on underlying FX earnings
- FX revenue as a percentage of FX debt continues to be stable
- Exponential increase in FX earnings to FX debt service coverage

Capital Allocation

- New projects Pre-tax project IRR of 16%
- ROCE to be higher than cost of capital



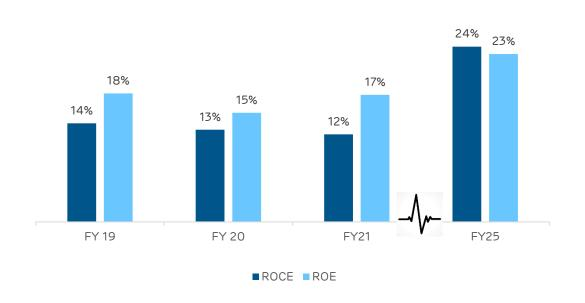


Absolute net debt and FX debt obligation consistent with net debt to EBITDA

APSEZ: Focus on improving ROCE



Growth Journey



- Recent acquisitions of Dhamra, Kattupalli and Krishnaptnam to generate higher ROCE due to higher capacity utilization and constantly improving operational efficiency.
- Return ratio will continue to be best amongst peers.
- Life cycle returns to ensure higher ROCE in future years in line with EBITDA ramp up.



APSEZ: ESG philosophy



Environment

- ➤ Adherence to global environment guidelines like CDP Climate Change and Water Security, SBTi; Supporter of TCFD, Member of UNGC and IUCN, Signatory to IBBI
- ➤ All ports and ICDs are certified with Integrated Management System (ISO 9001, 14001 & 45001), 5 ports with Energy Management System (ISO 50001) and 3 ports with security management system for supply chain (ISO 28000).

Social

- ➤ Focus on Employee/ Contractor Worker's Safety
 - ➤ Safety trainings 348453 hours in FY21
 - ➤ Local procurement is 97% in FY21 in FY21
- ➤ Low Employee Turnover 3% in FY21

Governance

- > APSEZ has board independence at listed company level
- ➤ Rigorous audit process followed Regular assurance by third part conducted as per GRI standards across all subsidiaries
- > Related party transactions policy Strict Implementation of the policy

APSEZ: Climate strategy



Climate **Awareness**

Climate Readiness

Climate Alignment

Optimizing Carbon Intensity

- Carbon foot-printing and disclosure
- Improving Carbon Efficiency
- Approaching Carbon Neutrality
- Supporting low carbon economy
- Increase Renewable Energy share
- Promote low carbon technology
- Use of Solar rooftop & wind energy
- Afforestation and Conservation

Resource and Bio-diversity

- Energy Management
- Optimizing Input Consumption
- Approaching Water Neutrality
- Leaving +ive Impact on Bio-diversity

Waste Management

- Waste Reduction (5R*)
- Circular Economy
- Zero Waste to Landfill
- Optimize Energy Loses

Reduce freshwater withdrawal

- Reuse, recycle & replenish water
 - Water neutrality
 - Land use management

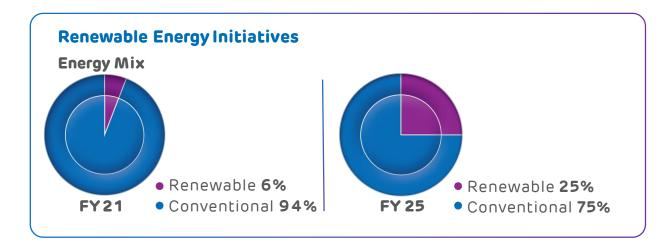
- Material Recovery Facility
- Biogas Plant (Waste to Energy)
- Organic Waste Converter
- Reduce waste outcome

- Water Neutrality and alliance for water stewardship certification
- Research & Development and Innovation for low carbon technology.
- Biodiversity Management & Conservation.
- ESG disclosures sustainability assessment platform of DJSI-S&P Adhering to disclosure in CDP,
- Becoming TCFD Supporter and signatory to SBTi.

Business and future investment aligned to sustainable growth with focus on preserving environment

Case: Carbon Footprint Reduction and Waste Management





Integrated Waste Management

Waste Management through 5R Principle (Reduce, Reuse, Reprocess, Recycle, Recover)



E-RTG	Conversion of D-RTG to E-RTG		
Conveyor Belt	Replaced mechanical operation of coal shifting with conveyor belt		
LED	Replaced conventional lighting system with energy efficient LEDs		
5XL Trailer	Fuel consumption for steel coil handling activity reduced by 50%		
Shore Power	Providing shore power to tug and dredger operations		
Fuel Shift	Pilot project of LNG driven ITVs has been successfully tested		
R&D	Pilot project on battery driven tug is in progress		

Initiatives

- Material Recovery Facility
- Biogas Plant (Waste to Energy)
- Organic Waste Converter
- Oil-water separator facility

Achievements

- Zero Waste to Landfill certification
- Biogas generation 30 m³/day
- 1MTD manure production
- Waste Co-processing by Cement Industry

APSEZ: Social Up-liftment Fisherman Community FY21





Education

Free Education -

3000 students

Utthan Program -

5700 students

subsidized quality education

3200 students

Bi-cycle Support -

300 students



Community Health

Treatment through MHCUs -

69,000 patients

Rural clinics & wellness center -

28,000 patients

Treatment in Camps –

22,000 patients

Adani Hospital Mundra –

21,000 OPD+ IPD



Sustainable Livelihood

Livestock Programme -

6800 families

Leverage from Govt. schemes

1576 widow, PWD, elder

Women Empowerment -

275 women in IGA

Home Biogas -

117 families



Community Infrastructure

Road Infra Support -

16000 beneficiaries

Drinking water facilities -

9600 beneficiaries

Community Hall, busstand-

2900 beneficiaries

Approach Road Restoration -

3678 fisherfolk

Shed Construction -

1750 beneficiaries

High Mast Light Support -

1600 beneficiaries

APSEZ: Outlook FY22



Volume

❖ In the range of 310 MMT - 320 MMT (includes 10 MMT of Gangavaram port from Q4 FY22) a growth of 29%

Revenue

- Consolidated revenue expected to be around Rs.16,000 cr. Rs.16,800 cr., a growth 34%
- Port revenue to be around Rs.13,000 cr. Rs.14,000 cr., a growth of 30%
- Logistics revenue to be around Rs.1,400 cr. Rs.1,500 cr., growth of 57%
- SEZ and Port led development revenue to be around Rs.600 cr.

EBITDA

- Consolidated EBITDA expected to be around Rs.10,200 cr. Rs.10,700 cr., a growth of 33%
- ❖ Port EBITDA margin to be around 71% 71.5%., an improvement of 150 bps.

Capex

Capex to be around Rs.3,100 cr. – Rs.3,500 cr. (Port Rs.2,300 cr. – Rs.2500 cr., Logistics Rs.800 cr – Rs.1,000 cr., and incl. maintenance Capex of around Rs.500 cr.)

Cash Flow

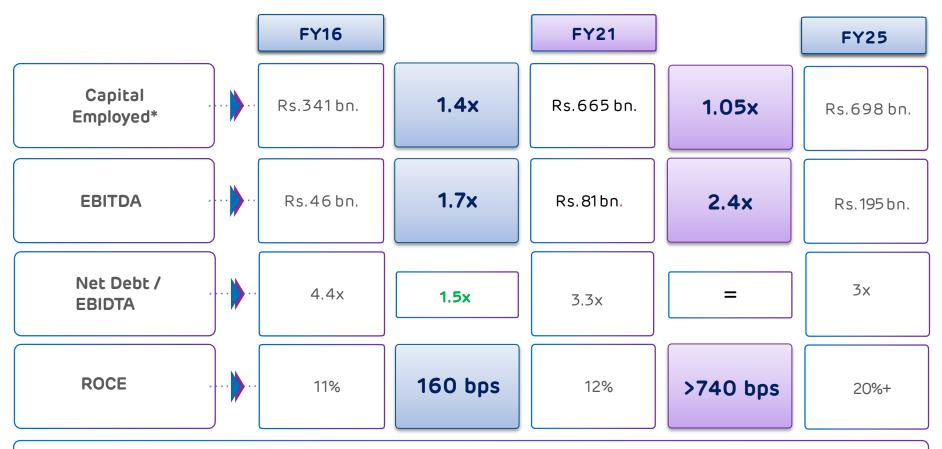
Free cash from operations (after adjusting for working capital changes, Capex and net interest cost) to be around ~Rs.5,500 cr. – Rs.6,000 cr.

Dividend and Net Debt to EBITDA

- Board has proposed 20% of PAT as dividend in line with dividend distribution and shareholders return policy
- ❖ Expected to be in our target range of 3 times − 3.5 times.

APSEZ: Immense value creation





- Capital employed remains constand while EBIDTA improves 2.5x
- EBITDA to double in 5 years with minimal further investment.
- Net debt to EBIDTA to be at similar level in-spite Due to incremental EBIDTA
- Improved asset utilization & maturing of greenfield/ acquisition to deliver 700 bps improvement in ROCE.

APSEZ: Investment opportunity



- Strong sponsorship of Adani Group.
- Transport utility which encapsulates entire gamut of supply chain with 25% market share and 90% of hinterland coverage in India.
- Diversification of cargo mix, coasts and customer base de-risks our portfolio from concentration and volatility.
- Future ready by adopting automation and cutting edge technology for a sustainable and environment friendly growth.
- Historical growth and robust fundamentals ensures sustained cash flow generation and high liquidity.
- Disciplined capital management ensures maintenance of credit quality while balancing funding for growth and returns to stakeholders.
- Governance framework backed by a formal assurance program.
- Cargo throughput to reach 500 MMT by FY25, a CAGR of 17%.

APSEZ : Medium Term Growth Targets

~25%
All India Market
Share

~14%
Revenue CAGR

~14%
EBITDA CAGR

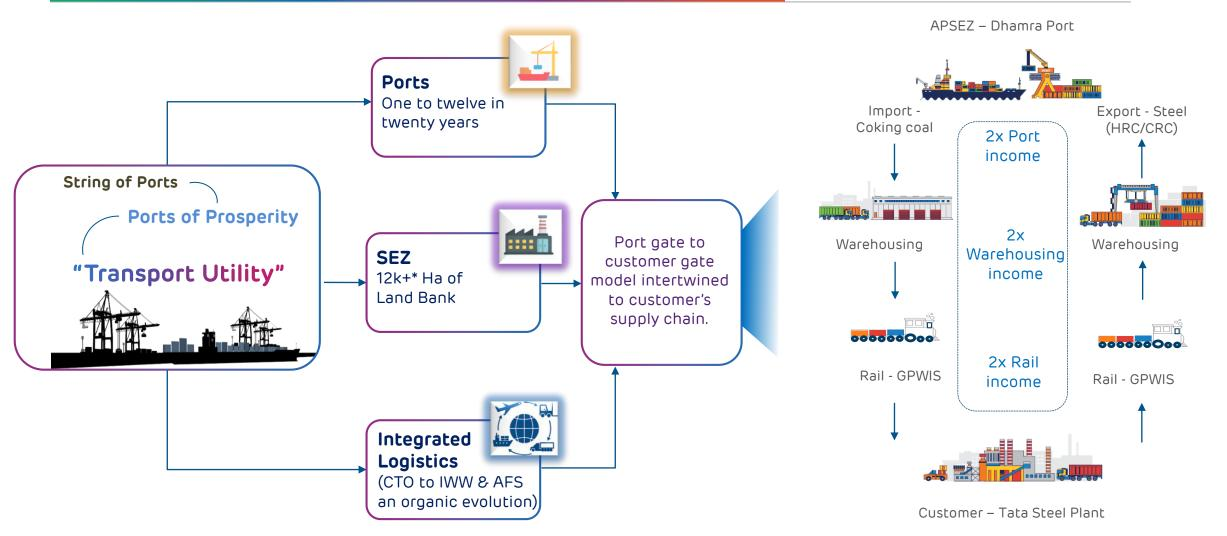
20%+

A unique investment opportunity which provides scale, growth and free cash flow concomitantly



APSEZ: Largest private transport utility

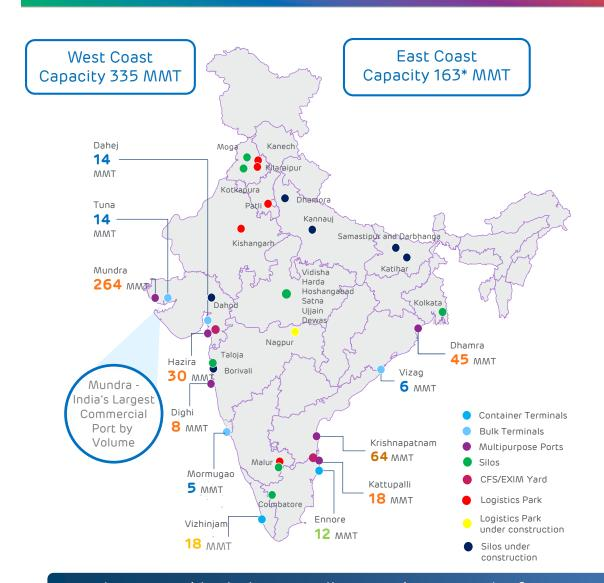





An integrated approach through Ports, SEZ and Logistics enables presence across value chain

APSEZ: Largest network of ports







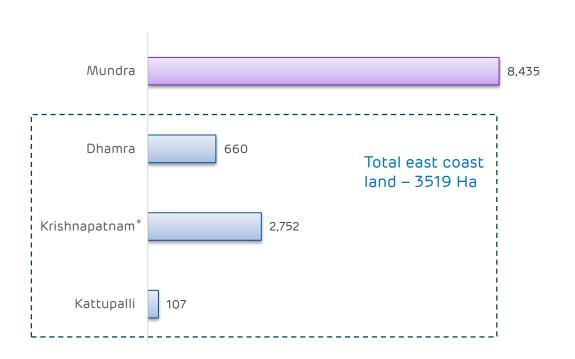
Integrated logistics compliments the network of port to serve customers throughout the vast hinterland of India

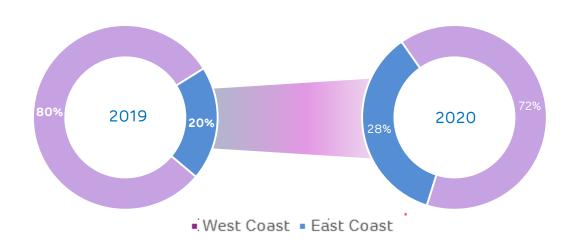




Developing Industrial Clusters

Achieving East Coast - West Coast Parity





Value creation in SEZ & port development strategy

- Total land bank of ~12k Ha.
- Bringing customer inside Port gate.
- Twin advantage of availability of large contiguous land and multi modal connectivity as created by ports.
 - Entrenching into customer's supply chain and create a high interface.

* Additional land under acquisition





Rating Agency	Rating/ Outlook		Remarks			
APSEZ International Ratin	APSEZ International Rating					
Fitch	BBB- / Negative		S&P has reaffirmed its rating as BBB-/Stable.			
Moody's	Baa3 / Negative		Due to revision of sovereign rating from stable to negative, Fitch & Moody's have revised their rating			
S&P	BBB- / Stable		outlook from stable to negative for APSEZ due to revision of sovereign rating.			
APSEZ Domestic Rating						
CARE	AA+ / Stable		Long Term Facility			
ICRA	AA+ ; A1+		Long Term Facility; Short Term Facility			
India Rating	AA+ / Stable ; A1+		Long Term Facility; Short Term Facility			
Subsidiary Rating						
CARE	AA+ (CE) ; Stable	Adani Agri Logistics Ltd	Rupee Term Loan Facility			
ICRA	AA+ (CE) ; Stable	Adani Hazira	Rupee Term Loan Facility			
India Rating	AA+ / Stable	Dhamra Port Company	Rupee Term Loan Facility			
Joint Venture Rating						
AITCPL (JV with MSC)						
Fitch	BBB- / Negative					
Moody's	Baa3 / Negative BBB- / Stable		Long Term USD Notes			
S&P						
Adani CMA (JV with CMA)						
India Rating	AA- / Positive	Adani CMA (JV with CMA)	Long Term Facilities			

APSEZ: Robust business & capital management, facilitates access to global markets



Company	Issue Size (USD Mn.)	Issue Date	Maturity Date	Coupon	Debt Structure	Rating
	650	Jul,19	24-Jul-2024	3.38%	Bullet	BBB- (S&P, Fitch) / Baa3 (Moody's)
	500	Jun,17	30-Jul-2027	4.00%	Bullet	BBB- (S&P, Fitch) / Baa3 (Moody's)
APSEZ	750	Aug,20	04-Aug-2027	4.20%	Bullet	BBB- (S&P, Fitch) / Baa3 (Moody's)
	750	Jun,19	3-Jul-2029	4.38%	Bullet	BBB- (S&P, Fitch) / Baa3 (Moody's)
	500	Jan,21	02-Feb-2031	3.10%	Bullet	BBB- (S&P, Fitch) / Baa3 (Moody's)
AICTPL	300	Dec, 20	16-Feb-2031	3.0%	Amortizing	BBB- (S&P, Fitch) / Baa3 (Moody's)

APSEZ: Leveraging technology on an enhanced service base



Automated
Workflow &
Data Based
Decision making

Automated & Integrated Workflow Platforms for Internal and External Stakeholders – providing visibility & data based decision making Design Bidding

Project
Management

Operations

Project
Closeout

Integrate

Data
Analytics &
Optimisation

Capturing Data and using the same for Performance Improvement

Ocean Shipping Schedule

Port Schedule

Port Arrival/ Departure Monitoring

Visualise Analyse

Weather Data

APSEZ Database

Navigation

CargoSmart'

Robust & Secure Technology Framework

Efficient, future ready, integrated, flexible, disruptive & secure IT & Technology Universe

CAPEX Planning & Optimisation

Cost Optimisation

Ops. Efficiency Improvement

Efficient Planning: Speed & Flexibility

Info-security

Visibility: Real time Data

Port Community System

Customer Centricity

Building best-in-class technology to attain higher efficiencies and deliver better customer experiences

Tracking

APSEZ: People - Building future ready organization





Leadership pipeline development

- Leadership readiness for new business and international expansion.
- Successor Identification, Development & Deployment.
- Mentor mentee, Takshashila, North-Star program.



Continuous Capability Development

- Focused training approach.
- People in sync with changing needs.
- Enhance culture of Collaboration
- Technology adaptable workforce
- Scalable organisation structure



Talent Management

- Create Opportunities for Internal Talent.
- Lateral requirement from IIM, IITs, and other premier institute of India.
- Readiness for integrating acquisitions & international expansion

Building APSEZ as a future ready organisation: Right People with Right Skills at Right Positions & Right Locations



Highlights for FY21

Operations

usiness

Growth

- Overhauled cost structure towards variable cost and focus on capacity utilization to demonstrate increase in port EBIDTA margin by 1%, from 69% to 70%.
- Focused capital allocation resulted in curtailing discretionary Capex, rigorous financial management improved working capital position, to increase free cash flow by 47% and improve liquidity.
- Uninterrupted customer centric services strengthened our relationship, resulting in market share gain of 4%.
- Strategy to have partnership with leading ship liners resulted in highest ever container volume of 7.2 mn TEUs & achieved a market share of 41%, a gain of 5%.
- Mundra port the largest commercial port in India, also became the largest container handling port in FY21 by surpassing JNPT, & achieved a market share of 32%, a gain of 5%.
- First full year of gas business at APSEZ resulted in handling 2.5 MMT of LPG and LNG.
- In logistics business, diversified portfolio by scaling up railway rolling stock through GPWIS, ventured into warehousing business by partnering with Flipkart, developing state of the art MMLPs and consolidation of railway track assets with annuity type income.

• Enhanced value for share holders through acquisition of Krishnapatanam port, Gangavaram port, and Dighi port at attractive valuations. A step towards our strategy to improve hinterland reach and east coast west coast parity.

- Second international foray through container terminal in Colombo port.
- "India's first private sector rail track company" by acquiring SRCPL to invest in strategic rail lines under PPP model.

Decisions taken in FY21 will set the foundation for the coming decade and help in achieving 500 MMT by FY25

APSEZ: Operational highlights - FY21





Cargo volume of 247 MMT

11% 🛊

Market share in cargo volume at 25%

4% 1

Container volume of 7.2 mn TEUs

16% 🛊

APSEZ's market share in container segment at 41%

5% 1

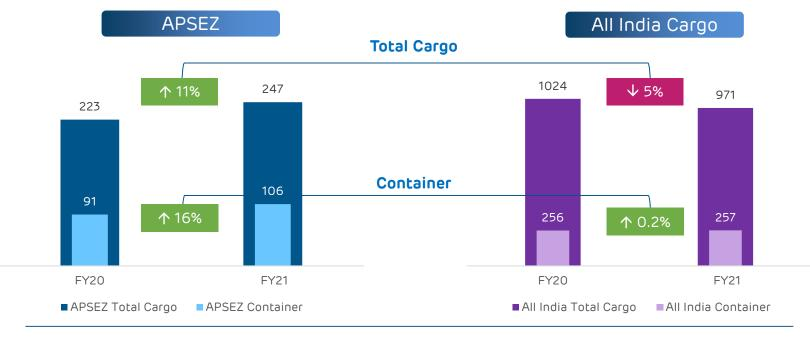
Operations

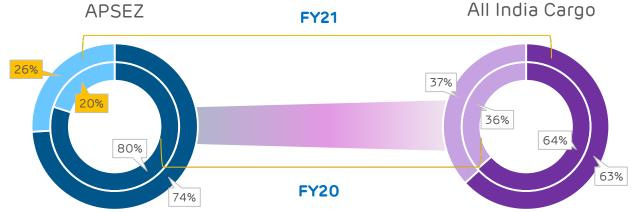
- Cargo volume increased by 11% due to growth in all types of cargo. Container grew by 16%, dry bulk by 9%, and liquid cargo (including crude) by 2%.
- Cargo mix continues to be balanced Dry 44%,
 Container 43% and Liquid cargo at 13%.
- Mundra port continues to be the largest commercial port, 23% ahead of the second largest port.
- Ten new container services added across Mundra, Hazira and Kattupalli will add 800,000 TEUs annually.

APSEZ: Cargo Volume FY21 - APSEZ vs. All India







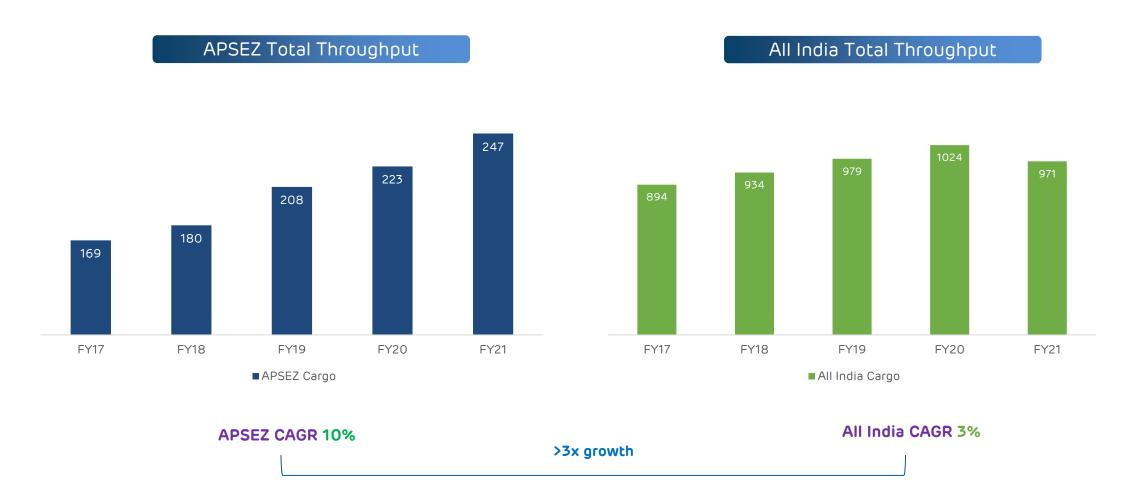


- APSEZ outperforms all India ports and gains market share by 4%.
- Cargo volume is higher compared to all India due to higher growth in container (16%) and Dry Bulk cargo (9%), enhanced capacity and higher cargo in east coast.
- Growth in container is on account of our strategy to partner with top ship liners of the world through our JVs
- Improving East coast west coast parity in-terms of cargo handling in line with all India east coast share.

Moving towards East Coast –West Coast Parity with huge scope for growth

APSEZ: Sequential cargo volume growth beats industry





Achieved a CAGR of 10% due to diversification, growth in east coast ports and improved market share by 6% point to 25%

APSEZ: Sequential container volume growth beats industry

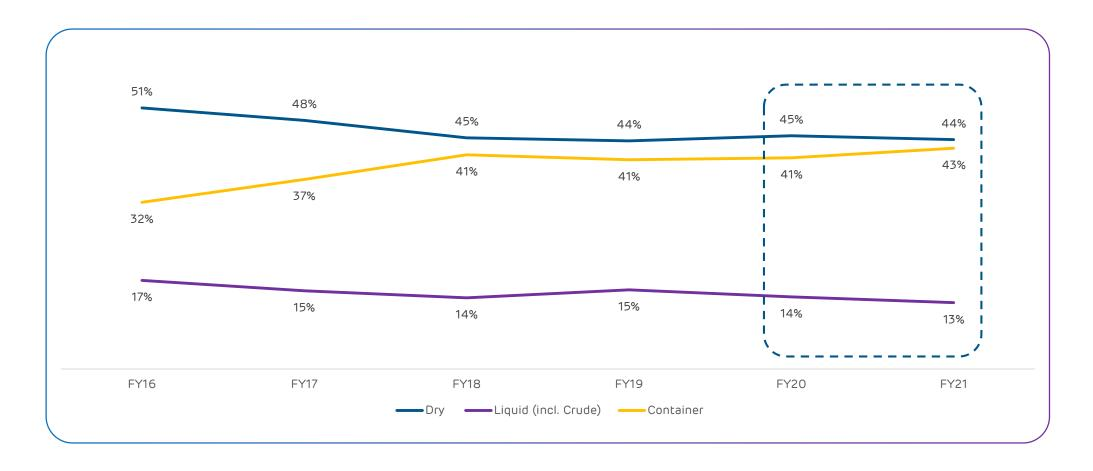




17% Growth on account of capacity addition and partnership with leading ship liners, improved market share by 10% points to 41%

APSEZ: Balanced cargo composition - FY21

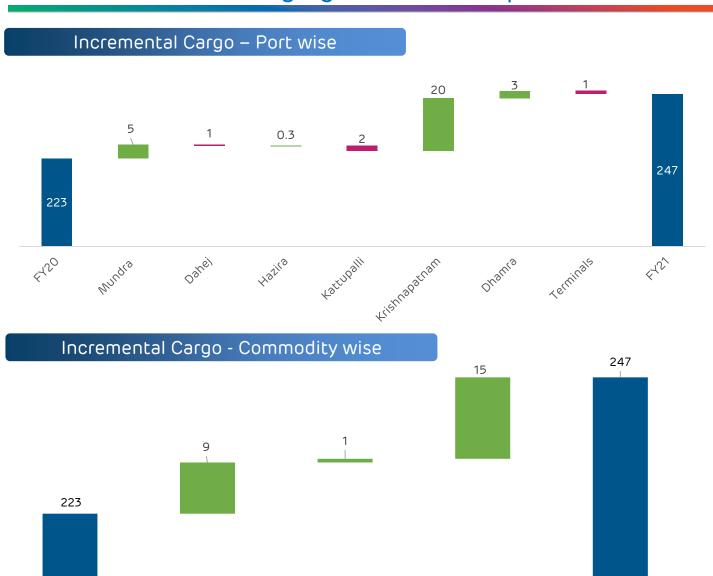




Strategy to handle all types of cargo contributing to increase in market share







Liquid

FY20

Dry

FY21

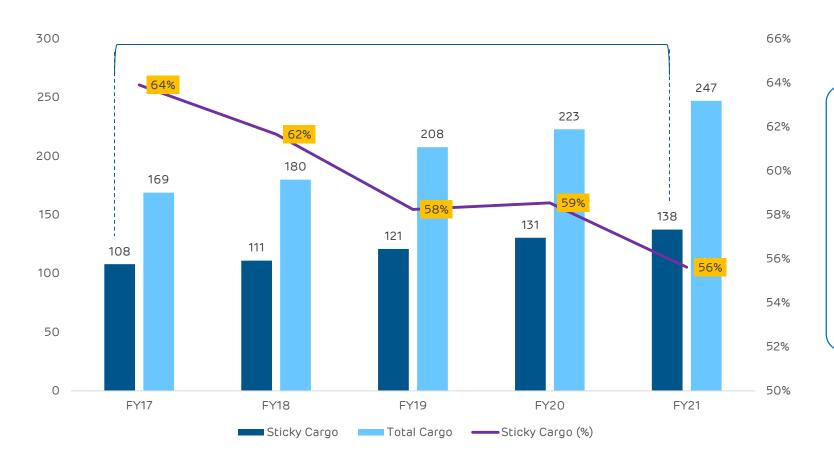
Container

- Mundra and Dhamra port grew by 4% and 9% respectively on account of higher container volume at Mundra (up 18%) and dry bulk (up 7%) at Dhamra port.
- All major commodity segments have shown positive growth
- Dry bulk registered a growth of 9%, which was led by fertilizers that grew by 35% and agri-products that grew by 67%.
- Container grew by 16% on account of :
 - Partnering with top ship liners through our JVs (CT3 – up 48%, CT4 - up 13%)
 - Addition of new capacity





Sticky Cargo Increases by 30 MMT, growth of 28%



- Constitutes ~56% of total cargo with a higher base in FY21,
- Sticky cargo grew at a CAGR of 6%
- 81% of sticky cargo at Mundra Port
- Container constitutes 55%, Dry 32% and liquid (including crude) 14% of total sticky cargo.



Financial Performance FY21

APSEZ: Financials highlights – FY21

Logistics

(YoY)

Operating revenue at Rs.12,550 cr.

6% 1

EBITDA* at Rs.8,063 cr.

7% 1

Port revenue at Rs.10,739 cr. Port EBITDA* at Rs.7,560 cr.

12% 1

15% 1

Port EBITDA margin at 70%

1% T

Logistics Revenue at Rs.958 cr.

Logistics EBITDA at Rs.226 cr.

1%

3%

PBT at Rs.6,292 cr.

PAT at Rs.5.049 cr.

48% **T**

33% 1

Free cash flow^a at Rs.5.800 cr. Net Debt to EBITDA^^

47% 1

3.3x

P&L (YoY)

- Port revenue and EBITDA grew on the back of 11% growth in cargo volume
- Revamping of cost structure & operational efficiency helped improve Port EBITDA margin by 1% to 70%
- EPS at Rs.24.58, a growth of 34%

EBITDA = Operating Revenue – Operating expenses (excludes forex gain and donation of Rs.80 cr.)

Balance Sheet & Cash Flow (YoY)

- Capex was in the guided range at Rs.1,954 cr.
- DSO# improved from 82 days to 69 days
- Average maturity of debt improved to ~6 years

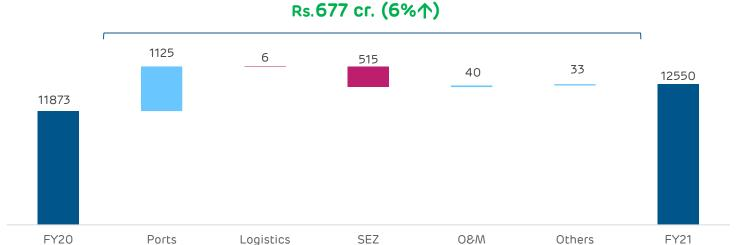
^Free cash flow = Cash flow from operations after adjusting for working capital changes, Capex and net interest cost

APSEZ: Consolidated financial performance - FY21



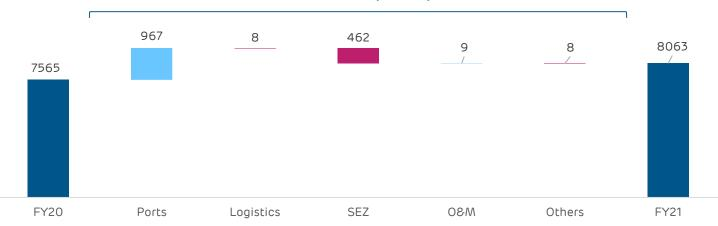
(YoY - Rs. in cr.)

Operating Revenue



Operating EBITDA*



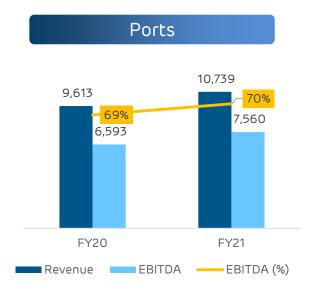


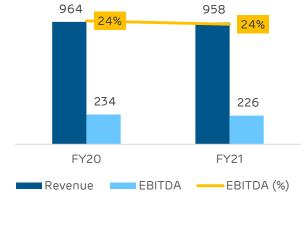
- Consolidated revenue increased due to 12% increase in Port revenue.
- Port revenue growth of Rs.1,125 cr. was on account of 11% growth in cargo.
- Port EBITDA growth is on account of 12% growth in revenue and due to savings in cost on account of operational efficiency and restructuring of cost.

APSEZ: Segment wise Operating Revenue & EBITDA* - FY21

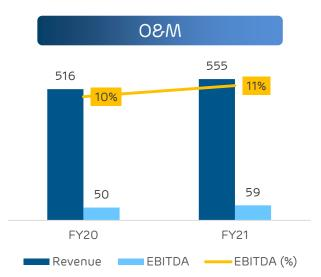


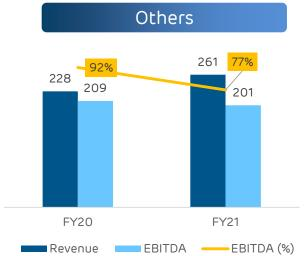






Logistics





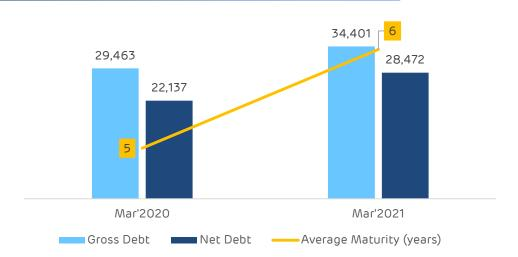
- Port revenue growth led by 11% growth in cargo volume.
- Port EBITDA growth was due to growth in cargo volume, change in cargo composition.
- Port margin expanded by 1% due to revamping of cost structure & operational efficiency.
- Decrease in logistics revenue and EBITDA due to decrease in rail and terminal volume.
- Logistics EBITDA margin maintained at 24% due to operational efficiency / strategy to reduce low margin business

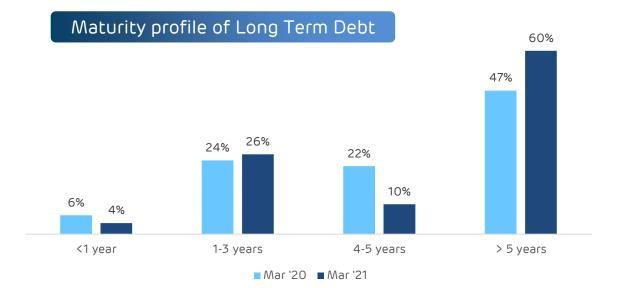
APSEZ: Debt profile - FY21

(YoY - Rs. in cr.)

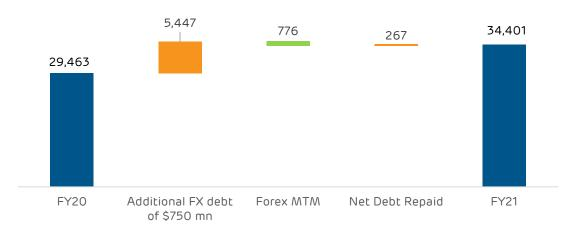


Gross Debt, Net Debt & Average Maturity





Gross Debt Movement

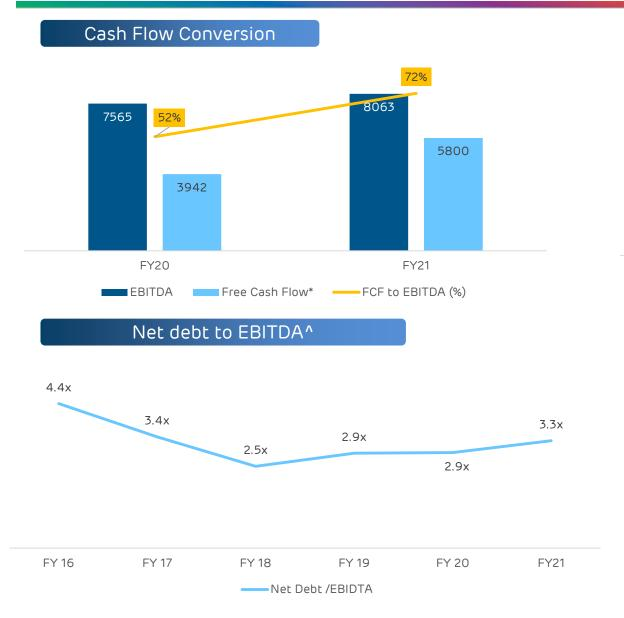


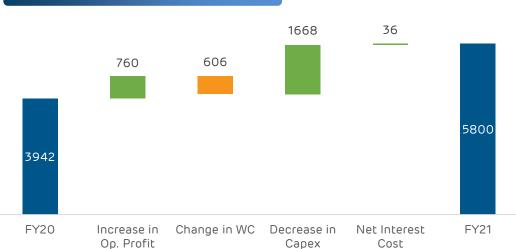
- Gross Debt increased on account of new issuance of USD bond of 750 mn (coupon of 4.2% and 7 year bullet maturity) for KPCL acquisition and Rupee bonds for Capex program.
- Average maturity of debt improved from 5.2 years to ~6
 years on account of refinancing of USD 500 mn bond
 (coupon of 3.1% and 10 year bullet maturity) of one year
 ahead of time.
- Average cost of borrowing has decreased from 6.9% to 6.7% due to new issuances and refinancing with lower coupons.

APSEZ: Strong operational performance improves FCF* in FY21



(YoY - Rs. in cr.)



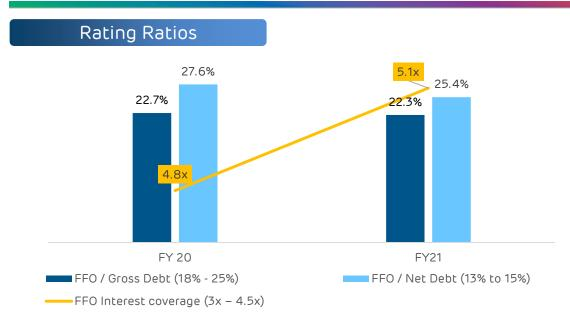


Free Cash Flow Movement

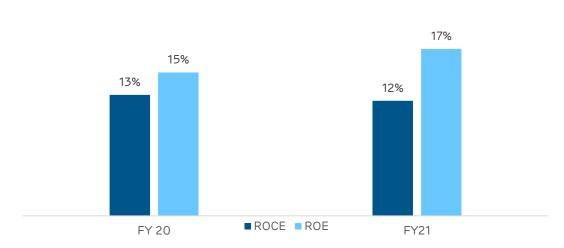
- Increase in free cash flow was on account of increase in operating profit, working capital improvement and reduction in Capex.
- FCF conversion was higher due to free cash generation and lower denominator
- Net debt to EBITDA* is with in the guided range at 3.3x. The increase is on account of use of cash for latest acquisitions.

APSEZ: Key ratios of FY21

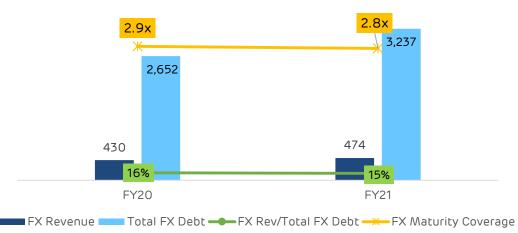








FX Revenue and Debt Maturity#, Coverage (In USD mn)



- All key rating ratios continue to be in the prescribed range.
- ROE improvement is on account of increase in PAT by 33%.
- Dollar denominated debt has increased to ~USD 3.2 bn. due to new USD bond issuance of USD 750 mn. for acquisition of KPCL.
- Total Revenue includes US\$ 474 mn of earnings in FX currency an increase of 10% over FY20. The growth is on account of higher share of FX earning cargo and addition of KPCL.



Environment Social & Governance and CSR FY21

Focus Areas

- Committed to reduce carbon emission and become carbon neutral by 2025.
- Efficient use of water and energy from cleaner sources
- Reduction of emission levels
- Zero tolerance for fatalities at ports

APSEZ: Myanmar Project



Current Project Status:

- APSEZ, in May 2019 announced its intent to set up a container terminal at Yangon, Myanmar and entered through a lease agreement with the democratically elected government.
- Total investment as of date USD 127 mn (including USD 90 mn for the upfront payment for land lease)
- The project provides employment to about 300-350 (direct and through sub-contract) at the site.
- The recent violence in Myanmar and the Military coup have resulted in uncertainty.
- United States had recently imposed sanctions on MEC. APSEZ has a zero-tolerance policy on sanctions and will ensure that there is no contravention of the US and other sanctions.

Our next steps:

- APSEZ is in discussion with US-based counsels "Morrison Foerster" to ensure compliance with the OFAC sanctions.
- APSEZ plans to proactively approach OFAC to ensure that it is not in violation of the sanctions.
- In a scenario wherein Myanmar is classified as a sanctioned country under the OFAC, or if OFAC opines that the project violate the current sanctions APSEZ plans to abandon the project and write down the investments.
- The write-down will not materially impact APSEZ, as it is equivalent to about 1.3% of the total assets.

APSEZ: ESG update FY21



FY21 Performance



Energy Intensity*

5 % ↑

160 GJ/Revenue

Water Intensity*

0.29 ML/Revenue



Emission Intensity*

3 % ↑

21 tCO2e/Revenue



Waste Management*

96%

Managed through 5R

Initiatives till date



Wind Energy # 6 MW



Solar Energy#

14 MW



Terrestrial Plantation

1.2 Million

Trees Planted



Mangrove

2889 Ha - Afforestation 2340 Ha - Conservation

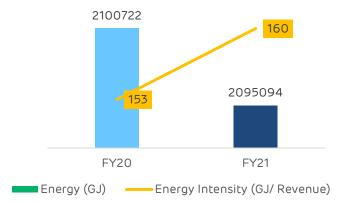
Current ESG Rating

- CDP Climate Change Score improved to "B-" from "C+" in 2019
- CDP Supplier engagement rating improved to "B" from "B-" in 2019
- CDP Obtained an initial Water Security Score "B", which is same as Asia regional average
- Sustainalytics ESG Risk Rating improved to "Low" from "Medium" in 2019
- MSCI ESG Rating 'CCC'

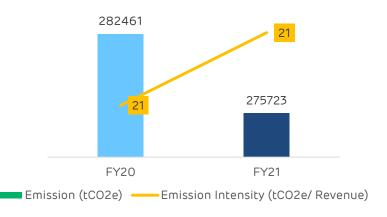
APSEZ: ESG performance FY21



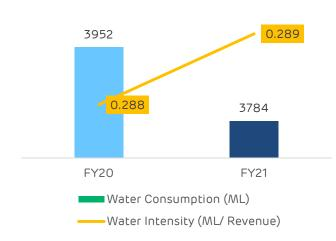




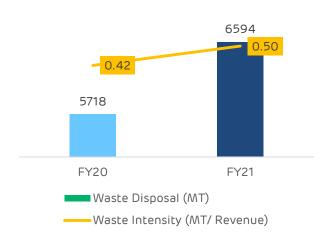
Emission Intensity



Water Intensity



Waste Intensity

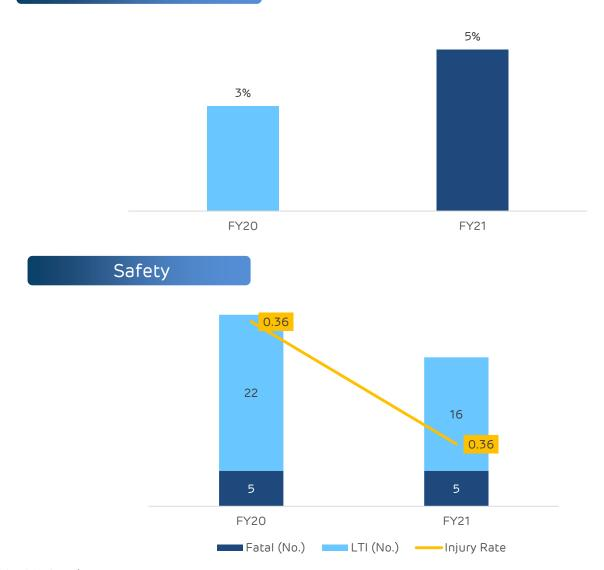


- Energy consumption reduced marginally during the period on account of cargo mix which consumes lower energy.
- However, energy intensity increased by 5% on account of lower divisor (revenue).
- Emission levels reduced due to higher use of renewable energy.
- However emission intensity increased as the divisor (revenue) decreased.
- Water consumption reduced by 4% during the period.
- Thus water intensity increased by 0.6% on account of change cargo mix.

APSEZ: ESG performance FY21



Renewable Energy Share




- RE share has increased by 200 bps to 5% of total energy consumed due to installation of additional RE capacity at Mundra.
- Ensured adherence to SOPs and safety protocols laid down to minimize and eliminate LTIs and injuries.
- Dedicated training programs and regular assurance programs ensures improvement and continuity of these results.

APSEZ: CSR activities enabling social transformation





Social Initiatives through Adani Foundation¹: Core Areas



Community Health

Sustainable Livelihood

Community Infrastructure

Inclusive Growth, Safety & Other Initiatives at APSEZ

- Hiring a diversified pool of talent with due representation of local population
- Inclusive growth of employees/ workers along with the organization
- **Ensuring safety and well-being** of employees/ workers
 - 348453 hours safety trainings arranged in FY21
- Barren/Non-cultivated land used for plants preventing impact on farmers' livelihood
- Land beneficiaries compensated at market determined rates

Disclaimer



Certain statements made in this presentation may not be based on historical information or facts and may be "forward-looking statements," including those relating to general business plans and strategy of Adani Ports and Special Economic Zone Limited ("APSEZL"), the future outlook and growth prospects, and future developments of the business and the competitive and regulatory environment, and statements which contain words or phrases such as 'will', 'expected to', etc., or similar expressions or variations of such expressions. Actual results may differ materially from these forward-looking statements due to a number of factors, including future changes or developments in their business, their competitive environment, their ability to implement their strategies and initiatives and respond to technological changes and political, economic, regulatory and social conditions in India. This presentation does not constitute a prospectus, offering circular or offering memorandum or an offer, or a solicitation of any offer, to purchase or sell, any shares and should not be considered as a recommendation that any investor should subscribe for or purchase any of APSEZL's shares. Neither this presentation nor any other documentation or information (or any part thereof) delivered or supplied under or in relation to the shares shall be deemed to constitute an offer of or an invitation by or on behalf of APSEZL.

APSEZL, as such, makes no representation or warranty, express or implied, as to, and does not accept any responsibility or liability with respect to, the fairness, accuracy, completeness or correctness of any information or opinions contained herein. The information contained in this presentation, unless otherwise specified is only current as of the date of this presentation. APSEZL assumes no responsibility to publicly amend, modify or revise any forward-looking statements, on the basis of any subsequent development, information or events, or otherwise. Unless otherwise stated in this document, the information contained herein is based on management information and estimates. The information contained herein is subject to change without notice and past performance is not indicative of future results. APSEZL may alter, modify or otherwise change in any manner the content of this presentation, without obligation to notify any person of such revision or changes.

No person is authorised to give any information or to make any representation not contained in and not consistent with this presentation and, if given or made, such information or representation must not be relied upon as having been authorised by or on behalf of APSEZL.

This presentation does not constitute an offer or invitation to purchase or subscribe for any securities in any jurisdiction, including the United States. No part of its should form the basis of or be relied upon in connection with any investment decision or any contract or commitment to purchase or subscribe for any securities. None of our securities may be offered or sold in the United States, without registration under the U.S. Securities Act of 1933, as amended, or pursuant to an exemption from registration therefrom.

Investor Relations Team: -

MR. D. BALASUBRAMANYAM

Group Head - Investor Relations

≥ d.balasubramanyam@adani.com

(+91 79 2555 9332

MR. SATYA PRAKASH MISHRA

Senior Manager - Investor Relations

≤ satyaprakash.mishra@adani.com

(2+91 79 2555 6016

MR. ATHARVATRE

Assistant Manager - Investor Relations

(+91 79 2555 7730