



Investor Presentation

NDR, USA & Canada September, 2019



APSEZ: Investment thesis

Leading Port Utility and Integrated Logistics company with pan-India footprint driven by customer centricity through technology and best in class talent, with sustainable parameters and governance practices.

Unique operating model with sustained high and diversified growth having low risk

Market leader in the fastest growing region across the globe with 60-70% hinterland presence

Benign regulatory environment with stable outlook

Assets with enhanced capacity utilization and operating leverage

One-point transport utility with integrated logistics

Emphasis on environment, sustainability and corporate governance

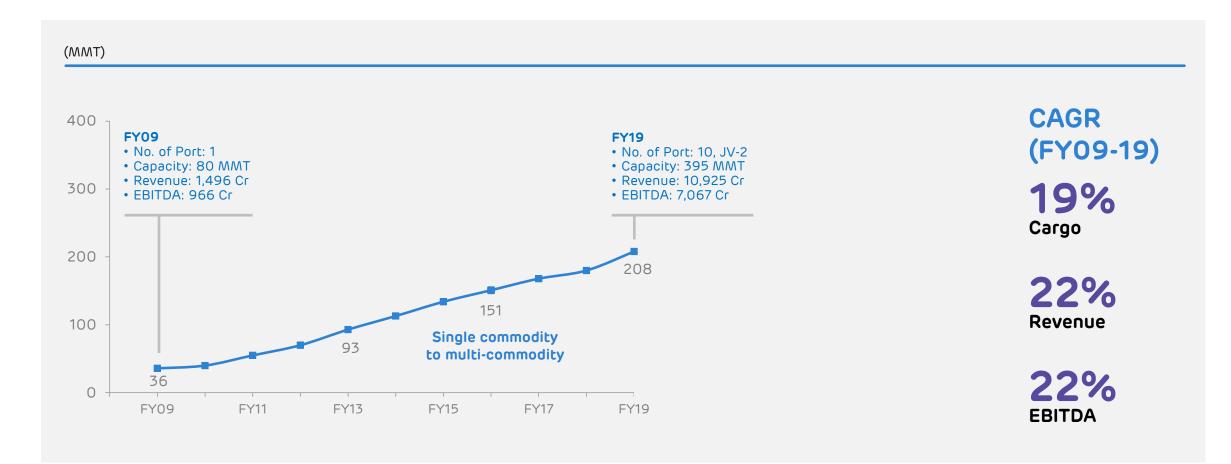
World-class technology and people

Sustained profitability and enhanced balance sheet strength



Growth with Goodness

APSEZ: Sustained high growth



APSEZ is among the top 5 fastest growing port players in the world

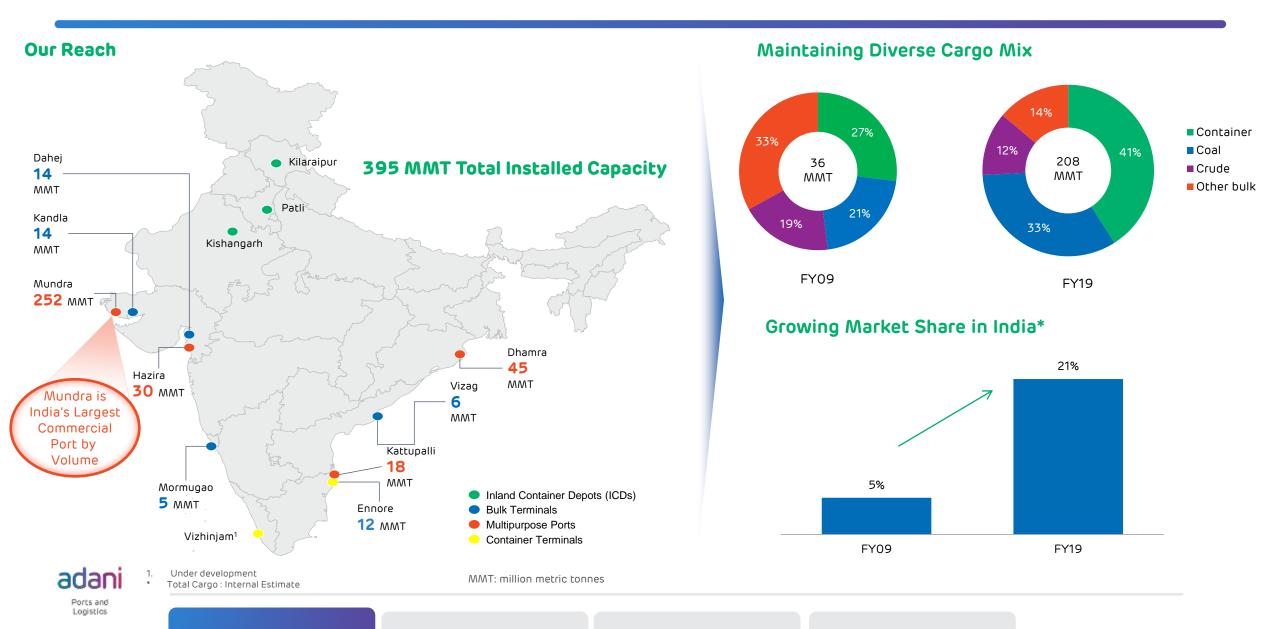
Growth with Goodness



3

Technology & People

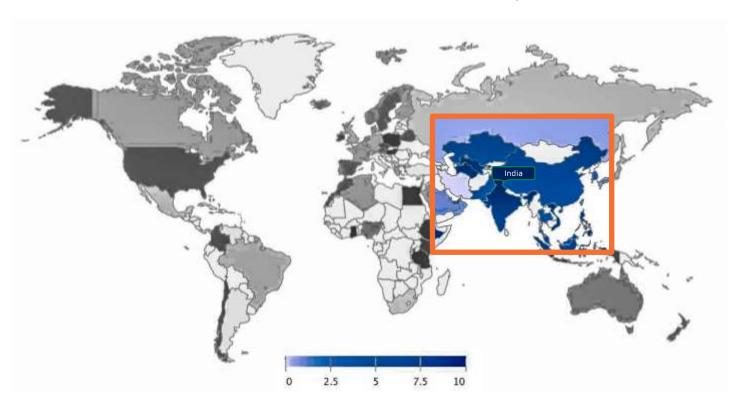
APSEZ: Market leader with diversified cargo mix



Investment Thesis Growth with Goodness Finance Strategy Technology & People

Our business hinterland will remain growth engine of the world

Global outlook for Gross Domestic Product Growth rates, 2018-2028



India to be a US\$ 5 trillion economy by 2025

INR 2.7 trillion

FY2019 nominal GDP

INR 2.5 trillion
Incremental GDP by FY2025

Notes: Colour ramp is based on GDP growth rates in 2019. Source: The Conference Board Economic Outlook 2019, July 2019 update.

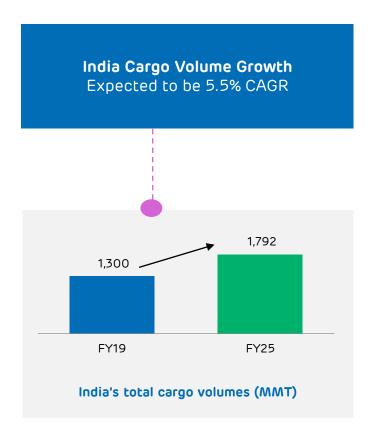


Note: Average real GDP projected for 2019-25 is 7.5% Average nominal GDP estimated at 11.6% USD-INR exchange rate is projected at 70

APSEZ: Benign regulatory environment with supportive India growth story







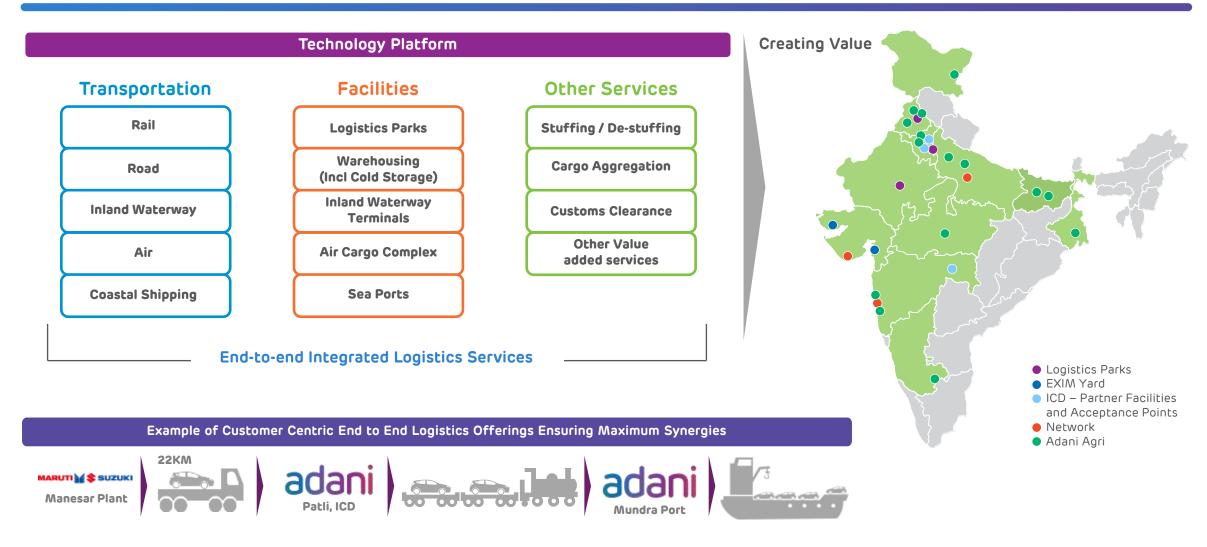
1. Source: OECD (2019), Trade in goods and services (indicator), Accessed on 18 June 2019



Well-placed to capture significant portion of the large and growing addressable market

Investment Thesis Growth with Goodness Finance Strategy Technology & People

Integrated logistics services to expand across the country





Substantial expansion of assets and service capabilities

Multi-modal Logistics Parks



From 4 to 15+

Rakes *



From 49 to 200+

Warehouses



From 0.4 Mn to 5 Mn Sq.Ft.

Silo Capacity



From 0.5 to 1.5 MMT

22%+
EBIDTA

New Business

Cold Storage



2 Mn Sq.Ft.

Air Cargo



50K MT

Inland Waterways



25 Barges

^{*} Rakes includes GPWIS, Container Trains & Auto Trains



APSEZ: Port based industrial development

Mundra

- Land bank:
 15,000 Ha.
 (For SEZ and Industrial Parks)
- Location Benefit:
 - Shortest logistics connectivity to the North & Western India
 - Well connected to all major global locations through sea
- Multi modal Connectivity through Port, Rail, Road & Air
- Fiscal Benefits of SEZ
- Target Industries:
 Chemicals, Ceramics, Heavy
 Engineering, Aerospace & Defence,
 Textiles and Electronics

Kattupalli

- Land acquisition is in progress
- Direct Rail & Road Connectivity to be developed
- Target Industries
 Chemicals, Petrochemicals, Auto components & Heavy engineering
- Phase I : 2021

Dhamra

- Land acquisition is in progress
- Attractive destination for mineralbased industries
- Target Industries: Chemicals, Pharma, Engineering, Auto components, Food Processing & Fertilizers
- Phase I: 2021



India's largest port based manufacturing hub in Mundra



APSEZ: Capital allocation based on harnessing existing capacities

| Port ⁽¹⁾ | Current State: FY19 | | Investment in key infrastructural projects | |
|---------------------|---------------------|----------------------------|---|--|
| | Installed Capacity | Utilisation ⁽²⁾ | Key identified infrastructure projects for capacity addition | |
| Mundra | 252 MMT | 137 MMT (55%) | Container terminal capacity – CT 2 and CT6 Liquid cargo storage tanks LPG and LNG | |
| Hazira | 30 MMT | 20 MMT (65%) | Rail linkage to Hazira port Liquid terminal Warehouse and open cargo storage yards | |
| Dhamra | 45 MMT | 21 MMT (46%) | New multipurpose cargo berth Doubling of railway line Container infrastructure LPG and LNG | |
| Kattupalli | 18 MMT | 9 MMT (51%) | Rail connectivity to Kattupalli portMultipurpose berth and liquid terminal Facility | |

Notes: (1) Does not include Dahej, Ennore, Tuna, Goa, Kandla and Vizag ports / terminals

(2) Actual cargo volumes in FY19, and percentage utilisation: calculated as actual volumes in FY19 / installed capacity



APSEZ: Capital allocation based on harnessing existing capacities

| Port ⁽¹⁾ | Current State: FY19 | | Investment in key infrastructural projects | |
|---------------------|--|----------------------------|--|--|
| | Installed Capacity | Utilisation ⁽²⁾ | Key identified infrastructure projects for capacity addition | |
| Vizhinjam | Under Construction | | Container transshipment hub | |
| Myanmar | Under Construction | | Phase I – 0.5 Mn Installed Capacity (expected cost of USD 220 – 230 Mn) Phase II – 0.3 Mn Installed Capacity (expected cost of USD 55 – 60 Mn) | |
| Logistics | 4 Logistic park/ICDs 49+ rakes ⁽³⁾ Warehouse: 0.4Mn Sq. Ft. | | Investment in an additional 12 + Multimodal logistics parks Investment in additional 180+ Rakes (Bulk + Container Trains + Auto Trains) Additional 4.5 Mn Sq. Ft + Warehouse space development | |

Notes: (1) Does not include Dahej Ennore, Tuna, Goa, Kandla and Vizag ports / terminals

(2) Actual cargo volumes in FY19, and percentage utilisation: calculated as actual volumes in FY19 / installed capacity

(3) Number of rakes is as on 31 Aug 2019



Key Pillars of Finance Strategy

Consistent disclosures to increase predictability

- Information efficiency
- Timely and quality disclosure
- Reliable earnings

3. Robust capital allocation policy

- Board approved capital allocation policy –Project pre tax IRR of 16%
- Rationalization of assets for further improvement of ROCE

2. Reduce cost of capital

- Maintain Investment Grade Rating
- Desired level of Net Debt/EBITDA 3.0x to 3.5x

4. Enhancement in Shareholder Return Policy

 Dividend enhanced to 20% - 25% of Profit After Tax



Environment, Sustainability & Safety

Focus on Renewable Energy



- Existing RE usage is 10 MW
- 100% cargo handling using RE by FY25

Waste management



- 6,000 MT waste being recycled, recovered and reprocessed in FY19
- Zero waste to landfill sites by FY25, Qty 10,000 MT

Reducing Carbon Footprint



- Becoming a Carbon Neutral Company by FY25
- In-line with Paris Accord

Nature Conservation



- ~3000 Hectare of Mangrove Plantation completed, ~1000 Hectares more targeted
- **750 Hectare** terrestrial plantation completed, ~ 1000 Hectare more targeted

Water Conservation



- 422 mld water recycled and reused and in FY19
- 100% water recycling and reuse by FY25 approximately 1000 mld



Safety Vision "Zero": Highest commitments towards safety No Fatality, No Injuries . Safest place to work.

adani

13

APSEZ Corporate Governance

Recent Governance Initiatives

- Policy on "Related Party Transactions for Acquiring and Sale of Assets"
- Dividend and shareholder return policy to be consistent with the long term strategic growth objectives of the company
- Dividend set at 20% to 25% of Profit After Tax ("PAT") to be paid out as dividend or capital return (share buyback) or a combination
- Capital allocation policy targets Project pre tax IRR of 16% for all new projects
- Inducted one more independent director Ms. Nirupama Rao, (I.F.S.) on the Board

Future Governance Initiatives

- Formal Board member Evaluation & Performance Plans by March 2020
- Establishment of Disclosure Committee by December 2020
- Establishment of Global Code & Policy Committee by March 2021



14

APSEZ well placed to capture future growth

Why Invest with us?

- Sustained high and diversified growth with low-risk and unique operating model
- One-point transport utility across port and hinterland with integrated logistics presence
- Enhanced capacity utilisation with operating leverage
- Sustained profitability and enhanced balance sheet strength
- World-class technology and people with focus on environment, sustainability and governance











Appendix



Adani Foundation - Building Communities





people annually across 2,250 villages in 18 states, 21 sites, 38 locations.



direct and 14 Lakhs indirect beneficiaries.







Beneficiaries

50,353 20,829 4,87,502

Making a difference by continuous supporting local communities to build new, healthy, skilled, empowered India



Leveraging technology on an enhanced service base

Automated
Workflow &
Data Based
Decision making

Automated & Integrated Workflow Platforms for Internal and External Stakeholders – providing visibility & data based decision making Design Bidding
Project
Management

Operations
Project
Closeout

Data
Analytics &
Optimisation

Robust &

Technology

Framework

Secure

Capturing Data and using the same for Performance Improvement

Integrate

Visualise Analyse

Efficient, future ready, integrated, flexible, disruptive & secure IT & Technology Universe



CAPEX Planning & Optimisation

Cost Optimisation

Ops. Efficiency Improvement

Efficient Planning: Speed & Flexibility

Info-security

Visibility: Real time Data

Port Community System

Customer Centricity

Building best-in-class technology to attain higher efficiencies and deliver better customer experiences



Investment Thesis Growth with Goodness Finance Strategy Technology & People

People - Building future ready organisation



Leadership pipeline development

- Leadership readiness for new business and international expansion.
- Successor Identification. Development & Deployment.
- Mentor mentee, Takshashila, North-Star program.



Continuous Capability Development

- Focused training approach.
- People in sync with changing needs.
- Enhance culture of Collaboration
- Technology adaptable workforce
- Scalable organisation structure



Talent Management

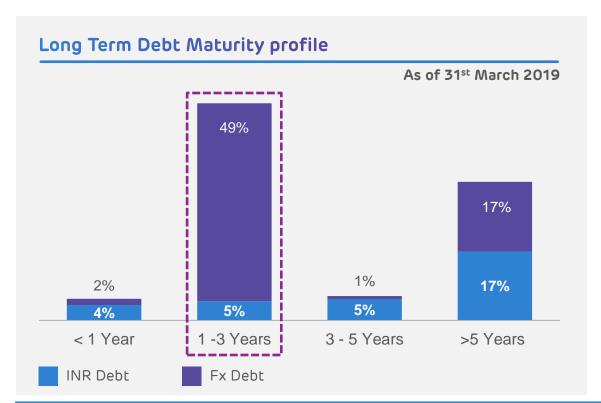
- Create Opportunities for Internal Talent.
- Lateral requirement from IIM, IITs, and other premier institute of India.
- Readiness for integrating acquisitions & international expansion

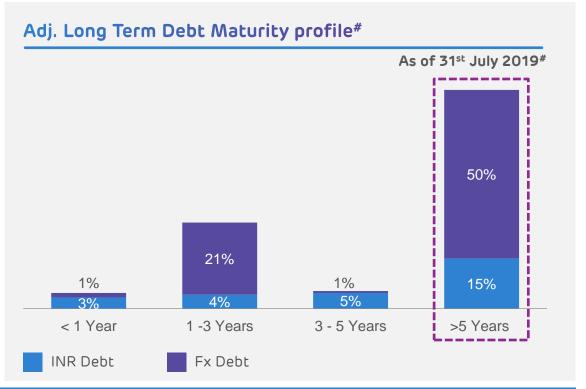
Building APSEZ as a future ready organisation: Right People with Right Skills at Right Positions & Right Locations

Finance Strategy



Debt profile - Elongated from 4 to 6 years post bond issuance





| Description (INR Crs.) | Mar' 2014 | Mar' 2019 |
|-------------------------------|-----------|-----------|
| Gross Debt | 12,934 | 27,188 |
| Of which Long Term Borrowings | 12,528 | 21,000 |

*Post issuance of two new bonds of USD 750 Mn and USD 650 Mn Note: 1 USD = INR 59.92 (As on March 31, 2014); 1 USD = INR 69.16 (As on March 31, 2019)



APSEZ is rated investment grade from FY16 and beyond

Stable Outlook

Baa3

BBB-

BBB-

Covered by International rating agencies

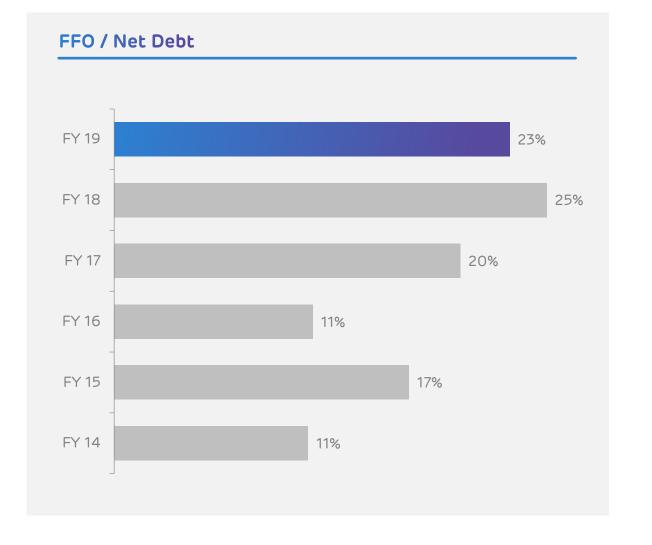






Key Investment Matrix

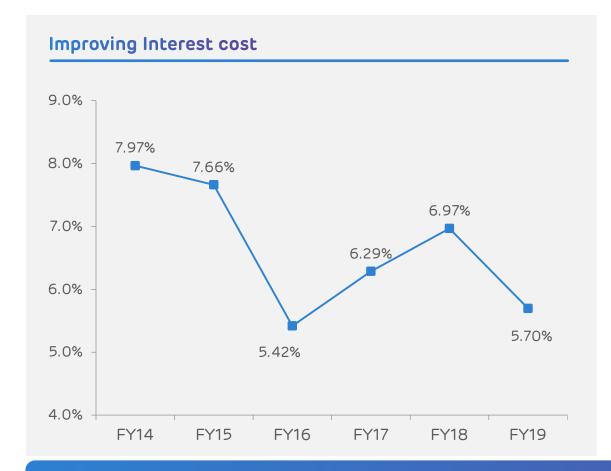
| Matrix being maintained | Range |
|-------------------------|------------|
| FFO / Gross Debt : | 18% - 25% |
| FFO / Net Debt : | 13% to 15% |
| Liquidity Ratio : | > 1.20x |
| FFO Interest Coverage : | 3x - 4.5x |





22

Reduction in cost of debt



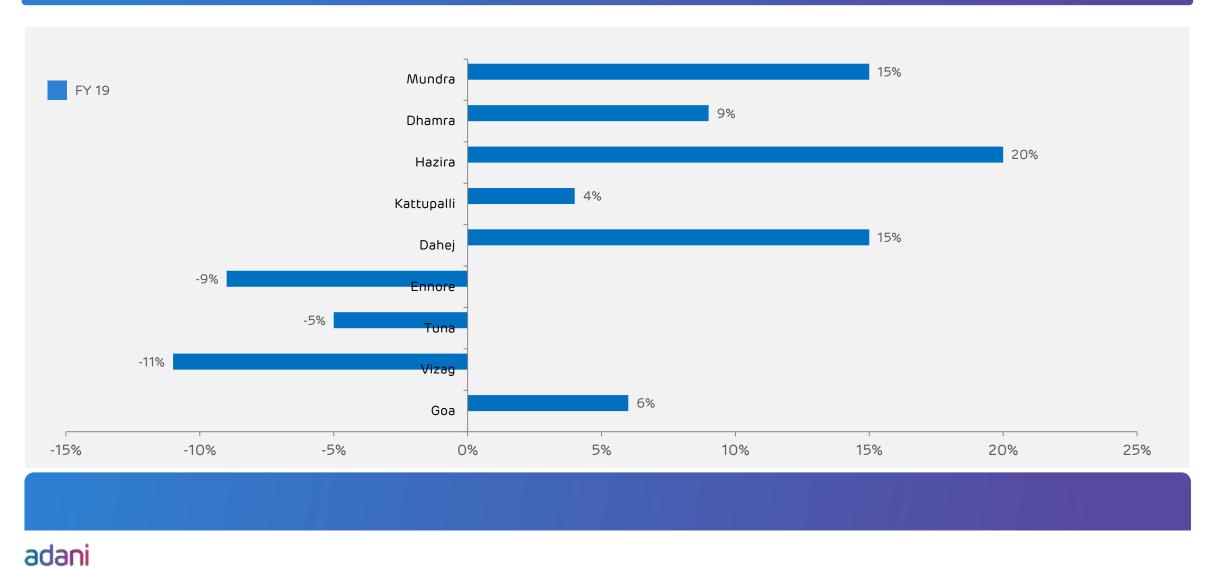


Strong fundamentals enable tapping capital at finer spread



23

ROCE of portfolio of existing ports



24

Ports and Logistics

Disclaimer

Certain statements made in this presentation may not be based on historical information or facts and may be "forward-looking statements," including those relating to general business plans and strategy of Adani Ports and Special Economic Zone Limited ("APSEZL"), the future outlook and growth prospects, and future developments of the business and the competitive and regulatory environment, and statements which contain words or phrases such as 'will', 'expected to', etc., or similar expressions or variations of such expressions. Actual results may differ materially from these forward-looking statements due to a number of factors, including future changes or developments in their business, their competitive environment, their ability to implement their strategies and initiatives and respond to technological changes and political, economic, regulatory and social conditions in India. This presentation does not constitute a prospectus, offering circular or offering memorandum or an offer, or a solicitation of any offer, to purchase or sell, any shares and should not be considered as a recommendation that any investor should subscribe for or purchase any of APSEZL's shares. Neither this presentation nor any other documentation or information (or any part thereof) delivered or supplied under or in relation to the shares shall be deemed to constitute an offer of or an invitation by or on behalf of APSEZL.

APSEZL, as such, makes no representation or warranty, express or implied, as to, and does not accept any responsibility or liability with respect to, the fairness, accuracy, completeness or correctness of any information or opinions contained herein. The information contained in this presentation, unless otherwise specified is only current as of the date of this presentation. APSEZL assumes no responsibility to publicly amend, modify or revise any forward-looking statements, on the basis of any subsequent development, information or events, or otherwise. Unless otherwise stated in this document, the information contained herein is based on management information and estimates. The information contained herein is subject to change without notice and past performance is not indicative of future results. APSEZL may alter, modify or otherwise change in any manner the content of this presentation, without obligation to notify any person of such revision or changes.

No person is authorised to give any information or to make any representation not contained in and not consistent with this presentation and, if given or made, such information or representation must not be relied upon as having been authorised by or on behalf of APSEZL.

This presentation does not constitute an offer or invitation to purchase or subscribe for any securities in any jurisdiction, including the United States. No part of its should form the basis of or be relied upon in connection with any investment decision or any contract or commitment to purchase or subscribe for any securities. None of our securities may be offered or sold in the United States, without registration under the U.S. Securities Act of 1933, as amended, or pursuant to an exemption from registration therefrom.

Investor Relations Team:

MR. D. BALASUBRAMANYAM
Head - Investor Relations



+91 79 2555 9332

MR. SATYA PRAKASH MISHRA

Senior Manager - Investor Relations

Satyaprakash.mishra@adani.com

+91 79 2555 6016

