adani

Adani ESG Universe

ESG Updates

August 2022



Contents

- Adani Portfolio Overview
- Adani Portfolio ESG Framework and Credentials
- Adani Portfolio ESG Update

Adani Portfolio Overview

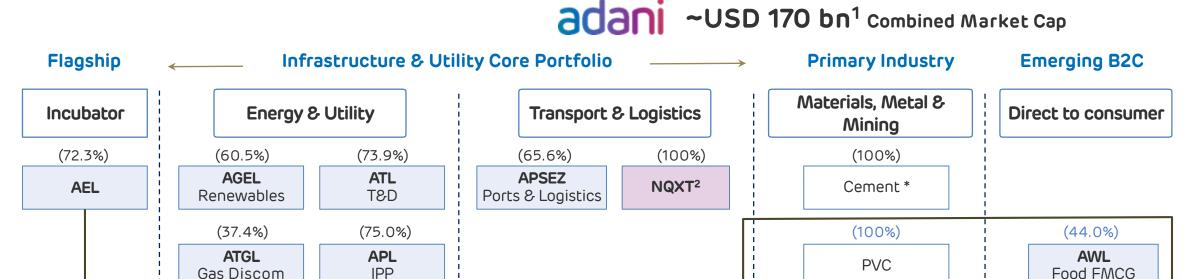


Adani Group: A World Class Portfolio

(100%)

ANIL

New Industries



(%): Promoter equity stake in Adani Portfolio companies (%): AEL equity stake in its subsidiaries

(50%)

AdaniConneX⁴

Data Centre

- Represents public traded listed verticals

(100%)

ADL

Digital

(100%)

Copper, Aluminum

(100%)

Mining Services &

Commercial Mining

A multi-decade story of high growth centered around infrastructure & utility core

(100%)

ARTL

Roads

(100%)

AAHL

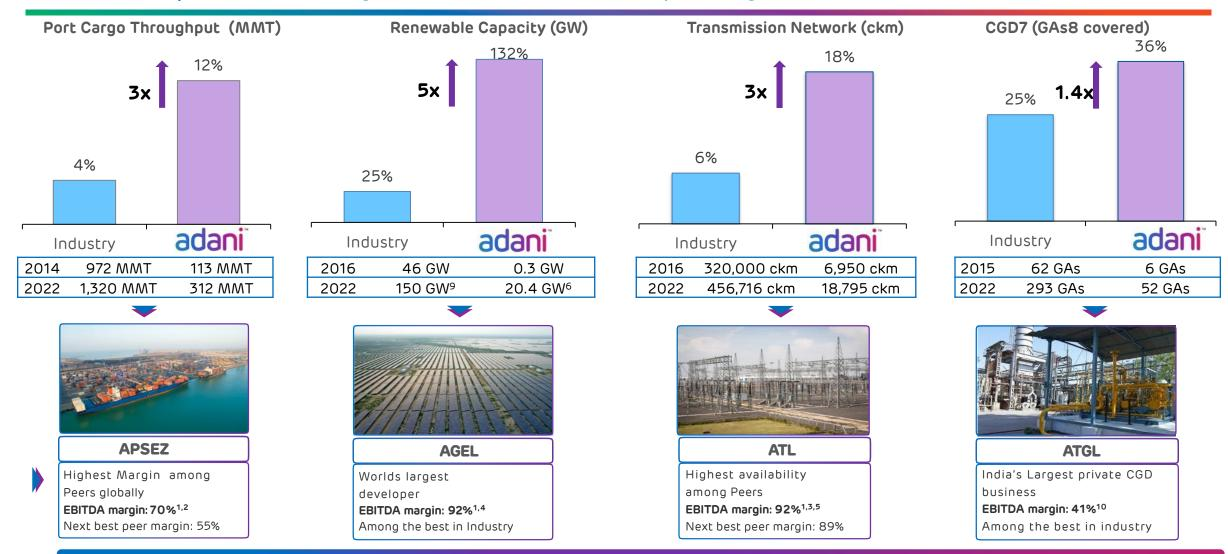
Airports

^{1.} Combined market cap of all listed entities as on June 30, 2022, USD/INR – 78.90 | 2. NQXT: North Queensland Export Terminal | 3. ATGL: Adani Total Gas Ltd, JV with Total Energies | 4. Data center, JV with EdgeConnex, AEL: Adani Enterprises Limited; APSEZ: Adani Ports and Special Economic Zone Limited; ATL: Adani Transmission Limited; T&D: Transmission & Distribution; APL: Adani Power Limited; AGEL: Adani Green Energy Limited; AAHL: Adani Airport Holdings Limited; APTL: Adani Roads Transport Limited; ANIL: Adani New Industries Limited; AWL: Adani Wilmar Limited; ADL: Adani Digital Limited; IPP: Independent Power Producer

^{*} Acquisition of Ambuja Cements Ltd and ACC Ltd for ~66MTPA of capacity is under regulatory approvals and with this acquisition, Adani is now India's second largest cement manufacturer



Adani Group: Decades long track record of industry best growth rates across sectors



Transformative model driving scale, growth and free cashflow

Note: 1. Data for FY22; 2. Margin for ports business only, Excludes forex gains/losses; 3. EBITDA = PBT + Depreciation + Net Finance Costs – Other Income; 4. EBITDA Margin represents EBITDA earned from power supply 5. Operating EBITDA margin of transmission business only, does not include distribution business. 6. Contracted & awarded capacity 7. CGD: City Gas distribution 8. GAs - Geographical Areas - Including JV | Industry data is from market intelligence 9. This includes 17GW of renewable capacity where PPA has been signed and the capacity is under various stages of implementation and 29GW of capacity where PPA is yet to be signed' 10. Data for FY21



Adani Group: Repeatable, robust & proven transformative model of investment

Phase

Development



Operations



Post Operations

Activity

Performance

Site Development

Construction

Operation

Capital Mgmt

Analysis & market intelligence

Origination

- Viability analysis
- Strategic value
- · Site acquisition
- Concessions & regulatory agreements
- Investment case development

- Engineering & design
- Sourcing & quality levels
- Equity & debt funding at project
- Life cycle O&M planning
- Asset Management Plan
- Redesigning the capital structure of the asset
- Operational phase funding consistent with asset life

• First ever **GMTN of USD 2Bn** by an energy utility player in India - an SLB in line with

India's Largest Commercial Port (at Mundra)



Highest Margin among Peers

Longest Private HVDC Line in Asia (Mundra - Mohindergarh)



Highest availability

648 MW Ultra Mega Solar Power Plant (at Kamuthi, TamilNadu)



Constructed and Commissioned in nine months





Centralized continuous monitoring of plants across India on a single cloud based platform



Capital" with revolving facility of USD 1.64 Bn - fully fund its entire project pipeline • Issuance of 20 & 10 year dual tranche

AGEL's tied up "Diversified Growth

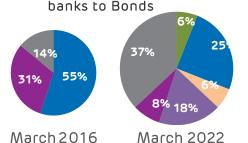
COP26 goals - at AEML

- bond of USD 750 mn APSEZ the only infrastructure company to do so
- Green bond issuance of USD 750 mn. establishes AGEL as India's leading credit in the renewable sector





Debt structure moving from PSU banks to Bonds



0&M: Operations & Maintenance, **HVDC**: High voltage, direct current, **PSU**: Public Sector Undertaking (Public Banks in India), **GMTN**: Global Medium Term Notes SLB: Sustainability Linked Bonds, AEML: Adani Electricity Mumbai Ltd. IG: Investment Grade, LC: Letter of Credit, DII: Domestic Institutional Investors, COP26: 2021 United Nations Climate Change Conference; AGEL: Adami Green Energy Ltd.

●PSU ●Pvt. Banks ●Bonds ●DII ●Global Int. Banks ●PSU - Capex LC

02

Adani Portfolio – ESG Framework and Credentials



Robust ESG assurance framework



Vision

To be a world class leader in businesses that enrich lives and contribute to nations in building infrastructure through sustainable value creation.

Our Commitment

- APSEZ Carbon Neutral, Water Positive, ZWL, SUP Free, Zero Accident
- ATL Water Neutral, ZWL, SUP free, No Biodiversity Net Loss, Zero Accident
- AGEL Water Neutral, SUP free, No Biodiversity Net Loss, Zero Accident
- ATGL Zero Accident, Customer centricity
- APL SUP free, Zero Accident, No Biodiversity Net Loss, Natural resource conservation
- AEL Zero Accident, Natural resource conservation, Water neutral

UNGC SDG SBTi GRI Standard BRSR DJSI TCFD IBBI CDP

Policy Structure

- Environment Policy
- Energy and Emission Policy
- Water Stewardship Policy
- Biodiversity Policy
- Human Rights

E

G

- Corporate Social Responsibility Policy
- Occupational Health and Safety Policy
- Board Diversity
- Anti-corruption and anti-bribery
- Related Party Transaction Policy

Focus Area

- · Climate Action
- Affordable and clean energy
- Clean water and sanitation
- · Responsible consumption
- Biodiversity conservation
- No poverty
- Zero hunger
- Good health and well being
- Quality education
- Decent work and economic growth
- Industry, innovation & infrastructure



ESG credentials of Adani Portfolio companies

	Ports and Logistics	adani Power	adani Transmission	adani Renewables	adani Gas	adani
	APSEZ	APL	ATL	AGEL	ATGL	AEL
TCFD Supporter	✓	✓	✓	✓		
SBTi Commitment	✓	Not applied	✓	✓		
UNGC Member	✓	✓	Not applied	✓		
IBBI Member	✓	✓	✓	✓		
DJSI (2021 Score)	√ (57/ 100)	√ (62/100)	√ (63/ 100)	√ (66/ 100)	Developing	Developing
CDP - CC (2021 Score)	√ (B-)	√ (D)	√ (D)	√ (B)		
CDP - WS (2021 Score)	✓ (B)	√ (C)	Not applied	Not applied		
Sustainalytics	13.71 (Low Risk)	-	-	20.5 (Med. Risk)	25 (Med. Risk)	-
MSCI	CCC	CCC	BBB	А	BBB	CCC

APSEZ: Adani Ports and Special Economic Zone Limited; ATL: Adani Transmission Limited; APL: Adani Power Limited; AGEL: Adani Green Energy Limited; ATGL: Adani Total Gas Ltd, JV with Total Energies; AEL: Adani Enterprises Ltd;



Environmental philosophy

Carbon Emissions Reduction

Natural Resource Conservation

Biodiversity Management

Awareness

- Energy Management
- · Supporting low carbon economy
- Carbon sequestration through naturebased solution
- Improving carbon efficiency
- · Hydrogen as fuel
- Electric mobility

- Reduce freshwater withdrawal and water conservation initiatives
- Alternative sources of water
- Circular economy
- Waste management following 5R principles
- Community watershed

- Biodiversity management
- Natural Capital Action Plan
- · Afforestation and conservation
- Land use and cover management
- Supporting Government initiatives

Alignment

- TCFD Recommendation
- SBTi Commitment
- CDP Climate Change Disclosure
- SDGs 7, 13, 17
- DJSI Corporate Sustainability
 Assessment
- GRI Standards
- UNGC Principles
- ISO Standards

- UN CEO Water Mandate
- CDP Water Security Disclosure
- Alliance for Water Stewardship
- SDGs 6, 12, 17
- DJSI Corporate Sustainability Assessment
- GRI Standards
- UNGC Principles
- ISO Standards

- IBBI Declaration
- IUCN LfN subscription
- UN Convention on Biological Diversity (UNCBD)
- SDGs 14, 15, 17
- GRI Standards
- UNGC Principles
- IFC performance standards

Readiness

- Increasing renewable energy share
- Carbon Neutral APSEZ

- Water positive/ neutral APSEZ, ATL, AGEL
- Water harvesting APSEZ, AGEL, ATL, APL
- Zero waste to landfill APSEZ, AGEL, ATL
- Single Use Plastic free APSEZ, AGEL, ATL, APL
- No biodiversity net loss ATL, AGEL, APL
- Massive mangrove afforestation and terrestrial plantation APSEZ
- Olive Ridley Conservation APSEZ
- Biodiversity Park APSEZ

DJSI – Dow Jones Sustainability Indices; TCFD – Task Force on Climate related Financial Disclosure; SBTi – Science Based Target initiative; SDG – Sustainable Development Goals; GRI – Global Reporting Initiatives; IUCN – International Union for Biodiversity Conservation; IBBI – India Business and Biodiversity Initiatives; IFC – International Finance Corporation; UNGC – United Nations Global Compact



Key Environmental commitments of Adani Portfolio companies

	Ports and Logistics	Power	adani Transmission	adani Renewables	adani Gas	adani
	APSEZ	APL	ATL	AGEL	ATGL	AEL
Carbon Neutrality	✓		NA	NA		
Water Neutrality	✓	NA	✓	✓		
Zero Waste to Landfill	✓		✓	✓		
SUP Free Sites	✓	✓	✓	✓	Developing	Developing
Mangrove / Terrestrial Afforestation	✓	✓	NA	NA		
Zero Biodiversity Net Loss	NA	✓	✓	✓		

NA: No stated commitment currently



Social philosophy has a strong community focus

United Nations Sustainable Development Goals 2030



16 PEACE AND JUSTICE STRONG INSTITUTIO

17 PARTNERSHIPS FOR THE GOALS

*

13 CLIMATE ACTION

Our Key Business and Foundation Initiatives mapped to UNSDGs with a Social Imperative

Economic Value Creation

- 1. No Poverty
- 2. Zero Hunger
- 8. Decent Work & Economic Growth
- 9. Industry Innovation & Infrastructure
- 10. Reduced Inequalities



India & other countries

 Past investments and Proposed Capital investments include projects at various remote locations / villages across India without any opportunities for structured employment creation

Women's Education

- 1. No Poverty
- 4. Quality Education

All Locations

Own schools, digitalization and up gradation of Govt. school to provide cost free education to the needy.

Women's Health

3. Good Health & Well Being



₫

Sarguja

· Partnered with self help group to educate and provide sanitary pads for safe menstrual hygiene to ensure better health.

Women's Empowerment / Livelihood

- 2. Zero Hunger
- 5. Gender Equality
- 8. Decent Work & Economic Growth

Trivandrum

• Livelihood projects for sustenance in multiple areas

Local & Rural Infra-



 Social licensing by Community engagement for coexistence and creating sustainable livelihood and infrastructure

Development

- 9. Industry, Innovation & Infra Structure
- 11. Sustainable Cities & Communities

Presence across 18 States*

Uplifting 2,315 villages

Touching 3 million lives

430 Cr+ Spent on CSR Activities#

Social philosophy drives initiatives that are aligned with UN Sustainable Development Goals



HR policy framework being continuously enhanced based on stakeholders' engagement

Policies



- · Code of Conduct
- Prevention of Sexual Harassment
- Human Rights Policy
- Leave Policy

· Employee Volunteering

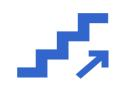
Employee

Benefits



- Mediclaim Policy
- Employee Death Relief Policy
- Employee Development Programs
- Employee Benefit Schemes
- Rewards and Recognition Policy

Initiatives



- Employee Engagement Survey
- Employee Development Program
- Employee and Family Wellbeing
- Employee Safety

Focus Area



- · Improving Gender Diversity
- Employee Hiring and Retention
- Grievance Redressal
- · Work Life Balance

ORACLE







Employee Life Cycle Management



Contractor Labour Management System



E-learning Platform





Group Safety Steering Council

Business Safety Council

Project/ Geographic Area Safety
Council

Quality Circle at Shop-floor, Colonies and Construction Sites



Safety Task Force for 5 Key Areas



Safety Standards, Rules and Procedures



Contractor Safety Management



Training and Capability Building



Logistics Safety (Road, Rail and Warehouse)



Safety Interaction (Observation), Incident Reporting & Investigation Audit



Suppliers' framework

Techno-commercial practices being continuously enhanced factoring stakeholders' feedback

- SAP Ariba implemented to streamline transaction with suppliers
- The platform enables transparency and information availability to all key stakeholders across various transactions stages from Procurement to Payment





Enterprise Resource Planning and Finance Tool

Digitization of Procurement Processes

Initiatives



- Supplier Engagement Survey
- Vendor Recognition
- Green Procurement Practices



Focus Area

- Fairness in Operation
- Timely clearance of bills
- Grievance redressal



Governance philosophy

Policies

- Environment Policy All
- Energy and Emission Policy APSEZ, APL, AGEL, ATL
- Water Stewardship Policy APSEZ
- Biodiversity Policy ATL, AGEL, APL
- Corporate Social Responsibility All
- Occupational Health & Safety All
- Human Rights All
- Supplier Code of Conduct APSEZ, APL, AGEL, ATL
- Related Party Transaction All
- Board Diversity ATL, APSEZ
- Nomination and Remuneration All
- Code for Fair Disclosure of UPSI All

Committees

- Corporate Responsibility Committee*
- Risk Management Committee#

- Corporate Social Responsibility Committee^{\$}
- Stakeholder Relationship Committee#
- Corporate Responsibility Committee*
- Risk Management Committee#

- Audit Committee*
- Nomination and Remuneration Committee*
- Risk Management committee#
- Info Tech and Data Security Committee[#]

Assurance



Established to provide assurance for all ESG commitments

Governance philosophy encompassing strong policy and structure backed by robust assurance mechanism



Key Governance Policies across Adani Portfolio Companies

	Ports and Logistics	Power	adani Transmission	adani Renewables	adani Gas	adani
	APSEZ	APL	ATL	AGEL	ATGL	AEL
Board level			Stakeholder Relati	onship Committee (SR	C)	
Corporate Responsibility Committee				sibility Committee (CR	C)	
			Corporate Social Resp	onsibility Committee (0	CSRC)	
			Risk Manageme	ent Committee (RMC)		
Corporate level	Sustainability Leadership Committee	ESG Apex Committee	ESG Apex Committee	ESG Apex Committee	ESG Apex Committee	Business Specific Council / Team
	Core Working Group	Core Working Group	Core Working Group	Core Working Group	Core Working Group	
Site level	Sustainability Steering Committee	Sustainability Committee	Sustainability Committee	Sustainability Committee	HSE Committee	HSE / Sustainability Committee
Key decisions made	Review and approval of policies Integration of ESG matrix to executive and employee compensation ESG Commitments Board Committees Restructuring					

03

Adani Portfolio ESG Update



Adani Ports and SEZ Ltd (APSEZ): ESG performance update

Over achievement against targets on most indicators/ metrics

Indicator	FY25 Target	FY23 Target	Q1 FY23 Achievement		
	Energy & Emis	sion			
RE share in total electricity*	100%	20%	14%		
Emission intensity reduction*	50%	40%	38.5%		
Water and Waste					
Water consumption intensity reduction*	60%	56%	54%		
Zero waste to landfill	12 Ports	9 Ports	6 Ports (already completed) + 3 Ports to be applied in this FY		
Single use plastic free sites	12 Ports + 4 ICDs + 14 AL sites	12 Ports + 4 ICDs	9 Ports (completed) + 3 Ports to be applied in this FY + 4 ICDs to be applied in this FY		
	Social				
Safety	Zero Incidents	Zero Incidents	3 Fatalities + 11 LTI		
Voluntary attrition	<4%	<4%	3.54%		



Adani Green Energy Ltd (AGEL): ESG performance update

Key Updates on Environment & Social initiatives - Q1 FY23

- > Pollution control & GHG emission reduction
 - √ 4 Mn ton CO₂ emission avoided in Q1 FY23
 - \checkmark 99.8% less emission Intensity per unit of generation (0.0018GHG tCO $_2$ / MWh) in Q1 FY23 v/s Indian grid average of 0.79 tCO $_2$ / MWh
- > Resource conservation
 - √ 99.5% less Fresh Water consumption per unit of generation (0.02 kl/MWh) in Q1 FY23 as against 3.5 kl / MWh, statutory limit for thermal power
 - √ 100% of AGEL's operating capacity is single-use plastic free under CII Plastic
 Protocol

- Occupational Health & Safety
 - ✓ 'Nil' LTIFR in Q1 FY23
- ✓ 9.77 mn continuous safe man hours in Q1 FY23
- √ 33,251 workman training hours on safety in Q1 FY23
- > Sustainable Livelihood
 - √ 939 direct/ indirect job opportunities provided in Q1 FY23
 - ✓ Employee retention rate of 95% in Q1 FY23

Key Commitments

Indicator	FY25 Target	FY23 Target	Status: Q1 FY23
Water neutral operating capacity (MW) for plants > 200 MW	100%	60%	42%
Zero waste to landfill operating capacity (MW)	100%	50%	#
Single use plastic free operating capacity (MW)	100%	100% (Already achieved in FY22)	100%*

[#] Implementation underway, external certification to follow

Governance - Revised Board of Charter implemented

- Newly formed Board Committees
 - ✓ Corporate Responsibility Committee with 100% Independent Directors to assure implementation of ESG commitments
 - ✓ New Sub-Committees of Risk Management Committee with at least 50% Independent Directors
 - ✓ Mergers & Acquisitions Committee
 - ✓ Legal, Regulatory & Tax Committee
 - ✓ Reputation Risk Committee
 - ✓ Information Technology & Data Security Committee with at least 50% Independent Directors

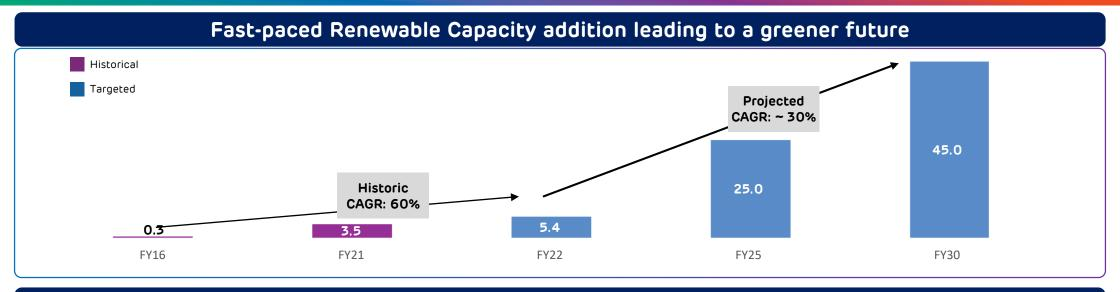
- Increased percentage of Independence Directors in Existing Board Committees
 - ✓ Increased from 75% to 100% for Audit Committee and Nomination and Remuneration Committee
 - ✓ Increased from 33% to at least 75% for Corporate Social Responsibility Committee
 - ✓ Increased from 33% to at least 50% for Risk Management Committee
 - √ To be at least 50% for Stakeholders Relationship Committee


st Certification is in process for plants commissioned in Q1 FY23

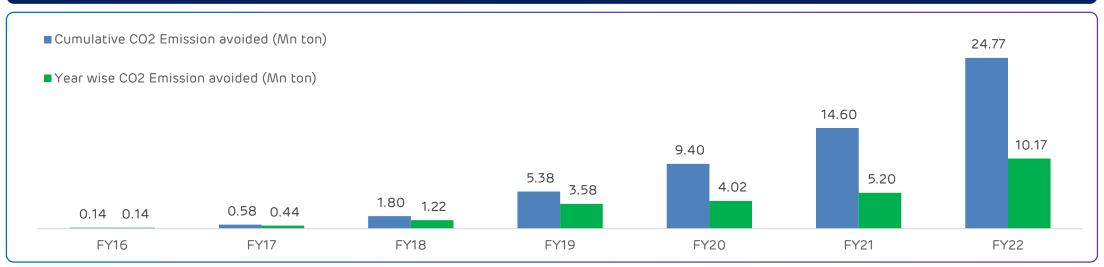
Published Business Responsibility and Sustainability Report (BRSR) for FY22 ahead of mandatory adoption from FY23













Adani Transmission Ltd (ATL): ESG performance update

Key Performance Indicators	Current Status	Baseline	Medium to Long-t	erm Targets
Energy Mix & Emission Intensity				
- RE share in power procurement	AEML has achieved 18% renewable in power mix as of Jun'22	3%	30% by FY23	60% by FY27
- GHG Emission Intensity Reduction	The target for GHG emissions reduction is in line with Nationally Determined Contribution (NDC) for climate change. Disclosed in terms of a reduction in GHG per unit of revenue.	-	40% by FY25	70% by FY30
Waste Reduction and Biodiversity Management				
- Zero waste to landfill (ZWL)	Dahanu Power Plant attained ZWL status	No certification in FY19-20	Achieved ZWL for all O&M	l sites in FY22
- Single use plastic (SuP) free sites	Following site attained SUP free status: • Dahanu Power Plant • Major Substations (Mundra, Mahendragarh, Koradi)	No certification in FY19-20	To achieve SuP free for al FY23-24	l sites by
- India Business Biodiversity Initiative (IBBI) and ensure no net loss to biodiversity	 Signatory to IBBI and submitted first progress report in 2020 Afforestation of 441 hectares area in FY21-22 	FY20-21 289 hectares	No net loss to biodiversity with IBBI and IBBI principl disclosures by FY23-24	9
- Water Neutrality (Water conservation)	 Carried-out rainwater harvesting feasibility study for two sub stations Implemented water metering across all sites 	No water neutrality in FY 19-20	Net Water Neutrality Certification for all O&M sites by FY22-23	
Energy Efficiency and Management				
- Reduction in auxiliary consumption through solar power	3.362 MWp solar capacity at Mahendragarh, Akola, Koradi, Sami, Morena, Rajnandgaon	Solar capacity of 1.7 MWp in FY19-20	Coverage across all transr Sites	mission

Material Categories	Material Themes	Key Performance Indicators	Baseline	Target (FY22-23)
		Rate of fatalities per million hours worked	Zero (FY 20-21)	Zero
Health & Safety	Work related injury	Rate of recordable work-related injuries per million man-hours worked	0.33 (FY 20-21)	Zero
·	Safety awareness and training	Average hours of training provided per person on health and safety	15.6 (FY 20-21)	Further improve from baseline
Diversity and Inclusion	Measurement of Diversity and Inclusion Metrics and Enforcement of policies	Women as a percentage of new hires and total workforce (%)	New Hire: 5 % Total Workforce: 5%	New Hire: 10% Total Workforce: 6%
Human Rights	Training on human rights	Employees trained in human rights policies or procedures (%)	-	100%
Skills for the future	Skill development trainings	Training and development expenditure for employees (INR)	Rs 3.81 Cr (FY 20-21)	Rs 4.69 Cr
Deceasible Deceasement	Proportion of spending on local suppliers (%)	Spend on local suppliers against the total procurement budget (%)	99.4 % (FY 20-21)	Maintain FY21 Performance
Responsible Procurement	Supplier screening on ESG metrics	Suppliers screened on ESG criteria (%)	100% (Critical Suppliers)	100% (Critical Suppliers)



Adani Transmission Ltd (ATL): ESG performance update

Material Categories	Material Themes	Key Performance Indicators	Baseline	Actions Taken and Goals
Board Gender Diversity	Board Gender Diversity	Balance the board composition in terms of men and women directors	16.6% - women directors in board as of FY21	% of women directors in board improved to 28.5%
Board Independence	Great Board Independence and Improved Disclosures	Improve board strength and independence Incorporate non-statutory committees Enhance disclosures in board & committee meetings	 6 directors as of FY21 Only statutory committees as of FY21 	Board now comprises of total 7 directors with 4 independent directors Inhanced disclosures through formation of new committees with min. 50% IDs (CRC, RMC, PCC, IT & Data Security) Committees chaired by Independent Directors (Audit, NRC, STC)
Code of Conduct	Corruption and Bribery Cases	 Number of Corruption cases and Bribery and Associated Risks Adoption of Anti Corruption and Bribery Policy % of Governance body members and employees trained on anti-corruption 	• Zero corruption cases	 Zero Case on Corruption and Bribery Board Adopted Anti Corruption and Bribery Policy Identification and Assessment of risks
Anti-competitive Practices	Fines and Settlements	 Fines or settlements paid related to anti-competitive business practices (INR) 	Zero as of FY21	Zero in FY23 and beyond
Customer orientation and satisfaction	Consumer Satisfaction	Affordable tariffs Service reliability Sustainable power	Distribution loss reduction, CSAT surveys, Reliability metrics	 Competitive tariff through RE power Option to switch to Green power tariff Advanced metering implementation for 12 million consumers
Corporate Governance Standing	ESG Ratings	Improvement in ratings through improved disclosures and adoption of best practices	CSA: 63/100; FTSE: 3.3/5	Target FY23: CSA - 67/100 and FTSE: 3.6/5

Notes

- A) List of non-statutory committees CRC: Corporate Social Responsibility & Sustainability Committee; PRC: Public Consumer Committee; Information Technology & Data Security Committee; RMC: Risk Management Committee;
- B) List of statutory committees: SRC: Stakeholders' Relationship Committee NRC: Nomination and Remuneration Committee; STC: Securities and Transfer Committee; Audit Committee;
- C) Sub-committees under Risk Management Committee: Mergers & Acquisitions Committee; Legal, Regulatory & Tax Committee; Reputation Risk Committee

Safety Initiatives During Q1FY23

- Safety training: 42,304 man-hours of safety training and awareness during Q1FY23
- Positive Safety Culture:
- o 'May Safe' organised to achieve 'Zero Harm' and create safety awareness (1800 employees participated)
- Safety Connect: rolled out a mobile application that monitors vehicular safety for 200 employees from O&M and projects (currently at installation phase)
- Contractors and Projects Safety Scorecard: For enhanced safety evaluated projects and contractors basis internal parameters during the quarter
- Safety Checks and Assurances(SCA): To strengthen safety and increase the effectiveness of safety management at sites, quarterly safety checks and assurance on 3 pre-declared topics are given by sites
- Safety Award: Green Tech Safety Award 2021 for outstanding achievements in "Safety Excellence" category by Green Tech Foundation

Safety Performance in Q1FY23

	Transn	Transmission		on (AEML)
Safety Parameters	Q1FY23	Q1FY22	Q1FY23	Q1FY22
Near Miss Reporting (Awareness)	1391	645	1334	712
Suraksha Samwad (Safety Dialogue)	2925	1612	1423	34
LTI	0	1	4	7
Fatalities	0	0	1	0
LTIFR (LTI Frequency Rate)	0	0.29	1.18	1.39
LTI (LTI Severity Rate)	0	5.84	1431.55	77.60
Safety training by Safety team (in Man-Hours)	39,192	48,488	3,112	4,765



Adani Wilmar Ltd (AWL): ESG performance update

- Various initiatives like sourcing oils from sustainable resources, certified refineries and zero water discharge systems at seven of our plants
- Formulated a CSR committee under Section 135 of Companies Act 2013
- Robust Board approved commodity & forex risk management policies and internal audit team ensures highest governance standards

Conserving Water

Zero liquid discharge systems at seven plants

Using recyclable packaging

97% of packing materials used are recyclable

Sustainable Sourcing

Procured 95.6% of crude palm oil which is traceable up to mills; seven out of nine palm oil refineries are RSPO certified

Promoting Green Energy

Successful implementation of solar power at 5 plants



-Initiative towards eradication of malnutrition and anaemia amongst women & children

Associated with **Adani Foundation**(CSR arm of Adani Group)

anaemia among children of 0-5 years
age group, adolescent girls and
women in reproductive age group

Support efforts in reducing Infant


Mortality Rate (IMR) and Maternal

Mortality Rate (MMR)

- ■~1,200 Villages and ~100 Slums
- ■2,000 Anganwadis
- 0.3 million Households
- 600+ Sanginis
- ■~1.6 million population

Committed to maintaining environmental and social sustainability and taken measures to ensure corporate governance compliance

Thank You







APSEZ: Afforestation and eco-restoration are a key focus areas for APSEZ

- Mangrove afforestation already started on 250 Ha vs. FY25 target of 2,000 Ha
- Terrestrial plantation completed on 10 Ha; work ongoing on another 25 Ha
- Initiated grassland ecosystem restoration of 10 Ha in Kutch, Gujarat against FY25 target of 40 Ha





Mangrove afforestation status

- Contract awarded for 250 Ha
- Nursery developed for mangrove saplings
- Sapling plantation started from Nov-21

Terrestrial plantation status

 Plantation on 10 Ha completed and on 25 Ha in progress

Eco-restoration status

- Fencing on 10 Ha
- · Ecological data collected
- Grass seeds balls prepared
- · Saplings of Piludi procured
- Rare and threatened species identified
- Identified species to be introduced in 2022



AEML: First time ever covenanted sustainability linked framework by a Utility in India

AEML successfully launched India's First Energy Sector Sustainability Linked Bond with legally binding ESG targets for renewable energy penetration and reduction of GHG emission intensity in line with COP26 goals

AEML is committed to all UN Sustainability Development Goals with a focus on





Ensure access to affordable, reliable, sustainable and modern energy for all



Make cities and human settlements inclusive, safe, resilient and sustainable



Take urgent action to combat climate change and its impacts



KPI #1: Increase Renewable in power purchase mix

	Particular	Financial Year	Renewable Mix
•	Baseline	2019	3%
	Intermediate	2023	30%
	SPT-1	2027	60%



Mumbai Green Energy initiative

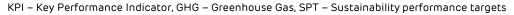
Green Power tariff option marketed to all consumers

Single Use Plastic (SUP)

Zero waste filled Land



	Particular	Financial Year	GHG Emission Intensity Reduction
•	Baseline	2019	-
	Intermediate	2025	40%
	Intermediate	2027	50%
	SPT-2	2029	60%



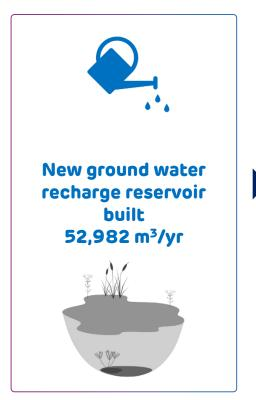



AGEL: Water Resource Conservation at 648 MW Kamuthi becoming Water Positive



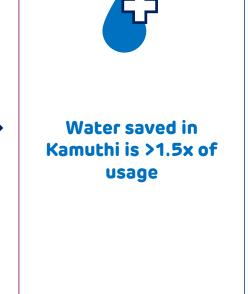
Aligning to UN Sustainable Development Goal 12

• Committed to water neutrality through reducing water consumption & conservation of water











First Water Positive Plant of its kind in the World



AGEL: 648 MW solar plant at Kamuthi certified as Single-Use-Plastic (SUP) Free





Aligning to UN Sustainable Goals 12 & 14

- ✓ Committed to responsible consumption by way of reducing single-use-plastic usage to 'zero' and thereby help reduce its impact on life below water
- ✓ SUP free certification to minimize waste generation under ISO 14001 being implemented.



Eliminated SUP use from Supply-chain

- Uses identified e.g.
 wrapping/ packing material for equipment
- General Conditions of Contract amended
- ✓ SUP incorporated in quality checklist

Eliminated SUP use in Internal Operations

- ✓ Identified SUPs as defined by United Nations Environmental Program and European Union
- ✓ Training of employees and IMS auditors on SUP
- ✓ Elimination of SUP items from the system



SUP Free certification at Kamuthi set the model to be followed at large renewable plants across India; 100% of AGEL's Operating Capacity is now certified as Single-Use-Plastic Free



Adani Total Gas (ATGL): ESG performance update

Solarization

Target Total Installation

650 KW

Installation of solar panels in feasible ATGL sites

Installation of rooftop solar panels

- 7 City Gas Stations
- **3** Offices
- 26 CNG Stations





Energy Audit

1 MW

Electrical Energy audit in Offices, CNG and City Gas Stations



Number of ATGL Sites completed

50

Energy saving proposals

- Replacement of conventional ceilings fans with Energy efficient fans
- Installation of Occupancy sensors & Timers in office and Restrooms
- Installing AC Energy saver







Disclaimer

Certain statements made in this presentation may not be based on historical information or facts and may be "forward-looking statements," including those relating to general business plans and strategy of Adani group, the future outlook and growth prospects, and future developments of the business and the competitive and regulatory environment, and statements which contain words or phrases such as 'will', 'expected to', etc., or similar expressions or variations of such expressions. Actual results may differ materially from these forward-looking statements due to a number of factors, including future changes or developments in their business, their competitive environment, their ability to implement their strategies and initiatives and respond to technological changes and political, economic, regulatory and social conditions in India. This presentation does not constitute a prospectus, offering circular or offering memorandum or an offer, or a solicitation of any offer, to purchase or sell, any shares and should not be considered as a recommendation that any investor should subscribe for or purchase any of Adani group entities shares. Neither this presentation nor any other documentation or information (or any part thereof) delivered or supplied under or in relation to the shares shall be deemed to constitute an offer of or an invitation by or on behalf of Adani group.

Adani group, as such, makes no representation or warranty, express or implied, as to, and does not accept any responsibility or liability with respect to, the fairness, accuracy, completeness or correctness of any information or opinions contained herein. The information contained in this presentation, unless otherwise specified is only current as of the date of this presentation. Adani group assumes no responsibility to publicly amend, modify or revise any forward-looking statements, on the basis of any subsequent development, information or events, or otherwise. Unless otherwise stated in this document, the information contained herein is based on management information and estimates. The information contained herein is subject to change without notice and past performance is not indicative of future results. Adani group may alter, modify or otherwise change in any manner the content of this presentation, without obligation to notify any person of such revision or changes.

No person is authorised to give any information or to make any representation not contained in and not consistent with this presentation and, if given or made, such information or representation must not be relied upon as having been authorised by or on behalf of Adani group.

This presentation does not constitute an offer or invitation to purchase or subscribe for any securities in any jurisdiction, including the United States. No part of its should form the basis of or be relied upon in connection with any investment decision or any contract or commitment to purchase or subscribe for any securities. None of our securities may be offered or sold in the United States, without registration under the U.S. Securities Act of 1933, as amended, or pursuant to an exemption from registration therefrom.

Investor Relations Team

Group Head IR

MR. D. Balasubramanyam

■ D.Balasubramanyam@adani.com

(+91 79 2555 9332

MR. Nishant Vyas

☑ Nishant.Vyas@adani.com

(+91 79 2555 9333

AGEL IR Team

MR. Viral Raval

✓ Viral.Raval@adani.com

+91 79 2555 8581

MR. Arpit Mundra

■ Arpit.Mundra@adani.com

+91 79 2555 9500

ATL IR Team

MR. Vijil Jain

(*) +91 79 2555 7947

MR. Nrupen Vadodaria

☑ Nrupen.Vadodaria@adani.com

+91 79 2555 8551

APSEZ IR Team

MR. Charanjit Singh

□ Charanjit.Singh@adani.com

1+91 79 2555 7712

AEL IR Team

MR. Manan Vakharia

Mananj. Vakharia@adani.com

(2) +91 79 2555 6140

ATGL IR Team

MR. Priyansh Shah

□ Priyansh.Shah@adani.com

+91 79 2555 7139

AWL IR Team

MR. Abhik Das

Abhik.Das@adaniwilmar.in

+91 79 2555 7139